Can Autonomous Vehicles Identify, Recover From, and Adapt to Distribution Shifts?

Angelos Filos *1 Panagiotis Tigas *1 Rowan McAllister 2 Nicholas Rhinehart 2 Sergey Levine 2 Yarin Gal 1

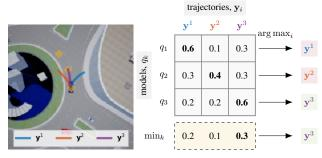
Abstract

Out-of-training-distribution (OOD) scenarios are a common challenge of learning agents at deployment, typically leading to arbitrary deductions and poorly-informed decisions. In principle, detection of and adaptation to OOD scenes can mitigate their adverse effects. In this paper, we highlight the limitations of current approaches to novel driving scenes and propose an epistemic uncertainty-aware planning method, called robust imitative planning (RIP). Our method can detect and recover from some distribution shifts, reducing the overconfident and catastrophic extrapolations in OOD scenes. If the model's uncertainty is too great to suggest a safe course of action, the model can instead query the expert driver for feedback, enabling sample-efficient online adaptation, a variant of our method we term adaptive robust imitative planning (AdaRIP). Our methods outperform current state-of-the-art approaches in the nuScenes prediction challenge, but since no benchmark evaluating OOD detection and adaption currently exists to assess control, we introduce an autonomous car novel-scene benchmark, CARNOVEL, to evaluate the robustness of driving agents to a suite of tasks with distribution shifts, where our methods outperform all the baselines.

1. Introduction

Autonomous agents hold the promise of systematizing decision-making to reduce catastrophes due to human mistakes. Recent advances in machine learning (ML) enable the deployment of such agents in challenging, real-world, safety-critical domains, such as autonomous driving (AD)

Proceedings of the 37th International Conference on Machine Learning, Online, PMLR 119, 2020. Copyright 2020 by the author(s).



(a) OOD driving scenario

(b) Robust imitative planning

Figure 1. Didactic example: (a) in a novel, out-of-training distribution (OOD) driving scenario, candidate plans/trajectories $\mathbf{y}^1, \mathbf{y}^2, \mathbf{y}^3$ are (b) evaluated (row-wise) by an ensemble of expert-likelihood models q_1, q_2, q_3 . Under models q_1 and q_2 the best plans are the catastrophic trajectories \mathbf{y}^1 and \mathbf{y}^2 respectively. Our epistemic uncertainty-aware robust (RIP) planning method aggregates the evaluations of the ensemble and proposes the safe plan \mathbf{y}^3 . RIP considers the disagreement between the models and avoid overconfident but catastrophic extrapolations in OOD tasks.

in urban areas. However, it has been repeatedly demonstrated that the reliability of ML models degrades radically when they are exposed to novel settings (i.e., under a shift away from the distribution of observations seen during their training) due to their failure to generalise, leading to catastrophic outcomes (Sugiyama & Kawanabe, 2012; Amodei et al., 2016; Snoek et al., 2019). The diminishing performance of ML models to out-of-training distribution (OOD) regimes is concerning in life-critical applications, such as AD (Quionero-Candela et al., 2009; Leike et al., 2017).

Although there are relatively simple strategies (e.g., stay within the lane boundaries, avoid other cars and pedestrians) that generalise, perception-based, end-to-end approaches, while flexible, they are also susceptible to spurious correlations. Therefore, they can pick up non-causal features that lead to confusion in OOD scenes (de Haan et al., 2019).

Due to the complexity of the real-world and its everchanging dynamics, the deployed agents inevitably face novel situations and should be able to cope with them, to at least (a) identify and ideally (b) recover from them, without failing catastrophically. These desiderata are *not* captured by the existing benchmarks (Ros et al., 2019; Codevilla et al., 2019) and as a consequence, are *not* satisfied by the

^{*}Equal contribution ¹University of Oxford ²University of California, Berkeley. Correspondence to: Angelos Filos <angelos.filos@cs.ox.ac.uk>, Panagiotis Tigas <ptigas@robots.ox.ac.uk>. Code and videos are made available at sites.google.com/view/av-detect-recover-adapt

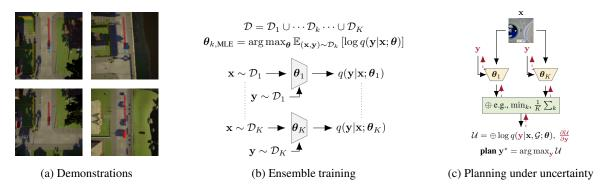


Figure 2. The robust imitative planning (RIP) framework. (a) Expert demonstrations. We assume access to observations \mathbf{x} and expert state \mathbf{y} pairs, collected either in simulation (Dosovitskiy et al., 2017) or in real-world (Caesar et al., 2019; Sun et al., 2019; Kesten et al., 2019). (b) Learning algorithm (cf. Section 3.1). We capture epistemic model uncertainty by training an ensemble of density estimators $\{q(\mathbf{y}|\mathbf{x};\boldsymbol{\theta}_k)\}_{k=1}^K$, via maximum likelihood. Other approximate Bayesian deep learning methods (Gal & Ghahramani, 2016) are also tested. (c) Planning paradigm (cf. Section 3.3). The epistemic uncertainty is taken into account at planning via the aggregation operator \oplus (e.g., \min_k), and the optimal plan \mathbf{y}^* is calculated online with gradient-based optimization through the learned likelihood models.

current state-of-the-art methods (Chen et al., 2019; Tang et al., 2019; Rhinehart et al., 2020), which are prone to fail in unpredictable ways when they experience OOD scenarios (depicted in Figure 1 and empirically verified in Section 4).

In this paper, we demonstrate the practical importance of OOD detection in AD and its importance for safety. The key contributions are summarised as follows:

- 1. **Epistemic uncertainty-aware planning:** We present an epistemic uncertainty-aware planning method, called *robust imitative planning* (RIP) for detecting and recovering from distribution shifts. Simple quantification of epistemic uncertainty with deep ensembles enables detection of distribution shifts. By employing Bayesian decision theory and robust control objectives, we show how we can act conservatively in unfamiliar states which often allows us to recover from distribution shifts (didactic example depicted in Figure 1).
- 2. Uncertainty-driven online adaptation: Our adaptive, online method, called *adaptive robust imitative planning* (AdaRIP), uses RIP's epistemic uncertainty estimates to efficiently query the expert for feedback which is used to adapt on-the-fly, without compromising safety. Therefore, AdaRIP could be deployed in the real world: it can reason about what it does not know and in these cases ask for human guidance to guarantee current safety and enhance future performance.
- 3. Autonomous car novel-scene benchmark: We introduce an autonomous car novel-scene benchmark, called CARNOVEL, to assess the robustness of AD methods to a suite of out-of-distribution tasks. In particular, we evaluate them in terms of their ability to: (a) detect OOD events, measured by the correlation of infractions and model uncertainty; (b) recover from distribution shifts, quantified by the percentage of successful manoeuvres in novel scenes and (c) efficiently adapt to OOD scenarios, provided online supervision.

2. Problem Setting and Notation

We consider sequential decision-making in safety-critical domains. A method is considered safety when it is accurate, with respect to some metric (cf. Sections 4, 6), and certain. **Assumption 1** (Expert demonstrations). We assume access to a dataset, $\mathcal{D} = \{(\mathbf{x}^i, \mathbf{y}^i)\}_{i=1}^N$, of time-profiled expert trajectories (i.e., plans), \mathbf{y} , paired with high-dimensional observations, \mathbf{x} , of the corresponding scenes. The trajectories are drawn from the expert policy, $\mathbf{y} \sim \pi_{expert}(\cdot|\mathbf{x})$.

Our goal is to approximate the (i.e., near-optimal) unknown expert policy, π_{expert} , using imitation learning (Widrow & Smith, 1964; Pomerleau, 1989, IL), based only on the demonstrations, \mathcal{D} . For simplicity, we also make the following assumptions, common in the autonomous driving and robotics literature (Rhinehart et al., 2020; Du et al., 2019).

Assumption 2 (Inverse dynamics). We assume access to an inverse dynamics model (Bellman, 2015, PID controller, \mathbb{I}), which performs the low-level control – inverse planning – a_t (i.e., steering, braking and throttling), provided the current and next states (i.e., positions), s_t and s_{t+1} , respectively. Therefore, we can operate directly on state-only trajectories, $\mathbf{y} = (s_1, \ldots, s_T)$, where the actions are determined by the local planner, $a_t = \mathbb{I}(s_t, s_{t+1}), \ \forall t = 1, \ldots, T-1$.

Assumption 3 (Global planner). We assume access to a global navigation system that we can use to specify high-level goal locations \mathcal{G} or/and commands \mathcal{C} (e.g., turn left/right at the intersection, take the second exit).

Assumption 4 (Perfect localization). We consider the provided locations (e.g., goal, ego-vehicle positions) as accurate, i.e., filtered by a localization system.

These are benign assumptions for many applications in robotics. If required, these quantities can also be learned from data, and are typically easier to learn than π_{expert} .

3. Robust Imitative Planning

We seek an imitation learning method that (a) provides a distribution over expert plans; (b) quantifies epistemic uncertainty to allow for detection of OOD observations and (c) enables robustness to distribution shift with an explicit mechanism for recovery. Our method is shown in Figure 2. First, we present the model used for imitating the expert.

3.1. Bayesian Imitative Model

We perform context-conditioned density estimation of the distribution over future expert trajectories (i.e., plans), using a probabilistic "imitative" model $q(\mathbf{y}|\mathbf{x}; \boldsymbol{\theta})$, trained via maximum likelihood estimation (MLE):

$$\theta_{\text{MLE}} = \underset{\boldsymbol{\theta}}{\operatorname{arg max}} \mathbb{E}_{(\mathbf{x}, \mathbf{y}) \sim \mathcal{D}} \left[\log q(\mathbf{y} | \mathbf{x}; \boldsymbol{\theta}) \right].$$
 (1)

Contrary to existing methods in AD (Rhinehart et al., 2020; Chen et al., 2019), we place a prior distribution $p(\theta)$ over possible model parameters θ , which induces a distribution over the density models $q(\mathbf{y}|\mathbf{x};\theta)$. After observing data \mathcal{D} , the distribution over density models has a posterior $p(\theta|\mathcal{D})$.

Practical implementation. We use an autoregressive neural density estimator (Rhinehart et al., 2018), depicted in Figure 2b, as the imitative model, parametrised by learnable parameters θ . The likelihood of a plan y in context x to come from an expert (i.e., *imitation prior*) is given by:

$$q(\mathbf{y}|\mathbf{x};\boldsymbol{\theta}) = \prod_{t=1}^{T} p(s_t|\mathbf{y}_{< t}, \mathbf{x}; \boldsymbol{\theta})$$
$$= \prod_{t=1}^{T} \mathcal{N}(s_t; \mu(\mathbf{y}_{< t}, \mathbf{x}; \boldsymbol{\theta}), \Sigma(\mathbf{y}_{< t}, \mathbf{x}; \boldsymbol{\theta})), \quad (2)$$

where $\mu(\cdot; \theta)$ and $\Sigma(\cdot; \theta)$ are two heads of a recurrent neural network, with shared torso. We decompose the imitation prior as a telescopic product (cf. Eqn. (2)), where conditional densities are assumed normally distributed, and the distribution parameters are learned (cf. Eqn. (1)). Despite the unimodality of normal distributions, the autoregression (i.e., sequential sampling of normal distributions where the future samples depend on the past) allows to model multimodal distributions (Uria et al., 2016). Although more expressive alternatives exist, such as the mixture of density networks (Bishop, 1994) and normalising flows (Rezende & Mohamed, 2015), we empirically find Eqn. (2) sufficient.

The estimation of the posterior of the model parameters, $p(\theta|\mathcal{D})$, with exact inference is intractable for non-trivial models (Neal, 2012). We use ensembles of deep imitative models as a simple approximation to the posterior $p(\theta|\mathcal{D})$. We consider an ensemble of K components, using θ_k to refer to the parameters of our k-th model q_k , trained with via maximum likelihood (cf. Eqn. (1) and Figure 2b). However,

any (approximate) inference method to recover the posterior $p(\theta|\mathcal{D})$ would be applicable. To that end, we also try Monte Carlo dropout (Gal & Ghahramani, 2016).

3.2. Detecting Distribution Shifts

The log-likelihood of a plan $\log q(\mathbf{y}|\mathbf{x}; \boldsymbol{\theta})$ (i.e., *imitation prior*) is a proxy of the quality of a plan \mathbf{y} in context \mathbf{x} under model $\boldsymbol{\theta}$. We detect distribution shifts by looking at the disagreement of the qualities of a plan under models coming from the posterior, $p(\boldsymbol{\theta}|\mathcal{D})$. We use the variance of the imitation prior with respect to the model posterior, i.e.,

$$u(\mathbf{y}) \triangleq \operatorname{Var}_{p(\boldsymbol{\theta}|\mathcal{D})} \left[\log q(\mathbf{y}|\mathbf{x}; \boldsymbol{\theta}) \right]$$
 (3)

to quantify the model disagreement: Plans at in-distribution scenes have low variance, but high variance in OOD scenes. We can efficiently calculate Eqn. (3) when we use ensembles, or Monte Carlo, sampling-based methods for $p(\theta|\mathcal{D})$.

Having to commit to a decision, just the detection of distribution shifts via the quantification of epistemic uncertainty is insufficient for recovery. Next, we introduce an epistemic uncertainty-aware planning objective that allows for robustness to distribution shifts.

3.3. Planning Under Epistemic Uncertainty

We formulate planning to a goal location \mathcal{G} under epistemic uncertainty, i.e., posterior over model parameters $p(\boldsymbol{\theta}|\mathcal{D})$, as the optimization (Barber, 2012) of the generic objective, which we term *robust imitative planning* (RIP):

$$\mathbf{y}_{\text{RIP}}^{\mathcal{G}} \triangleq \underset{\mathbf{y}}{\operatorname{arg max}} \underbrace{\begin{array}{c} \oplus \\ \boldsymbol{\theta} \in \operatorname{supp}\left(p(\boldsymbol{\theta}|\mathcal{D})\right) \end{array}}_{\boldsymbol{\theta} \in \operatorname{supp}\left(p(\boldsymbol{\theta}|\mathcal{D})\right)} \underbrace{\begin{array}{c} \log p(\mathbf{y}|\mathcal{G}, \mathbf{x}; \boldsymbol{\theta}) \\ \text{imitation posterior} \end{array}}_{\text{imitation prior}} = \underset{\mathbf{y}}{\operatorname{arg max}} \underbrace{\begin{array}{c} \oplus \\ \boldsymbol{\theta} \in \operatorname{supp}\left(p(\boldsymbol{\theta}|\mathcal{D})\right) \end{array}}_{\boldsymbol{\theta} \in \operatorname{supp}\left(p(\boldsymbol{\theta}|\mathcal{D})\right)} \underbrace{\begin{array}{c} \log q(\mathbf{y}|\mathbf{x}; \boldsymbol{\theta}) + \log p(\mathcal{G}|\mathbf{y}) \\ \text{imitation prior} \end{array}}_{\text{goal likelihood}}, \tag{4}$$

where \oplus is an operator (defined below) applied on the posterior $p(\boldsymbol{\theta}|\mathcal{D})$ and the goal-likelihood is given, for example, by a Gaussian centred at the final goal location $s_T^{\mathcal{G}}$ and a pre-specified tolerance $\epsilon, p(\mathcal{G}|\mathbf{y}) = \mathcal{N}(\mathbf{y}_T; \mathbf{y}_T^{\mathcal{G}}, \epsilon^2 I)$.

Intuitively, we choose the plan $\mathbf{y}_{\text{RIP}}^{\mathcal{G}}$ that maximises the likelihood to have come from an expert demonstrator (i.e., "imitation prior") and is "close" to the goal \mathcal{G} . The model posterior $p(\boldsymbol{\theta}|\mathcal{D})$ represents our belief (uncertainty) about the true expert model, having observed data \mathcal{D} and from prior $p(\boldsymbol{\theta})$ and the aggregation operator \oplus determines our level of awareness to uncertainty under a unified framework.

For example, a deep imitative model (Rhinehart et al., 2020) is a particular instance of the more general family of objectives described by Eqn. (4), where the operator \oplus selects a

single θ_k from the posterior (point estimate). However, this approach is oblivious to the epistemic uncertainty and prone to fail in unfamiliar scenes (cf. Section 4).

In contrast, we focus our attention on two aggregation operators due to their favourable properties, which take epistemic uncertainty into account: (a) one inspired by robust control (Wald, 1939) which encourages pessimism in the face of uncertainty and (b) one from Bayesian decision theory, which marginalises the epistemic uncertainty. Table 1 summarises the different operators considered in our experiments. Next, we motivate the used operators.

3.3.1. WORST CASE MODEL (RIP-WCM)

In the face of (epistemic) uncertainty, robust control (Wald, 1939) suggests to act pessimistically – reason about the worst case scenario and optimise it. All models with non-zero posterior probability $p(\theta|\mathcal{D})$ are likely and hence our robust imitative planning with respect to the worst case model (RIP-WCM) objective acts with respect to the most pessimistic model, i.e.,

$$s_{\text{RIP-WCM}} \triangleq \underset{\mathbf{y}}{\operatorname{arg \, max}} \min_{\boldsymbol{\theta} \in \operatorname{supp}\left(p(\boldsymbol{\theta}|\mathcal{D})\right)} \log q(\mathbf{y}|\mathbf{x}; \boldsymbol{\theta}).$$
 (5)

The solution of the $\arg\max_{\mathbf{y}} \min_{\boldsymbol{\theta}}$ optimization problem in Eqn. (5) is generally not tractable, but our deep ensemble approximation enables us to solve it by evaluating the minimum over a finite number of K models. The maximization over plans, \mathbf{y} , is solved with online gradient-based adaptive optimization, specifically ADAM (Kingma & Ba, 2014). An alternative online planning method with a trajectory library (Liu & Atkeson, 2009) (c.f. Appendix D) is used too but its performance in OOD scenes is noticeably worse than online gradient descent.

Alternative, "softer" robust operators can be used instead of the minimum, including the Conditional Value at Risk (Embrechts et al., 2013; Rajeswaran et al., 2016, CVaR) that employs quantiles. CVaR may be more useful in cases of full support model posterior, where there may be a pessimistic but trivial model, for example, due to misspecification of the prior, $p(\theta)$, or due to the approximate inference procedure. Mean-variance optimization (Kahn et al., 2017; Kenton et al., 2019) can be also used, aiming to directly minimise the distribution shift metric, as defined in Eqn. (3).

Next, we present a different aggregator for epistemic uncertainty that is not as pessimistic as RIP-WCM and, as found empirically, works sufficiently well too.

3.3.2. MODEL AVERAGING (RIP-MA)

In the face of (epistemic) uncertainty, Bayesian decision theory (Barber, 2012) uses the predictive posterior (i.e., model averaging), which weights each model's contribution according to its posterior probability, i.e.,

$$s_{\text{RIP-MA}} \triangleq \arg \max_{\mathbf{y}} \int p(\boldsymbol{\theta}|\mathcal{D}) \log q(\mathbf{y}|\mathbf{x};\boldsymbol{\theta}) d\boldsymbol{\theta}.$$
 (6)

Despite the intractability of the exact integration, the ensemble approximation used allows us to efficiently estimate and optimise the objective. We call this method *robust imitative planning with model averaging* (RIP-MA), where the more likely models' impacts are up-weighted according to the predictive posterior.

From a multi-objective optimization point of view, we can interpret the log-likelihood, $\log q(\mathbf{y}|\mathbf{x};\boldsymbol{\theta})$, as the utility of a task $\boldsymbol{\theta}$, with importance $p(\boldsymbol{\theta}|\mathcal{D})$, given by the posterior density. Then RIP-MA in Eqn. (6) gives the Pareto efficient solution (Barber, 2012) for the tasks $\boldsymbol{\theta} \in \operatorname{supp}(p(\boldsymbol{\theta}|\mathcal{D}))$.

Table 1. Robust imitative planning (RIP) unified framework. The different aggregation operators applied on the posterior distribution $p(\theta|\mathcal{D})$, approximated with the deep ensemble (Lakshminarayanan et al., 2017) components θ_k .

Methods	$\mathbf{Operator} \oplus$	Interpretation
Imitative Models	$\log q_{k=1}$	Sample
Best Case (RIP-BCM)	$\max_k \log q_k$	Max
Robust Imita	tive Planning (ours)
Model Average (RIP-MA)	$\sum_{k} \log q_k$	Geometric Mean
Worst Case (RIP-WCM)	$\min_k \log q_k$	Min

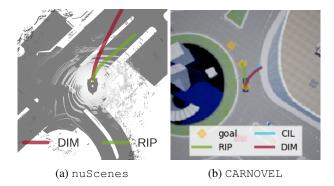


Figure 3. RIP's (ours) robustness to OOD scenarios, compared to (Codevilla et al., 2018, CIL) and (Rhinehart et al., 2020, DIM).

4. Benchmarking Robustness to Novelty

We designed our experiments to answer the following questions: Q1. Can autonomous driving, imitation-learning, epistemic-uncertainty unaware methods detect distribution shifts? Q2. How robust are these methods under distribution shifts, i.e., can they recover? Q3. Does RIP's epistemic uncertainty quantification enable identification of novel scenes? Q4. Does RIP's explicit mechanism for recovery from distribution shifts lead to improved performance? To that end, we conduct experiments both on real data, in

Table 2. We evaluate different autonomous driving prediction methods in terms of their robustness to distribution scene, in the nuScenes ICRA 2020 challenge (Phan-Minh et al., 2019). We use the provided train–val–test splits and report performance on the test (i.e., out-of-sample) scenarios. A "♣" indicates methods that use LIDAR observation, as in (Rhinehart et al., 2019), and a "♦" methods that use bird-view privileged information, as in (Phan-Minh et al., 2019). A "★" indicates that we used the results from the original paper, otherwise we used our implementation. Standard errors are in gray (via bootstrap sampling). The **outperforming** method is in bold.

	Boston			Singapore		
Methods	minADE ₁ \downarrow (2073 scenes	minADE ₅ \downarrow , 50 samples, o	$\begin{array}{c} \text{minFDE}_1 \downarrow \\ \text{pen-loop planning)} \end{array}$	minADE₁↓ (1189 scenes	minADE ₅ \downarrow , 50 samples, o	$\begin{array}{c} minFDE_1 \downarrow \\ pen-loop\ planning) \end{array}$
MTP [♦] ★ (Cui et al., 2019)	4.13	3.24	9.23	4.13	3.24	9.23
MultiPath [♦] ★ (Chai et al., 2019)	3.89	3.34	9.19	3.89	3.34	9.19
CoverNet [♦] ★ (Phan-Minh et al., 2019)	3.87	2.41	9.26	3.87	2.41	9.26
DIM (Rhinehart et al., 2020)	3.64 ± 0.05	2.48 ± 0.02	8.22±0.13	$\begin{array}{ c c c c c c c c c c c c c c c c c c c$	2.95 ± 0.01	8.91±0.08
RIP-BCM (baseline, cf. Table 1)	3.53 ± 0.04	2.37 ± 0.01	7.92±0.09		2.70 ± 0.01	8.39±0.03
RIP-MA* (ours, cf. Section 3.3.2)	3.39 ±0.03	2.33 ± 0.01	7.62±0.07	3.48±0.01	2.69 ± 0.02	8.19 ±0.02
RIP-WCM* (ours, cf. Section 3.3.1)	3.29 ±0.03	2.28 ± 0.00	7.45 ±0.05	3.43±0.01	2.66 ± 0.01	8.09 ±0.04

Section 4.1, and on simulated scenarios, in Section 4.2, comparing our method (RIP) against current state-of-the-art driving methods.

4.1. nuScenes

We first compare our robust planning objectives (cf. Eqn. (5–6)) against existing state-of-the-art imitation learning methods in a prediction task (Phan-Minh et al., 2019), based on nuScenes (Caesar et al., 2019), the public, real-world, large-scale dataset for autonomous driving. Since we do not have control over the scenes split, we cannot guarantee that the evaluation is under distribution shifts, but only test out-of-sample performance, addressing question **Q4**.

4.1.1. METRICS

For fair comparison with the baselines, we use the metrics from the ICRA 2020 nuscenes prediction challenge.

Displacement error. The quality of a plan, y, with respect to the ground truth prediction, y^* is measured by the average displacement error, i.e.,

$$ADE(\mathbf{y}) \triangleq \frac{1}{T} \sum_{t=1}^{T} \|s_t - s_t^*\|,$$
 (7)

where $\mathbf{y} = (s_1, \dots, s_T)$. Stochastic models, such as our imitative model, $q(\mathbf{y}|\mathbf{x}; \boldsymbol{\theta})$, can be evaluated based on their samples, using the minimum (over k samples) ADE (i.e., minADE_k), i.e.,

$$\min \mathsf{ADE}_k(q) \triangleq \min_{\{\mathbf{y}^i\}_{i=1}^k \sim q(\mathbf{y}|\mathbf{x})} \mathsf{ADE}(\mathbf{y}^i) \,. \tag{8}$$

In prior work, Phan-Minh et al. (2019) studied minADE_k for k > 1 in order to assess the quality of the generated samples from a model, q. Although we report minADE_k for $k = \{1, 5\}$, we are mostly interested in the decision-making

(planning) task, where the driving agent commits to a *single* plan, k = 1. We also study the final displacement error (FDE), or equivalently minFDE₁, i.e.,

$$\min FDE_1(\mathbf{y}) \triangleq \|s_T - s_T^*\|. \tag{9}$$

4.1.2. BASELINES

We compare our contribution to state-of-the-art methods in the nuScenes dataset: the Multiple-Trajectory Prediction (Cui et al., 2019, MTP), MultiPath (Chai et al., 2019) and CoverNet (Phan-Minh et al., 2019), all of which score a (fixed) set of trajectories, i.e., trajectory library (Liu & Atkeson, 2009). Moreover, we implement the Deep Imitative Model (Rhinehart et al., 2020, DIM) and an optimistic variant of RIP, termed RIP-BCM and described in Table 1.

4.1.3. Offline Forecasting Experiments

We use the provided train-val-test splits from (Phan-Minh et al., 2019), for towns Boston and Singapore. For all methods we use N=50 trajectories, and in case of both DIM and RIP, we only optimise the "imitation prior" (cf. Eqn. 4), since goals are not provided, running N planning procedures with different random initializations. The performance of the baselines and our methods are reported on Table 2. We can affirmatively answer $\mathbf{Q4}$ since RIP consistently outperforms the current state-of-the-art methods in out-of-sample evaluation. Moreover, $\mathbf{Q2}$ can be partially answered, since the epistemic-uncertainty-unaware baselines underperformed compared to RIP.

Nonetheless, since we do not have full control over train and test splits at the ICRA 2020 challenge and hence we cannot introduce distribution shifts, we are not able to address questions **Q1** and **Q3** with the nuScenes benchmark. To that end, we now introduce a control benchmark based on the CARLA driving simulator (Dosovitskiy et al., 2017).

Table 3. We evaluate different autonomous driving methods in terms of their robustness to distribution shifts, in our new benchmark, CARNOVEL. All methods are trained on CARLA Town01 using imitation learning on expert demonstrations from the autopilot (Dosovitskiy et al., 2017). A "†" indicates methods that use first-person camera view, as in (Chen et al., 2019), a "♣" methods that use LIDAR observation, as in (Rhinehart et al., 2020) and a "♦" methods that use the ground truth game engine state, as in (Chen et al., 2019). A "★" indicates that we used the reference implementation from the original paper, otherwise we used our implementation. For all the scenes we chose pairs of start-destination locations and ran 10 trials with randomised initial simulator state for each pair. Standard errors are in gray (via bootstrap sampling). The **outperforming** method is in bold. The complete CARNOVEL benchmark results are in Appendix B.

	AbnormalTurns		Hills		Roundabouts	
Methods	Success \uparrow (7 × 10 scenes, %)	Infra/km \downarrow (×1 e -3)	Success \uparrow (4 × 10 scenes, %)	Infra/km \downarrow (×1 e -3)	Success \uparrow (5 × 10 scenes, %)	Infra/km \downarrow (×1 e -3)
CIL♣★ (Codevilla et al., 2018)	65.71 ± 07.37	7.04 ± 5.07	60.00±29.34	4.74 ± 3.02	20.00±00.00	4.60 ± 3.23
LbC†★ (Chen et al., 2019)	00.00 ± 00.00	5.81 ± 0.58	50.00±00.00	1.61 ± 0.15	08.00±10.95	3.70 ± 0.72
LbC-GT♦★ (Chen et al., 2019)	02.86 ± 06.39	3.68 ± 0.34	05.00±11.18	3.36 ± 0.26	00.00±00.00	6.47 ± 0.99
DIM ⁴ (Rhinehart et al., 2020)	74.28±11.26	5.56 ± 4.06	70.00±10.54	6.87 ± 4.09	20.00±09.42	6.19 ± 4.73
RIP-BCM ⁴ (baseline, cf. Table 1)	68.57±09.03	7.93 ± 3.73	75.00±00.00	5.49 ± 4.03	06.00±09.66	6.78 ± 7.05
RIP-MA (ours, cf. Section 3.3.2)	84.28 ±14.20	7.86 ± 5.70	97.50 ±07.90	0.26 ±0.54	38.00 ±06.32	5.48 ± 5.56
RIP-WCM (ours, cf. Section 3.3.1)	87.14 ±14.20	4.91 ± 3.60	87.50 ±13.17	1.83 ±1.73	42.00 ±06.32	4.32 ± 1.91

4.2. CARNOVEL

In order to access the robustness of AD methods to novel, OOD driving scenarios, we introduce a benchmark, called CARNOVEL. In particular, CARNOVEL is built on the CARLA simulator (Dosovitskiy et al., 2017). Offline expert demonstrations¹ from Town01 are provided for training. Then, the driving agents are evaluated on a suite of OOD navigation tasks, including but not limited to roundabouts, challenging non-right-angled turns and hills, none of which are experienced during training. The CARNOVEL tasks are summarised in Appendix A. Next, we introduce metrics that quantify and help us answer questions Q1, Q3.

4.2.1. METRICS

Since we are studying navigation tasks, agents should be able to *reach safely* pre-specified *destinations*. As done also in previous work (Codevilla et al., 2018; Rhinehart et al., 2020; Chen et al., 2019), the **infractions per kilometre** metric (i.e., violations of rules of the road and accidents per driven kilometre) measures how safely the agent navigates. The **success rate** measures the percentage of successful navigations to the destination, without any infraction. However, these standard metrics do not directly reflect the methods' performance under distribution shifts. As a result, we introduce two new metrics for quantifying the performance in out-of-training distribution tasks:

Detection score. The correlation of infractions and model's uncertainty termed *detection score* is used to measure a method's ability to predict the OOD scenes that lead to catastrophic events. As discussed by Michelmore et al.

(2018), we look at time windows of 4 seconds (Taoka, 1989; Coley et al., 2009). A method that can detect potential infractions should have high detection score.

Recovery score. The percentage of successful manoeuvres in novel scenes — where the uncertainty-unaware methods fail — is used to quantify a method's ability to recover from distribution shifts. We refer to this metric as *recovery score*. A method that is oblivious to novelty should have 0 recovery score, but positive otherwise.

4.2.2. BASELINES

We compare RIP against the current state-of-the-art imitation learning methods in the CARLA benchmark (Codevilla et al., 2018; Rhinehart et al., 2020; Chen et al., 2019). Apart from DIM and RIP-BCM, discussed in Section 4.1.2, we also benchmark:

Conditional imitation learning (Codevilla et al., 2018, CIL) is a discriminative behavioural cloning method that conditions its predictions on contextual information (e.g., LIDAR) and high-level commands (e.g., turn left, go straight).

Learning by cheating (Chen et al., 2019, LbC) is a method that builds on CIL and uses (cross-modal) distillation of privileged information (e.g., game state, rich, annotated bird-eye-view observations) to a sensorimotor agent. For reference, we also evaluate the agent who has uses privileged information directly (i.e., teacher), which we term LbC-GT.

4.2.3. Online Planning Experiments

All the methods are trained on offline expert demonstrations from CARLA Town01. We perform 10 trials per CARNOVEL task with randomised initial simulator state and the results are reported on Table 3 and Appendix B.

¹using the CARLA rule-based autopilot (Dosovitskiy et al., 2017) without actuator noise.

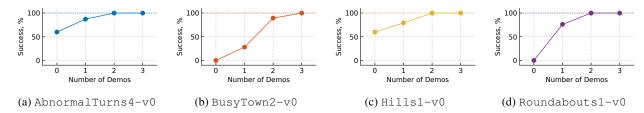


Figure 4. Adaptation scores of AdaRIP (cf. Section 5) on CARNOVEL tasks that RIP-WCM and RIP-MA (cf. Section 3) do worst. We observe that as the number of online expert demonstrations increases, the success rate improves thanks to online model adaptation.

Our robust imitative planning (i.e., RIP-WCM and RIP-MA) consistently outperforms the current state-of-the-art imitation learning-based methods in novel, OOD driving scenarios. In alignment with the experimental results from nuScenes (cf. Section 4.1), we address questions **Q4** and **Q2**, reaching the conclusion that RIP's epistemic uncertainty explicit mechanism for recovery improves its performance under distribution shifts, compared to epistemic uncertainty-unaware methods. As a result, RIP's recovery score (cf. Section 4.2.1) is higher than the baselines.

Towards distribution shift detection and answering questions **Q1** and **Q3**, we collect 50 scenes for each method that led to a crash, record the uncertainty 4 seconds (Taoka, 1989) before the accident and assert if the uncertainties can be used for detection. RIP's (ours) predictive variance (cf. Eqn. (3)) serves as a useful detector, while DIM's (Rhinehart et al., 2020) negative log-likelihood was unable to detect catastrophes. The results are illustrated on Figure 5.

Despite RIP's improvement over current state-of-the-art methods with 97.5% success rate and 0.26 infractions per driven kilometre (cf. Table 3), the safety-critical nature of the task mandates higher performance. Towards this goal, we introduce an online adaptation variant of RIP.

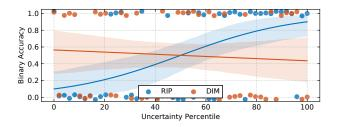


Figure 5. Uncertainty estimators as indicators of catastrophes on CARNOVEL. We collect 50 scenes for each model that led to a crash, record the uncertainty 4 seconds (Taoka, 1989) before the accident and assert if the uncertainties can be used for detection. RIP's (ours) predictive variance (in blue, cf. Eqn. (3)) serves as a useful detector, while DIM's (Rhinehart et al., 2020) negative log-likelihood (in orange) cannot be used for detecting catastrophes.

5. Adaptive Robust Imitative Planning

We empirically observe that the quantification of epistemic uncertainty and its use in the RIP objectives is not always sufficient to recover from shifts away from the training distribution (cf. Section 4.2.3). However, we can use uncertainty estimates to ask the human driver to take back control or default to a safe policy, avoiding potential infractions. In the former case, the human driver's behaviors can be recorded and used to reduce RIP's epistemic uncertainty via online adaptation. The epistemic uncertainty is reducible and hence it can be eliminated, provided enough demonstrations.

We propose an adaptive variant of RIP, called AdaRIP, which uses the epistemic uncertainty estimates to decide when to query the human driver for feedback, which is used to update its parameters *online*, adapting to arbitrary new driving scenarios. AdaRIP relies on external, online feedback from an expert demonstrator², similar to DAgger (Ross et al., 2011) and its variants (Zhang & Cho, 2016; Cronrath et al., 2018). However, unlike this prior work, AdaRIP uses an epistemic uncertainty-aware acquisition mechanism. AdaRIP's pseudocode is given in Algorithm 1.

The uncertainty (i.e., variance) threshold, τ , is calibrated on a validation dataset, such that it matches a pre-specified level of false negatives, using a similar analysis to Figure 5.

6. Benchmarking Adaptation

The goal of this section is to provide experimental evidence for answering the following questions: **Q5.** Can RIP's epistemic-uncertainty estimation be used for efficiently querying an expert for online feedback (i.e., demonstrations)? **Q6.** Does AdaRIP's online adaptation mechanism improve success rate?

We evaluate AdaRIP on CARNOVEL tasks, where the CARLA autopilot (Dosovitskiy et al., 2017) is queried for demonstrations online when the predictive variance (cf. Eqn. (3)) exceeds a threshold, chosen according to RIP's detection score, (cf. Figure 5). We measure performance

²AdaRIP is also compatible with other feedback mechanisms, such as expert preferences (Christiano et al., 2017) or explicit reward functions (de Haan et al., 2019).

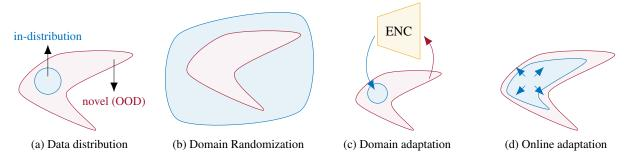


Figure 6. Common approaches to distribution shift, as in (a) there are novel (OOD) points that are outside the support of the training data: (b) domain randomization (e.g., Sadeghi & Levine (2016)) covers the data distribution by *exhaustively* sampling configurations from a simulator; (c) domain adaptation (e.g., McAllister et al. (2019)) projects (or encodes) the (OOD) points to the in-distribution space and (d) online adaptation (e.g., Ross et al. (2011)) progressively expands the in-distribution space by incorporating online, external feedback.

according to the:

Adaptation score. The improvement in success rate as a function of number of online expert demonstrations is used to measure a method's ability to adapt efficiently online. We refer to this metric as *adaptation score*. A method that can adapt online should have a positive adaptation score.

AdaRIP's performance on the most challenging CARNOVEL tasks is summarised in Figure 4, where, as expected, the success rate improves as the number of online demonstrations increases. Qualitative examples are illustrated in Appendix C.

Although AdaRIP can adapt to any distribution shift, it is prone to catastrophic forgetting and sample-inefficiency, as many online methods (French, 1999). In this paper, we only demonstrate AdaRIP's efficacy to adapt under distribution shifts and do not address either of these limitations. Future work lies in providing a practical, sample-efficient algorithm to be used in conjunction with the AdaRIP framework. Methods for efficient (e.g., few-shot or zero-shot) and safe adaptation (Finn et al., 2017; Zhou et al., 2019) are orthogonal to AdaRIP and hence any improvement in these fields could be directly used for AdaRIP.

7. Related Work

Imitation learning. Learning from expert demonstrations (i.e., imitation learning (Widrow & Smith, 1964; Pomerleau, 1989, IL)) is an attractive framework for sequential decision-making in safety-critical domains such as autonomous driving, where trial and error learning has little to no safety guarantees during training. A plethora of expert driving demonstrations has been used for IL (Caesar et al., 2019; Sun et al., 2019; Kesten et al., 2019) since a model mimicking expert demonstrations can simply learn to stay in "safe", expert-like parts of the state space and no explicit reward function need be specified.

On the one hand, behavioural cloning approaches (Liang

et al., 2018; Sauer et al., 2018; Li et al., 2018; Codevilla et al., 2018; 2019; Chen et al., 2019) fit commandconditioned discriminative sequential models to expert demonstrations, which are used in deployment to produce expert-like trajectories. On the other hand, Rhinehart et al. (2020) proposed command-unconditioned expert trajectory density models which are used for planning trajectories that both satisfy the goal constraints and are likely under the expert model. However, both of these approaches fit pointestimates to their parameters, thus do not quantify their model (epistemic) uncertainty, as explained next. This is especially problematic when estimating what an expert would or would not do in unfamiliar, OOD scenes. In contrast, our methods, RIP and AdaRIP, does quantify epistemic uncertainty in order to both improve planning performance and triage situations in which an expert should intervene.

Novelty detection & epistemic uncertainty. A principled means to capture epistemic uncertainty is with Bayesian inference to compute the predictive distribution. However, evaluating the posterior $p(\boldsymbol{\theta}|\mathcal{D})$ with exact inference is intractable for non-trivial models (Neal, 2012). Approximate inference methods (Graves, 2011; Blundell et al., 2015; Gal & Ghahramani, 2016; Hernández-Lobato & Adams, 2015) have been introduced that can efficiently capture epistemic uncertainty. One approximation for epistemic uncertainty in deep models is model ensembles (Lakshminarayanan et al., 2017; Chua et al., 2018). Prior work by Kahn et al. (2017) and Kenton et al. (2019) use ensembles of deep models to detect and avoid catastrophic actions in navigation tasks, although they can not recover from or adapt to distribution shifts. Our epistemic uncertainty-aware planning objective, RIP, instead, managed to recover from some distribution shifts, as shown experimentally in Section 4.

Coping with distribution shift. Strategies to cope with distribution shift include (a) domain randomization; (b) domain adaptation and (c) online adaptation. *Domain randomization* assumes access to a simulator and *exhaustively* searches for configurations that cover all the data distribu-

```
Algorithm 1: Adaptive Robust Imitative Planning
    Input:
                                       \mathbb{I}(a_t|s_t,s_{t+1}) Local planner
    \mathcal{D} Demonstrations
    K Number of models
                                      q(\mathbf{y}|\mathbf{x};\boldsymbol{\theta})
                                                             Imitative model
    B Data buffer
                                                            Goal likelihood
                                       p(\mathcal{G}|\mathbf{y})
        Variance threshold
                                      p(\boldsymbol{\theta})
                                                             Model prior
          Approximate model posterior
            inference, e.g., deep ensemble
1 for model index k = 1 \dots K do
          Bootstrap sample dataset \mathcal{D}_k \overset{\mathsf{boot}}{\sim} \mathcal{D}
2
          Sample model parameters from prior, \theta_k \sim p(\theta)
3
          Train ensemble's k-component via maximum
            likelihood estimation (MLE) // Eqn. (1)
            \boldsymbol{\theta}_k \leftarrow \arg \max_{\boldsymbol{\theta}} \mathbb{E}_{(\mathbf{x}, \mathbf{y}) \sim \mathcal{D}_k} \left[ \log q(\mathbf{y} | \mathbf{x}; \boldsymbol{\theta}) \right]
    // Online planning
\mathbf{x}, \mathcal{G} \leftarrow \text{env.reset}()
    while not done do
          Get robust imitative plan // Eqn. (4) \mathbf{y}^* \leftarrow \arg\max_{\mathbf{y}} \bigoplus_{\boldsymbol{\theta}} \log q(\mathbf{y}|\mathbf{x};\boldsymbol{\theta}) + \log p(\mathcal{G}|\mathbf{y})
          // Online adaptation
          Estimate the predictive variance of the y^* plan's quality
            under the model posterior // Eqn. (3)
            u(\mathbf{y}^*) = \text{Var}_{p(\boldsymbol{\theta}|\mathcal{D})} \left[ \log q(\mathbf{y}^*|\mathbf{x}; \boldsymbol{\theta}) \right]
          if u(\mathbf{y}^*) > \tau then
                \mathbf{y}^* \leftarrow \text{Query expert at } \mathbf{x}
10
                 \mathcal{B} \leftarrow \mathcal{B} \cup (\mathbf{x}, \mathbf{y}^*)
11
                 Update model posterior on \mathcal{B} // with any
12
                        few-shot adaptation method
          a_t \leftarrow \mathbb{I}(\cdot|\mathbf{y}^*)
13
          \mathbf{x}, \mathcal{G}, \text{done} \leftarrow \text{env.step}(a_t)
14
```

tion support in order to eliminate OOD scenes, as illustrated in Figure 6b. This approach has been successfully used in simple robotic tasks (Sadeghi & Levine, 2016; OpenAI et al., 2018; Akkaya et al., 2019) but it is impractical for use in large, real-world tasks, such as AD. Domain adaptation and bisimulation (Castro & Precup, 2010), depicted in Figure 6c, tackle OOD points by projecting them back to in-distribution points, that are "close" to training points according to some metric. Despite its success in simple visual tasks (McAllister et al., 2019), it has no guarantees under arbitrary distribution shifts. In contrast, online learning methods (Cesa-Bianchi & Lugosi, 2006; Ross et al., 2011; Zhang & Cho, 2016; Cronrath et al., 2018) have no-regret guarantees and, provided frequent expert supervision, they asymptotically cover the whole data distribution's support, adaptive to any distribution shift, as shown in Figure 6d. In order to continually cope with distribution shift, a learner must receive interactive feedback (Ross et al., 2011), however, the frequency of this costly feedback should be minimised. Our epistemic-uncertainty-aware method, Robust Imitative Planning can cope with some OOD events, thereby reducing the system's dependency on expert feedback, and can use this uncertainty to decide when it cannot cope—when the expert must intervene.

Current benchmarks. We are interested in the control problem, where AD agents get deployed in reactive environments and make sequential decisions. The CARLA Challenge (Ros et al., 2019; Dosovitskiy et al., 2017; Codevilla et al., 2019) is an open-source benchmark for control in AD. It is based on 10 traffic scenarios from the NHTSA pre-crash typology (National Highway Traffic Safety Administration, 2007) to inject challenging driving situations into traffic patterns encountered by AD agents. The methods are only assessed in terms of their generalization to weather conditions, the initial state of the simulation (e.g., the start and goal locations, and the random seed of other agents.) and the traffic density (i.e., empty town, regular traffic and dense traffic).

Despite these challenging scenarios selected in the CARLA Challenge, the agents are allowed to train on the same scenarios in which they evaluated, and so *the robustness to distributional shift is not assessed*. Consequently, both Chen et al. (2019) and Rhinehart et al. (2020) manage to solve the CARLA Challenge with almost 100% success rate, when trained in Town01 and tested in Town02. However, both methods score *almost* 0% when evaluated in Roundabouts due to the presence of OOD road morphologies, as discussed in Section 4.2.3.

8. Summary and Conclusions

To summarise, in this paper, we studied autonomous driving agents in out-of-training distribution tasks (i.e. under distribution shifts). We introduced an epistemic uncertainty-aware planning method, called robust imitative planning (RIP), which can detect and recover from distribution shifts, as shown experimentally in a real prediction task, nuScenes, and a driving simulator, CARLA. We presented an adaptive variant (AdaRIP) which uses RIP's epistemic uncertainty estimates to efficiently query the expert for online feedback and adapt its model parameters online. We also introduced and open-sourced an autonomous car novel-scene benchmark, termed CARNOVEL, to assess the robustness of driving agents to a suite of OOD tasks.

Acknowledgements

This work was supported by the UK EPSRC CDT in Autonomous Intelligent Machines and Systems (grant reference EP/L015897/1). This project has received funding from the Office of Naval Research, the DARPA Assured Autonomy Program, and ARL DCIST CRA W911NF-17-2-0181, Microsoft Azure and Intel AI Labs.

References

- Akkaya, I., Andrychowicz, M., Chociej, M., Litwin, M., McGrew, B., Petron, A., Paino, A., Plappert, M., Powell, G., Ribas, R., et al. Solving Rubik's cube with a robot hand. *arXiv preprint arXiv:1910.07113*, 2019.
- Amodei, D., Olah, C., Steinhardt, J., Christiano, P., Schulman, J., and Mané, D. Concrete problems in AI safety. *arXiv preprint arXiv:1606.06565*, 2016.
- Barber, D. *Bayesian reasoning and machine learning*. Cambridge University Press, 2012.
- Bellman, R. E. *Adaptive control processes: a guided tour*. Princeton university press, 2015.
- Bishop, C. M. Mixture density networks. 1994.
- Blundell, C., Cornebise, J., Kavukcuoglu, K., and Wierstra, D. Weight uncertainty in neural networks. *arXiv preprint arXiv:1505.05424*, 2015.
- Caesar, H., Bankiti, V., Lang, A. H., Vora, S., Liong, V. E., Xu, Q., Krishnan, A., Pan, Y., Baldan, G., and Beijbom, O. nuscenes: A multimodal dataset for autonomous driving. arXiv preprint arXiv:1903.11027, 2019.
- Castro, P. S. and Precup, D. Using bisimulation for policy transfer in MDPs. In *AAAI Conference on Artificial Intelligence*, 2010.
- Cesa-Bianchi, N. and Lugosi, G. *Prediction, learning, and games*. Cambridge University Press, 2006.
- Chai, Y., Sapp, B., Bansal, M., and Anguelov, D. Multipath: Multiple probabilistic anchor trajectory hypotheses for behavior prediction. *arXiv preprint arXiv:1910.05449*, 2019.
- Chen, D., Zhou, B., Koltun, V., and Krähenbühl, P. Learning by cheating. *arXiv preprint arXiv:1912.12294*, 2019.
- Christiano, P. F., Leike, J., Brown, T., Martic, M., Legg, S., and Amodei, D. Deep reinforcement learning from human preferences. In *Advances in Neural Information Processing Systems*, pp. 4299–4307, 2017.
- Chua, K., Calandra, R., McAllister, R., and Levine, S. Deep reinforcement learning in a handful of trials using probabilistic dynamics models. In *Neural Information Process*ing Systems (NeurIPS), pp. 4754–4765, 2018.
- Codevilla, F., Miiller, M., López, A., Koltun, V., and Dosovitskiy, A. End-to-end driving via conditional imitation learning. In *International Conference on Robotics and Automation (ICRA)*, pp. 1–9. IEEE, 2018.


- Codevilla, F., Santana, E., López, A. M., and Gaidon, A. Exploring the limitations of behavior cloning for autonomous driving. In *International Conference on Computer Vision (ICCV)*, pp. 9329–9338, 2019.
- Coley, G., Wesley, A., Reed, N., and Parry, I. Driver reaction times to familiar, but unexpected events. *TRL Published Project Report*, 2009.
- Cronrath, C., Jorge, E., Moberg, J., Jirstrand, M., and Lennartson, B. BAgger: A Bayesian algorithm for safe and query-efficient imitation learning. https://personalrobotics.cs.washington.edu/workshops/mlmp2018/assets/docs/24_CameraReadySubmission_180928_BAgger.pdf, 2018.
- Cui, H., Radosavljevic, V., Chou, F.-C., Lin, T.-H., Nguyen, T., Huang, T.-K., Schneider, J., and Djuric, N. Multimodal trajectory predictions for autonomous driving using deep convolutional networks. In 2019 International Conference on Robotics and Automation (ICRA), pp. 2090–2096. IEEE, 2019.
- de Haan, P., Jayaraman, D., and Levine, S. Causal confusion in imitation learning. In *Neural Information Processing Systems (NeurIPS)*, pp. 11693–11704, 2019.
- Dosovitskiy, A., Ros, G., Codevilla, F., Lopez, A., and Koltun, V. CARLA: An open urban driving simulator. *arXiv preprint arXiv:1711.03938*, 2017.
- Du, Y., Lin, T., and Mordatch, I. Model based planning with energy based models. *arXiv preprint arXiv:1909.06878*, 2019.
- Embrechts, P., Klüppelberg, C., and Mikosch, T. *Modelling extremal events: for insurance and finance*, volume 33. Springer Science & Business Media, 2013.
- Finn, C., Abbeel, P., and Levine, S. Model-agnostic metalearning for fast adaptation of deep networks. In *International Conference on Machine Learning (ICML)*, pp. 1126–1135, 2017.
- French, R. M. Catastrophic forgetting in connectionist networks. *Trends in cognitive sciences*, 3(4):128–135, 1999.
- Gal, Y. and Ghahramani, Z. Dropout as a Bayesian approximation: Representing model uncertainty in deep learning. In *International Conference on Machine Learning (ICML)*, pp. 1050–1059, 2016.
- Graves, A. Practical variational inference for neural networks. In *Neural Information Processing Systems* (*NeurIPS*), pp. 2348–2356, 2011.

- Hernández-Lobato, J. M. and Adams, R. Probabilistic backpropagation for scalable learning of Bayesian neural networks. In *International Conference on Machine Learning* (*ICML*), pp. 1861–1869, 2015.
- Kahn, G., Villaflor, A., Pong, V., Abbeel, P., and Levine, S. Uncertainty-aware reinforcement learning for collision avoidance. *arXiv preprint arXiv:1702.01182*, 2017.
- Kenton, Z., Filos, A., Evans, O., and Gal, Y. Generalizing from a few environments in safety-critical reinforcement learning. *arXiv preprint arXiv:1907.01475*, 2019.
- Kesten, R., Usman, M., Houston, J., Pandya, T., Nadhamuni, K., Ferreira, A., Yuan, M., Low, B., Jain, A., Ondruska, P., Omari, S., Shah, S., Kulkarni, A., Kazakova, A., Tao, C., Platinsky, L., Jiang, W., and Shet, V. Lyft level 5 av dataset 2019, 2019. URL https://level5.lyft.com/dataset/.
- Kingma, D. P. and Ba, J. Adam: A method for stochastic optimization. *arXiv preprint arXiv:1412.6980*, 2014.
- Lakshminarayanan, B., Pritzel, A., and Blundell, C. Simple and scalable predictive uncertainty estimation using deep ensembles. In *Neural Information Processing Systems* (*NeurIPS*), pp. 6402–6413, 2017.
- Leike, J., Martic, M., Krakovna, V., Ortega, P. A., Everitt, T., Lefrancq, A., Orseau, L., and Legg, S. AI safety gridworlds. *arXiv preprint arXiv:1711.09883*, 2017.
- Li, Z., Motoyoshi, T., Sasaki, K., Ogata, T., and Sugano, S. Rethinking self-driving: Multi-task knowledge for better generalization and accident explanation ability. *arXiv* preprint arXiv:1809.11100, 2018.
- Liang, X., Wang, T., Yang, L., and Xing, E. Cirl: Controllable imitative reinforcement learning for vision-based self-driving. In *European Conference on Computer Vision (ECCV)*, pp. 584–599, 2018.
- Liu, C. and Atkeson, C. G. Standing balance control using a trajectory library. In 2009 IEEE/RSJ International Conference on Intelligent Robots and Systems, pp. 3031–3036. IEEE, 2009.
- McAllister, R., Kahn, G., Clune, J., and Levine, S. Robustness to out-of-distribution inputs via task-aware generative uncertainty. In *International Conference on Robotics and Automation (ICRA)*, pp. 2083–2089. IEEE, 2019.
- Michelmore, R., Kwiatkowska, M., and Gal, Y. Evaluating uncertainty quantification in end-to-end autonomous driving control. *arXiv* preprint arXiv:1811.06817, 2018.
- National Highway Traffic Safety Administration. Pre-crash scenario typology for crash avoidance research, 2007.

- URL https://www.nhtsa.gov/sites/nhtsa.
 dot.gov/files/pre-crash_scenario_
 typology-final_pdf_version_5-2-07.
 pdf.
- Neal, R. M. *Bayesian learning for neural networks*, volume 118. Springer Science & Business Media, 2012.
- OpenAI, M. A., Baker, B., Chociej, M., Józefowicz, R., Mc-Grew, B., Pachocki, J., Petron, A., Plappert, M., Powell, G., Ray, A., et al. Learning dexterous in-hand manipulation. arXiv preprint arXiv:1808.00177, 2018.
- Phan-Minh, T., Grigore, E. C., Boulton, F. A., Beijbom, O., and Wolff, E. M. Covernet: Multimodal behavior prediction using trajectory sets. *arXiv preprint arXiv:1911.10298*, 2019.
- Pomerleau, D. A. Alvinn: An autonomous land vehicle in a neural network. In *Neural Information Processing Systems (NeurIPS)*, pp. 305–313, 1989.
- Quionero-Candela, J., Sugiyama, M., Schwaighofer, A., and Lawrence, N. D. *Dataset shift in machine learning*. MIT Press, 2009.
- Rajeswaran, A., Ghotra, S., Ravindran, B., and Levine, S. Epopt: Learning robust neural network policies using model ensembles. arXiv preprint arXiv:1610.01283, 2016.
- Rezende, D. J. and Mohamed, S. Variational inference with normalizing flows. *arXiv preprint arXiv:1505.05770*, 2015.
- Rhinehart, N., Kitani, K. M., and Vernaza, P. R2P2: A reparameterized pushforward policy for diverse, precise generative path forecasting. In *European Conference on Computer Vision (ECCV)*, pp. 772–788, 2018.
- Rhinehart, N., McAllister, R., Kitani, K., and Levine, S. PRECOG: Prediction conditioned on goals in visual multi-agent settings. *International Conference on Computer Vision*, 2019.
- Rhinehart, N., McAllister, R., and Levine, S. Deep imitative models for flexible inference, planning, and control. In *International Conference on Learning Representations* (*ICLR*), April 2020.
- Ros, G., Koltun, V., Codevilla, F., and Lopez, M. A. CARLA challenge, 2019. URL https://carlachallenge.org.
- Ross, S., Gordon, G., and Bagnell, D. A reduction of imitation learning and structured prediction to no-regret online learning. In *Artificial Intelligence and Statistics* (*AISTATS*), pp. 627–635, 2011.

- Sadeghi, F. and Levine, S. Cad2rl: Real single-image flight without a single real image. *arXiv* preprint *arXiv*:1611.04201, 2016.
- Sauer, A., Savinov, N., and Geiger, A. Conditional affordance learning for driving in urban environments. *arXiv* preprint arXiv:1806.06498, 2018.
- Snoek, J., Ovadia, Y., Fertig, E., Lakshminarayanan, B., Nowozin, S., Sculley, D., Dillon, J., Ren, J., and Nado, Z. Can you trust your model's uncertainty? evaluating predictive uncertainty under dataset shift. In *Neural Information Processing Systems (NeurIPS)*, pp. 13969–13980, 2019.
- Sugiyama, M. and Kawanabe, M. *Machine learning in non-stationary environments: Introduction to covariate shift adaptation*. MIT press, 2012.
- Sun, P., Kretzschmar, H., Dotiwalla, X., Chouard, A., Patnaik, V., Tsui, P., Guo, J., Zhou, Y., Chai, Y., Caine, B., et al. Scalability in perception for autonomous driving: An open dataset benchmark. *arXiv preprint arXiv:1912.04838*, 2019.
- Tang, Y. C., Zhang, J., and Salakhutdinov, R. Worst cases policy gradients. *arXiv preprint arXiv:1911.03618*, 2019.
- Taoka, G. T. Brake reaction times of unalerted drivers. *ITE journal*, 59(3):19–21, 1989.
- Uria, B., Côté, M.-A., Gregor, K., Murray, I., and Larochelle, H. Neural autoregressive distribution estimation. *The Journal of Machine Learning Research*, 17 (1):7184–7220, 2016.
- Wald, A. Contributions to the theory of statistical estimation and testing hypotheses. *The Annals of Mathematical Statistics*, 10(4):299–326, 1939.
- Widrow, B. and Smith, F. W. Pattern-recognizing control systems, 1964.
- Zhang, J. and Cho, K. Query-efficient imitation learning for end-to-end autonomous driving. *arXiv* preprint *arXiv*:1605.06450, 2016.
- Zhou, A., Jang, E., Kappler, D., Herzog, A., Khansari, M., Wohlhart, P., Bai, Y., Kalakrishnan, M., Levine, S., and Finn, C. Watch, try, learn: Meta-learning from demonstrations and reward. *arXiv preprint arXiv:1906.03352*, 2019.

A. CARNOVEL: Suite of Tasks Under Distribution Shift





B. Experimental Results on CARNOVEL

Table 4. We evaluate different autonomous driving methods in terms of their robustness to distribution shifts, in our new benchmark, CARNOVEL. All methods are trained on CARLA Town01 using imitation learning on expert demonstrations from the autopilot (Dosovitskiy et al., 2017). A "†" indicates methods that use first-person camera view, as in (Chen et al., 2019), a "♣" methods that use LIDAR observation, as in (Rhinehart et al., 2020) and a "♦" methods that use the ground truth game engine state, as in (Chen et al., 2019). A "★" indicates that we used the reference implementation from the original paper, otherwise we used our implementation. For all the scenes we chose pairs of start-destination locations and ran 10 trials with randomized initial simulator state for each pair. Standard errors are in gray (via bootstrap sampling). The **outperforming** method is in bold.

	AbnormalTurns			BusyTown			
Methods	Success \uparrow (7 × 10 scenes, %)	$\begin{array}{c} \text{Infra/km} \downarrow \\ (\times 1e{-}3) \end{array}$	Distance ↑ (m)	Success \uparrow (11 × 10 scenes, %)	Infra/km \downarrow (×1 e -3)	Distance ↑ (m)	
CIL♣★ (Codevilla et al., 2018) LbC [†] ★ (Chen et al., 2019) LbC-GT [♦] ★ (Chen et al., 2019)	65.71±07.37 00.00±00.00 02.86±06.39	07.04 ± 05.07 05.81 ± 00.58 03.68 ± 00.34	128±020 208±004 217±033	05.45 ± 06.35 20.00 ± 13.48 65.45 ± 07.60	$\begin{array}{c} 11.49 \pm 03.66 \\ 03.96 \pm 00.15 \\ 02.59 \pm 00.02 \end{array}$	217±033 374±016 400±006	
DIM (Rhinehart et al., 2020) RIP-BCM (baseline, cf. Table 1)	74.28±11.26 68.57±09.03	05.56 ± 04.06 07.93 ± 03.73	108 ± 017 096 ± 017	$47.13 \pm 14.54 50.90 \pm 20.64$	08.47 ± 05.22 03.74 ± 05.52	175 ± 026 175 ± 031	
RIP-MA (ours, cf. Section 3.3.2) RIP-WCM (ours, cf. Section 3.3.1)	84.28 ±14.20 87.14 ±14.20	07.86±05.70 04.91 ±03.60	102 ± 015 102 ± 021	64.54 ± 23.25 62.72 ±05.16	05.86±03.99 03.17 ±02.04	170±033 167±021	
	Hills						
		Hills		Rou	indabouts		
Methods	Success \uparrow (4 × 10 scenes, %)	Hills Infra/km \downarrow (×1 e -3)	Distance ↑ (m)	Rough Success \uparrow (5 × 10 scenes, %)	Infra/km \downarrow (×1 e -3)	Distance ↑ (m)	
Methods CIL♣★ (Codevilla et al., 2018) LbC†★ (Chen et al., 2019) LbC-GT◇★ (Chen et al., 2019)		Infra/km↓		Success ↑	Infra/km ↓		
CIL** (Codevilla et al., 2018) LbC [†] * (Chen et al., 2019)	$(4 \times 10 \text{ scenes}, \%)$ 60.00 ± 29.34 50.00 ± 00.00	Infra/km \downarrow (×1 e -3) 04.74±03.02 01.61±00.15	(m) 219±034 541±101	Success \uparrow (5 × 10 scenes, %) 20.00±00.00 08.00±10.95	Infra/km \downarrow (×1 e -3) 03.60±03.23 03.70±00.72	(m) 269±021 323±043	

C. AdaRIP Examples






Figure 8. Examples where the non-adaptive method (a) fails to recover from a distribution shift, despite it being able to detect it. The adaptive method (b) queries the human driver when uncertain (dark red), then uses the online demonstrations for updating its model, resulting into confident (light red, white) and safe trajectories.

D. Online Planning with a Trajectory Library

In the absence of scalable global optimizers, we search the trajectory space in Eqn. (4) by restricting the search space to a trajectory library (Liu & Atkeson, 2009), $\mathcal{T}_{\mathbf{Y}}$, a finite set of fixed trajectories. In this work, we perform K-means clustering of the expert plan's from the training distribution and keep 64 of the centroids, as illustrated in Figure 9. Therefore we efficiently solve a search problem over a discrete space rather than an optimization problem of continuous variables. The modified objective is:

$$\mathbf{y}_{\mathsf{RIP}}^{\mathcal{G}} \approx \underset{\mathbf{y} \in \mathcal{T}_{\mathbf{Y}}}{\arg \max} \underset{\boldsymbol{\theta} \in \mathsf{supp}\left(p(\boldsymbol{\theta}|\mathcal{D})\right)}{\oplus} \log p(\mathbf{y}|\mathcal{G}, \mathbf{x}; \boldsymbol{\theta})$$
(10)

Solving for Eqn. (10) results in $\times 20$ improvement in runtime compared to the gradient descent alternative. Although in in-distribution scenes solving Eqn. (10) over Eqn. (4) does not deteriorate perfomance, in out-of-distribution scenes the trajectory library, $\mathcal{T}_{\mathbf{Y}}$, is not useful. Therefore in the experiments (c.f. Section 4.2.3) we used online gradient-descent. Future work lies in developing a hybrid optimization method that takes advantage of the speedup the trajectory library provides without a decrease in performance in out-of-distribution scenarios.

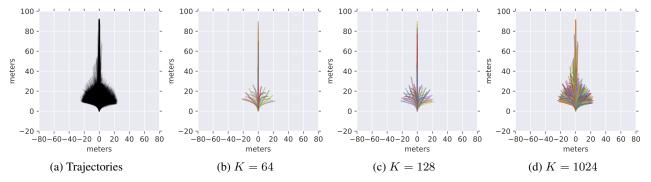


Figure 9. Our trajectory library from CARLA's autopilot demonstrations, 4 seconds.