Covariance-engaged Classification of Sets via Linear Programming

Zhao Ren¹, Sungkyu Jung² and Xingye Qiao³

¹ University of Pittsburgh, ² Seoul National University, ³ Binghamton University

Abstract: Set classification aims to classify a set of observations as a whole, as opposed to classifying individual observations separately. To formally understand the unfamiliar concept of binary set classification, we first investigate the optimal decision rule under the normal distribution, which utilizes the empirical covariance of the set to be classified. We show that the number of observations in the set plays a critical role in bounding the Bayes risk. Under this framework, we further propose new methods of set classification. For the case where only a few parameters of the model drive the difference between two classes, we propose a computationally-efficient approach to parameter estimation using linear programming, leading to the Covariance-engaged Linear Programming Set (CLIPS) classifier. Its theoretical properties are investigated for both independent case and various (short-range and long-range dependent) time series structures among observations within each set. The convergence rates of estimation errors and risk of the CLIPS classifier are established to show that having multiple observations in a set leads to faster convergence rates, compared to the standard classification situation in which there is only one observation in the set. The applicable domains in which the CLIPS performs better than competitors are highlighted in a comprehensive simulation study. Finally, we illustrate the usefulness of the proposed methods in classification of real image data in histopathology.

Key words and phrases: Bayes risk, ℓ_1 -minimization, Quadratic discriminant analysis, Set classification, Sparsity.

1. Introduction

Classification is a useful tool in statistical learning with applications in many important fields. A classification method aims to train a classification rule based on the training data to classify future observations. Some popular methods for classification include linear discriminant analyses, quadratic discriminant analyses, logistic regressions, support vector machines, neural nets and classification trees. Traditionally, the task at hand is to classify an observation into a class label.

Advances in technology have eased the production of a large amount of data in various areas such as healthcare and manufacturing industries. Oftentimes, multiple samples collected from the same object are available. For example, it has become cheaper to obtain multiple tissue samples from a single patient in cancer prognosis (Miedema et al., 2012). To be explicit, Miedema et al. (2012) collected 348 independent cells, each contains observations of varying numbers (tens to hundreds) of nuclei. Here, each cell, rather than each nucleus, is labelled as either normal or cancerous. Each observation of nuclei contains 51 measurements of shape and texture features. A statistical task herein is to classify the whole set of observations from a single set (or all nuclei in a single cell) to normal or cancerous group. Such a problem was coined as set classification by Ning and Karypis (2009), studied in Wang et al. (2012) and Jung and Qiao (2014), and was seen in the image-based pathology literature (Samsudin and Bradley, 2010; Wang et al., 2010; Cheplygina et al., 2015; Shifat-E-Rabbi et al., 2020) and in face recognition based on pictures obtained from multiple cameras, sometime called image set classification (Arandjelovic and Cipolla, 2006; Wang et al., 2012). The set classification is not identical to the multiple-instance learning (MIL) (Maron and Lozano-Pérez, 1998; Chen et al., 2006; Ali and Shah, 2010; Carbonneau et al., 2018) as seen by Kuncheva (2010). A key difference is that in set classification a label is given to sets whereas observations in a set have different labels in the MIL setting.

While conventional classification methods predict a class label for each observation, care is needed in generalizing those for set classification. In principle, more observations should ease the task at hand. Moreover, higher-order statistics such as variances and covariances can now be exploited to help classification. Our approach to set classification is to use the extra information, available to us only when there are multiple observations. To elucidate this idea, we illustrate samples from three classes in Fig. 1. All three classes have the same mean, and Classes 1 and 2 have the same marginal variances. Classifying a single observation near the mean to any of these distributions seems difficult. On the other hand, classifying several independent observations from the same class should be much easier. In particular, a set classification method needs to incorporate the difference in covariances to differentiate these classes.

In this work, we study a binary set classification framework, where a set of observations $\mathcal{X} = \{X_1, \dots, X_M\}$ is classified to either $\mathcal{Y} = 1$ or $\mathcal{Y} = 2$. In particular, we propose set classifiers that extend quadratic discriminant analysis to the set classification setting, and are designed to work well in set-classification of high-dimensional data whose distributions are similar to those in Fig. 1.

To provide a fundamental understanding of the set classification problem, we establish the Bayesian optimal decision rule under normality and homogeneity (i.i.d) assumptions. This Bayes rule utilizes the covariance structure of the testing set of future observations.

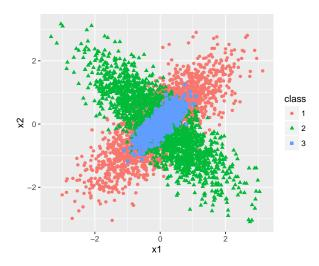


Figure 1: A 2-dimensional toy example showing classes with no difference in the mean or the marginal variance.

We show in Section 2 that it becomes much easier to make accurate classification for a set when the set size, m_0 , increases. In particular, we demonstrate that the Bayes risk can be reduced exponentially in the set size m_0 . To the best of our knowledge, this is the first formal theoretical framework for set classification problems in the literature.

Built upon the Bayesian optimal decision rule, we propose new methods of set classification in Section 3. For the situation where the dimension p of the feature vectors is much smaller than the total number of training samples, we demonstrate that a simple plug-in classifier leads to satisfactory risk bounds similar to the Bayes risk. Again, a large set size plays a key role in significantly reducing the risk. In high-dimensional situations where the number of parameters to be estimated ($\approx p^2$) is large, we make an assumption that only a few parameters drive the difference of two classes. With this sparsity assumption, we propose to estimate the parameters in the classifier via linear programming, and the resulting classifiers are called Covariance-engaged LInear Programming Set (CLIPS) classifiers. Specifically, the quadratic and linear parameters in the Bayes rule can be efficiently estimated under the sparse structure, thanks to the extra observations in the training set due to having sets of observations. Our estimation approaches are closely related to and built upon the successful estimation strategies in Cai et al. (2011) and Cai and Liu (2011). In estimation of the constant parameter, we perform a logistic regression with only one unknown, given the estimates of quadratic and linear parameters. This allows us to implement CLIPS classifier with high computation efficiency.

We provide a thorough study of theoretical properties of CLIPS classifiers and establish an oracle inequality in terms of the excess risk, in Section 4. In particular, the estimates from CLIPS are shown to be consistent, and the strong signals are always selected with high probability in high dimensions. Moreover, the excess risk can be reduced by having more observations in a set, one of the new phenomena for set classification, which are different from that obtained by naively having pooled observations.

In the conventional classification problem where $m_0 = 1$, a special case of the proposed CLIPS classifier becomes a new sparse quadratic discriminant analysis (QDA) method (cf. Fan et al., 2015, 2013; Li and Shao, 2015; Jiang et al., 2018; Qin, 2018; Zou, 2019; Gaynanova and Wang, 2019; Pan and Mai, 2020). As a byproduct of our theoretical study, we show that the new QDA method enjoys better theoretical properties compared to state-of-the-art sparse QDA methods such as Fan et al. (2015).

The advantages of our set classifiers are further demonstrated in comprehensive simulation studies. Moreover, we provide an application to histopathology in classifying sets of nucleus images to normal and cancerous tissues in Section 5. Proofs of main results and technical lemmas can be found in the supplementary material. Also present in the supplementary material is a study on the case where observations in a set demonstrate certain spatial and temporal dependent structures. There, we utilize various (both short- and long-range) dependent time series structures within each set by considering a very general vector linear process model.

2. Set Classification

We consider a binary set-classification problem. The training sample $\{(\mathcal{X}_i, \mathcal{Y}_i)\}_{i=1}^N$ contains N sets of observations. Each set, $\mathcal{X}_i = \{X_{i1}, X_{i2}, \dots, X_{iM_i}\} \subset \mathbb{R}^p$, corresponds to one object, and is assumed to be from one of the two classes. The corresponding class label is denoted by $\mathcal{Y}_i \in \{1, 2\}$. The number of observations within the ith set is denoted by M_i and can be different among different sets. Given a new set of observations $(\mathcal{X}^{\dagger}, \mathcal{Y}^{\dagger})$, the goal of set classification is to predict \mathcal{Y}^{\dagger} accurately based on \mathcal{X}^{\dagger} using a classification rule $\phi(\cdot) \in \{1, 2\}$ trained on the training sample.

To formally introduce set classification problem and study its fundamental properties, we start with a setting in which the sets in each class are homogeneous in the sense that all the observations in a class, regardless of the set membership, follow the same distribution independently. Specifically, we assume both the N sets $\{(\mathcal{X}_i, \mathcal{Y}_i)\}_{i=1}^N$ and the new set $(\mathcal{X}^{\dagger}, \mathcal{Y}^{\dagger})$ are generated in the same way as $(\mathcal{X}, \mathcal{Y})$ independently. To describe the generating process of $(\mathcal{X}, \mathcal{Y})$, we denote the marginal class probabilities by $\pi_1 = \operatorname{pr}(\mathcal{Y} = 1)$ and $\pi_2 = \operatorname{pr}(\mathcal{Y} = 2)$, and the marginal distribution of the set size M by p_M . We assume that the random variables

M and \mathcal{Y} are independent. In other words, the class membership \mathcal{Y} can not be predicted just based on the set size M. Conditioned on M=m and $\mathcal{Y}=y$, observations X_1, X_2, \ldots, X_M in the set \mathcal{X} are independent and each distributed as f_y .

2.1 Covariance-engaged Set Classifiers

Suppose that there are $M^{\dagger}=m$ observations in the set $\mathcal{X}^{\dagger}=\{X_{1}^{\dagger},\ldots,X_{m}^{\dagger}\}$ that is to be classified (called testing set), and its true class label is \mathcal{Y}^{\dagger} . The Bayes optimal decision rule classifies the set $\mathcal{X}^{\dagger}=\{x_{1},\ldots,x_{m}\}$ to Class 1 if the conditional class probability of Class 1 is greater than that of Class 2, that is, $\operatorname{pr}(\mathcal{Y}^{\dagger}=1\mid M^{\dagger}=m,\ X_{j}^{\dagger}=x_{j},\ j=1,\ldots,m)>1/2$. This is equivalent to $\pi_{1}p_{M}(m)\prod_{j=1}^{m}f_{1}(x_{j})>\pi_{2}p_{M}(m)\prod_{j=1}^{m}f_{2}(x_{j})$, due to Bayes theorem and the independence assumption among \mathcal{Y}^{\dagger} and M^{\dagger} . Let us now assume that the conditional distributions are both normal, that is, $f_{1}\sim N(\mu_{1},\Sigma_{1})$ and $f_{2}\sim N(\mu_{2},\Sigma_{2})$. Then the Bayes optimal decision rule depends on the quantity

$$g(x_1, \dots, x_m) = \frac{1}{m} \log \left\{ \frac{\pi_1 p_M(m) \prod_{j=1}^m f_1(x_j)}{\pi_2 p_M(m) \prod_{j=1}^m f_2(x_j)} \right\}$$

$$= \frac{1}{m} \log(\pi_1/\pi_2) - \frac{1}{2} \log(|\Sigma_1|/|\Sigma_2|) - \frac{1}{2} \mu_1^T \Sigma_1^{-1} \mu_1 + \frac{1}{2} \mu_2^T \Sigma_2^{-1} \mu_2$$

$$+ (\Sigma_1^{-1} \mu_1 - \Sigma_2^{-1} \mu_2)^T \bar{x} + \frac{1}{2} \bar{x}^T (\Sigma_2^{-1} - \Sigma_1^{-1}) \bar{x} + \frac{1}{2} \operatorname{tr} \{ (\Sigma_2^{-1} - \Sigma_1^{-1}) S \}. \quad (2.1)$$

Here $|\Sigma_k|$ denotes the determinant of the matrix Σ_k for $k=1,2, \ \bar{x}=\sum_{j=1}^m x_j/m$ and $S=\sum_{j=1}^m (x_j-\bar{x})(x_j-\bar{x})^T/m$ are the sample mean and sample covariance of the testing set. Note that the realization $\mathcal{X}^{\dagger}=\{x_1,x_2,\ldots,x_m\}$ implies both the number of observations m

and the i.i.d. observations x_j for j = 1, ..., m. The Bayes rule can be expressed as

$$\phi_B(\mathcal{X}^{\dagger}) = 2 - \mathbb{1}\{g(x_1, \dots, x_m) > 0\}, \text{ where}$$

$$g(x_1, \dots, x_m) = \frac{1}{m} \log(\pi_1/\pi_2) + \beta_0 + \beta^T \bar{x} + \bar{x}^T \nabla \bar{x}/2 + \text{tr}(\nabla S)/2,$$
(2.2)

in which the constant coefficient $\beta_0 = \{-\log(|\Sigma_1|/|\Sigma_2|) - \mu_1^T \Sigma_1^{-1} \mu_1 + \mu_2^T \Sigma_2^{-1} \mu_2\}/2 \in \mathbb{R}$, the linear coefficient vector $\beta = \Sigma_1^{-1} \mu_1 - \Sigma_2^{-1} \mu_2 \in \mathbb{R}^p$ and the quadratic coefficient matrix $\nabla = \Sigma_2^{-1} - \Sigma_1^{-1} \in \mathbb{R}^{p \times p}$. The Bayes rule ϕ_B under the normal assumption in (2.2) uses the summary statistics m, \bar{x} and S of \mathcal{X}^{\dagger} .

We refer to (2.2) and any estimated version of it as a covariance-engaged set classifier. In Section 3, several estimation approaches for β_0 , β and ∇ will be proposed. In this section, we further discuss a rationale for considering (2.2).

The covariance-engaged set classifier (2.2) resembles the conventional QDA classifier. As a natural alternative to (2.2), one may consider the sample mean \bar{x} as a representative of the testing set and apply QDA to \bar{x} directly to make a prediction. In other words, one is about to classify this single observation \bar{x} to one of the two normal distributions, that is, $f'_1 \sim N(\mu_1, \Sigma_1/m)$ and $f'_2 \sim N(\mu_2, \Sigma_2/m)$. This simple idea leads to

$$\phi_{B,\bar{x}}(\mathcal{X}^{\dagger}) = 2 - \mathbb{1}\{g_{\text{QDA}}(\bar{x}) > 0\}, \text{ where}$$

$$g_{\text{QDA}}(\bar{x}) = \frac{1}{m}\log(\pi_1/\pi_2) + \beta_0' + \beta^T \bar{x} + \bar{x}^T \nabla \bar{x}/2,$$
(2.3)

in which $\beta'_0 = \{-\frac{1}{m}\log(|\Sigma_1|/|\Sigma_2|) - \mu_1^T \Sigma_1^{-1} \mu_1 + \mu_2^T \Sigma_2^{-1} \mu_2\}/2$. One major difference between (2.2) and (2.3) is that the term $\operatorname{tr}(\nabla S)/2$ is absent from (2.3). Indeed, the advantage of (2.2) over (2.3) comes from the extra information in the sample covariance S of \mathcal{X}^{\dagger} . In the regular classification setting, (2.2) coincides with (2.3) since $\operatorname{tr}(\nabla S)/2$ vanishes when \mathcal{X}^{\dagger} is

a singleton.

Given multiple observations in the testing set, another natural approach is a majority vote applied to the QDA decisions of individual observations:

$$\phi_{MV}(\mathcal{X}^{\dagger}) = 2 - \mathbb{1}\left\{\frac{1}{m} \sum_{j=1}^{m} \text{sign}[g_{QDA}(x_j)] > 0\right\},$$
(2.4)

where $\operatorname{sign}(t) = 1, 0, -1$ for t > 0, t = 0 and t < 0 respectively. In contrast, since $g(\mathcal{X}^{\dagger}) = \frac{1}{m} \sum_{j=1}^{m} g_{\text{QDA}}(x_j)$, our classifier (2.2) predicts the class label by a weighted vote of individual QDA decisions. In this sense, the majority voting scheme (2.4) can be viewed as a discretized version of (2.2). In Section 5, we demonstrate that our set classifier (2.2) performs significantly better than (2.4).

Remark 1. We have assumed that M and \mathcal{Y} are independent in the setting. In fact, this assumption is not essential and can be relaxed. In a more general setting, there can be two different distributions of M, $p_{M1}(m)$ and $p_{M2}(m)$ conditional on $\mathcal{Y} = 1$ and $\mathcal{Y} = 2$ respectively. Our analysis throughout the paper remains the same except that they would replace two identical factors $p_M(m)$ in the first equality of (2.1). If $p_{M1}(m)$ and $p_{M2}(m)$ are dramatically different, then the classification is easier as one can make decision based on the observed value of m. In this paper, we only consider the more difficult setting where \mathcal{Y} and M are independent.

2.2 Bayes Risk

We show below an advantage of having a set of observations for prediction, compared to having a single observation. For this, we suppose for now that the parameters μ_k and Σ_k ,

k = 1, 2, are known and make the following assumptions. Denote $\lambda_{\max}(A)$ and $\lambda_{\min}(A)$ as the greatest and smallest eigenvalues of a symmetric matrix A.

Condition 1. The spectrum of Σ_k is bounded below and above: there exists some universal constant $C_e > 0$ such that $C_e^{-1} \leq \lambda_{\min}(\Sigma_k) \leq \lambda_{\max}(\Sigma_k) \leq C_e$ for k = 1, 2.

Condition 2. The support of p_M is bounded between $c_m m_0$ and $C_m m_0$, where c_m and C_m are universal constants and $m_0 = \mathbb{E}(M)$. In other words, $p_M(a) = 0$ for any integer $a < c_m m_0$ or $> C_m m_0$. The set size m_0 can be large or growing when a sequence of models are considered.

Condition 3. The prior class probability is bounded away from 0 and 1: there exists a universal constant $0 < C_{\pi} < 1/2$ such that $C_{\pi} \leq \pi_1, \pi_2 \leq 1 - C_{\pi}$.

We denote $R_{Bk} = \operatorname{pr}(\phi_B(\mathcal{X}^{\dagger}) \neq k \mid \mathcal{Y}^{\dagger} = k)$ as the risk of the Bayes classifier (2.2) given $\mathcal{Y}^{\dagger} = k$. Let $\delta = \mu_2 - \mu_1$. For a matrix $B \in \mathbb{R}^{p \times p}$, we denote $\|B\|_F = (\sum_{i=1}^p \sum_{j=1}^p B_{ij}^2)^{1/2}$ as its Frobenius norm, where B_{ij} is its ijth element. For a vector $a \in \mathbb{R}^p$, we denote $\|a\| = (\sum_{i=1}^p a_i^2)^{1/2}$ as its ℓ_2 norm. The quantity $D_p = (\|\nabla\|_F^2 + \|\delta\|^2)^{1/2}$ plays an important role in deriving a convergence rate of the Bayes risk $R_B = \pi_1 R_{B1} + \pi_2 R_{B2}$. Although the Bayes risk does not have a closed form, we show that under mild assumptions, it converges to zero at a rate on the exponent.

Theorem 1. Suppose that Conditions 1-3 hold. If $D_p^2 m_0$ is sufficiently large, then $R_B \le 4 \exp\left(-c' m_0 D_p^2\right)$ for some small constant c' > 0 depending on C_e , c_m and C_π only. In particular, as $D_p^2 m_0 \to \infty$, we have $R_B \to 0$.

The significance of having a set of observations is illustrated by this fundamental theorem. When $p_M(1) = 1$, which implies $M^{\dagger} \equiv 1$ and $m_0 = 1$, Theorem 1 provides a Bayes risk bound $R_B \leq 4 \exp\left(-c'D_p^2\right)$ for the theoretical QDA classifier in the regular classification setting. To guarantee a small Bayes risk for QDA, it is clear that D_p^2 must be sufficiently large. In comparison, for the set classification to be successful, we may allow D_p^2 to be very close to zero, as long as $m_0 D_p^2$ is sufficiently large. The Bayes risk of ϕ_B can be reduced exponentially in m_0 because of the extra information from the set.

We have discussed an alternative classifier via using the sample mean \bar{x} as a representative of the testing set, leading to $\phi_{B,\bar{x}}$ (2.3). The following proposition quantifies its risk, which has a slower rate than that of Bayes classifier R_B .

Proposition 1. Suppose that Conditions 1-3 hold. Denote the risk of classifier $\phi_{B,\bar{x}}$ in (2.3) as $R_{\bar{x}}$. Assume $\|\nabla\|_F^2 + m_0\|\delta\|^2$ is sufficiently large. Then $R_{\bar{x}} \leq 4 \exp\left(-c'(\|\nabla\|_F^2 + m_0\|\delta\|^2)\right)$ for some small constant c' > 0 depending on C_e , c_m and C_{π} only. In addition, the rate on the exponent cannot be improved in general, i.e., $R_{\bar{x}} \geq \exp\left(-c''(\|\nabla\|_F^2 + m_0\|\delta\|^2)\right)$ for some small constant c'' > 0.

Remark 2. Compared to the result in Theorem 1, the above proposition implies that classifier $\phi_{B,\bar{x}}$ needs a stronger assumption but has a slower rate of convergence when the mean difference $m_0 \|\delta\|^2$ is dominated by the covariance difference $\|\nabla\|_F^2$. After all, this natural \bar{x} -based classification rule only relies on the first moment of the data set \mathcal{X}^{\dagger} while the sufficient statistics, the first two moments, are fully used by the covariance-engaged classifier in (2.2).

3. Methodologies

We now consider estimation procedures for ϕ_B based on N training sets $\{(\mathcal{X}_i, \mathcal{Y}_i)\}_{i=1}^N$. In Section 3.1, we first consider a moderate-dimensional setting where $p \leqslant c_0 m_0 N$ with a sufficiently small constant $c_0 > 0$. In this case we apply a naive plug-in approach using natural estimators of the parameters π_k , μ_k and Σ_k . A direct estimation approach using linear programming, suitable for high-dimensional data, is introduced in Section 3.2. Hereafter, p = p(N) and $m_0 = m_0(N)$ are considered as functions of N as N grows.

3.1 Naive Estimation Approaches

The prior class probabilities π_1 and π_2 can be consistently estimated by the class proportions in the training data, $\hat{\pi}_1 = N_1/N$ and $\hat{\pi}_2 = N_2/N$, where $N_k = \sum_{i=1}^N \mathbb{1}\{\mathcal{Y}_i = k\}$. Let $n_k = \sum_{i=1}^N M_i \mathbb{1}\{\mathcal{Y}_i = k\}$ denote the total sample size for Class k = 1, 2. The set membership is ignored at the training stage, due to the homogeneity assumption. Note n_k , $n_1 + n_2$ and N_k are random while N is deterministic. One can obtain consistent estimators of μ_k and Σ_k based on the training data and plug them in (2.2). It is natural to use the maximum likelihood estimators given n_k ,

$$\hat{\mu}_k = \sum_{(i,j):\mathcal{Y}_i = k} X_{ij} / n_k \text{ and } \hat{\Sigma}_k = \sum_{(i,j):\mathcal{Y}_i = k} \{ (X_{ij} - \hat{\mu}_k) (X_{ij} - \hat{\mu}_k)^T \} / n_k.$$
 (3.5)

For classification of $\mathcal{X}^{\dagger} = \{X_1^{\dagger}, \dots, X_{M^{\dagger}}^{\dagger}\}$ with $M^{\dagger} = m, X_i^{\dagger} = x_i$, the set classifier (2.2) is estimated by

$$\hat{\phi}(\mathcal{X}^{\dagger}) = 2 - \mathbb{1} \left\{ \frac{1}{m} \log(\hat{\pi}_1/\hat{\pi}_2) + \hat{\beta}_0 + \hat{\beta}^T \bar{x} + \bar{x}^T \hat{\nabla} \bar{x}/2 + \text{tr}(\hat{\nabla}S)/2 > 0 \right\},$$
(3.6)

where $\hat{\beta}_0 = -\frac{1}{2} \left\{ \log(|\hat{\Sigma}_1|/|\hat{\Sigma}_2|) - \hat{\mu}_1^T \hat{\Sigma}_1^{-1} \hat{\mu}_1 + \hat{\mu}_2^T \hat{\Sigma}_2^{-1} \hat{\mu}_2 \right\}, \ \hat{\beta} = \hat{\Sigma}_1^{-1} \hat{\mu}_1 - \hat{\Sigma}_2^{-1} \hat{\mu}_2 \text{ and } \hat{\nabla} = \hat{\Sigma}_2^{-1} - \hat{\Sigma}_1^{-1}$. In (3.6) we have assumed $p < n_k$ so that $\hat{\Sigma}_k$ is invertible.

The generalization error of set classifier (3.6) is $\hat{R} = \pi_1 \hat{R}_1 + \pi_2 \hat{R}_2$ where $\hat{R}_k = \operatorname{pr}(\hat{\phi}(\mathcal{X}^{\dagger}) \neq k \mid \mathcal{Y}^{\dagger} = k)$. The classifier itself depends on the training data $\{(\mathcal{X}_i, \mathcal{Y}_i)\}_{i=1}^N$ and hence is random. In the equation above, pr is understood as the conditional probability given the training data. Theorem 2 reveals a theoretical property of \hat{R} in a moderate-dimensional setting which allows p, N, m_0 to grow jointly. This includes the traditional setting in which p is fixed.

Theorem 2. Suppose that Conditions 1-3 hold. For any fixed L > 0, if $D_p^2 m_0 \ge C_0$ for some sufficiently large $C_0 > 0$ and $p \le c_0 N m_0$, $p^2/(N m_0 D_p^2) \le c_0$, $\log p \le c_0 N$ for some sufficiently small constant $c_0 > 0$, then with probability at least $1 - O(p^{-L})$ we have $\hat{R} \le 4 \exp(-c' m_0 D_p^2)$ for some small constant c' > 0 depending on C_{π} , c_m , L and C_e .

In Theorem 2, large values of m_0 not only relax the assumption on D_p but also reduce the Bayes risk exponentially in m_0 with high probability. A similar result for QDA, where $M_i = M^{\dagger} \equiv 1$ and $m_0 = 1$, was obtained in Li and Shao (2015) under a stronger assumption $p^2/(ND_p^2) \to 0$.

For the high-dimensional data where $p = p(N) \gg Nm_0$ and hence $p > n_k$ with probability 1 for k = 1, 2 by Condition 2, it is problematic to plug in the estimators (3.5) since $\hat{\Sigma}_k$ is rank deficient with probability 1. A simple remedy is to use a diagonalized or enriched version of $\hat{\Sigma}_k$, defined by $\hat{\Sigma}_{k(d)} = \text{diag}\{(\hat{\sigma}_{k,ii})_{i=1,\dots,p}\}$ or $\hat{\Sigma}_{k(e)} = \hat{\Sigma}_k + \delta I_p$, where $\delta > 0$ and I_p is a $p \times p$ identity matrix. Both $\hat{\Sigma}_{k(d)}$ and $\hat{\Sigma}_{k(e)}$ are invertible. However, to our best knowledge, no theoretical guarantee has been obtained without some structural assumptions.

3.2 A Direct Approach via Linear Programming

To have reasonable classification performance in high-dimensional data analysis, one usually has to take advantage of certain extra information of the data or model. There are often cases where only a few elements in $\nabla = \Sigma_2^{-1} - \Sigma_1^{-1}$ and $\beta = \Sigma_1^{-1}\mu_1 - \Sigma_2^{-1}\mu_2$ truly drive the difference between the two classes. A naive plug-in method proposed in Section 3.1 has ignored such potential structure of the data. We assume that both ∇ and β are known to be sparse such that only a few elements of those are nonzero. In light of this, the Bayes decision rule (2.2) implies the dimension of the problem can be significantly reduced, which makes consistency possible even in the high-dimensional setting.

We propose to directly estimate the quadratic term ∇ , the linear term β and the constant β_0 coefficients respectively, taking advantage of the assumed sparsity. As the estimates are efficiently calculated by linear programming, the resulting classifiers are called Covariance-engaged Linear Programming Set (CLIPS) classifiers.

We first deal with the estimation of the quadratic term $\nabla = \Sigma_2^{-1} - \Sigma_1^{-1}$, which is the difference between the two precision matrices. We use some key techniques developed in the literature of precision matrix estimation (cf. Meinshausen and Bühlmann, 2006; Bickel and Levina, 2008; Friedman et al., 2008; Yuan, 2010; Cai et al., 2011; Ren et al., 2015). These methods estimate a single precision matrix with a common assumption that the underlying true precision matrix is sparse in some sense. For the estimation of the difference, we propose to use a two-step thresholded estimator.

As the first step, we adopt the CLIME estimator (Cai et al., 2011) to obtain initial estimators $\tilde{\Omega}_1$ and $\tilde{\Omega}_2$ of the precision matrices Σ_1^{-1} and Σ_2^{-1} . Let $||B||_1 = \sum_{i,j} |B_{ij}|$ and

 $||B||_{\infty} = \max_{i,j} |B_{ij}|$ be the vector ℓ_1 norm and vector supnorm of a $p \times p$ matrix B respectively. The CLIME estimators are defined as

$$\tilde{\Omega}_k = \underset{\Omega \in \mathbb{R}^{p \times p}}{\operatorname{argmin}} \|\Omega\|_1 \text{ subject to } \|\hat{\Sigma}_k \Omega - I\|_{\infty} < \lambda_{1,N}, \ k = 1, 2, \tag{3.7}$$

for some $\lambda_{1,N} > 0$.

Having obtained $\tilde{\Omega}_1$ and $\tilde{\Omega}_2$, in the second step, we take a thresholding procedure on their difference, followed by a symmetrization to obtain our final estimator $\tilde{\nabla} = (\tilde{\nabla}_{ij})$ where

$$\tilde{\nabla}_{ij} = \min\{ \tilde{\nabla}_{ij}, \tilde{\nabla}_{ji} \}, \tilde{\nabla}_{ij} = (\tilde{\Omega}_{2,ij} - \tilde{\Omega}_{1,ij}) \mathbb{1} \left\{ \left| \tilde{\Omega}_{2,ij} - \tilde{\Omega}_{1,ij} \right| > \lambda'_{1,N} \right\}, \tag{3.8}$$

for some thresholding level $\lambda'_{1,N} > 0$.

Although this thresholded CLIME difference estimator is obtained by first individually estimating Σ_k^{-1} , we emphasize that the estimation accuracy only depends on the sparsity of their difference ∇ rather than the sparsity of either Σ_1^{-1} or Σ_2^{-1} under a relatively mild bounded matrix ℓ_1 norm condition. We will show in Theorem 3 in Section 4 that if the true precision matrix difference ∇ is negligible, $\tilde{\nabla} = 0$ with high probability. When $\tilde{\nabla} = 0$, our method described in (3.12) becomes a linear classifier adaptively. The computation of $\tilde{\nabla}$ (3.8) is fast, since the first step (CLIME) can be recast as a linear program and the second step is a simple thresholding procedure.

Remark 3. As an alternative, one can also consider a direct estimation of ∇ that does not rely on individual estimates of Σ_k^{-1} . For example, by allowing some deviations from the identity $\Sigma_1 \nabla \Sigma_2 - \Sigma_1 + \Sigma_2 = 0$, Zhao et al. (2014) proposed to minimize the vector ℓ_1 norm of ∇ . Specifically, they proposed $\tilde{\nabla}^{ZCL} \in \operatorname{argmin}_B \|B\|_1$ subject to $\|\hat{\Sigma}_1 B \hat{\Sigma}_2 - \hat{\Sigma}_1 + \hat{\Sigma}_2\|_{\infty} \leq \lambda_{1,n}''$, where $\lambda_{1,n}''$ is some thresholding level. This method, however, is computationally expensive

(as it has $O(p^2)$ number of linear constraints when casted to linear programming) and can only handle relatively small size of p. See also Jiang et al. (2018). We chose to use (3.8) mainly because of fast computation.

Next we consider the estimation of the linear coefficient vector $\beta = \beta_1 - \beta_2$, where $\beta_k = \Sigma_k^{-1} \mu_k$, k = 1, 2. In the literature of sparse QDA and sparse LDA, typical sparsity assumptions are placed on $\mu_1 - \mu_2$ and $\Sigma_1 - \Sigma_2$ (see Li and Shao, 2015) or placed on both β_1 and β_2 (see, for instance Cai and Liu, 2011; Fan et al., 2015). In the latter case, β is also sparse as it is the difference of two sparse vectors. For the estimation of β , we propose a new method which directly imposes sparsity on β , without specifying the sparsity for μ_k , Σ_k or β_k except for some relatively mild conditions (see Theorem 4 for details.)

The true parameter β_k satisfies $\Sigma_k \beta_k - \mu_k = 0$. However, due to the rank-deficiency of $\hat{\Sigma}_k$, there are either none or infinitely many θ_k 's that satisfy an empirical equation $\hat{\Sigma}_k \theta_k - \hat{\mu}_k = 0$. Here, $\hat{\mu}_k$ and $\hat{\Sigma}_k$ are defined in (3.5). We relax this constraint and seek a possibly nonsparse pair (θ_1, θ_2) with the smallest ℓ_1 norm difference. We estimate the coefficients β by $\tilde{\beta} = \tilde{\beta}_1 - \tilde{\beta}_2$, where

$$(\tilde{\beta}_1, \tilde{\beta}_2) = \underset{(\theta_1, \theta_2): \|\theta_k\|_1 \leqslant L_1}{\operatorname{argmin}} \|\theta_1 - \theta_2\|_1 \text{ subject to } \|\hat{\Sigma}_k \theta_k - \hat{\mu}_k\|_{\infty} < \lambda_{2,N}, \ k = 1, 2,$$
(3.9)

where L_1 is some sufficiently large constant introduced only to ease theoretical evaluations. In practice, the constraint $\|\theta_k\|_1 \leq L_1$ can be removed without affecting the solution. Note that Jiang et al. (2018) proposed to estimate $(\Sigma_1^{-1} + \Sigma_2^{-1})(\mu_1 - \mu_2)$ rather than $\beta = \Sigma_1^{-1}\mu_1 - \Sigma_2^{-1}\mu_2$. The direct estimation approach for β above shares some similarities with that of Cai and Liu (2011), especially in the relaxed ℓ_{∞} constraint. However Cai and Liu (2011) focused on

a direct estimation of $\Sigma^{-1}(\mu_2 - \mu_1)$ for linear discriminant analysis in which $\Sigma = \Sigma_1 = \Sigma_2$, while we target on $\Sigma_2^{-1}\mu_2 - \Sigma_1^{-1}\mu_1$ instead. Our procedure (3.9) can be recast as a linear programming problem (see, for example, Candes and Tao, 2007; Cai and Liu, 2011) and is computationally efficient.

Finally, we consider the estimation of the constant coefficient β_0 . The conditional class probability $\eta(x_1, \ldots, x_m) = \operatorname{pr}(\mathcal{Y} = 1 \mid M = m, \ X_i = x_i, \ i = 1, \ldots, m)$ that a set belongs to Class 1 given $\mathcal{X} = \{x_1, \ldots, x_m\}$ can be evaluated by the following logit function,

$$\log \left\{ \frac{\eta(x_1, \dots, x_m)}{1 - \eta(x_1, \dots, x_m)} \right\} = \log \frac{\pi_1}{\pi_2} + \log \left\{ \frac{\prod_{i=1}^m f_1(x_i)}{\prod_{i=1}^m f_2(x_i)} \right\}$$
$$= \log(\pi_1/\pi_2) + m(\beta_0 + \bar{x}^T \beta + \frac{1}{2} \bar{x}^T \nabla \bar{x} + \frac{1}{2} \operatorname{tr}(\nabla S)),$$

where \bar{x} and S are the sample mean and covariance of the set $\{x_1,\ldots,x_m\}$ respectively. Having obtained our estimators $\tilde{\nabla}$ and $\tilde{\beta}$ from (3.8) and (3.9), and estimated $\hat{\pi}_1$ and $\hat{\pi}_2$ by N_1/N and N_2/N from the training data, we have only a scalar β_0 undecided. We may find an estimate $\tilde{\beta}_0$ by conducting a simple logistic regression with dummy independent variable M_i and offset $\log(\hat{\pi}_1/\hat{\pi}_2) + M_i \left(\bar{X}_i^T \tilde{\beta} + \bar{X}_i^T \tilde{\nabla} \bar{X}_i/2 + \text{tr}(\tilde{\nabla} S_i)/2\right)$ for the ith set of observations in the training data, where M_i , \bar{X}_i , and S_i are sample size, sample mean, and sample covariance of the ith set. In particular, we solve

$$\tilde{\beta}_0 = \underset{\theta_0 \in \mathbb{R}}{\operatorname{argmin}} \ \ell(\theta_0 \mid \{(\mathcal{X}_i, \mathcal{Y}_i)\}_{i=1}^N, \tilde{\beta}, \tilde{\nabla}), \text{ where the negative log-likelihood is}$$
 (3.10)

$$\ell(\theta_0 \mid \{(\mathcal{X}_i, \mathcal{Y}_i)\}_{i=1}^N, \tilde{\beta}, \tilde{\nabla})$$

$$= \frac{1}{N} \sum_{i=1}^N \left((\mathcal{Y}_i - 2) M_i \left(\theta_0 + \frac{\log(\hat{\pi}_1/\hat{\pi}_2)}{M_i} + \bar{X}_i^T \tilde{\beta} + \bar{X}_i^T \tilde{\nabla} \bar{X}_i/2 + \operatorname{tr}(\tilde{\nabla} S_i)/2 \right)$$

$$+ \log \left[1 + \exp \left\{ M_i \left(\theta_0 + \frac{\log(\hat{\pi}_1/\hat{\pi}_2)}{M_i} + \bar{X}_i^T \tilde{\beta} + \bar{X}_i^T \tilde{\nabla} \bar{X}_i/2 + \operatorname{tr}(\tilde{\nabla} S_i)/2 \right) \right\} \right] \right)$$
(3.11)

Since there is only one independent variable in the logistic regression above, the optimization can be easily and efficiently solved.

For the purpose of evaluating theoretical properties, we apply the sample splitting technique (Wasserman and Roeder, 2009; Meinshausen and Bühlmann, 2010). Specifically, we randomly choose the first batch of $N_1/2$ and $N_2/2$ sets from two classes in the training data to obtain estimators $\tilde{\nabla}$ and $\tilde{\beta}$ using (3.8) and (3.9). Then $\tilde{\beta}_0$ is estimated based on the second batch along with $\tilde{\nabla}$ and $\tilde{\beta}$ using (3.10). We plug all the estimators in (3.8), (3.9) and (3.10) into the Bayes decision rule (2.2) and obtain the CLIPS classifier,

$$\tilde{\phi}(\mathcal{X}^{\dagger}) = 2 - \mathbb{1} \left\{ \frac{\log(\hat{\pi}_1/\hat{\pi}_2)}{m} + \tilde{\beta}_0 + \tilde{\beta}^T \bar{x} + \bar{x}^T \tilde{\nabla} \bar{x}/2 + \operatorname{tr}(\tilde{\nabla}S)/2 > 0 \right\}, \tag{3.12}$$

where \bar{x} and S are sample mean and covariance of \mathcal{X}^{\dagger} and $M^{\dagger}=m$ is its size.

4. Theoretical Properties of CLIPS

In this section, we derive the theoretical properties of the estimators from (3.8)–(3.10) as well as generalization errors for the CLIPS classifier (3.12). In particular, we demonstrate the advantages of having sets of independent observations in contrast to classical QDA setting with individual observations under the homogeneity assumption of Section 2. Parallel results under various time series structures can be found in the supplementary material.

To establish the statistical properties of the thresholded CLIME difference estimator $\tilde{\nabla}$ defined in (3.8), we assume that the true quadratic parameter $\nabla = \Sigma_2^{-1} - \Sigma_1^{-1}$ has no more than s_q nonzero entries,

$$\nabla \in \mathcal{FM}_0(s_q) = \{ A = (a_{ij}) \in \mathbb{R}^{p \times p}, \text{ symmetric } : \sum_{i,j=1}^p \mathbb{1}\{a_{ij} \neq 0\} \leqslant s_q \}.$$
 (4.13)

Denote supp(A) as the support of the matrix A. We summarize the estimation error and a subset selection result in the following theorem.

Theorem 3. Suppose Conditions 1-3 hold. Moreover, assume $\nabla \in \mathcal{FM}_0(s_q)$, $\|\Sigma_k^{-1}\|_{\ell_1} \leq C_{\ell 1}$ with some constant $C_{\ell 1} > 0$ for k = 1, 2 and $\log p \leq c_0 N$ with some sufficiently small constant $c_0 > 0$. Then for any fixed L > 0, with probability at least $1 - O(p^{-L})$, we have that

$$\|\tilde{\nabla} - \nabla\|_{\infty} \leq 2\lambda'_{1,N},$$

$$\|\tilde{\nabla} - \nabla\|_{F} \leq 2\sqrt{s_{q}}\lambda'_{1,N},$$

$$\|\tilde{\nabla} - \nabla\|_{1} \leq 2s_{q}\lambda'_{1,N},$$

as long as $\lambda_{1,N} \geqslant CC_{\ell 1} \sqrt{\frac{\log p}{Nm_0}}$ and $\lambda'_{1,N} \geqslant 8C_{\ell 1} \lambda_{1,N}$ in (3.8), where C depends on L, C_e, C_π and c_m only. Moreover, we have $\operatorname{pr}(\operatorname{supp}(\tilde{\nabla}) \subset \operatorname{supp}(\nabla)) = 1 - O(p^{-L})$.

Remark 4. The parameter space $\mathcal{FM}_0(s_q)$ can be easily extended into an entry-wise ℓ_q ball or weak ℓ_q ball with 0 < q < 1 (Abramovich et al., 2006) and the estimation results in Theorem 3 remain valid with appropriate sparsity parameters. The subset selection result also remains true and the support of $\tilde{\nabla}$ contains those important signals of ∇ above the noise level $\sqrt{(\log p)/Nm_0}$. To simplify the analysis, we only consider ℓ_0 balls in this work.

Remark 5. Theorem 3 implies that both the error bounds of estimating ∇ under vector ℓ_1 norm and Frobenius norm rely on the sparsity s_q imposed on ∇ rather than those imposed on Σ_2^{-1} or Σ_1^{-1} . Therefore, even if both Σ_2^{-1} and Σ_1^{-1} are relatively dense, we still have an accurate estimate of ∇ as long as ∇ is very sparse and $C_{\ell 1}$ is not large.

The proof of Theorem 3, provided in the supplementary material, partially follows from Cai et al. (2011).

Next we assume $\beta = \beta_1 - \beta_2$ is sparse in the sense that it belongs to the s_l -sparse ball,

$$\beta \in \mathcal{F}_0(s_l) = \{ \alpha = (a_j) \in \mathbb{R}^p : \sum_{j=1}^p \mathbb{1}\{ \alpha_j \neq 0 \} \leqslant s_l \}.$$
 (4.14)

Theorem 4 gives the rates of convergence of the linear coefficient estimator $\tilde{\beta}$ in (3.9) under the ℓ_1 and ℓ_2 norms. Both depend on the sparsity of β only rather than that of β_1 or β_2 .

Theorem 4. Suppose Conditions 1-3 hold. Moreover, assume that $\beta \in \mathcal{F}_0(s_l)$, $\log p \leqslant c_0 N$, $\|\beta_k\|_1 \leqslant C_\beta$ and $\|\mu_k\| \leqslant C_\mu$ with some constants C_β , $C_\mu > 0$ for k = 1, 2 and some sufficiently small constant $c_0 > 0$. Then for any fixed L > 0, with probability at least $1 - O(p^{-L})$, we have that

$$\|\tilde{\beta} - \beta\|_1 \leqslant C''C_{\ell 1} s_l \lambda_{2,N},$$

$$\|\tilde{\beta} - \beta\| \leqslant C''C_{\ell 1} \sqrt{s_l} \lambda_{2,N},$$

as long as $\lambda_{2,N} \geqslant C' \sqrt{\frac{\log p}{Nm_0}}$ in (3.9), where $\max\{\|\Sigma_1^{-1}\|_{\ell_1}, \|\Sigma_2^{-1}\|_{\ell_1}\} \leqslant C_{\ell_1}$ and C'', C' depend on $L, C_e, c_m, C_\pi, C_\beta$ and C_μ only.

Remark 6. The parameter space $\mathcal{F}_0(s)$ can be easily extended into an ℓ_q ball or weak ℓ_q ball with 0 < q < 1 as well and the results in Theorem 4 remain valid with appropriate sparsity parameters. We only focus on $\mathcal{F}_0(s)$ in this paper to ease the analysis.

Lastly, we derive the rate of convergence for estimating the constant coefficient β_0 . Since $\tilde{\beta}_0$ is obtained by maximizing the log-likelihood function after plugging $\tilde{\beta}$ and $\tilde{\nabla}$ in (3.10), the behavior of our estimator $\tilde{\beta}_0$ critically depends on the accuracy for estimating β and $\tilde{\nabla}$. Theorem 5 provides the result for $\tilde{\beta}_0$ based on certain general initial estimators $\tilde{\beta}$ and $\tilde{\nabla}$ with the following mild condition.

Condition 4. The expectation of the conditional variance of class label \mathcal{Y} given \mathcal{X} is bounded below, that is, $\mathbb{E}\left(\operatorname{Var}(\mathcal{Y}\mid\mathcal{X})\right) > C_{\log} > 0$, where C_{\log} is some universal constant.

Theorem 5. Suppose Conditions 1-4 hold, $\log p \leqslant c_0 N$ with some sufficiently small constant $c_0 > 0$ and $\|\mu_k\| \leqslant C_\mu$ with some constant $C_\mu > 0$ for k = 1, 2. Besides, we have some initial estimators $\tilde{\beta}$, $\tilde{\nabla}$, $\hat{\pi}_1$ and $\hat{\pi}_2$ such that $m_0(1 + \sqrt{(\log p)/m_0})\|\tilde{\beta} - \beta\| + m_0(1 + (\log p)/m_0)\|\tilde{\nabla} - \nabla\|_1 + \max_{k=1,2} |\pi_k - \hat{\pi}_k| \leqslant C_p$ for some sufficiently small constant $C_p > 0$ with probability at least $1 - O(p^{-L})$. Then, with probability at least $1 - O(p^{-L})$, we have

$$\left| \tilde{\beta}_0 - \beta_0 \right| \leqslant C_{\delta} \left((1 + \sqrt{\frac{\log p}{m_0}}) \|\tilde{\beta} - \beta\| + (1 + \frac{\log p}{m_0}) \|\tilde{\nabla} - \nabla\|_1 + \max_{k=1,2} \frac{|\pi_k - \hat{\pi}_k|}{m_0} + \sqrt{\frac{\log p}{Nm_0^2}} \right),$$

where constant C_{δ} depends on $L, C_e, C_{\pi}, C_{\log}, C_{\mu}, C_m$ and c_m .

Remark 7. Condition 4 is determined by our data generating process stated in Section 2.1. It is satisfied when the classification problem is non-trivial. For example, it is valid if $\operatorname{pr}\{C' < \operatorname{pr}(\mathcal{Y} = 1 \mid \mathcal{X}) < 1 - C'\} > C$ with some constants C and $C' \in (0,1)$. As a matter of fact, Condition 4 is weaker than the typical assumption: $C_{\log} < \operatorname{pr}(\mathcal{Y} = 1 \mid \mathcal{X}) < 1 - C_{\log}$ with probability 1 for \mathcal{X} , which is often seen in the literature of logistic regression. See, for example, Fan and Ly (2013) and Fan et al. (2015).

Theorems 3, 4 and 5 demonstrate the estimation accuracy for the quadratic, linear and constant coefficients in our CLIPS classifier (3.12) respectively. We conclude this section by establishing an oracle inequality for its generalization error via providing a rate of convergence of the excess risk. To this end, we define the generalization error of CLIPS classifier as $\tilde{R} = \pi_1 \tilde{R}_1 + \pi_2 \tilde{R}_2$, where $\tilde{R}_k = \operatorname{pr}(\tilde{\phi}(\mathcal{X}^{\dagger}) \neq k \mid \mathcal{Y}^{\dagger} = k)$ is the probability that a new

set observation from Class k is misclassified by the CLIPS classifier $\tilde{\phi}(\mathcal{X}^{\dagger})$. Again pr is the conditional probability given the training data $\{(\mathcal{X}_i, \mathcal{Y}_i)\}_{i=1}^N$ which $\tilde{\phi}(\mathcal{X}^{\dagger})$ depends on.

We introduce some notation related to the Bayes decision rule in (2.2). Recall that given $M^{\dagger} = m$, the Bayes decision rule $\phi_B(\mathcal{X}^{\dagger})$ solely depends on the sign of the function $g(\mathcal{X}^{\dagger}) = \frac{1}{m} \log(\pi_1/\pi_2) + \beta_0 + \beta^T \bar{x} + \bar{x}^T \nabla \bar{x}/2 + \operatorname{tr}(\nabla S)/2$. We define by $F_{k,m}$ the conditional cumulative distribution function of the oracle statistic $g(\mathcal{X}^{\dagger})$ given that $M^{\dagger} = m$ and $\mathcal{Y}^{\dagger} = k$. The upper bound of the first derivatives of $F_{1,m}$ and $F_{2,m}$ for all possible m near 0 is denoted by d_N ,

$$d_N = \max_{m \in [c_m m_0, C_m m_0], \ k=1,2} \left\{ \sup_{t \in [-\delta_0, \delta_0]} |F'_{k,m}(t)| \right\},\,$$

where δ_0 is any sufficiently small constant. The value of d_N is determined by the generating process and is usually small whenever the Bayes rule performs reasonably well. According to Theorems 3, 4 and 5, with probability at least $1 - O(p^{-L})$, our estimators satisfy that

$$\Xi_N := (1 + \sqrt{\frac{\log p}{m_0}}) \|\tilde{\beta} - \beta\| + (1 + \frac{\log p}{m_0}) \|\tilde{\nabla} - \nabla\|_1 + \max_{k=1,2} \frac{|\hat{\pi}_k - \pi_k|}{m_0} + |\tilde{\beta}_0 - \beta_0| = O(\kappa_N),$$

where $\kappa_N := (1 + (\log p)/m_0) s_q \lambda'_{1,N} + (1 + \sqrt{(\log p)/m_0}) C_{\ell 1} \sqrt{s_l} \lambda_{2,N} + \sqrt{(\log p)/(Nm_0^2)}$. It turns out the quantity $\kappa_N d_N$ is the key to obtain the oracle inequality. Condition 5 below guarantees that the assumptions of Theorem 5 are satisfied with high probability in our settings.

Condition 5. Suppose $\kappa_N m_0 \leq c_0$ and $\kappa_N d_N \leq c_0$ with some sufficiently small constant $c_0 > 0$.

Theorem 6 below reveals the oracle property of CLIPS classifier and provides a rate of convergence of the excess risk, that is, the generalization error of CLIPS classifier less the

Bayes risk R_B defined in Section 2.2.

Theorem 6. Suppose that the assumptions of Theorems 3 and 4 hold and that Conditions 4–5 also hold. Then with probability at least $1 - O(p^{-L})$, we have the oracle inequality

$$\tilde{R} \leqslant R_B + C_q(\kappa_N d_N + p^{-L}),$$

where constant C_g depends on $L, C_e, C_\pi, C_{\log}, C_\beta, C_m, c_m$ and C_μ only. In particular, we have \tilde{R} converges to the Bayes risk R_B in probability as N goes to infinity.

Theorem 6 implies that with high probability, the generalization error of CLIPS classifier is close to the Bayes risk with rate of convergence no slower than $\kappa_N d_N$. In particular, whenever the the quantities d_N and $C_{\ell 1}$ are bounded by some universal constant, the thresholding levels $\lambda'_{1,N} = O(\sqrt{\log p/(m_0 N)})$ and $\lambda_{2,N} = O(\sqrt{\log p/(m_0 N)})$ yield the rate of convergence $\kappa_N d_N$ in the order of

$$(1 + \sqrt{(\log p)/m_0})\sqrt{\log p/(m_0N)}\sqrt{s_l} + (1 + (\log p)/m_0)\sqrt{\log p/(m_0N)}s_q.$$
(4.15)

The advantage of having large m_0 can be understood by investigating (4.15) as a function of m_0 . Indeed, the leading term of (4.15) is

$$\frac{\log p}{m_0^{3/2}} \sqrt{\frac{\log p}{N}} s_q, \text{ if } m_0 \leqslant \log p \cdot \min\{1, \frac{s_q^2}{s_l}\};$$

$$\frac{\sqrt{\log p}}{m_0} \sqrt{\frac{\log p}{N}} \sqrt{s_l}, \text{ if } \log p \cdot \frac{s_q^2}{s_l} \leqslant m_0 \leqslant \log p;$$

$$\sqrt{\frac{1}{m_0}} \sqrt{\frac{\log p}{N}} (\sqrt{s_l} + s_q), \text{ if } \log p \leqslant m_0.$$

To illustrate the decay rate, we assume $s_l \ge s_q^2$. Then as m_0 increases, the error decreases at the order of $m_0^{3/2}$ up to certain point $\log p \cdot \frac{s_q^2}{s_l}$, and then decreases at the order of m_0 up

to another point $\log p$. When m is large enough so that $m_0 \ge \log p$, then the error decreases at the order of $\sqrt{m_0}$.

To further emphasize the advantage of having sets of observations, we compare a general case $m_0 = m^*$ where $\log p \leqslant m^*$ with the special case that $m_0 = 1$, i.e., the regular QDA situation. Then the quantity κ_N with m^* has a faster decay rate with a factor of order between $\sqrt{m^* \log p}$ and $\sqrt{m^* \log p}$ (depending on the relationship between s_l and s_q) compared to the $m_0 = 1$ case, thanks to the extra observations within each set.

Remark 8. The above discussion reveals that in high-dimensional setting the benefit of the set-classification cannot be simply explained by having $N^* = Nm_0$ independent observations instead of having only N individual observations as in the classical QDA setting. Indeed, if we have N^* individual observations in the classical QDA setting, then the implied rate of convergence would be either $\log p \sqrt{\frac{\log p}{Nm_0}} s_q$ (if $\log p \cdot s_q^2 \geqslant s_l$) or $\sqrt{\log p} \sqrt{\frac{\log p}{Nm_0}} \sqrt{s_l}$ (otherwise), which is slower than the one provided in equation (4.15).

Remark 9. It is worthwhile to point out that even in the special QDA situation where $m_0 = 1$, due to the sharper analysis, our result is still new and the established rate of convergence $(\log p)/N^{1/2}\sqrt{s_l} + (\log p)^{3/2}/N^{1/2}s_q$ in Theorem 6 is at least as good as the one $(\log p)^{3/2}/N^{1/2}(s_q + s_l)$ derived in the oracle inequality of Fan et al. (2015) under similar assumptions. Whenever $s_l > s_q$, our rate is even faster with a factor of order $\sqrt{s_l \log p}$ than that in Fan et al. (2015).

Remark 10. Results in this section, including Theorem 6, demonstrate the full advantages of the set classification setting in contrast to the classical QDA setting. When multiple observations within each set have short-range dependence, the rates of convergence for estimating

key parameters as well as the oracle inequality resemble the results under independent assumption. However, the results significantly change when there is a long-range dependence structure among multiple observations.

5. Numerical Studies

In this section we compare various versions of covariance-engaged set classifiers with other set classifiers adapted from traditional methods. In addition to the CLIPS classifier, we use the diagonalized and enriched versions of $\hat{\Sigma}_k$ respectively (labeled as Plugin(d) and Plugin(e)) introduced at the end of Section 3.1, and plug them in the Bayes rule (2.2), as done in (3.6). For comparisons, we also supply the estimated β_0 , β and ∇ from the CLIPS procedure to a QDA classifier which is applied to all the observations in a testing set, followed by a majority voting scheme (labeled as QDA-MV). Lastly, we calculate the sample mean and variance of each variable in an observation set to form a new feature vector as done in Miedema et al. (2012); then support vector machine (SVM; Cortes and Vapnik, 1995) and distance weighted discrimination (DWD; Marron et al., 2007; Wang and Zou, 2018) are applied to the features to make predictions (labeled as SVM and DWD respectively). We use R library clime to calculate the CLIME estimates, R library e1071 to calculate the SVM classifier, and R library sdwd (Wang and Zou, 2016) to calculate the DWD classifier.

5.1 Simulations

Three scenarios are considered for simulations. In each scenario, we consider a binary setting with N=7 sets in a class, and M=10 observations from normal distribution in each set.

Scenario 1 We set the precision matrix for Class 1 to be $\Sigma_1^{-1} = (1 + \sqrt{p})I_p$. For Class 2, we set $\Sigma_2^{-1} = \Sigma_1^{-1} + \tilde{\nabla}$, where $\tilde{\nabla}$ is a $p \times p$ symmetric matrix with 10 elements randomly selected from the upper-triangular part whose values are ζ and other elements being zeros. For the mean vectors, we set $\mu_1 = \Sigma_1(u, u, 0, \dots, 0)^T$ and $\mu_2 = (0, \dots, 0)^T$. Note that this makes the true value of $\beta = \Sigma_1^{-1}\mu_1 - \Sigma_2^{-1}\mu_2 = (u, u, 0, \dots, 0)^T$, that is, only the first two covariates have linear impacts on the discriminant function if $u \neq 0$. In this scenario, the true difference in the precision matrices has some sparse and large non-zero entries, whose magnitude is controlled by ζ . Note that while the diagonals of the precision matrices are the same, the diagonals of the covariance matrices are different between the two classes.

Scenario 2 We set the covariance matrices for both classes to be the identity matrix, except that for Class 1 the leading 5 by 5 submatrix of Σ_1 has its off-diagonal elements set to ρ . The rest of the setting is the same as in Scenario 1. In this scenario, both the difference in the covariance and the difference in the precision matrix are confined in the leading 5 by 5 submatrix, so that the majority of matrix entries are the same between the two classes. The level of difference is controlled by ρ : when $\rho = 0$, the two classes have the same covariance matrix.

Scenario 3 We set the precision matrix Σ_1 for Class 1 to be a Toeplitz matrix whose first row is $(1 - \rho^2)^{-1}(\rho^0, \rho^1, \rho^2, \dots, \rho^{p-1})$. The covariance for Class 2, Σ_2 , is a diagonal matrix with the same diagonals as those of Σ_1 . It can be shown that the precision matrix for Class 1 is a band matrix with degree 1, that is, a matrix whose nonzero entries are

confined to the main diagonal and one more diagonal on both sides. Since the precision matrix for Class 2 is a diagonal matrix, the difference between the precision matrix has up to p + 2(p - 1) nonzero entries. The magnitude of the difference is controlled by the parameter ρ . The rest of the setting is the same as in Scenario 1.

We consider different comparisons where we vary the magnitude of the difference in the precision matrices (ζ or ρ), the magnitude of the difference in mean vectors (u), or the dimensionality (p), when the other parameters are fixed.

- Comparison 1 (varying ζ or ρ) We vary ζ or ρ but fix p = 100 and u = 0, which means that the mean vectors have no discriminant power since the true value of β is a zero vector. It shows the performance with different potentials in the covariance structure.
- Comparison 2 (varying u) We vary u while fixing p = 100 and $\zeta = 0.55$ in Scenario 1 or $\rho = 0.5$ and 0.3 in Scenarios 2 and 3. This case illustrates the potentials of the mean difference when there is some useful discriminative power in the covariance matrices.
- Comparison 3 (varying p) We let p = 80, 100, 120, 140, 160 while fixing ζ or ρ in the same way as in Comparison 2 and fixing u = 0.05, 0.025 and 0.025 in Scenarios 1, 2 and 3 respectively.

Figure 2 shows the performance for Scenario 1. In the left panel, as ζ increases, the difference between the true precision matrices increases. The proposed CLIPS classifier performs the best among all methods under consideration. It may be surprising that the Plugin(d) method, which does not consider the off-diagonal elements in the sample covariance, can

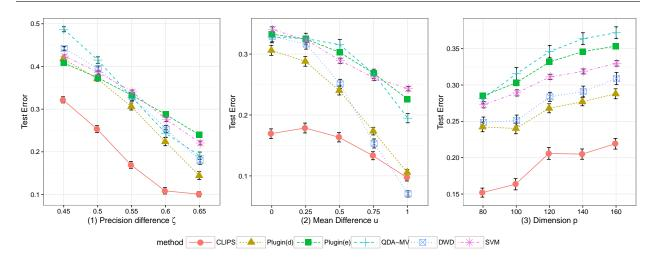


Figure 2: Set classification for Scenario 1. The three panels are corresponding to varying ζ , varying u and varying p respectively. The CLIPS classifier performs very well when the effect of covariance dominates that of the mean difference.

work reasonably well in this setting where the major mode of variation is in the off-diagonal of the precision matrices. However, since large values in the off-diagonal of the precision matrix can lead to large values of some diagonal entries of the covariance matrix, the good performance of Plugin(d) has some partial justification.

In the middle panel of Figure 2, the mean difference starts to increase. While every method more or less gets some improvement, the DWD method has gained the most (it is even the best performing classifier when the mean difference u is as large as 1.) This may be due to the fact that the mean difference on which DWD relies, instead of the difference in the precision matrix, is sufficiently large to secure a good performance in separating sets between two classes.

Figure 3 shows the results for Scenario 2. In contrast to Scenario 1, there is no difference in the diagonals of the covariances between the two classes (the precision matrices are still

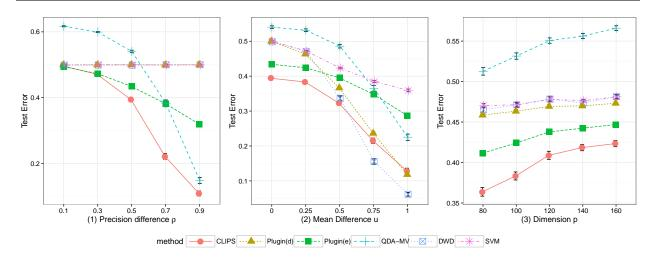


Figure 3: Set classification for Scenario 2. The three panels are corresponding to varying ρ , varying u and varying p respectively. The classifiers that do not engage covariance perform poorly when there is no mean difference signal.

different). When there is no mean difference (see the left panel), it is clear that DWD, SVM and the Plugin(d) method fail for obvious reasons (note that the Plugin(d) method does

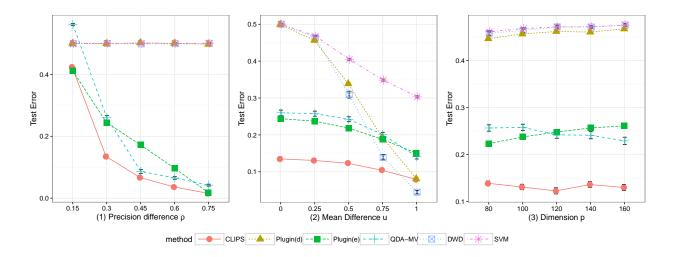


Figure 4: Set classification for Scenario 3. The three panels are corresponding to varying ρ , varying u and varying p respectively. As in Scenario 2, the classifiers that do not engage covariance perform poorly when there is no mean difference signal.

not read the off-diagonal of the sample covariances and hence both classes have the same precision matrices from its viewpoint.) As a matter of fact, all these methods perform as badly as random-guess. The CLIPS classifier always performs the best in this scenario in the left panel. Similar to the case in Scenario 1, as the mean difference increases (see the middle panel), the DWD method starts to get some improvement.

The results for Scenario 3 (Figure 4) are similar to Scenario 2, except that, this time the advantage of two covariance-engaged set classification methods, CLIPS and Plugin(e), seems to be more obvious when the mean difference is 0 (see left panel). Moreover, the QDA-MV method also enjoys some good performance, although not as good as the CLIPS classifier.

In all three scenarios, it seems that the test classification error is linearly increasing in the dimension p, except for Scenario 3 in which the signal level depends on p too (greater dimensions lead to greater signals.)

5.2 Data Example

One of the common procedures used to diagnose hepatoblastoma (a rare malignant liver cancer) is biopsy. A sample tissue of a tumor is removed and examined under a microscope. A tissue sample contains a number of nuclei, a subset of which is then processed to obtain segmented images of nuclei. The data we analyzed contain 5 sets of nuclei from normal liver tissues and 5 sets of nuclei from cancerous tissues. Each set contains 50 images. The data set is publicly available (http://www.andrew.cmu.edu/user/gustavor/software.html) and was introduced in Wang et al. (2011, 2010).

We tested the performance of the proposed method on the liver cell nuclei image data

set. First, the dimension was reduced from 36,864 to 30 using principal component analysis. Then, among the 50 images of each set, 16 images are retained as training set, 16 are tuning set and another 16 are test set. In other words, for each of the training, tuning, and testing data sets, there are 10 sets of images, five from each class, with 16 images in each set.

Table 1 summarizes the comparison between the methods under consideration. All three covariance-engaged set classifiers (CLIPS, Plugin(d) and Plugin(e)), along with the QDA-MV method, perform better than methods which do not take the covariance matrices much into account, such as DWD and SVM (note that they do look into the diagonal of the covariance matrix.)

To get some insights to the reason that covariance-engaged set classifiers work and traditional methods fail, we visualize the data set in Figure 5. Subfigure (1) shows the scatter plot of the first two principal components of all the elementary observations (ignoring the set memberships) in the data sets, in which different colors (blue versus violet) depict the

| Method | number of misclassified sets | standard error |
|-----------|------------------------------|----------------|
| CLIPS | 0.01/10 | 0.0104 |
| Plugin(d) | 0.74/10 | 0.0450 |
| Plugin(e) | 0.97/10 | 0.0178 |
| QDA-MV | 0.08/10 | 0.0284 |
| DWD | 3.24/10 | 0.1164 |
| SVM | 3.13/10 | 0.1130 |

Table 1: Classification performance for the liver cell nucleus image data.

two different classes. Observations in the same set are shown in the same symbol. The first strong impression is that there is no mean difference between the two classes on the observation level. In contrast, it seems that it is the second moment such as the variance that distinguishes the two classes.

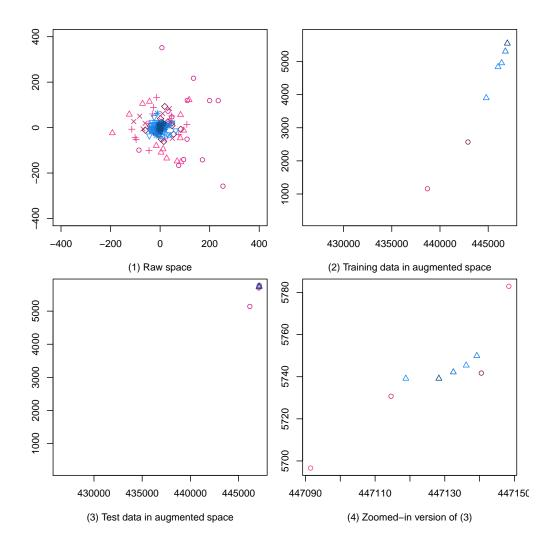


Figure 5: PCA scatter plots for the liver cell nucleus image data. Both classes are shown in different colors.

(1): the elementary observations in the raw space; different sets are shown in different symbols. (2) and (3): the augmented space seen by the DWD and SVM methods. (4) is a zoomed-in version of (3). It is shown that traditional multivariate methods have a fundamental difficulty for this data set.

One may argue that DWD and SVM should theoretically work here because they work on the augmented space where the mean and variance of each variable are calculated for each observation set, leading to a 2p-dimensional feature vector for each set. However, Subfigures (2)–(4) invalidate this argument. We plot the augmented training data in the space formed by the first two principal components (Subfigure (2)). The augmented test data are shown in the same space in Subfigure (3) with a zoomed-in version in Subfigure (4). Note that the scales for Subfigures (2) and (3) are the same. These figures show that there are more than just the marginal mean and variance that are useful here, and our covariance-engaged set classification methods have used the information in the right way.

Supplementary Materials

The online supplementary materials contain additional theoretical arguments and proofs of all results.

Acknowledgments

This work was supported by the *National Research Foundation of Korea* (No. 2019R1A2C2002256) and a collaboration grant from *Simons Foundation* (award number 246649).

References

Abramovich, F., Benjamini, Y., Donoho, D. L., and Johnstone, I. M. (2006). Special invited lecture: adapting to unknown sparsity by controlling the false discovery rate. *The Annals of Statistics*, 34(2):584–653.

Ali, S. and Shah, M. (2010). Human action recognition in videos using kinematic features and multiple instance learning. *IEEE Transactions on Pattern Analysis and Machine Intelligence*, 32(2):288–303.

- Arandjelovic, O. and Cipolla, R. (2006). Face set classification using maximally probable mutual modes. In *Pattern Recognition*, 2006. ICPR 2006. 18th International Conference on, volume 1, pages 511–514. IEEE.
- Bickel, P. J. and Levina, E. (2008). Regularized estimation of large covariance matrices. *The Annals of Statistics*, 36(1):199–227.
- Cai, T. and Liu, W. (2011). A direct estimation approach to sparse linear discriminant analysis. Journal of the American Statistical Association, 106(496):1566–1577.
- Cai, T., Liu, W., and Luo, X. (2011). A constrained ℓ₁ minimization approach to sparse precision matrix estimation.
 Journal of the American Statistical Association, 106(494):594–607.
- Candes, E. and Tao, T. (2007). The Dantzig selector: statistical estimation when p is much larger than n. The Annals of Statistics, 35(6):2313-2351.
- Carbonneau, M.-A., Cheplygina, V., Granger, E., and Gagnon, G. (2018). Multiple instance learning: A survey of problem characteristics and applications. *Pattern Recognition*, 77:329–353.
- Chen, Y., Bi, J., and Wang, J. Z. (2006). MILES: Multiple-instance learning via embedded instance selection. *IEEE Transactions on Pattern Analysis and Machine Intelligence*, 28(12):1931–1947.
- Cheplygina, V., Tax, D. M., and Loog, M. (2015). On classification with bags, groups and sets. *Pattern Recognition Letters*, 59:11–17.
- Cortes, C. and Vapnik, V. (1995). Support-vector networks. Machine Learning, 20(3):273-297.
- Fan, Y., Jin, J., and Yao, Z. (2013). Optimal classification in sparse Gaussian graphic model. *The Annals of Statistics*, 41(5):2537–2571.
- Fan, Y., Kong, Y., Li, D., Zheng, Z., et al. (2015). Innovated interaction screening for high-dimensional nonlinear classification. *The Annals of Statistics*, 43(3):1243–1272.

- Fan, Y. and Lv, J. (2013). Asymptotic equivalence of regularization methods in thresholded parameter space. *Journal of the American Statistical Association*, 108(503):1044–1061.
- Friedman, J., Hastie, T., and Tibshirani, R. (2008). Sparse inverse covariance estimation with the graphical lasso.

 Biostatistics, 9(3):432–441.
- Gaynanova, I. and Wang, T. (2019). Sparse quadratic classification rules via linear dimension reduction. Journal of multivariate analysis, 169:278–299.
- Jiang, B., Wang, X., and Leng, C. (2018). A direct approach for sparse quadratic discriminant analysis. The Journal of Machine Learning Research, 19(1):1098–1134.
- Jung, S. and Qiao, X. (2014). A statistical approach to set classification by feature selection with applications to classification of histopathology images. *Biometrics*, 70:536–545.
- Kuncheva, L. I. (2010). Full-class set classification using the hungarian algorithm. International Journal of Machine Learning and Cybernetics, 1(1-4):53-61.
- Li, Q. and Shao, J. (2015). Sparse quadratic discriminant analysis for high dimensional data. Statistica Sinica, 25:457–473.
- Maron, O. and Lozano-Pérez, T. (1998). A framework for multiple-instance learning. Advances in neural information processing systems, pages 570–576.
- Marron, J., Todd, M. J., and Ahn, J. (2007). Distance-weighted discrimination. *Journal of the American Statistical Association*, 102(480):1267–1271.
- Meinshausen, N. and Bühlmann, P. (2006). High-dimensional graphs and variable selection with the lasso. *The Annals of Statistics*, 34(3):1436–1462.
- Meinshausen, N. and Bühlmann, P. (2010). Stability selection. Journal of the Royal Statistical Society: Series B

- (Statistical Methodology), 72(4):417–473.
- Miedema, J., Marron, J. S., Niethammer, M., Borland, D., Woosley, J., Coposky, J., Wei, S., Reisner, H., and Thomas, N. E. (2012). Image and statistical analysis of melanocytic histology. *Histopathology*, 61(3):436–444.
- Ning, X. and Karypis, G. (2009). The set classification problem and solution methods. In *Proceedings of the 2009 SIAM International Conference on Data Mining*, pages 847–858. SIAM.
- Pan, Y. and Mai, Q. (2020). Efficient computation for differential network analysis with applications to quadratic discriminant analysis. *Computational Statistics & Data Analysis*, 144:106884.
- Qin, Y. (2018). A review of quadratic discriminant analysis for high-dimensional data. Wiley Interdisciplinary

 Reviews: Computational Statistics, 10(4):e1434.
- Ren, Z., Sun, T., Zhang, C.-H., Zhou, H. H., et al. (2015). Asymptotic normality and optimalities in estimation of large gaussian graphical models. *The Annals of Statistics*, 43(3):991–1026.
- Samsudin, N. A. and Bradley, A. P. (2010). Nearest neighbour group-based classification. *Pattern Recognition*, 43(10):3458–3467.
- Shifat-E-Rabbi, M., Yin, X., Fitzgerald, C. E., and Rohde, G. K. (2020). Cell image classification: a comparative overview. *Cytometry Part A*, 97(4):347–362.
- Wang, B. and Zou, H. (2016). Sparse distance weighted discrimination. *Journal of Computational and Graphical Statistics*, 25(3):826–838.
- Wang, B. and Zou, H. (2018). Another look at distance-weighted discrimination. *Journal of the Royal Statistical Society: Series B (Statistical Methodology)*, 80(1):177–198.
- Wang, R., Guo, H., Davis, L. S., and Dai, Q. (2012). Covariance discriminative learning: A natural and efficient approach to image set classification. In *Computer Vision and Pattern Recognition (CVPR)*, 2012 IEEE Conference

on, pages 2496–2503. IEEE.

Wang, W., Ozolek, J. A., and Rohde, G. K. (2010). Detection and classification of thyroid follicular lesions based on nuclear structure from histopathology images. *Cytometry Part A*, 77(5):485–494.

Wang, W., Ozolek, J. A., Slepčev, D., Lee, A. B., Chen, C., and Rohde, G. K. (2011). An optimal transportation approach for nuclear structure-based pathology. *IEEE Transactions on Medical Imaging*, 30(3):621–631.

Wasserman, L. and Roeder, K. (2009). High dimensional variable selection. *The Annals of Statistics*, 37(5A):2178–2201.

Yuan, M. (2010). High dimensional inverse covariance matrix estimation via linear programming. The Journal of

Machine Learning Research, 11:2261–2286.

Zhao, S. D., Cai, T. T., and Li, H. (2014). Direct estimation of differential networks. Biometrika, 101(2):253-268.

Zou, H. (2019). Classification with high dimensional features. Wiley Interdisciplinary Reviews: Computational Statistics, 11(1):e1453.

Zhao Ren

Department of Statistics, University of Pittsburgh, Pittsburgh, PA 15260, USA

E-mail:zren@pitt.edu

Sungkyu Jung

Department of Statistics, Seoul National University, Gwanak-gu, Seoul 08826, Korea

E-mail: sungkyu@snu.ac.kr

Xingye Qiao

Department of Mathematical Sciences, Binghamton University, State University of New York, Binghamton, NY, 13902 USA

 $\hbox{E-mail: }qiao@math.binghamton.edu$

Covariance-engaged Classification of Sets via Linear Programmin

Zhao Ren, Sungkyu Jung and Xingye Qiao

University of Pittsburgh, Seoul National University, Binghamton University

Supplementary Material

S1. Theoretical Properties under Time Series Structures

We consider the performance of CLIPS classifier when observations within each set are allowed to follow various time series structures, and extend the results obtained in Theorems 3, 4, 5 and 6 in these dependent settings.

We follow the assumption in Section 2 that both the N sets $\{(\mathcal{X}_i, \mathcal{Y}_i)\}_{i=1}^N$ and the new set $(\mathcal{X}^{\dagger}, \mathcal{Y}^{\dagger})$ are generated in the same way as $(\mathcal{X}, \mathcal{Y})$ independently. In this section, the generating process of $(\mathcal{X}, \mathcal{Y})$ is generalized to allow both short-range and long-range dependent time series. Specifically, while we still assume \mathcal{Y} and M are independent with class probabilities π_k (k = 1, 2) and distribution p_M respectively, here we assume that conditioned on M = m and $\mathcal{Y} = y$, observations X_1, X_2, \ldots, X_m in the set \mathcal{X} follow a vector linear process,

$$X_i = \mu_y + \sum_{t=0}^{\infty} A_{yt} \xi_{i-t},$$
 (S1.1)

where A_{yt} are $p \times p$ dimensional coefficient matrices in class $\mathcal{Y} = y$ and $\xi_t = (\xi_{t1}, \dots, \xi_{tp})^T$ with $(\xi_{tj})_{t \in \mathbb{Z}, j=1,\dots,p}$ being i.i.d. standard normal variables. Note that the covariance matrices of individual observation from two classes are $\Sigma_y := \Sigma_{y0} = \sum_{t=0}^{\infty} A_{yt} A_{yt}^T$ for y = 1, 2. In general, the auto-covariance matrices at lag k of all observations within each set, that is

 $Cov(X_i, X_{i+k}) := \sum_{t=0}^{\infty} A_{yt} A_{y(t+k)}^T$ for y = 1, 2. The above vector linear process is flexible since the coefficient matrices A_{yt} can capture both spatial and temporal dependences. One important example is the vector auto-regression (VAR) model. It has been widely used in many fields, including functional Magnetic Resonance Imagine (fMRI) and microarray data (Dinov et al., 2005; Posekany et al., 2011).

To characterize the dependence relationship of the time series, we impose conditions on the coefficient matrices. Set $A_{yt} = (a_{yt,ij})_{1 \leq i,j \leq p}$. Then we assume the Gaussian linear process satisfies the following decay condition on A_{yt} for both classes y = 1, 2, and all $t \geq 0$,

$$\max_{1 \le i \le p} \left(\sum_{j=1}^{p} a_{yt,ij}^{2} \right)^{1/2} \le C_{TS} (1+t)^{-\nu}, \tag{S1.2}$$

where $C_{TS} > 0$ is some constant and $\nu > 1/2$ reflects the decay rate. The requirement $\nu > 1/2$ is needed to guarantee that the covariance matrix $\Sigma_y = \sum_{t=0}^{\infty} A_t A_t^T$ is finite. In particular, in the time series literature, when $\nu > 1$, the corresponding linear process is said to have a short-range dependence (SRD) because rows of the the corresponding auto-covariance matrices Σ_{yk} are absolutely summable, which yields relatively weak dependence among all observations within each set. When $1/2 < \nu < 1$, the corresponding auto-covariance matrices may not be absolutely summable and thus the linear process is said have a long-range dependence (LRD). See, for example Beran (2017); Wu et al. (2010) for more details.

We investigate generalization errors for the CLIPS classifier $\phi(\mathcal{X}^{\dagger})$ in (3.12) under the vector linear process model for both short-rang and long-range dependence. It is worthwhile pointing out that ϕ_B in (2.2) is no longer the Bayes decision rule due to the time series structure. In contrast, the full Bayes decision rule for model (S1.1) requires the knowledge

of all coefficient matrices A_{yt} for $t \in \mathbb{Z}, y = 1, 2$. However, in high-dimensional situations, it is difficult to estimate all coefficient matrices A_{yt} accurately if not impossible at all. With the decay condition (S1.2), it is still reasonable to apply some simplified quadratic classier such as $\phi_B(\mathcal{X}^{\dagger})$ in (2.2) to predict \mathcal{Y}^{\dagger} as if all observations in the test set \mathcal{X}^{\dagger} are independent. Indeed, under the independence case in which $A_{yt} = 0$ for all $t \geq 1$, $\phi_B(\mathcal{X}^{\dagger})$ is the oracle of our CLIPS classifier $\tilde{\phi}(\mathcal{X}^{\dagger})$. With the general time series structure (S1.1), we need to define the oracle of our CLIPS first.

$$\tilde{\phi}(\mathcal{X}^{\dagger}) = 2 - \mathbb{1} \left\{ \frac{\log(\hat{\pi}_1/\hat{\pi}_2)}{m} + \tilde{\beta}_0 + \tilde{\beta}^T \bar{x} + \bar{x}^T \tilde{\nabla} \bar{x}/2 + \operatorname{tr}(\tilde{\nabla} S)/2 > 0 \right\}.$$

Recall that the key estimation in our CLIPS classifier displayed above include quadratic term $\tilde{\nabla}$, linear coefficient $\tilde{\beta}$ and an intercept coefficient $\tilde{\beta}_0$. While the estimations $\tilde{\nabla}$ in (3.8) and $\tilde{\beta}$ in (3.9) are proposed to estimate their counterparts in our CLIPS classifier $\nabla = \Sigma_2^{-1} - \Sigma_1^{-1}$ and $\beta = \beta_1 - \beta_2$ where $\beta_y = \Sigma_y^{-1} \mu_y$ respectively, the constant coefficient estimator $\tilde{\beta}_0$ in (3.10) is obtained via a logistic regression model. Therefore, the oracle $\beta_{0,TS}$ of $\tilde{\beta}_0$ in the current setting is defined as the minimizer of the following population loss function, that is,

$$\beta_{0,TS} = \underset{\theta_0 \in \mathbb{R}}{\operatorname{argmin}} \ \mathbb{E}\ell(\theta_0 \mid \{(\mathcal{X}_i, \mathcal{Y}_i)\}_{i=1}^N, \beta, \nabla), \tag{S1.3}$$

where $\ell(\theta_0 \mid \{(\mathcal{X}_i, \mathcal{Y}_i)\}_{i=1}^N, \beta, \nabla)$ is defined in (3.11). We point out the interpretation of $\ell(\cdot)$ is no longer the negative log-likelihood function and thus $\beta_{0,TS}$ is not always equal to the quantity $\beta_0 = \{-\log(|\Sigma_1|/|\Sigma_2|) - \mu_1^T \Sigma_1^{-1} \mu_1 + \mu_2^T \Sigma_2^{-1} \mu_2\}/2$ defined in (2.2). However, the oracle classifier $\phi_{B,TS}$ of CLIPS defined below is always no worse (i.e., has the same or smaller generalization error) than ϕ_B in (2.2) due to its definition (S1.3). Again, for the independence case, we have $\phi_{B,TS} = \phi_B$.

$$\phi_{B,TS}(\mathcal{X}^{\dagger}) = 2 - \mathbb{1} \left\{ \frac{\log(\pi_1/\pi_2)}{m} + \beta_{0,TS} + \beta^T \bar{x} + \bar{x}^T \nabla \bar{x}/2 + \text{tr}(\nabla S)/2 > 0 \right\}.$$
 (S1.4)

From now on, we denote by $R_{B,TS}$ the oracle risk although the subscript B no longer implies the Bayes decision rule.

We first extend Theorem 3 and establish the statistical properties of the thresholded CLIME difference estimator $\tilde{\nabla}$ defined in (3.8). Again, we assume that the true quadratic parameter $\nabla = \Sigma_2^{-1} - \Sigma_1^{-1} \in \mathcal{FM}_0(s_q)$ has sparsity no more than s_q defined in (4.13).

Theorem 1. Consider the vector linear process defined in (S1.1) that satisfies the decay condition (S1.2). Suppose Conditions 1-3 hold. Moreover, assume $\nabla \in \mathcal{FM}_0(s_q)$, $\|\Sigma_k^{-1}\|_{\ell_1} \leq C_{\ell_1}$ with some constant $C_{\ell_1} > 0$ for k = 1, 2 and $\log p \leq c_0 N$ with some sufficiently small constant $c_0 > 0$. Then for any fixed L > 0, with probability at least $1 - O(p^{-L})$, we have that

$$\|\tilde{\nabla} - \nabla\|_{\infty} \leq 2\lambda'_{1,N},$$

$$\|\tilde{\nabla} - \nabla\|_{F} \leq 2\sqrt{s_{q}}\lambda'_{1,N},$$

$$\|\tilde{\nabla} - \nabla\|_{1} \leq 2s_{q}\lambda'_{1,N},$$

as long as $\lambda'_{1,N} \ge 8C_{\ell 1}\lambda_{1,N}$ in (3.8) and

$$\lambda_{1,N} \ge \begin{cases} CC_{\ell 1} \sqrt{\frac{\log p}{N m_0}} & \text{if } \nu > 3/4\\ CC_{\ell 1} \sqrt{\frac{\log p}{N m_0^{4\nu - 2}}} & \text{if } 1/2 < \nu < 3/4 \end{cases},$$

where C depends on L, C_e, C_π, C_{TS} and c_m . Moreover, we have $\operatorname{pr}(\operatorname{supp}(\tilde{\nabla}) \subset \operatorname{supp}(\nabla)) = 1 - O(p^{-L})$.

Remark 1. The choice of tuning parameter $\lambda_{1,N}$ and the rates of convergence on the boundary case $\nu = 3/4$ can also be dealt. In particular, we require $\lambda_{1,N} \geq CC_{\ell 1} \sqrt{\frac{\log p \log m_0}{Nm_0}}$ if $\nu = 3/4$. See the proof of Theorem 1 for further details.

The results in Theorem 1 critically depend on the estimation accuracy of the sample covariance matrix under the supnorm in various time series dependence structures within each set. Such technical results are detailed in Lemma 6 in Appendix, where the corresponding analysis requires an application of Hanson-Wright inequality. In particular, if $\nu > 3/4$, then the rates of convergence for estimating ∇ are the same as those under the independence assumption. If n < 3/4, that is, the vector linear process has a long-range dependence, then the rates can be affected and reduced correspondingly.

We turn to the statistical properties of the linear coefficient estimator $\tilde{\beta}$ defined in (3.9) under time series structure. The following theorem is an extension of Theorem 4, in which we assume that $\beta = \beta_1 - \beta_2$ belongs to the s_l -sparse ball defined in (4.14).

Theorem 2. Consider the vector linear process defined in (S1.1) that satisfies the decay condition (S1.2). Suppose Conditions 1-3 hold. Moreover, assume that $\beta \in \mathcal{F}_0(s_l)$, $\log p \leq c_0 N$, $\|\beta_k\|_1 \leq C_\beta$ and $\|\mu_k\| \leq C_\mu$ with some constants $C_\beta, C_\mu > 0$ for k = 1, 2 and some sufficiently small constant $c_0 > 0$. Then for any fixed L > 0, with probability at least $1 - O(p^{-L})$, we have that

$$\|\tilde{\beta} - \beta\|_1 \le C'' C_{\ell 1} s_l \lambda_{2,N},$$

$$\|\tilde{\beta} - \beta\| \le C'' C_{\ell 1} \sqrt{s_l} \lambda_{2,N},$$

as long as the tuning parameter $\lambda_{2,N}$ in (3.9) satisfies

$$\lambda_{2,N} \ge \begin{cases} C' \sqrt{\frac{\log p}{Nm_0}} & \text{if } \nu > 1\\ C' \sqrt{\frac{\log p}{Nm_0^{2\nu - 1}}} & \text{if } 1/2 < \nu < 1 \end{cases},$$

where $\max\{\|\Sigma_1^{-1}\|_{\ell_1}, \|\Sigma_2^{-1}\|_{\ell_1}\} \leq C_{\ell 1}$ and C'', C' depend on $L, C_e, c_m, C_\pi, C_\beta, C_{TS}$ and C_μ .

Remark 2. The choice of tuning parameter $\lambda_{2,N}$ and the rates of convergence on the boundary case $\nu = 1$ can also be dealt. In particular, we require $\lambda_{2,N} \geq C' \sqrt{\frac{\log p \log^2 m_0}{Nm_0}}$ if $\nu = 1$. See the proof of Theorem 2 for further details.

S1. THEORETICAL PROPERTIES UNDER TIME SERIES STRUCTURES

At a hight level, the estimation accuracy of linear coefficients are determined by both estimation accuracy of the sample mean and that of the sample covariance matrix under the supnorm. While under the short-range dependence structure both rates of convergence are equal to $\sqrt{(\log p/(Nm_0))}$, the rate of convergence of sample mean dominates that of sample covariance matrix when there is a long-range dependence among multiple observations within each set.

Next, we derive the rate of convergence for estimating the oracle constant coefficient $\beta_{0,TS}$ defined in (S1.3) under the general time series structure. The accuracy of our estimator $\tilde{\beta}_0$ critically depends on the accuracy for estimating β and ∇ . Theorem 3 extends Theorem 5 from the independent case to the general time series structure. We need one mild condition, the population strong convexity of the loss function $\ell(\beta_{0,TS} \mid \{(\mathcal{X}_i, \mathcal{Y}_i)\}_{i=1}^N, \beta, \nabla)$ at the oracle point $\beta_{0,TS}$.

Condition 1. Set \bar{X} and S as the sample mean and variance of the set of observations $(\mathcal{X}, \mathcal{Y})$ with set size M. Define $Z_i = \log(\pi_1/\pi_2)/M + \bar{X}^T\beta + \bar{X}^T\nabla\bar{X}/2 + \operatorname{tr}(\nabla S)/2$. The expectation of the variable $\frac{\exp(M(\beta_0+Z))}{(1+\exp(M(\beta_0+Z)))^2}$ is bounded below by $C_{\log} > 0$, where C_{\log} is some universal constant.

Remark 3. Strong convexity Condition 1 coincides with Condition 4 for the independent case. Indeed, for the independent case we have $\operatorname{Var}(\mathcal{Y} \mid \mathcal{X}) = \frac{\exp(M(\beta_0 + Z))}{(1 + \exp(M(\beta_0 + Z)))^2}$.

Theorem 3. Consider the vector linear process defined in (S1.1) that satisfies the decay condition (S1.2). Suppose Conditions 1-4 and 1 hold, $\log p \leq c_0 N$ with some sufficiently small constant $c_0 > 0$ and $\|\mu_k\| \leq C_\mu$ with some constant $C_\mu > 0$ for k = 1, 2. Besides, we have some initial estimators $\tilde{\beta}$, $\tilde{\nabla}$, $\hat{\pi}_1$ and $\hat{\pi}_2$ such that $m_0(\|\tilde{\beta} - \beta\|_1)(1 + U_\beta) + m_0(\|\tilde{\nabla} - \beta\|_2)$

 $\nabla \|_1$) $(1 + U_{\nabla}) + \max_{k=1,2} |\pi_k - \hat{\pi}_k| \le C_p$ for some sufficiently small constant $C_p > 0$ with probability at least $1 - O(p^{-L})$. Then, with probability at least $1 - O(p^{-L})$, we have

$$\left| \tilde{\beta}_0 - \beta_0 \right| \leq C_{\delta} \left((\|\tilde{\beta} - \beta\|_1)(1 + U_{\beta}) + (\|\tilde{\nabla} - \nabla\|_1)(1 + U_{\nabla}) + \max_{k=1,2} |\pi_k - \hat{\pi}_k| / m_0 + \sqrt{\frac{\log p}{Nm_0^2}} \right),$$

where U_{β} satisfies

$$U_{\beta} = \begin{cases} \sqrt{\frac{\log p}{m_0}} & \text{if } \nu > 1\\ \sqrt{\frac{\log p}{m_0^{2\nu - 1}}} & \text{if } 1/2 < \nu < 1 \end{cases},$$

 U_{∇} satisfies

$$U_{\nabla} = \begin{cases} \frac{\log p}{m_0} & \text{if } \nu > 1\\ \frac{\log p}{m_0^{2\nu - 1}} & \text{if } 1/2 < \nu < 1 \end{cases},$$

and constant C_{δ} depends on $L, C_e, C_{\pi}, C_{\log}, C_{\mu}, C_{TS}, C_m, c_m$

Remark 4. The rates of convergence on the boundary case $\nu = 1$ can also be dealt. In particular, we require $U_{\beta} = \sqrt{\frac{\log p \log^2 m_0}{m_0}}$ and $U_{\nabla} = \frac{\log p \log^2 m_0}{m_0}$ if $\nu = 1$. See the proof of Theorem 3 for further details.

We point out that the rate of convergence for estimating $\beta_{0,TS}$ depends on the estimation accuracy of the linear coefficient through a term $\|\tilde{\beta} - \beta\|_1$ in Theorem 3 while it relies on a potentially smaller term $\|\tilde{\beta} - \beta\|_2$ in Theorem 5 under independent assumption in Section 4. This is due to a technical reason and the result cannot be improved (i.e., replacing $\|\tilde{\beta} - \beta\|_1$ by $\|\tilde{\beta} - \beta\|_2$) if we only assume the decay condition (S1.2).

Theorems 1, 2 and 3 extend Theorems 3, 4 and 5 respectively, and demonstrate the estimation accuracy for the quadratic, linear and constant coefficients in our CLIPS classifier (3.12) under the general time series structure. Finally, we establish an oracle inequality for its generalization error via providing a rate of convergence of the excess risk. Recall the

generalization error of CLIPS classifier is $\tilde{R} = \pi_1 \tilde{R}_1 + \pi_2 \tilde{R}_2$, where $\tilde{R}_k = \operatorname{pr}(\tilde{\phi}(\mathcal{X}^{\dagger}) \neq k \mid \mathcal{Y}^{\dagger} = k)$. Again pr is the conditional probability given the training data $\{(\mathcal{X}_i, \mathcal{Y}_i)\}_{i=1}^N$ which $\tilde{\phi}(\mathcal{X}^{\dagger})$ depends on. In addition, we define the generalization error of the oracle classifier $\phi_{B,TS}$ as $R_{B,TS} = \pi_1 R_{1,TS} + \pi_2 R_{2,TS}$, where $R_{k,TS} = \operatorname{pr}(\phi_{B,TS}(\mathcal{X}^{\dagger}) \neq k \mid \mathcal{Y}^{\dagger} = k)$.

We need to introduce some notation $d_{N,TS}$ related to the oracle classifier in (S1.4), which is similar to d_N defined in Section 4 for independence case. Recall the oracle classifier $\phi_{B,TS}(\mathcal{X}^{\dagger})$ solely depends on the sign of the function $g_{TS}(\mathcal{X}^{\dagger}) = \frac{1}{m} \log(\pi_1/\pi_2) + \beta_{0,TS} +$ $\beta^T \bar{x} + \bar{x}^T \nabla \bar{x}/2 + \text{tr}(\nabla S)/2$. We define by $F_{k,m,TS}$ the conditional cumulative distribution function of the oracle statistic $g_{TS}(\mathcal{X}^{\dagger})$ given that $M^{\dagger} = m$ and $\mathcal{Y}^{\dagger} = k$, and define by $d_{N,TS}$ the upper bound of their first derivatives for all possible m near 0,

$$d_{N,TS} = \max_{m \in [c_m m_0, C_m m_0], \ k=1,2} \left\{ \sup_{t \in [-\delta_0, \delta_0]} \left| F'_{k,m,TS}(t) \right| \right\},\,$$

where δ_0 is any sufficiently small constant. The value of $d_{N,TS}$ is determined by the vector linear process (S1.1) and performance of the oracle classifier. We define the counterparts of Ξ_N and its statistical order κ_N defined in Section 4 under the general time series structure below, which critically determine the excess risk. Indeed, one can show that Theorems 1, 2 and 3 imply that with probability at least $1 - O(p^{-L})$,

 $\Xi_{N,TS} := (1 + U_{\beta}) \|\tilde{\beta} - \beta\|_1 + (1 + U_{\nabla}) \|\tilde{\nabla} - \nabla\|_1 + \max_{k=1,2} \frac{|\hat{\pi}_k - \pi_k|}{m_0} + |\tilde{\beta}_0 - \beta_{0,TS}| = O(\kappa_{N,TS}),$ where $\kappa_{N,TS} := (1 + U_{\nabla}) s_q \lambda'_{1,N} + (1 + U_{\beta}) C_{\ell 1} s_l \lambda_{2,N} + \sqrt{(\log p)/(N m_0^2)},$ and the key quantities $U_{\beta}, U_{\nabla}, \lambda'_{1,N}$ and $\lambda_{2,N}$ are specified in the statement of Theorems 1, 2 and 3 for various value of μ . The quantity $\kappa_{N,TS} d_{N,TS}$ is the leading rate of convergence in the oracle inequality. We need one more condition to guarantee the assumptions of Theorem 3 are satisfied with high probability, which is similar to Condition 5 for independence case.

Condition 2. Suppose $m_0 \kappa_{N,TS} \leq c_0$ and $\kappa_{N,TS} d_{N,TS} \leq c_0$ with some sufficiently small constant $c_0 > 0$.

Theorem 4 below reveals the oracle property of CLIPS classifier under the general time series structure.

Theorem 4. Suppose that the assumptions of Theorems 1 and 2 hold and that Conditions 1–2 also hold. Then with probability at least $1 - O(p^{-L})$, we have the oracle inequality

$$\tilde{R} \leq R_{B,TS} + C_q(\kappa_{N,TS}d_{N,TS} + p^{-L}),$$

where constant C_g depends on $L, C_e, C_\pi, C_{\log}, C_\beta, C_m, c_m, C_{TS}$ and C_μ only.

S2. Proofs of Main Results

Proof of Theorem 1

Proof. We only prove that $R_{B1} \to 0$ and the proof of $R_{B2} \to 0$ is similar. In addition note that

$$R_{Bk} = \operatorname{pr}(\phi_B(\mathcal{X}^{\dagger}) \neq k \mid \mathcal{Y}^{\dagger} = k)$$

$$= \sum_{m=c_m m_0}^{C_m m_0} \operatorname{pr}(\phi_B(\mathcal{X}^{\dagger}) \neq k \mid \mathcal{Y}^{\dagger} = k, M^{\dagger} = m) \cdot p_M(m)$$

$$\vdots = \sum_{m=c_m m_0}^{C_m m_0} R_{Bk,m} \cdot p_M(m),$$

where the last equality is due to independence of \mathcal{Y}^{\dagger} and M^{\dagger} , and Condition 2. Hence it is sufficient for us to focus on any fixed $m \in [c_m m_0, C_m m_0]$.

Given that the set is from Class 1, we have $X_i^{\dagger} \sim N(\mu_1, \Sigma_1), i = 1, ..., m$. The Bayes decision rule classifies the set to Class 2, i.e., $\phi_B(\mathcal{X}^{\dagger}) = 2$ in (2.2) if $g(X_1^{\dagger}, ..., X_m^{\dagger}) < 0$,

which is equivalent to

$$\sum_{i=1}^{m} \left(X_i^{\dagger} - \mu_1 \right)^T \nabla \left(X_i^{\dagger} - \mu_1 \right) - 2m\delta^T \Sigma_2^{-1} (\bar{X} - \mu_1) + m\delta^T \Sigma_2^{-1} \delta - m \log \left(\frac{|\Sigma_1|}{|\Sigma_2|} \right) + 2 \log \left(\frac{\pi_1}{\pi_2} \right) < 0, \tag{S2.5}$$

where $\bar{X} = \sum_{i=1}^{m} X_i^{\dagger}/m$ is the sample mean.

Define $V = \Sigma_1^{1/2} \Sigma_2^{-1} \Sigma_1^{1/2} - I$ where I is the identity matrix. We set $Z_i = \Sigma_1^{-1/2} (X_i^{\dagger} - \mu_1) \sim N(0, I)$, $A_{m,p} = \sum_{i=1}^m Z_i^T V Z_i - 2m \delta^T \Sigma_2^{-1} \Sigma_1^{1/2} \bar{Z}$ with $\bar{Z} = \sum_{i=1}^m Z_i / m$. Then the Bayes risk $R_{B1,m}$ can be written as, following from (S2.5),

$$R_{B1,m} = \operatorname{pr}\left(A_{m,p} - \mathbb{E}A_{m,p} < -\alpha\right),$$

where $\alpha = m \operatorname{tr}(V) + m \delta^T \Sigma_2^{-1} \delta - m \log\{|\Sigma_1|/|\Sigma_2|\} + 2 \log(\pi_1/\pi_2)$ since $\mathbb{E}A_{m,p} = m \operatorname{tr}(V)$. The strategy to bound $R_{B1,m}$ is to show that $|A_{m,p} - \mathbb{E}A_{m,p}|$ concentrates on $\sqrt{m}D_p$ but $\alpha > 0$ diverges at a faster rate of mD_p^2 .

We first give an upper bound of the magnitude of $A_{m,p} - \mathbb{E} A_{m,p}$. Write the eigendecomposition of V as $U\Lambda U^T$ and the diagonal matrix $\Lambda = \operatorname{diag}(\lambda_j)$ with $\lambda_1 \geq \lambda_2 \geq \ldots \geq \lambda_p$. Moreover, set $\tilde{Z}_i = U^T Z_i \sim N(0,I)$ with $\tilde{Z}_{i,j}$ its jth entry. Note that

$$A_{m,p} - \mathbb{E}A_{m,p} = \sum_{i=1}^{m} \sum_{j=1}^{p} \lambda_j (\tilde{Z}_{i,j}^2 - 1) - 2m\delta^T \Sigma_2^{-1} \Sigma_1^{1/2} \bar{Z}.$$

The tail probability of normal distribution implies

$$\operatorname{pr}(|2m\delta^{T}\Sigma_{2}^{-1}\Sigma_{1}^{1/2}\bar{Z}| > t) \leq 2 \exp\left\{-\frac{1}{2} \left(\frac{t}{2\sqrt{m}\|\delta^{T}\Sigma_{2}^{-1}\Sigma_{1}^{1/2}\|}\right)^{2}\right\} \leq 2 \exp\left(-\frac{C_{e}^{-3}t^{2}}{8m\|\delta\|^{2}}\right), \tag{S2.6}$$

where the last inequality is due to Condition 1. Since $\tilde{Z}_{i,j}^2 - 1$ is sub-exponential, Bernstein's inequality (e.g. Vershynin, 2012, Proposition 5.16) implies that there exists some universal

constant $c_1 > 0$ such that

$$\operatorname{pr}(|\sum_{i=1}^{m} \sum_{j=1}^{p} \lambda_{j}(\tilde{Z}_{i,j}^{2} - 1)| > t) \le 2 \exp\left(-c_{1} \min\left(\frac{t^{2}}{m \|\Lambda\|_{F}^{2}}, \frac{t}{\max\{|\lambda_{1}|, |\lambda_{p}|\}}\right)\right).$$
 (S2.7)

Now we focus on the lower bound of α . First of all, notice that $m\delta^T \Sigma_2^{-1} \delta \geq mC_e^{-1} ||\delta||^2$ by Condition 1. Moreover, there exists some constant $c_2 > 0$ depending on C_e only such that

$$m \operatorname{tr}(V) - m \log\{|\Sigma_1| / |\Sigma_2|\} = m \left(\operatorname{tr}(V) - \log|I + V|\right)$$

$$= m \sum_{j=1}^{p} (\lambda_j - \log(1 + \lambda_j)) \ge c_2 m \|\Lambda\|_F^2 \qquad (S2.8)$$

where the last inequality follows from that $\lambda_j + 1 \in [C_e^{-2}, C_e^2]$ according to Condition 1. Note that $\|\Lambda\|_F = \|V\|_F = \|\Sigma_1^{1/2} \nabla \Sigma_1^{1/2}\|_F$ and $C_e^{-1} \leq \|V\|_F / \|\nabla\|_F \leq C_e$ according to Condition 1. Therefore by combining the above two results we conclude $\alpha \geq c_3 m D_p^2 + 2 \log(\pi_1/\pi_2)$ with $c_3 = \min(c_2 C_e^{-2}, C_e^{-1}) > 0$.

Note that by Conditions 1 and 3, λ_1 in equation (S2.7) and $2\log(\pi_1/\pi_2)$ in the expression of α are bounded. When mD_p^2 is large enough, we can pick $t = cmD_p^2$ for small enough c > 0 in equations (S2.6) and (S2.7) such that $A_{m,p} - \mathbb{E}A_{m,p} > -\alpha$ with probability at least $1 - 4\exp(-c'mD_p^2)$. Therefore we complete our proof by seeing that for each fixed m, $R_{B1,m} \leq 4\exp(-c'mD_p^2)$ for some small constant c' > 0, together with the fact $m \in [c_m m_0, C_m m_0]$ from Condition 2.

Proof of Proposition 1

Proof. Note that instead of m observations with i.i.d. $N(\mu_k, \Sigma_k)$ from either class k = 1, 2, in the current case, we only have one representative $\bar{x} \sim N(\mu_k, \Sigma_k/m)$ with k = 1 or 2. Therefore, the proof of upper bound, i.e., $R_{\bar{x}} \leq 4 \exp\left(-c'(\|\nabla\|_F^2 + m_0\|\delta\|^2)\right)$ for some small constant c' > 0, simply follows from the proof of Theorem 1 by replacing m_0 and Σ_k by 1

and Σ_k/m_0 respectively.

To show the rate on the exponent cannot be further improved in general, we need a little more efforts. Following the proof procedures for Theorem 1, it is sufficient to show the same lower bound on each $R_{\bar{x}k,m} := \operatorname{pr}(\phi_{B,\bar{x}}(\mathcal{X}^{\dagger}) \neq k \mid \mathcal{Y}^{\dagger} = k, M^{\dagger} = m)$ where $m \in [c_m m_0, C_m m_0]$. Given that the set is from Class 1, we have $\bar{X}^{\dagger} \sim N(\mu_1, \Sigma_1/m)$. $\phi_{B,\bar{x}}$ classifies the set to Class 2 if $g_{QDA}(\bar{X}^{\dagger}) < 0$, which is equivalent to

$$m\left(\bar{X}^{\dagger} - \mu_1\right)^T \nabla\left(\bar{X}^{\dagger} - \mu_1\right) - 2m\delta^T \Sigma_2^{-1} (\bar{X}^{\dagger} - \mu_1) + m\delta^T \Sigma_2^{-1} \delta - \log\left(\frac{|\Sigma_1|}{|\Sigma_2|}\right) + 2\log\left(\frac{\pi_1}{\pi_2}\right) < 0.$$

Define $V = \Sigma_1^{1/2} \Sigma_2^{-1} \Sigma_1^{1/2} - I$ where I is the identity matrix. Write the eigen-decomposition of V as $U\Lambda U^T$ and the diagonal matrix $\Lambda = \operatorname{diag}(\lambda_j)$ with $\lambda_1 \geq \lambda_2 \geq \ldots \geq \lambda_p$. Moreover, set $Z = \sqrt{m} U^T \Sigma_1^{-1/2} (\bar{X}^\dagger - \mu_1) \sim N(0, I)$ with Z_j its jth entry, and $A_{m,p} = \sum_{j=1}^p \lambda_j Z_j^2 - 2\sqrt{m} \delta^T \Sigma_2^{-1} \Sigma_1^{1/2} UZ$. Then the risk $R_{\bar{x}1,m}$ can be written as $R_{\bar{x}1,m} = \operatorname{pr}(A_{m,p} - \mathbb{E} A_{m,p} < -\alpha)$, where $\alpha = \sum_{j=1}^p \lambda_j + m \delta^T \Sigma_2^{-1} \delta - \log\{|\Sigma_1|/|\Sigma_2|\} + 2\log(\pi_1/\pi_2)$ since $\mathbb{E} A_{m,p} = \sum_{j=1}^p \lambda_j$. We first upper bound the value of α . Notice that $mC_e^{-1} \|\delta\|^2 \leq m \delta^T \Sigma_2^{-1} \delta \leq m C_e \|\delta\|^2$ by Condition 1. Moreover, a similar argument to (S2.8) also provides an upper bound, i.e., for two small constants $c_2 < c_2' < 1$, we have $c_2 \|\Lambda\|_F^2 \leq \sum_{j=1}^p \lambda_j - \log\{|\Sigma_1|/|\Sigma_2|\} \leq c_2' \|\Lambda\|_F^2$. By Condition 3, $2\log(\pi_1/\pi_2)$ in the expression of α is bounded. Therefore, under our assumption on sufficiently large $\|\nabla\|_F^2 + m_0 \|\delta\|^2$, we have that $0 < \alpha < c(\|\nabla\|_F^2 + m_0 \|\delta\|^2)$ with some small c > 0.

We show the rate on exponent cannot be further improved by showing a lower bound for some special cases of $\mu_1, \mu_2, \Sigma_1, \Sigma_2$. Assume the support of vector $(\lambda_1, ..., \lambda_p)^T$ and the support of vector $\delta^T \Sigma_2^{-1} \Sigma_1^{1/2} U$ are disjoint (e.g., both Σ_k are diagonal matrices with difference on the first p/2 diagonal entries, and only the last p/2 coordinates on mean difference δ are nonzero). For this scenario, the first term $T_1 := \sum_{j=1}^p \lambda_j Z_j^2$ and second term $T_2 := -2\sqrt{m}\delta^T \Sigma_2^{-1} \Sigma_1^{1/2} UZ$ in $A_{m,p}$ are independent. To show that the term T_1 is non-positive with probability away from zero, we apply Proposition 2.4 in Johnstone (2001) to obtain that $\operatorname{pr}(T_1 < 0) > \gamma > 0$ with some absolute constant $\gamma > 0$ by noting that the first term is a weighted Chi-square variable. By tail probability of normal distribution and the upper bound of α , we further obtain that $\operatorname{pr}(T_2 < -\alpha) > \exp(c(\|\nabla\|_F^2 + m_0\|\delta\|^2))$ with some small c > 0. In the end, by independence, we obtain that $R_{\bar{x}1,m} = \operatorname{pr}(A_{m,p} - \mathbb{E}A_{m,p} < -\alpha) > \exp(c(\|\nabla\|_F^2 + m_0\|\delta\|^2))\gamma > \exp(c''(\|\nabla\|_F^2 + m_0\|\delta\|^2))$ with some small c'' > 0, which completes our proof.

Proof of Theorem 2

Proof. We only prove that $\hat{R}_1 \to 0$ with high probability and $\hat{R}_2 \to 0$ can be shown by symmetry. The strategy of the proof is similar to that for Theorem 1. We further focus on each fixed $m \in [c_m m_0, C_m m_0]$ since

$$\hat{R}_{k} = \sum_{m=c_{m}m_{0}}^{C_{m}m_{0}} \operatorname{pr}(\hat{\phi}(\mathcal{X}^{\dagger}) \neq k \mid \mathcal{Y}^{\dagger} = k, M^{\dagger} = m) \cdot p_{M}(m)$$

$$\vdots = \sum_{m=c_{m}m_{0}}^{C_{m}m_{0}} \hat{R}_{k,m} \cdot p_{M}(m). \tag{S2.9}$$

The quadratic set classifier classifies the set to 2, that is, $\hat{\phi}(\mathcal{X}^{\dagger}) = 2$ in (3.6) if

$$\sum_{i=1}^{m} \left(X_i^{\dagger} - \hat{\mu}_1 \right)^T \hat{\nabla} \left(X_i^{\dagger} - \hat{\mu}_1 \right) - 2m \hat{\delta}^T \hat{\Sigma}_2^{-1} (\bar{X} - \hat{\mu}_1) + m \hat{\delta}^T \hat{\Sigma}_2^{-1} \hat{\delta} - m \log \left(\frac{\left| \hat{\Sigma}_1 \right|}{\left| \hat{\Sigma}_2 \right|} \right) + 2 \log \left(\frac{\hat{\pi}_1}{\hat{\pi}_2} \right) < 0,$$

where $\hat{\delta} = \hat{\mu}_2 - \hat{\mu}_1$ and $\bar{X} = \sum_{i=1}^m X_i^{\dagger}/m$. Define

$$\hat{A}_{m,p} = \sum_{i=1}^{m} \left(X_i^{\dagger} - \hat{\mu}_1 \right)^T \hat{\nabla} \left(X_i^{\dagger} - \hat{\mu}_1 \right) - 2m \hat{\delta}^T \hat{\Sigma}_2^{-1} (\bar{X} - \hat{\mu}_1) := \hat{A}_{1,m,p} + \hat{A}_{2,m,p}.$$

Then the generalization error $\hat{R}_{1,m}$, which is a random variable as a function of $\{(\mathcal{X}_i, \mathcal{Y}_i)\}_{i=1}^N$, can be written as

$$\hat{R}_1 = \hat{R}_1((\mathcal{X}, \mathcal{Y})) = \operatorname{pr}\left(\hat{A}_{m,p} - \mathbb{E}\hat{A}_{m,p} < -\hat{\alpha}\right), \tag{S2.10}$$

where pr and \mathbb{E} are understood as the conditional expectation given $\{(\mathcal{X}_i, \mathcal{Y}_i)\}_{i=1}^N$ and

$$\hat{\alpha} = \mathbb{E}(\hat{A}_{1,m,p} + \hat{A}_{2,m,p}) + m\hat{\delta}^T \hat{\Sigma}_2^{-1} \hat{\delta} - m \log\left(\left|\hat{\Sigma}_1\right| / \left|\hat{\Sigma}_2\right|\right) + 2 \log\left(\frac{\hat{\pi}_1}{\hat{\pi}_2}\right).$$

The following lemma facilitates our analysis.

Lemma 1. For any fixed L > 0, under the assumptions $p \le c_0 N m_0$ and $\log p \le c_0 N$ with sufficiently small $c_0 > 0$, we have that (i) $C'^{-1} \le \lambda_{\min}(\hat{\Sigma}_k) \le \lambda_{\max}(\hat{\Sigma}_k) \le C'$; (ii) $\|\mu_k - \hat{\mu}_k\| \le C' \sqrt{\frac{p}{Nm_0}}$; (iii) $\|\Sigma_k - \hat{\Sigma}_k\|_F \le C' \sqrt{\frac{p^2}{Nm_0}}$ and (iv) $|\pi_k - \hat{\pi}_k| \le C' \sqrt{\frac{\log p}{N}}$, k = 1, 2 with probability at least $1 - O(p^{-L})$, where positive constant C' depend on C_e , c_m , L and C_π only.

From now on, we condition on the event \mathcal{E} in which results (i)-(iv) of Lemma 1 hold for training data $\{(\mathcal{X}_i, \mathcal{Y}_i)\}_{i=1}^N$. All positive constants used hereafter only depend on C_e and c_0 . Clearly, since $p^2/(Nm_0D_p^2)$ is sufficiently small, Lemma 1 (ii) and (iii) imply that

$$\hat{D}_p = \left(\|\hat{\nabla}\|_F^2 + \|\hat{\delta}\|^2 \right)^{1/2} \simeq D_p. \tag{S2.11}$$

We show the concentration radius of $\hat{A}_{m,p} - \mathbb{E}\hat{A}_{m,p}$ is much smaller than $\hat{\alpha}$ under our assumptions.

First of all, we analyze the left side $\hat{A}_{m,p} - \mathbb{E}\hat{A}_{m,p} = \Sigma_{k=1}^2(\hat{A}_{k,m,p} - \mathbb{E}\hat{A}_{k,m,p})$. Note that $\hat{A}_{2,m,p} - \mathbb{E}\hat{A}_{2,m,p} = -2\sum_{i=1}^m \hat{\delta}^T\hat{\Sigma}_2^{-1}\Sigma_1^{1/2}Z_i$, where $Z_i = \Sigma_1^{-1/2}(X_i^{\dagger} - \mu_1) \stackrel{\text{i.i.d}}{\sim} N(0,I)$. Note Lemma 1 implies the spectral norm $\left\|\hat{\Sigma}_2^{-1}\Sigma_1^{1/2}\right\|_{\ell_2} \leq C'C_e^{1/2}$. The tail probability of normal distribution implies (similarly as in equation (S2.6)) there exists some constant $C_1 > 0$ such

that,

$$\operatorname{pr}(|\hat{A}_{2,m,p} - \mathbb{E}\hat{A}_{2,m,p}| > t) \le 2 \exp\left(-\frac{C_1 t^2}{m\|\hat{\delta}\|^2}\right).$$
 (S2.12)

Besides, $\hat{A}_{1,m,p} - \mathbb{E}\hat{A}_{1,m,p} = W_1 + W_2$, where

$$W_{1} : = \operatorname{tr}[\hat{\nabla}(\sum_{i=1}^{m} (X_{i}^{\dagger} - \mu_{1}) (X_{i}^{\dagger} - \mu_{1})^{T})] - \operatorname{tr}[\hat{\nabla} m \Sigma_{1}],$$

$$W_{2} := 2 (\mu_{1} - \hat{\mu}_{1})^{T} \hat{\nabla} \Sigma_{1}^{1/2} \sum_{i=1}^{m} Z_{i}.$$

Set $\hat{V} = \Sigma_1^{1/2} \hat{\nabla} \Sigma_1^{1/2}$ and its eigen-values $\{\hat{\lambda}_j\}_{j=1}^p$. By a similar argument using Bernstein's inequality like (S2.7), we have that there exists some constant $c_1 > 0$ such that

$$\operatorname{pr}(|W_1| > t) \le 2 \exp\left(-c_1 \min\left(\frac{t^2}{m\|\hat{V}\|_F^2}, \frac{t}{\max\{|\hat{\lambda}_1|, |\hat{\lambda}_p|\}}\right)\right).$$
 (S2.13)

To control W_2 , we apply again the tail probability of normal distribution to obtain that for some constants C_2 , $C_3 > 0$,

$$\operatorname{pr}(|W_2| > t) \le 2 \exp\left(-\frac{C_2 t^2}{m\|\hat{\nabla}\|_{\ell_2}^2 \cdot \|\mu_1 - \hat{\mu}_1\|^2}\right) \le 2 \exp\left(-\frac{C_3 t^2}{m\|\hat{\nabla}\|_F^2}\right), \tag{S2.14}$$

since $\|\mu_1 - \hat{\mu}_1\| \leq C' \sqrt{\frac{p}{Nm_0}} \leq C' c_0^{1/2}$ by Lemma 1. Therefore equations (S2.12)-(S2.14), together with (S2.11), imply that for some $C_4 > 0$,

$$\operatorname{pr}(|\hat{A}_{m,p} - \mathbb{E}\hat{A}_{m,p}| > t) \le 6 \exp\left(-\frac{C_4 t^2}{m D_p^2}\right).$$
 (S2.15)

Now we lower bound the right side $\hat{\alpha}$. This term can be decomposed into six terms.

$$\hat{\alpha} = m\hat{\delta}^T \hat{\Sigma}_2^{-1} \hat{\delta} + \left[m \operatorname{tr}(\hat{\nabla} \hat{\Sigma}_1) - m \log \left(\left| \hat{\Sigma}_1 \right| / \left| \hat{\Sigma}_2 \right| \right) \right] + 2 \log \left(\frac{\hat{\pi}_1}{\hat{\pi}_2} \right) + m \operatorname{tr}(\hat{\nabla}(\Sigma_1 - \hat{\Sigma}_1)) - 2m\hat{\delta}^T \hat{\Sigma}_2^{-1} \left(\mu_1 - \hat{\mu}_1 \right) + m \left(\mu_1 - \hat{\mu}_1 \right) \hat{\nabla} \left(\mu_1 - \hat{\mu}_1 \right)^T.$$

These terms have the following bounds respectively with some constant $C_5, C_6, C_7, C_8, C_9 >$

0,

$$m\hat{\delta}^T \hat{\Sigma}_2^{-1} \hat{\delta} \geq C_5 m \|\hat{\delta}\|^2, \tag{S2.16}$$

$$m \operatorname{tr}(\hat{\nabla} \hat{\Sigma}_1) - m \log \left(\left| \hat{\Sigma}_1 \right| / \left| \hat{\Sigma}_2 \right| \right) \ge C_5 m \|\hat{\nabla}\|_F^2,$$
 (S2.17)

$$\left| m \text{tr}(\hat{\nabla}(\Sigma_1 - \hat{\Sigma}_1)) \right| \leq C_6 m \|\hat{\nabla}\|_F \|\Sigma_1 - \hat{\Sigma}_1\|_F \leq C_7 m \|\hat{\nabla}\|_F (p^2 / N m_0) S^2 (18)$$

$$\left| 2m\hat{\delta}^T \hat{\Sigma}_2^{-1} (\mu_1 - \hat{\mu}_1) \right| \leq C_6 m \|\hat{\delta}\| \|\mu_1 - \hat{\mu}_1\| \leq C_7 m \|\hat{\delta}\| (p/Nm_0)^{1/2}, \quad (S2.19)$$

$$|2\log(\hat{\pi}_1/\hat{\pi}_2)| \le C_6,$$
 (S2.20)

$$\left| m \left(\mu_1 - \hat{\mu}_1 \right) \hat{\nabla} \left(\mu_1 - \hat{\mu}_1 \right)^T \right| \leq C_8 m \|\hat{\nabla}\|_{\ell_2} \|\mu_1 - \hat{\mu}_1\|^2 \leq C_9 m \left(p/N m_0 \right). \tag{S2.21}$$

Equations (S2.16) and (S2.17) are due to (i) of Lemma 1. In particular, (S2.17) follows from a similar argument as (S2.8). Equations (S2.18) and (S2.19) follow from (iii) and (ii) of Lemma 1 respectively while equation (S2.20) is due to (iv) of Lemma 1 and Condition 3. Equation (S2.21) follows from (i) and (ii) of Lemma 1. Furthermore, notice that $p^2/(Nm_0D_p^2)$ is sufficiently small and $m_0D_p^2$ is sufficiently large, equations (S2.16)-(S2.21) as well as (S2.11) yield that $\hat{\alpha} \geq C_{10}mD_p^2$ for some small constant $C_{10} > 0$.

Finally, the lower bound of $\hat{\alpha}$ and concentration of $\hat{A}_{m,p}$ — $\mathbb{E}\hat{A}_{m,p}$ in (S2.15) with $t = c'' m D_p^2$ for small enough c'' > 0, together with the assumption $D_p^2 m$ is sufficiently large, imply that the generalization error of the quadratic set classification rule $\hat{R}_{1,m} \leq 2 \exp\left(-c' m D_p^2\right)$ for each $m \in [c_m m_0, C_m m_0]$ on the event \mathcal{E} . Hence we complete our proof by applying Lemma 1 and equation (S2.9), that is, $\hat{R} \leq 4 \exp\left(-c' m_0 D_p^2\right)$ with probability at least $1 - O(p^{-L})$. \square

Proof of Theorem 3

Proof. First we show that Σ_k^{-1} is feasible for the optimization problem (3.7), that is $\|\hat{\Sigma}_k \Sigma_k^{-1} - I\|_{\infty} < \lambda_{1,N}$. It suffices to show that $\|\hat{\Sigma}_k - \Sigma_k\|_{\infty} < C_{\ell 1}^{-1} \lambda_{1,N}$ because $\|\hat{\Sigma}_k \Sigma_k^{-1} - I\|_{\infty} \le$

 $\|\hat{\Sigma}_k - \Sigma_k\|_{\infty} \|\Sigma_k^{-1}\|_{\ell_1} \le \|\hat{\Sigma}_k - \Sigma_k\|_{\infty} C_{\ell_1}$. The following lemma establishes this result, given our choice of $\lambda_{1,N} \ge C C_{\ell_1} \sqrt{(\log p)/(Nm_0)}$ and the assumption $\log p \le c_0 N$ with some sufficiently small $c_0 > 0$.

Lemma 2. Recall the number of set from class k is denoted as $N_k = \sum_{i=1}^N \mathbb{1}\{\mathcal{Y}_i = k\}$. Then given any positive integer N_1 and N_2 , we have that with probability at least $1 - O(p^{-L})$ (i) $\|\hat{\mu}_k - \mu_k\|_{\infty} \leq C' \sqrt{(\log p)/(N_k m_0)}$ and (ii) $\|\hat{\Sigma}_k - \Sigma_k\|_{\infty} \leq C' (\sqrt{(\log p)/(N_k m_0)} + (\log p)/(N_k m_0))$, k = 1, 2, where positive constant C' depends on C_e , c_m and L only. Under the assumption $\log p \leq c_0 N$ with some sufficiently small $c_0 > 0$, we further have that (i) $\|\hat{\mu}_k - \mu_k\|_{\infty} \leq C\sqrt{(\log p)/(N m_0)}$ and (ii) $\|\hat{\Sigma}_k - \Sigma_k\|_{\infty} \leq C\sqrt{(\log p)/(N m_0)}$, k = 1, 2 with probability at least $1 - O(p^{-L})$, where the constant C also depends C_π besides C_e , c_m , L.

From now on, we condition on the event in which both results of the second part in Lemma 2 hold. We next control the supnorm bound $\left\|\Sigma_k^{-1} - \tilde{\Omega}_k\right\|_{\infty}$. Since both Σ_k^{-1} and $\tilde{\Omega}_k$ are feasible for (3.7), we have $\|\hat{\Sigma}_k(\Sigma_k^{-1} - \tilde{\Omega}_k)\|_{\infty} = \|\hat{\Sigma}_k\Sigma_k^{-1} - I - (\hat{\Sigma}_k\tilde{\Omega}_k - I)\|_{\infty} \le 2\lambda_{1,N}$. Moreover,

$$\|\Sigma_{k}(\Sigma_{k}^{-1} - \tilde{\Omega}_{k})\|_{\infty} \leq \|(\hat{\Sigma}_{k} - \Sigma_{k})(\Sigma_{k}^{-1} - \tilde{\Omega}_{k})\|_{\infty} + \|\hat{\Sigma}_{k}(\Sigma_{k}^{-1} - \tilde{\Omega}_{k})\|_{\infty}$$

$$\leq \|\Sigma_{k}^{-1} - \tilde{\Omega}_{k}\|_{\ell_{1}} \|\hat{\Sigma}_{k} - \Sigma_{k}\|_{\infty} + 2\lambda_{1,N}$$

$$\leq (\|\Sigma_{k}^{-1}\|_{\ell_{1}} + \|\tilde{\Omega}_{k}\|_{\ell_{1}}) C_{\ell_{1}}^{-1} \lambda_{1,N} + 2\lambda_{1,N}$$

$$\leq 2C_{\ell_{1}}C_{\ell_{1}}^{-1} \lambda_{1,N} + 2\lambda_{1,N} = 4\lambda_{1,N},$$

where we have used the fact $\tilde{\Omega}_k$ is the solution of CLIME which implies for each $j=1,\ldots,p$, $\|(\tilde{\Omega}_k)_j\|_1 \le \|(\Sigma_k^{-1})_j\|_1$ and hence $\|\tilde{\Omega}_k\|_{\ell_1} \le \|\Sigma_k^{-1}\|_{\ell_1}$, where $(\tilde{\Omega}_k)_j$ and $(\Sigma_k^{-1})_j$ denote the jth column of $\tilde{\Omega}_k$ and Σ_k^{-1} respectively. We conclude with $\|\Sigma_k^{-1} - \tilde{\Omega}_k\|_{\infty} \le \|\Sigma_k^{-1}\|_{\ell_1} \|\Sigma_k(\Sigma_k^{-1} - \tilde{\Omega}_k)\|_{\infty} \le 4M_0\lambda_{1,N}$.

Based on the supnorm bound obtained above, we have

$$\|(\tilde{\Omega}_2 - \tilde{\Omega}_1) - \nabla\|_{\infty} \le \|\Sigma_1^{-1} - \tilde{\Omega}_1\|_{\infty} + \|\Sigma_2^{-1} - \tilde{\Omega}_2\|_{\infty} \le 8C_{\ell 1}\lambda_{1,N}.$$
 (S2.22)

Recall that supp(∇) is the support of the matrix ∇ . The thresholding step (3.8), together with (S2.22), guarantees that $\tilde{\nabla}_{ij} = 0$ for any $(i,j) \notin \text{supp}(\nabla)$, noting that $\lambda'_{1,N} \geq 8C_{\ell 1}\lambda_{1,N}$. Therefore we have shown the subset selection result, that is, $\text{pr}(\text{supp}(\tilde{\nabla}) \subset \text{supp}(\nabla)) = 1 - O(p^{-L})$. Moreover, we have that $\|\tilde{\nabla} - \nabla\|_{\infty} \leq 8C_{\ell 1}\lambda_{1,N} + \lambda'_{1,N} \leq 2\lambda'_{1,N}$. In the end, we complete the proof by noting that the Frobenius norm bound and vector ℓ_1 norm bound are the consequences of supnorm bound and subset selection result, that is, $\text{pr}(\|\tilde{\nabla} - \nabla\|_F \leq 2\lambda'_{1,N}\sqrt{s_q}) = 1 - O(p^{-L})$ and $\text{pr}(\|\tilde{\nabla} - \nabla\|_1 \leq 2\lambda'_{1,N}s_q) = 1 - O(p^{-L})$.

Proof of Theorem 4

Proof. We first show that $(\beta_1, \beta_2) = (\Sigma_1^{-1} \mu_1, \Sigma_2^{-1} \mu_2)$ is feasible in (3.9) with the constant L_1 set as C_{β} . Note since $\|\beta_k\|_1 \leq C_{\beta}$, The pair (β_1, β_2) satisfies the ℓ_1 norm constraint. This fact, together with the following lemma, implies that (β_1, β_2) is feasible with probability at least $1 - O(p^{-L})$ and hence $\|\hat{\beta}\|_1 \leq \|\beta\|_1$.

Lemma 3. Under the assumption $\log p \leq c_0 N$ with some sufficiently small constant $c_0 > 0$, we have that $\operatorname{pr}(\|\hat{\Sigma}_k \beta_k - \hat{\mu}_k\|_{\infty} \geq C \sqrt{\frac{\log p}{Nm_0}}) \leq C' p^{-L}$, k = 1, 2, where C' > 0 is some universal constant and constant C > 0 depends on $C_e, c_m, C_\pi, C_\beta, C_\mu$ and L only.

Next we show that $\|\tilde{\beta} - \beta\|_{\infty} \le 6C_{\ell 1}\lambda_{2,N}$. Notice that for k = 1, 2, there exists some

constant C > 0 such that with probability at least $1 - O(p^{-L})$.

$$\|\Sigma_{k} \left(\tilde{\beta}_{k} - \beta_{k}\right)\|_{\infty} \leq \|\hat{\Sigma}_{k} \left(\tilde{\beta}_{k} - \beta_{k}\right)\|_{\infty} + \|\left(\Sigma_{k} - \hat{\Sigma}_{k}\right) \left(\tilde{\beta}_{k} - \beta_{k}\right)\|_{\infty}$$

$$\leq \|\hat{\Sigma}_{k} \beta_{k} - \hat{\mu}_{k}\|_{\infty} + \|\hat{\Sigma}_{k} \tilde{\beta}_{k} - \hat{\mu}_{k}\|_{\infty} + \|\Sigma_{k} - \hat{\Sigma}_{k}\|_{\infty} \left(\|\beta_{k}\|_{1} + \|\tilde{\beta}_{k}\|_{1}\right)$$

$$\leq 2\lambda_{2,N} + 2C_{\beta}C\sqrt{\frac{\log p}{Nm_{0}}} \leq 3\lambda_{2,N},$$

where we have used assumption on $\|\beta_k\|_1$, constraints on estimators, the choice of our $\lambda_{2,N}$ and the result (ii) of the second part in Lemma 2. Therefore we further have,

$$\|\tilde{\beta} - \beta\|_{\infty} \le \sum_{k=1}^{2} \|\tilde{\beta}_{k} - \beta_{k}\|_{\infty} \le \sum_{k=1}^{2} \|\Sigma_{k}^{-1}\|_{\ell_{1}} \|\Sigma_{k} \left(\tilde{\beta}_{k} - \beta_{k}\right)\|_{\infty} \le 6C_{\ell_{1}}\lambda_{2,N}.$$
 (S2.23)

In the end, we condition on the event in which both (S2.23) and the fact that (β_1, β_2) is feasible hold. The arguments above imply this event holds with probability at least $1 - O(p^{-L})$. We are ready to prove the rates of convergence of $\tilde{\beta}$ under ℓ_1 and ℓ_2 norm losses. Denote the support of β by T. Set $t = 6C_{\ell 1}\lambda_{2,N}$ and the thresholded version of $\tilde{\beta}$ as $\tilde{\beta}^{thr} = (\tilde{\beta}^{thr}_j)$, where $\tilde{\beta}^{thr}_j = \tilde{\beta}_j \mathbb{1} \{ |\tilde{\beta}_j| \geq 2t \}$. Since $\beta = \beta_1 - \beta_2$ is feasible, we have that $\|\beta\|_1 \geq \|\tilde{\beta}\|_1 = \|\tilde{\beta}^{thr}\|_1 + \|\tilde{\beta} - \tilde{\beta}^{thr}\|_1 \geq \|\tilde{\beta} - \tilde{\beta}^{thr}\|_1 + \|\beta\|_1 - \|\tilde{\beta}^{thr} - \beta\|_1$. Therefore we obtain that $\|\tilde{\beta} - \tilde{\beta}^{thr}\|_1 \leq \|\tilde{\beta}^{thr} - \beta\|_1$, which further implies that $\|\tilde{\beta} - \beta\|_1 \leq 2\|\tilde{\beta}^{thr} - \beta\|_1$. To show the bound of $\|\tilde{\beta} - \beta\|_1$, it suffices to bound $\|\tilde{\beta}^{thr} - \beta\|_1$. Indeed, we bound its ℓ_2 norm as an intermediate step,

$$\|\tilde{\beta}^{thr} - \beta\|^{2} = \|\left(\tilde{\beta}^{thr} - \beta\right)_{T}\|^{2}$$

$$= \sum_{j \in T} \left(\tilde{\beta}^{thr}_{j} - \beta_{j}\right)^{2} \mathbb{1} \left\{\tilde{\beta}^{thr}_{j} = 0\right\} + \sum_{j \in T} \left(\tilde{\beta}_{j} - \beta_{j}\right)^{2} \mathbb{1} \left\{\tilde{\beta}^{thr}_{j} \neq 0\right\}$$

$$\leq \sum_{j \in T} \beta_{j}^{2} \mathbb{1} \left\{\beta_{j} \leq 3t\right\} + s_{l} t^{2} \leq 10 s_{l} t^{2}, \tag{S2.24}$$

where we have used supnorm bound (S2.23) in the first and third equations and the fact

 $|T| \leq s_l$ due to $\beta \in \mathcal{F}_0(s_l)$ in the third and fourth equations. Consequently,

$$\|\tilde{\beta}^{thr} - \beta\|_1 = \|\left(\tilde{\beta}^{thr} - \beta\right)_T\|_1 \le \sqrt{s_l}\|\tilde{\beta}^{thr} - \beta\| = \sqrt{10}s_l t,$$

which completes our first desired result $\|\tilde{\beta} - \beta\|_1 \le 2\sqrt{10}s_l t = 12\sqrt{10}C_{\ell 1}s_l \lambda_{2,N}$.

To show the bound of $\|\tilde{\beta} - \beta\| \le \|\tilde{\beta}^{thr} - \beta\| + \|\tilde{\beta} - \tilde{\beta}^{thr}\|$, it suffices to bound $\|\tilde{\beta} - \tilde{\beta}^{thr}\|$ given (S2.24). To this end, we note $\|\beta\|_1 \ge \|\tilde{\beta}\|_1$ implies that $\|\tilde{\beta}_{T^c}\|_1 \le \|\tilde{\beta} - \beta\|_1 \le 2\sqrt{10}s_lt$. Moreover,

$$\|\tilde{\beta} - \tilde{\beta}^{thr}\|^{2} = \|\left(\tilde{\beta}^{thr} - \tilde{\beta}\right)_{T}\|^{2} + \|\left(\tilde{\beta}^{thr} - \tilde{\beta}\right)_{T^{c}}\|^{2}$$

$$\leq 4t^{2}s_{l} + \sum_{j \in T^{c}} \tilde{\beta}_{j}^{2} \mathbb{1} \left\{ |\tilde{\beta}_{j}| < 2t \right\}$$

$$\leq 4t^{2}s_{l} + \|\tilde{\beta}_{T^{c}}\|_{1} \max_{j \in T^{c}} \left\{ |\tilde{\beta}_{j}| \mathbb{1} \left\{ |\tilde{\beta}_{j}| < 2t \right\} \right\} \leq (4 + 4\sqrt{10})t^{2}s_{l}, \quad (S2.25)$$

where the first inequality follows from $|\tilde{\beta}_{j}^{thr} - \tilde{\beta}_{j}| < 2t$ and $|T| \le s_{l}$, and the second one is due to Hölder's inequality. Therefore combining (S2.24) and (S2.25), we obtained the second desired result $||\tilde{\beta} - \beta|| \le \sqrt{s_{l}}t(\sqrt{10} + (4 + 4\sqrt{10})^{1/2})$.

Proof of Theorem 5

Proof. Since we use sample splitting technique, estimators $\tilde{\beta}$ and $\tilde{\nabla}$ are independent with the second batch of the training data used in (3.10). We assume fixed $\tilde{\beta}$ and $\tilde{\nabla}$, which satisfy our assumptions throughout the analysis. With a slight abuse of notation, we still use N to denote the number of sample sets, although only half of the sample sets are applied to count n_k and $\hat{\pi}_k$, k = 1, 2.

Recall that \bar{X}_i and S_i are the sample mean and variance of the *i*th set of observations. Define $\tilde{Z}_i = \log(\hat{\pi}_1/\hat{\pi}_2)/M_i + \bar{X}_i^T \tilde{\beta} + \bar{X}_i^T \tilde{\nabla} \bar{X}_i/2 + \operatorname{tr}(\tilde{\nabla} S_i)/2$, which is used to approximate $Z_i = \log(\pi_1/\pi_2)/M_i + \bar{X}_i^T \beta + \bar{X}_i^T \nabla \bar{X}_i/2 + \operatorname{tr}(\nabla S_i)/2$. To facilitate analysis, we denote $\ell(\theta_0|\{(\mathcal{X}_i,\mathcal{Y}_i)\}_{i=1}^N,\tilde{\beta},\tilde{\nabla})$ as $\ell(\theta_0)$ for short. Rewrite our estimator in the following way,

$$\begin{split} \tilde{\beta}_0 &= \operatorname*{argmin}_{\theta_0 \in \mathbb{R}} \ell(\theta_0), \text{ where} \\ \ell(\theta_0) &= \frac{1}{N} \sum_{i=1}^N [\log \left(1 + \exp(M_i(\theta_0 + \tilde{Z}_i)) \right) - (2 - \mathcal{Y}_i) M_i \left(\theta_0 + \tilde{Z}_i \right)]. \end{split}$$

We start our analysis by conditioning on $\{\mathcal{X}_i\}_{i=1}^N$. Define $\ell_0(\theta_0, \tilde{Z}) = \mathbb{E}(\ell(\theta_0)|\{\mathcal{X}_i\}_{i=1}^N)$ where the expectation is understood as the conditional expectation given $\{\mathcal{X}_i\}_{i=1}^N$. Note that the function $\ell_0(\theta_0, \tilde{Z})$ depends on $\theta_0, \{M_i\}_{i=1}^N$ and $\{\tilde{Z}_i\}_{i=1}^N$ only. Then the difference $\ell(\theta_0) - \ell_0(\theta_0, \tilde{Z}) = \frac{1}{N} \sum_{i=1}^N (\mathcal{Y}_i - \mathbb{E}(\mathcal{Y}_i|\mathcal{X}_i)) M_i(\theta_0 + \tilde{Z}_i) := E_{\theta_0}$. Recall β_0 is the true constant coefficient. Since $\tilde{\beta}_0$ is the minimizer, we have $\ell(\tilde{\beta}_0) \leq \ell(\beta_0)$, i.e.,

$$\ell_0(\tilde{\beta}_0, \tilde{Z}) \leq \ell_0(\beta_0, \tilde{Z}) + E_{\beta_0} - E_{\tilde{\beta}_0}$$

$$\leq \ell_0(\beta_0, \tilde{Z}) + m_0 R_1 \left| \tilde{\beta}_0 - \beta_0 \right|. \tag{S2.26}$$

In the end, we need to bound the term $R_1 = |\frac{1}{Nm_0} \Sigma_{i=1}^N (\mathcal{Y}_i - \mathbb{E}(\mathcal{Y}_i | \mathcal{X}_i)) M_i|$. By applying Hoeffding's inequality (e.g. Vershynin, 2012, Proposition 5.10), we obtain $R_1 \leq C_r \sqrt{(\log p)/N}$ with probability at least $1 - O(p^{-L})$, where constant C_r depends on L and C_m only, noting that $M_i \leq C_m m_0$ by Condition 2. This probabilistic statement on bounding R_1 is valid conditioning on any realization of $\{\mathcal{X}_i\}_{i=1}^N$ and thus is also valid unconditionally.

Next we apply the Taylor expansion to the function $\ell_0(\theta_0, \tilde{Z})$ to analyze our estimator. Here due to misspecified values \tilde{Z}_i , we need a refined version of Taylor expansion (Bach et al., 2010, Proposition 1).

Lemma 4 (Bach et al. (2010)). Let $g(t) : \mathbb{R} \to \mathbb{R}$ be a convex three times differentiable function such that it satisfies for all $t \in \mathbb{R}$, $|g'''(t)| \leq Lg''(t)$ for some L > 0. Then we have

for any t and $v \in \mathbb{R}$,

$$g(t+v) \ge g(t) + vg'(t) + \frac{g''(t)}{L^2} (e^{-L|v|} + L|v| - 1).$$

It is not hard to see that the third derivative of $\ell_0(\theta_0, \tilde{Z})$ w.r.t. θ_0 is bounded by its second derivative up to a multiplicative factor $\max_i M_i$, i.e.,

$$\max_{\theta_0} \left| \ell_0'''(\theta_0, \tilde{Z}) / \ell_0''(\theta_0, \tilde{Z}) \right| \le \max_i M_i,$$

where hereafter $\ell'_0(\cdot,\cdot)$, $\ell''_0(\cdot,\cdot)$ and $\ell'''_0(\cdot,\cdot)$ are defined as the first, second and third derivative of $\ell_0(\cdot,\cdot)$ w.r.t. the first argument respectively. Applying Lemma 4 to $\ell_0(\theta_0,\tilde{Z})$ at point β_0 and by Condition 2, we obtain that

$$\ell_{0}(\tilde{\beta}_{0}, \tilde{Z}) - \ell_{0}(\beta_{0}, \tilde{Z}) \geq \ell'_{0}(\beta_{0}, \tilde{Z})(\tilde{\beta}_{0} - \beta_{0}) + \frac{\ell''_{0}(\beta_{0}, \tilde{Z})}{C_{m}^{2}m_{0}^{2}} (e^{-C_{m}m_{0}|\tilde{\beta}_{0} - \beta_{0}|} + C_{m}m_{0}|\tilde{\beta}_{0} - \beta_{0}| - 1).$$
(S2.27)

Note that with misspecified values \tilde{Z}_i , in general $\ell'_0(\beta_0, \tilde{Z}) \neq 0$. To finish our proof, we need an upper bound for $\ell'_0(\beta_0, \tilde{Z})$ and a lower bound for $\ell''_0(\beta_0, \tilde{Z})$ with misspecified values \tilde{Z}_i . Thus the term $|\tilde{Z}_i - Z_i|$ critically determines the estimation accuracy. The following bound of $|\tilde{Z}_i - Z_i|$ is helpful for our later analysis.

Lemma 5. Under the assumptions of Theorem 5, there exists some constant $C_z > 0$ depending on c_m, C_m, C_π, C_μ and C_e such that with probability at least $1 - O(p^{-L})$ we have uniformly for all i = 1, ..., N

$$\begin{split} \left| \tilde{Z}_{i} - Z_{i} \right| & \leq \frac{1}{M_{i}} \left| \log \left(\frac{\hat{\pi}_{1} \pi_{2}}{\hat{\pi}_{2} \pi_{1}} \right) \right| + \left| \bar{X}_{i}^{T} \left(\tilde{\beta} - \beta \right) \right| + \frac{1}{M_{i}} \left| \sum_{j=1}^{M_{i}} X_{ij}^{T} \left(\tilde{\nabla} - \nabla \right) X_{ij} / 2 \right| \\ & \leq C_{z} \left((1 + \sqrt{\frac{\log p}{m_{0}}}) \|\tilde{\beta} - \beta\| + (1 + \frac{\log p}{m_{0}}) \|\tilde{\nabla} - \nabla\|_{1} + \max_{k=1,2} \frac{|\pi_{k} - \hat{\pi}_{k}|}{m_{0}} \right) \\ & \leq C_{z} \left((1 + \sqrt{\frac{\log p}{m_{0}}}) \|\tilde{\beta} - \beta\| + (1 + \frac{\log p}{m_{0}}) \|\tilde{\nabla} - \nabla\|_{1} + \max_{k=1,2} \frac{|\pi_{k} - \hat{\pi}_{k}|}{m_{0}} \right) \\ & \leq C_{z} \left((1 + \sqrt{\frac{\log p}{m_{0}}}) \|\tilde{\beta} - \beta\| + (1 + \frac{\log p}{m_{0}}) \|\tilde{\nabla} - \nabla\|_{1} + \max_{k=1,2} \frac{|\pi_{k} - \hat{\pi}_{k}|}{m_{0}} \right) \\ & \leq C_{z} \left((1 + \sqrt{\frac{\log p}{m_{0}}}) \|\tilde{\beta} - \beta\| + (1 + \frac{\log p}{m_{0}}) \|\tilde{\nabla} - \nabla\|_{1} + \max_{k=1,2} \frac{|\pi_{k} - \hat{\pi}_{k}|}{m_{0}} \right) \\ & \leq C_{z} \left((1 + \sqrt{\frac{\log p}{m_{0}}}) \|\tilde{\beta} - \beta\| + (1 + \frac{\log p}{m_{0}}) \|\tilde{\nabla} - \nabla\|_{1} + \max_{k=1,2} \frac{|\pi_{k} - \hat{\pi}_{k}|}{m_{0}} \right) \\ & \leq C_{z} \left((1 + \sqrt{\frac{\log p}{m_{0}}}) \|\tilde{\beta} - \beta\| + (1 + \frac{\log p}{m_{0}}) \|\tilde{\nabla} - \nabla\|_{1} + \max_{k=1,2} \frac{|\pi_{k} - \hat{\pi}_{k}|}{m_{0}} \right) \\ & \leq C_{z} \left((1 + \sqrt{\frac{\log p}{m_{0}}}) \|\tilde{\beta} - \beta\| + (1 + \frac{\log p}{m_{0}}) \|\tilde{\nabla} - \nabla\|_{1} + \max_{k=1,2} \frac{|\pi_{k} - \hat{\pi}_{k}|}{m_{0}} \right) \\ & \leq C_{z} \left((1 + \sqrt{\frac{\log p}{m_{0}}}) \|\tilde{\beta} - \beta\| + (1 + \frac{\log p}{m_{0}}) \|\tilde{\nabla} - \nabla\|_{1} + \max_{k=1,2} \frac{|\pi_{k} - \hat{\pi}_{k}|}{m_{0}} \right) \\ & \leq C_{z} \left((1 + \sqrt{\frac{\log p}{m_{0}}}) \|\tilde{\beta} - \beta\| + (1 + \frac{\log p}{m_{0}}) \|\tilde{\nabla} - \nabla\|_{1} + \max_{k=1,2} \frac{|\pi_{k} - \hat{\pi}_{k}|}{m_{0}} \right) \\ & \leq C_{z} \left((1 + \sqrt{\frac{\log p}{m_{0}}}) \|\tilde{\beta} - \beta\| + (1 + \frac{\log p}{m_{0}}) \|\tilde{\beta} - \beta\|$$

Indeed, the conclusion (S2.28) is valid with the same probability $1 - O(p^{-L})$ conditioning on any realization of $\{\mathcal{Y}_i\}_{i=1}^N$ and $\{M_i\}_{i=1}^N$.

Lemma 5 and our assumption imply that with probability at least $1 - O(p^{-L})$ we have $m_0 \max_i |\tilde{Z}_i - Z_i| := R_2$ is sufficiently small.

Note that the expectation of the score function $\ell'_0(\beta_0, Z) = 0$ where $\ell'_0(\beta_0, Z)$ is obtained by replacing \tilde{Z}_i by Z_i in $\ell'_0(\beta_0, \tilde{Z})$, i = 1, ..., N. We are ready to bound the magnitude of $\ell'_0(\beta_0, \tilde{Z})$,

$$\left| \ell'_{0}(\beta_{0}, \tilde{Z}) \right| = \left| \frac{1}{N} \sum_{i=1}^{N} \left(\frac{M_{i} \exp(M_{i}(\beta_{0} + \tilde{Z}_{i}))}{1 + \exp(M_{i}(\beta_{0} + \tilde{Z}_{i}))} - \frac{M_{i} \exp(M_{i}(\beta_{0} + Z_{i}))}{1 + \exp(M_{i}(\beta_{0} + Z_{i}))} \right) \right|$$

$$\leq \frac{1}{N} \sum_{i=1}^{N} M_{i}^{2} \left| \tilde{Z}_{i} - Z_{i} \right|$$

$$\leq C_{m}^{2} m_{0} R_{2},$$
(S2.29)

where the first inequality follows from that the derivative of $\frac{\exp(M_i(\beta_0 + \tilde{Z}_i))}{1 + \exp(M_i(\beta_0 + \tilde{Z}_i))}$ w.r.t. \tilde{Z}_i is always bounded by M_i and the second inequality is due to Condition 2, $M_i \leq C_m m_0$ and definition of R_2 .

Moreover, by Condition 4, we have that the expectation of the i.i.d. bounded random variable $\operatorname{Var}(\mathcal{Y}_i \mid \mathcal{X}_i) = \frac{\exp(M_i(\beta_0 + Z_i))}{(1 + \exp(M_i(\beta_0 + Z_i)))^2}$, $i = 1, \ldots, N$, is bounded away from C_{\log} . We apply Hoeffding's inequality and the fact $\log p \leq c_0 N$ to obtain that with probability at least $1 - O(p^{-L})$, we have

$$\frac{1}{N} \sum_{i=1}^{N} M_i^2 \left(\frac{\exp(M_i(\beta_0 + Z_i))}{1 + \exp(M_i(\beta_0 + Z_i))} \right) \left(\frac{1}{1 + \exp(M_i(\beta_0 + Z_i))} \right) \ge C'_{low} m_0^2,$$

where the positive constant $C'_{low} > 0$ depends on C_{log} and L. Since $m_0 \max_i |\tilde{Z}_i - Z_i| := R_2$ is sufficiently small with probability at least $1 - O(p^{-L})$, the union bound argument further implies that

$$\ell_0''(\beta_0, \tilde{Z}) = \frac{1}{N} \sum_{i=1}^N M_i^2 \left(\frac{\exp\left(M_i(\beta_0 + \tilde{Z}_i)\right)}{1 + \exp\left(M_i(\beta_0 + \tilde{Z}_i)\right)} \right) \left(\frac{1}{1 + \exp\left(M_i(\beta_0 + \tilde{Z}_i)\right)} \right)$$

$$\geq C_{low} m_0^2, \tag{S2.30}$$

with probability at least $1 - O(p^{-L})$ for some positive constant $C_{low} > 0$.

In the end, plugging (S2.26), (S2.29) and (S2.30) into (S2.27) and applying the union bound argument, we obtain that with probability $1 - O(p^{-L})$,

$$C_{low}C_m^{-2}(e^{-C_m m_0 \left|\tilde{\beta}_0 - \beta_0\right|} + C_m m_0 \left|\tilde{\beta}_0 - \beta_0\right| - 1) \le m_0 \left(C_m^2 R_2 + R_1\right) \left|\tilde{\beta}_0 - \beta_0\right|.$$
 (S2.31)

We apply the following fact

$$e^{-2\gamma/(1-\gamma)} + (1-\gamma)\frac{2\gamma}{1-\gamma} - 1 \ge 0 \text{ for } \gamma \in (0,1),$$

to (S2.31) and obtain that

$$C_m m_0 \left| \tilde{\beta}_0 - \beta_0 \right| \le \frac{2C_m (C_m^2 R_2 + R_1) / C_{\log}}{1 - C_m (C_m^2 R_2 + R_1) / C_{\log}}.$$

Since $C_m^2 R_2 + R_1$ are sufficiently small, we have that $C_m(C_m^2 R_2 + R_1)/C_{\log} < 1/2$ which implies $C_m m_0 |\tilde{\beta}_0 - \beta_0| < 2$. This fact itself further implies that $(e^{-C_m m_0 |\tilde{\beta}_0 - \beta_0|} + C_m m_0 |\tilde{\beta}_0 - \beta_0| - 1) \ge (C_m m_0 |\tilde{\beta}_0 - \beta_0|)^2/2$. Consequently, (S2.31) implies that

$$\left| \tilde{\beta}_0 - \beta_0 \right| \le 2C_{low}^{-1} m_0^{-1} \left(C_m^2 R_2 + R_1 \right),$$

which further completes our proof, together with Lemma 5 (bound of R_2) and the bound of R_1 ,

$$\left| \tilde{\beta}_0 - \beta_0 \right| \le C_{\delta} \left((1 + \sqrt{\frac{\log p}{m_0}}) \|\tilde{\beta} - \beta\| + (1 + \frac{\log p}{m_0}) \|\tilde{\nabla} - \nabla\|_1 + \max_{k=1,2} \frac{|\pi_k - \hat{\pi}_k|}{m_0} + \sqrt{\frac{\log p}{Nm_0^2}} \right),$$

where the constant $C_{\delta} = 2C_{low}^{-1}(C_m^2C_z + C_r)$.

Proof of Theorem 6

Proof. Recall that for each k = 1, 2, the corresponding Bayes risk and generalization error of CLIPS classifier can be decomposed as

$$R_{Bk} = \sum_{m=c_m m_0}^{C_m m_0} \operatorname{pr}(\phi_B(\mathcal{X}^{\dagger}) \neq k \mid \mathcal{Y}^{\dagger} = k, M^{\dagger} = m) p_M(m) := \sum_m R_{Bk,m} p_M(m),$$

$$\tilde{R}_k = \sum_{m=c_m m_0}^{C_m m_0} \operatorname{pr}(\tilde{\phi}(\mathcal{X}^{\dagger}) \neq k \mid \mathcal{Y}^{\dagger} = k, M^{\dagger} = m) p_M(m) := \sum_m \tilde{R}_{k,m} p_M(m).$$

Therefore, it is sufficient to bound the difference $\tilde{R}_{k,m} - R_{Bk,m}$ for each fixed k = 1, 2 and fixed $m \in [c_m m_0, C_m m_0]$.

Recall that $\Xi_N = (1 + \sqrt{\frac{\log p}{m_0}}) \|\tilde{\beta} - \beta\| + (1 + \frac{\log p}{m_0}) \|\tilde{\nabla} - \nabla\|_1 + \max_{k=1,2} \frac{|\hat{\pi}_k - \pi_k|}{m_0} + |\tilde{\beta}_0 - \beta_0|$. Define the event $\mathcal{E}_0 = \{\Xi_N \leq C_\Xi \kappa_N\}$, where $\kappa_N = (1 + \frac{\log p}{m_0}) s_q \lambda'_{1,N} + (1 + \sqrt{\frac{\log p}{m_0}}) C_{\ell 1} \sqrt{s_l} \lambda_{2,N} + \sqrt{\frac{\log p}{Nm_0^2}}$, the constant $C_\Xi = 2(2 + C'')(C_\delta + 1)$ and other constants C'', C_δ can be tracked back from Theorems 3-5. We first show that our estimators satisfy that $\operatorname{pr}(\mathcal{E}_0) = 1 - O(p^{-L})$ by Theorems 3-5. Indeed, Theorems 3 and 4 provides bounds of $\|\tilde{\beta} - \beta\|$ and $\|\tilde{\nabla} - \nabla\|_1$ respectively. The estimation error of $\max_{k=1,2} |\hat{\pi}_k - \pi_k| / m_0$ follows from Lemma 1. Assuming these bounds hold, the first part of Condition 5 implies that the assumption in Theorem 5 is satisfied with the initial estimators being our quadratic and linear estimators. Thus Theorem 5 further implies the upper bound for $|\tilde{\beta}_0 - \beta_0|$. Hereafter, we assume event \mathcal{E}_0 holds.

We follow the notation introduced in the proof of Theorem 5 on the set of observations $(\mathcal{X}^{\dagger}, \mathcal{Y}^{\dagger})$ and define $\tilde{Z} = \log(\hat{\pi}_1/\hat{\pi}_2)/M^{\dagger} + \bar{x}^T\tilde{\beta} + \bar{x}^T\tilde{\nabla}\bar{x}/2 + \operatorname{tr}(\tilde{\nabla}S)/2$, which is used to approximate $Z = \log(\pi_1/\pi_2)/M^{\dagger} + \bar{x}^T\beta + \bar{x}^T\nabla\bar{x}/2 + \operatorname{tr}(\nabla S)/2$, where \bar{x} and S are the sample mean and covariance of the set \mathcal{X}^{\dagger} . Then we define the event $\mathcal{E}_z = \{|\tilde{Z}-Z| \leq C_z\Xi_N\}$. Lemma 5 applied to $(\mathcal{X}^{\dagger}, \mathcal{Y}^{\dagger})$ and the second part of Condition 5 imply that on event \mathcal{E}_0 uniformly for all k = 1, 2 and $m \in [c_m m_0, C_m m_0]$, we have $\operatorname{pr}(\mathcal{E}_z | \mathcal{Y}^{\dagger} = k, M^{\dagger} = m) \geq 1 - C'_g p^{-L}$.

Without loss of generality, we focus on the case k = 1. Recall $\tilde{R}_{k,m}$ relies on the estimators $\tilde{\beta}_0, \tilde{\beta}, \tilde{\nabla}, \hat{\pi}_1$ and $\hat{\pi}_2$ and hence is random. On the event \mathcal{E}_0 , we have that

$$\tilde{R}_{1,m} = \operatorname{pr}\left(\tilde{Z} + \tilde{\beta}_{0} \leq 0|\mathcal{Y}^{\dagger} = 1, M^{\dagger} = m\right)$$

$$= \operatorname{pr}\left(Z + \beta_{0} \leq Z - \tilde{Z} + \beta_{0} - \tilde{\beta}_{0}|\mathcal{Y}^{\dagger} = 1, M^{\dagger} = m\right)$$

$$= \operatorname{pr}\left(Z + \beta_{0} \leq Z - \tilde{Z} + \beta_{0} - \tilde{\beta}_{0}, \mathcal{E}_{z}|\mathcal{Y}^{\dagger} = 1, M^{\dagger} = m\right) + \operatorname{pr}(\mathcal{E}_{z}^{c}|\mathcal{Y}^{\dagger} = 1, M^{\dagger} = m)$$

$$\leq C'_{g}p^{-L} + \operatorname{pr}\left(Z + \beta_{0} \leq (C_{z} + 1)\Xi_{N}, \mathcal{E}_{z}|\mathcal{Y}^{\dagger} = 1, M^{\dagger} = m\right)$$

$$\leq C'_{g}p^{-L} + \operatorname{pr}\left(Z + \beta_{0} \leq (C_{z} + 1)C_{\Xi}\kappa_{N}|\mathcal{Y}^{\dagger} = 1, M^{\dagger} = m\right)$$

$$= C'_{g}p^{-L} + F_{1,m}((C_{z} + 1)C_{\Xi}\kappa_{N}), \tag{S2.32}$$

where the first inequality follows from the conditional probability $\operatorname{pr}(\mathcal{E}_z|\mathcal{Y}^{\dagger} = k, M^{\dagger} = m) \ge 1 - C'_g p^{-L}$ and the definition of the event \mathcal{E}_z , the second inequality is due to the event \mathcal{E}_0 , and the last equality follows from the definition of the cumulative distribution function $F_{1,m}(t)$.

In addition, by the definition of the deterministic value $R_{Bk,m}$, we have

$$R_{B1.m} = \text{pr}\left(Z + \beta_0 \le 0 | \mathcal{Y}^{\dagger} = 1, M^{\dagger} = m\right) = F_{1.m}(0).$$
 (S2.33)

By our assumption, the quantity $(C_z + 1) C_{\Xi} \kappa_N$ is sufficiently small and hence less than δ_0 . It follows from (S2.32)-(S2.33) and definition of d_N that on the event \mathcal{E}_0 , we have that

$$\tilde{R}_{1,m} - R_{B1,m} \le C'_g p^{-L} + \sup_{t \in [-\delta_0, \delta_0]} |F'_{1,m}(t)| (C_z + 1) C_{\Xi} \kappa_N$$

 $\le C'_g p^{-L} + (C_z + 1) C_{\Xi} \kappa_N d_N.$

Similarly we can show that same upper bound applies to $\tilde{R}_{2,m} - R_{B2,m}$ uniformly for all $m \in [c_m m_0, C_m m_0]$. Therefore on the event \mathcal{E}_0 , we obtain that $\tilde{R} \leq R_B + C'_g p^{-L} + (C_z + 1) C_{\Xi} \kappa_N d_N$, which completes our proof.

Proof of Theorem 1

Proof. By inspecting the proof of Theorem 3, one realizes that the proof of Theorem 1 is almost identical to that of Theorem 3 except that the role of Lemma 2 is replaced by the following important lemma under time series structures for different values of ν . More specifically, one only need to show that $\|\hat{\Sigma}_k - \Sigma_k\|_{\infty} < C_{\ell 1}^{-1} \lambda_{1,N}$ with probability at least $1 - O(p^{-L})$ and the choice of $\lambda_{1,N}$ under time series structures is determined by (result (ii) of the second part in) Lemma 6. Therefore, we omit the proof details.

Lemma 6. Consider the vector linear process defined in (S1.1) that satisfies the decay condition (S1.2). Suppose Conditions 1-3 hold. Recall the number of set from class k is denoted as $N_k = \sum_{i=1}^N \mathbb{1}\{\mathcal{Y}_i = k\}$. Then given any positive integer N_1 and N_2 , we have that (i)

$$\|\hat{\mu}_k - \mu_k\|_{\infty} \le \begin{cases} C' \sqrt{\frac{\log p}{N_k m_0}} & \text{if } \nu > 1 \\ C' \sqrt{\frac{\log p \log^2 m_0}{N_k m_0}} & \text{if } \nu = 1 \\ C' \sqrt{\frac{\log p}{N_k m_0^{2\nu - 1}}} & \text{if } 1/2 < \nu < 1 \end{cases}$$

and (ii)

$$\|\hat{\Sigma}_{k} - \Sigma_{k}\|_{\infty} \le \begin{cases} C'\left(\sqrt{\frac{\log p}{N_{k}m_{0}}} + \frac{\log p}{N_{k}m_{0}}\right) & \text{if } \nu > 1\\ C'\left(\sqrt{\frac{\log p}{N_{k}m_{0}}} + \frac{\log p \log^{2} m_{0}}{N_{k}m_{0}}\right) & \text{if } \nu = 1\\ C'\left(\sqrt{\frac{\log p}{N_{k}m_{0}}} + \frac{\log p}{N_{k}m_{0}^{2\nu-1}}\right) & \text{if } 3/4 < \nu < 1\\ C'\left(\sqrt{\frac{\log p \log m_{0}}{N_{k}m_{0}}} + \frac{\log p}{N_{k}m_{0}^{1/2}}\right) & \text{if } \nu = 3/4\\ C'\left(\sqrt{\frac{\log p}{N_{k}m_{0}^{4\nu-2}}} + \frac{\log p}{N_{k}m_{0}^{2\nu-1}}\right) & \text{if } 1/2 < \nu < 3/4 \end{cases}$$

for k = 1, 2 with probability at least $1 - O(p^{-L})$, where positive constant C' depends on C_e, c_m, C_{TS} and L only.

In addition, under the assumption $\log p \leq c_0 N$ with some sufficiently small $c_0 > 0$, we

have that (i)

$$\|\hat{\mu}_k - \mu_k\|_{\infty} \le \begin{cases} C\sqrt{\frac{\log p}{Nm_0}} & \text{if } \nu > 1\\ C\sqrt{\frac{\log p \log^2 m_0}{Nm_0}} & \text{if } \nu = 1\\ C\sqrt{\frac{\log p}{Nm_0^{2\nu - 1}}} & \text{if } 1/2 < \nu < 1 \end{cases}$$

and (ii)

$$\|\hat{\Sigma}_k - \Sigma_k\|_{\infty} \le \begin{cases} C\sqrt{\frac{\log p}{Nm_0}} & \text{if } \nu > 3/4\\ C\sqrt{\frac{\log p \log m_0}{Nm_0}} & \text{if } \nu = 3/4\\ C\sqrt{\frac{\log p}{Nm_0}} & \text{if } 1/2 < \nu < 3/4 \end{cases},$$

for k = 1, 2 with probability at least $1 - O(p^{-L})$, where positive constant C also depends on C_{π} besides C_e, c_m, C_{TS} and L.

Proof of Theorem 2

Proof. By inspecting the proof of Theorem 4, one realizes that the proof of Theorem 2 is almost identical to that of Theorem 4 except that the role of Lemma 3 is replaced by the following important lemma (Lemma 7) under time series structures for different values of ν .

More specifically, the results follow from some algebra (deterministically) on the event that both $\|\tilde{\beta} - \beta\|_{\infty} \leq 6C_{\ell 1}\lambda_{2,N}$ and that (β_1, β_2) is feasible hold. To this end, Lemma 7 implies that (β_1, β_2) is feasible with probability at least $1 - O(p^{-L})$. In addition, we show that the choice of $\lambda_{2,N}$ and Lemma 7 together imply that $\|\tilde{\beta} - \beta\|_{\infty} \leq 6C_{\ell 1}\lambda_{2,N}$ with probability

at least $1 - O(p^{-L})$. Indeed, on the event that (β_1, β_2) is feasible, we have

$$\|\Sigma_{k}\left(\tilde{\beta}_{k}-\beta_{k}\right)\|_{\infty} \leq \|\hat{\Sigma}_{k}\left(\tilde{\beta}_{k}-\beta_{k}\right)\|_{\infty} + \|\left(\Sigma_{k}-\hat{\Sigma}_{k}\right)\left(\tilde{\beta}_{k}-\beta_{k}\right)\|_{\infty}$$

$$\leq \|\hat{\Sigma}_{k}\beta_{k}-\hat{\mu}_{k}\|_{\infty} + \|\hat{\Sigma}_{k}\tilde{\beta}_{k}-\hat{\mu}_{k}\|_{\infty} + \|\Sigma_{k}-\hat{\Sigma}_{k}\|_{\infty}\left(\|\beta_{k}\|_{1}+\|\tilde{\beta}_{k}\|_{1}\right)$$

$$\leq 2\lambda_{2,N} + 2C_{\beta}C\kappa_{\Sigma} \leq 3\lambda_{2,N},$$

where $\kappa_{\Sigma} = \sqrt{\frac{\log p}{Nm_0}} \left(\sqrt{\frac{\log p \log m_0}{Nm_0}}, \sqrt{\frac{\log p}{Nm_0^{4\nu-2}}} \right)$ when $\nu > 3/4$ ($\nu = 3/4, 1/2 < \nu < 3/4$) respectively. In the above derivation, we have used assumption on $\|\beta_k\|_1$, constraints on estimators, the choice of our $\lambda_{2,N}$ (i.e., $2C_{\beta}C\kappa_{\Sigma} \leq \lambda_{2,N}$) and the result (ii) of the second part in Lemma 6. Therefore we further have,

$$\|\tilde{\beta} - \beta\|_{\infty} \le \sum_{k=1}^{2} \|\tilde{\beta}_{k} - \beta_{k}\|_{\infty} \le \sum_{k=1}^{2} \|\Sigma_{k}^{-1}\|_{\ell_{1}} \|\Sigma_{k} \left(\tilde{\beta}_{k} - \beta_{k}\right)\|_{\infty} \le 6C_{\ell_{1}}\lambda_{2,N}.$$

Therefore, we complete the proof.

Lemma 7. Consider the vector linear process defined in (S1.1) that satisfies the decay condition (S1.2). Suppose Conditions 1-3 hold. Under the assumptions $\|\beta_k\|_1 \leq C_{\beta}$, k = 1, 2 with some constants $C_{\beta} > 0$ and $\log p \leq c_0 N$ with some sufficiently small constant $c_0 > 0$, we have that

$$\|\hat{\Sigma}_{k}\beta_{k} - \hat{\mu}_{k}\|_{\infty} \leq \begin{cases} C\sqrt{\frac{\log p}{Nm_{0}}} & \text{if } \nu > 1\\ C\sqrt{\frac{\log p \log^{2} m_{0}}{Nm_{0}}} & \text{if } \nu = 1\\ C\sqrt{\frac{\log p}{Nm_{0}^{2\nu-1}}} & \text{if } 1/2 < \nu < 1 \end{cases},$$

for k = 1, 2 with probability at least $1 - O(p^{-L})$, where constant C > 0 depends on $C_e, c_m, C_\pi, C_\beta, C_\mu, C_{TS}$ and L only.

Proof of Theorem 3

Proof. By inspecting the proof of Theorem 5, one realizes that the proof of Theorem 3 is very similar to that of Theorem 4. The major differences are that β_0 is replaced by $\beta_{0,TS}$ and that the role of Lemma 5 is replaced by Lemma 8 under time series structures for different values of ν , which is provided at the end of this proof.

We only highlight the differences from the proof of Theorem 3 below briefly.

We still define $\tilde{Z}_i = \log(\hat{\pi}_1/\hat{\pi}_2)/M_i + \bar{X}_i^T \tilde{\beta} + \bar{X}_i^T \tilde{\nabla} \bar{X}_i/2 + \operatorname{tr}(\tilde{\nabla} S_i)/2$, which is used to approximate $Z_i = \log(\pi_1/\pi_2)/M_i + \bar{X}_i^T \beta + \bar{X}_i^T \nabla \bar{X}_i/2 + \operatorname{tr}(\nabla S_i)/2$. Note that under the general time series structures, $\beta_{0,TS}$ is the population minimizer of the loss function. Thus, we can still obtain the inequality similar to (S2.26), i.e.,

$$\ell_{0}(\tilde{\beta}_{0}, \tilde{Z}) \leq \ell_{0}(\beta_{0,TS}, \tilde{Z}) + E_{\beta_{0,TS}} - E_{\tilde{\beta}_{0}}$$

$$\leq \ell_{0}(\beta_{0,TS}, \tilde{Z}) + m_{0}R_{1} \left| \tilde{\beta}_{0} - \beta_{0,TS} \right|, \qquad (S2.34)$$

where $R_1 = |\frac{1}{Nm_0} \sum_{i=1}^N (\mathcal{Y}_i - \mathbb{E}(\mathcal{Y}_i | \mathcal{X}_i)) M_i| \leq C_r \sqrt{(\log p)/N}$ with probability at least $1 - O(p^{-L})$ by Hoeffding's inequality. Again, this statement is valid conditioning on any realization of $\{\mathcal{X}_i\}_{i=1}^N$ and thus is also valid unconditionally.

In addition, applying Lemma 4 to $\ell_0(\theta_0, \tilde{Z})$ at point $\beta_{0,TS}$ and by Condition 2, we still have (S2.27) with β_0 being replaced by $\beta_{0,TS}$, i.e.,

$$\ell_0(\tilde{\beta}_0, \tilde{Z}) - \ell_0(\beta_{0,TS}, \tilde{Z}) \tag{S2.35}$$

$$\geq \ell'_0(\beta_{0,TS}, \tilde{Z})(\tilde{\beta}_0 - \beta_{0,TS}) + \frac{\ell''_0(\beta_{0,TS}, \tilde{Z})}{C_m^2 m_0^2} (e^{-C_m m_0 |\tilde{\beta}_0 - \beta_{0,TS}|} + C_m m_0 |\tilde{\beta}_0 - \beta_{0,TS}| - 1).$$

We next bound $\ell'_0(\beta_{0,TS}, \tilde{Z})$ from above and bound $\ell''_0(\beta_{0,TS}, \tilde{Z})$ from below.

By applying Lemma 8 and our assumption, we have that with probability at least 1 – $O(p^{-L})$, $m_0 \max_i |\tilde{Z}_i - Z_i| := R_2$ is sufficiently small. Therefore, with the fact that $\ell'_0(\beta_{0,TS}, Z) = 0$

0 where $\ell'_0(\beta_{0,TS}, Z)$ is obtained by replacing \tilde{Z}_i by Z_i in $\ell'_0(\beta_{0,TS}, \tilde{Z})$, i = 1, ..., N, we can still obtain an upper bound $|\ell'_0(\beta_{0,TS}, \tilde{Z})|$ similar to (S2.29), i.e.,

$$\left| \ell'_{0}(\beta_{0,TS}, \tilde{Z}) \right| = \left| \frac{1}{N} \sum_{i=1}^{N} \left(\frac{M_{i} \exp(M_{i}(\beta_{0,TS} + \tilde{Z}_{i}))}{1 + \exp(M_{i}(\beta_{0,TS} + \tilde{Z}_{i}))} - \frac{M_{i} \exp(M_{i}(\beta_{0,TS} + Z_{i}))}{1 + \exp(M_{i}(\beta_{0,TS} + Z_{i}))} \right) \right| \leq C_{m}^{2} m_{0} R_{2},$$
(S2.36)

Moreover, by Condition 1, we have that the expectation of the i.i.d. bounded random variable $\frac{\exp(M_i(\beta_0+Z_i))}{(1+\exp(M_i(\beta_0+Z_i)))^2}$, $i=1,\ldots,N$, is bounded away from C_{\log} . Following a similar argument, we are able to obtain a similar result to (S2.30), i.e., with probability at least $1-O(p^{-L})$,

$$\ell_0''(\beta_{0,TS}, \tilde{Z}) = \frac{1}{N} \sum_{i=1}^N M_i^2 \left(\frac{\exp\left(M_i(\beta_{0,TS} + \tilde{Z}_i)\right)}{1 + \exp\left(M_i(\beta_{0,TS} + \tilde{Z}_i)\right)} \right) \left(\frac{1}{1 + \exp\left(M_i(\beta_{0,TS} + \tilde{Z}_i)\right)} \right)$$

$$\geq C_{low} m_0^2. \tag{S2.37}$$

In the end, plugging (S2.34), (S2.36) and (S2.37) into (S2.35) and applying the union bound argument, we obtain that with probability $1 - O(p^{-L})$,

$$C_{low}C_m^{-2}(e^{-C_m m_0|\tilde{\beta}_0 - \beta_{0,TS}|} + C_m m_0 \left| \tilde{\beta}_0 - \beta_{0,TS} \right| - 1) \le m_{0,TS} \left(C_m^2 R_2 + R_1 \right) \left| \tilde{\beta}_0 - \beta_0 \right|.$$
 (S2.38)

Then following a similar deterministic argument, we obtain that with probability $1 - O(p^{-L})$,

$$\left| \tilde{\beta}_0 - \beta_{0,TS} \right| \le 2C_{low}^{-1} m_0^{-1} \left(C_m^2 R_2 + R_1 \right),$$

which further completes our proof, together with Lemma 8 and the bound of R_1 ,

$$\left| \tilde{\beta}_0 - \beta_{0,TS} \right| \le C_{\delta} \left((1 + U_{\beta}) \|\tilde{\beta} - \beta\|_1 + (1 + U_{\nabla}) \|\tilde{\nabla} - \nabla\|_1 + \max_{k=1,2} \frac{|\pi_k - \hat{\pi}_k|}{m_0} + \sqrt{\frac{\log p}{Nm_0^2}} \right).$$

Lemma 8. Under the assumptions of Theorem 3, there exists some constant $C_z > 0$ depending on $c_m, C_m, C_\pi, C_\mu, C_{TS}$ and C_e such that with probability at least $1 - O(p^{-L})$ we have

uniformly for all i = 1, ..., N

$$\left| \tilde{Z}_{i} - Z_{i} \right| \leq \frac{1}{M_{i}} \left| \log \left(\frac{\hat{\pi}_{1} \pi_{2}}{\hat{\pi}_{2} \pi_{1}} \right) \right| + \left| \bar{X}_{i}^{T} \left(\tilde{\beta} - \beta \right) \right| + \frac{1}{M_{i}} \left| \sum_{j=1}^{M_{i}} X_{ij}^{T} \left(\tilde{\nabla} - \nabla \right) X_{ij} / 2 \right|$$

$$\leq C_{z} \left((1 + U_{\beta}) \| \tilde{\beta} - \beta \|_{1} + (1 + U_{\nabla}) \| \tilde{\nabla} - \nabla \|_{1} + \max_{k=1,2} \frac{|\pi_{k} - \hat{\pi}_{k}|}{m_{0}} \right), \quad (S2.39)$$

where U_{β} satisfies

$$U_{\beta} = \begin{cases} \sqrt{\frac{\log p}{m_0}} & \text{if } \nu > 1\\ \sqrt{\frac{\log p \log^2 m_0}{m_0}} & \text{if } \nu = 1\\ \sqrt{\frac{\log p}{m_0^{2\nu - 1}}} & \text{if } 1/2 < \nu < 1 \end{cases},$$

and U_{∇} satisfies

$$U_{\nabla} = \begin{cases} \frac{\log p}{m_0} & \text{if } \nu > 1 \\ \frac{\log p \log^2 m_0}{m_0} & \text{if } \nu = 1 \\ \frac{\log p}{m_0^{2\nu - 1}} & \text{if } 1/2 < \nu < 1 \end{cases}$$

Indeed, the conclusion (S2.39) is valid with the same probability $1 - O(p^{-L})$ conditioning on any realization of $\{\mathcal{Y}_i\}_{i=1}^N$ and $\{M_i\}_{i=1}^N$.

Proof of Theorem 4

Proof. By inspecting the proof of Theorem 6, one realizes that the proof of Theorem 4 is almost identical to that of Theorem 6 with ϕ_B , β_0 , Ξ_N , κ_N , $F_{k,m}$ and R_B being replaced by their counterparts $\phi_{B,TS}$, $\beta_{0,TS}$, $\Xi_{N,TS}$, $\kappa_{N,TS}$, $F_{k,m,TS}$ and $R_{B,TS}$ under the time series structure respectively. Therefore, we omit the proof details.

S3. Proofs of Supporting Lemmas

Proof of Lemma 1

Proof. Recall $n_1 = \sum_{i=1}^N M_i \mathbb{I}\{\mathcal{Y}_i = 1\}$ with $\mathbb{I}\{\mathcal{Y}_i = 1\}$ i.i.d. Bernoulli with probability $\pi_1 \in [C_\pi, 1 - C_\pi]$ and $M_i \in [c_m m_0, C_m m_0]$ with probability 1. Hoeffding's inequality (e.g. Vershynin, 2012, Proposition 5.10) implies that there exists some constant C' depending on C_π and L only such that (iv) holds, i.e. $|\pi_1 - \hat{\pi}_1| \leq C' \sqrt{\frac{\log p}{N}}$ with probability at least $1 - p^{-L}$. Consequently, $n_1 \geq cNm_0$ for some constant c depending on c_m, C_π and L with probability at least $1 - p^{-L}$ given $\log p \leq c_0 N$ and Condition 3. Similar results apply to $\hat{\pi}_2$ and n_2 . From now on, we condition on the above event and only need to show (i)-(iii) hold with probability at least $1 - p^{-L}$.

Since $\Sigma_k^{-1/2}(\hat{\mu}_k - \mu_k) \sim N(0, \frac{1}{n_k}I_p)$, the tail probability of Chi-squared distribution (Laurent and Massart, 2000, e.g.) implies that for any 0 < t < 1, $\text{pr}(|\|\sqrt{n_k}\Sigma_k^{-1/2}(\hat{\mu}_k - \mu_k)\|^2/p - 1| \ge t) \le 2\exp(pt^2/8)$. Hence, by picking a small t (e.g. t = 0.1) as well as Condition 1 and $n_k > cNm_0$, we obtain the result (ii) holds with probability at least $1 - O(p^{-L})$.

In addition, it follows from the Davidson-Szarek bound (e.g. Davidson and Szarek, 2001, Theorem II.7) that for each k, there exists some constant C>0 depending on C_e, L such that $\|\Sigma_k - \hat{\Sigma}_k\|_{\ell_2} < C\sqrt{p/(Nm_0)}$ with probability at least $1-2p^{-L}$, given Condition 1 and the fact $p < c_0Nm_0$ with a sufficiently small c_0 . Here $\|\cdot\|_{\ell_2}$ denotes the matrix spectral norm. Consequently, the assumption $p < c_0Nm_0$ and Condition 1, together with a union bound argument, implies the result (i). Result (iv) also follows, noting that $\|\cdot\|_F \leq \sqrt{p} \|\cdot\|_{\ell_2}$.

Proof of Lemma 2

Proof. Recall that $n_k = \sum_{i=1}^N M_i \mathbb{1}\{\mathcal{Y}_i = k\}$ denote the total sample size for Class k = 1, 2. From now on, we condition on n_1 and n_2 . Write $X_{ij} = \mathbb{E}X_{ij} + U_{ij}$, where $U_{ij} \sim N(0, \Sigma_{\mathcal{Y}_i})$. Then we have $\hat{\Sigma}_k = (\frac{1}{n_k} \sum_{(i,j):\mathcal{Y}_i = k} U_{ij} U_{ij}^T) - (\mu_k - \hat{\mu}_k)(\mu_k - \hat{\mu}_k)^T$. Since $\hat{\mu}_k - \mu_k \sim N(0, \frac{1}{n_k} \Sigma_k)$, tail probability of normal distribution with union bound implies that for any L > 0, there exists some constant $C_1 > 0$ depending on L only such that for k = 1, 2,

$$\operatorname{pr}(\|\hat{\mu}_k - \mu_k\|_{\infty} \ge C_1 \sqrt{\frac{(\max_j \sigma_{k,jj}) \log p}{n_k}}) \le p^{-L}.$$
 (S3.40)

Moreover, since $\mathbb{E}\frac{1}{n_k}\sum_{(i,j):\mathcal{Y}_i=k}U_{ij}U_{ij}^T=\Sigma_k$ and each entry of $U_{ij}U_{ij}^T$ is sub-exponentially distributed, Bernstein's inequality (e.g. Vershynin, 2012, Proposition 5.16) with union bound implies that there exists some constant $C_2>0$ depending on L such that

$$\operatorname{pr}(\|\frac{1}{n_k} \sum_{(i,j):\mathcal{Y}_i = k} U_{ij} U_{ij}^T - \Sigma_k\|_{\infty} \ge C_2 \max_j \sigma_{k,jj} \left(\sqrt{\frac{\log p}{n_k}} + \frac{\log p}{n_k}\right) \le p^{-L}.$$
 (S3.41)

Combining (S3.40) and (S3.41) and the fact that $M_i \in [c_m m_0, C_m m_0]$, we have obtained both results (i) and (ii) of the first part of Lemma 2 with probability at least $1-4p^{-L}$, where the constant C' > 0 depends on c_m, C_e and L only.

We move to the second part of Lemma 2. Note the distribution of each X_{ij} is independent of N_k and n_k . We follow the same argument on bounding n_1 and n_2 as that at the beginning of the proof of Lemma 1. In particular, given $\log p \leq c_0 N$, we have $\operatorname{pr}(n_k \geq cNm_0) = 1 - p^{-L}$ for k = 1, 2 and some constant c > 0. Then both results (i) and (ii) of the second part of Lemma 2 immediately follow from the first part of Lemma 2 and a union bound argument.

Proof of Lemma 3

Proof. We follow the same argument on bounding n_1 and n_2 as that at the beginning of the proof of Lemma 1. In particular, given $\log p \leq c_0 N$, we have $\operatorname{pr}(n_k \geq cNm_0) = 1 - p^{-L}$ for k = 1, 2 and some constant c > 0.

Write $X_{ij} = \mathbb{E}X_{ij} + U_{ij}$, where $U_{ij} \sim N(0, \Sigma_{y_i})$. We have $\hat{\Sigma}_k = (\frac{1}{n_k} \sum_{(i,j): y_i = k} U_{ij} U_{ij}^T) - (\mu_k - \hat{\mu}_k)(\mu_k - \hat{\mu}_k)^T$. Result (i) of Lemma 2 implies that there exists some constant $C_1 > 0$ such that

$$\operatorname{pr}(\|\hat{\mu}_k - \mu_k\|_{\infty} \ge C_1 \sqrt{\frac{\log p}{Nm_0}}) = O(p^{-L}).$$
 (S3.42)

According to our assumptions, we have $\|\Sigma_k^{-1}\mu_k\| \leq \lambda_{\min}^{-1}(\Sigma_k)\|\mu_k\| \leq C_e C_\mu$. We condition on n_1 and n_2 . Then the normality of $\hat{\mu}_k - \mu_k \sim N(0, \Sigma_k/n_k)$ yields that for k = 1, 2 and some constant C'' depending on L only, we have $\left| (\mu_k - \hat{\mu}_k)^T \Sigma_k^{-1} \mu_k \right| \geq C'' \lambda_{\max}(\Sigma_k) C_e C_\mu \sqrt{\frac{\log p}{n_k}}$ with probability at most p^{-L} . Taking union bound with the event $n_k \geq cNm_0$, we obtain that there exists some constant $C'_2 > 0$ such that

$$\operatorname{pr}(\left| (\mu_k - \hat{\mu}_k)^T \Sigma_k^{-1} \mu_k \right| \ge C_2' \sqrt{\frac{\log p}{N m_0}}) \le 2p^{-L}.$$
 (S3.43)

Therefore, equations (S3.42)-(S3.43) imply that here exists some constant $C_2 > 0$ such that with probability $1 - O(p^{-L})$,

$$\|(\mu_k - \hat{\mu}_k)(\mu_k - \hat{\mu}_k)^T \beta_k\|_{\infty} < C_2 \frac{\log p}{Nm_0}.$$
 (S3.44)

By our choice of $\lambda_{2,N}$, we have that $\lambda_{2,N}/2 > (C_1 + C_2 + C_2')\sqrt{(\log p)/(Nm_0)}$. Consequently, given equations (S3.42)-(S3.44), decomposition of Σ_k and $\log p = o(N)$, to conclude (β_1, β_2) is feasible, i.e. $\|\hat{\Sigma}_k \beta_k - \hat{\mu}_k\|_{\infty} < \lambda_{2,N}, \ k = 1, 2$, we only need to show with probability

 $1 - O(p^{-L})$ that

$$\|\left(\frac{1}{n_k} \sum_{(i,j): \mathcal{Y}_i = k} U_{ij} U_{ij}^T\right) \Sigma_k^{-1} \mu_k - \mu_k \|_{\infty} < \frac{1}{2} \lambda_{2,N}.$$
 (S3.45)

Note that the rth coordinate is $\frac{1}{n_k} \sum_{(i,j):\mathcal{Y}_i=k} \left(U_{ij,r} U_{ij}^T \Sigma_k^{-1} \mu_k - \mu_{k,r} \right)$, the sum of i.i.d. centered sub-exponential variable since each summand is the product of two normal variables $U_{i,j}$ and $U_i^T \Sigma_k^{-1} \mu_k$. Moreover, the sub-exponential variable has constant parameter since $U_{ij}^T \Sigma_k^{-1} \mu_k$ and $U_{ij,r}$ have bounded variance. Thus Bernstein's inequality (e.g. Vershynin, 2012, Proposition 5.16) with union bound over all coordinates and the event $n_k \geq cNm_0$ implies that there exists some constant $C_3 > 0$ such that (we also used that $\log p \leq c_0 N$ when applying the Bernstein's inequality)

$$\operatorname{pr}(\|(\frac{1}{n_k} \sum_{(i,j): \mathcal{Y}_i = k} U_{ij} U_{ij}^T) \Sigma_k^{-1} \mu_k - \mu_k\|_{\infty} > C_3 \sqrt{\frac{\log p}{N m_0}}) \le 2p^{-L}.$$
 (S3.46)

By picking a large constant C' in our choice of $\lambda_{2,N}$, we obtain $\lambda_{2,N}/2 > C_3\sqrt{(\log p)/(Nm_0)}$, which completes the proof of (S3.45).

Proof of Lemma 5

Proof. It is sufficient to show that for any realization of $\{\mathcal{Y}_i\}_{i=1}^N$ and $\{M_i\}_{i=1}^N$, equation (S2.28) is valid for each i with probability at least $1 - O(p^{-L-1})$. Indeed, this fact, together with the union bound argument and $p \geq N$ implies the desired result. The first inequality of (S2.28) follows from the definitions of \tilde{Z}_i and Z_i directly. We show the second inequality holds in the remaining of proof with probability at least $1 - O(p^{-L-1})$ for the fixed i. Without loss of generality, we assume $\mathcal{Y}_i = 1$ and $M_i = m_0 c_m$.

Recall that the initial estimators satisfy $\max_{k=1,2} |\pi_k - \hat{\pi}_k| \leq C_p$ with a sufficiently small constant C_p . Consequently, we have that $\hat{\pi}_1, \hat{\pi}_2 \in [C_\pi/2, 1 - C_\pi/2]$ by Condition 3, which

further yields $\frac{1}{m_0 c_m} \left| \log \left(\frac{\hat{\pi}_1 \pi_2}{\hat{\pi}_2 \pi_1} \right) \right| \leq C_{z1} \max_{k=1,2} |\pi_k - \hat{\pi}_k| / m_0$ with some universal constant C_{z1} depending on c_m and C_{π} only by the boundedness of $\hat{\pi}_1 / \hat{\pi}_2$.

To deal with the term $|\bar{X}_i^T(\tilde{\beta}-\beta)|$, we note that $\bar{X}_i \sim N(\mu_1, \Sigma_1/(m_0c_m))$, which implies that $|\bar{X}_i^T(\tilde{\beta}-\beta)| \leq \|\tilde{\beta}-\beta\| \cdot \|\mu_1\| + \|\tilde{\beta}-\beta\| (C_e/(m_0c_m))^{1/2} |D|$, where $D \sim N(0,1)$. According to the tail probability of standard normal distribution, we obtain that with probability at least $1-O(p^{-L-1})$, that $|D| \leq C_z' \sqrt{\log p}$ where C_z' only depends on L. This fact, together with the assumption $\|\mu_1\| \leq C_\mu$ further implies that $|\bar{X}_i^T(\tilde{\beta}-\beta)| \leq C_{z2} \|\tilde{\beta}-\beta\| (1+\sqrt{(\log p)/m_0})$ with probability $1-O(p^{-L-1})$, where $C_{z2} = ((C_e/c_m)^{1/2} C_z' + C_\mu)$.

Finally, we provide an upper bound for $\frac{1}{M_i} \left| \sum_{j=1}^{M_i} X_{ij}^T (\tilde{\nabla} - \nabla) X_{ij} / 2 \right|$. Since X_{i1}, \dots, X_{iM_i} are i.i.d. copies of $N(\mu_1, \Sigma_1)$, we naturally decompose it into three terms as follows with $U_{ij} := X_{ij} - \mu_1 \sim N(0, \Sigma_1)$

$$\frac{1}{M_{i}} \left| \sum_{j=1}^{M_{i}} X_{ij}^{T} \left(\tilde{\nabla} - \nabla \right) X_{ij} / 2 \right| \\
\leq \frac{1}{M_{i}} \left| \sum_{j=1}^{M_{i}} U_{ij}^{T} \left(\tilde{\nabla} - \nabla \right) U_{ij} / 2 \right| + \left| \mu_{1}^{T} \left(\tilde{\nabla} - \nabla \right) \mu_{1} / 2 \right| + \frac{1}{M_{i}} \left| \sum_{j=1}^{M_{i}} \mu_{1}^{T} \left(\tilde{\nabla} - \nabla \right) U_{ij} \right| \\
\leq \frac{1}{M_{i}} \left| \sum_{j=1}^{M_{i}} U_{ij}^{T} \left(\tilde{\nabla} - \nabla \right) U_{ij} / 2 \right| + \left| \mu_{1}^{T} \left(\tilde{\nabla} - \nabla \right) \mu_{1} / 2 \right| + \frac{1}{M_{i}} \left| \sum_{j=1}^{M_{i}} \mu_{1}^{T} \left(\tilde{\nabla} - \nabla \right) U_{ij} \right| \\
\leq \frac{1}{M_{i}} \left| \sum_{j=1}^{M_{i}} U_{ij}^{T} \left(\tilde{\nabla} - \nabla \right) U_{ij} / 2 \right| + \left| \mu_{1}^{T} \left(\tilde{\nabla} - \nabla \right) \mu_{1} / 2 \right| + \frac{1}{M_{i}} \left| \sum_{j=1}^{M_{i}} \mu_{1}^{T} \left(\tilde{\nabla} - \nabla \right) U_{ij} / 2 \right| \\
\leq \frac{1}{M_{i}} \left| \sum_{j=1}^{M_{i}} U_{ij}^{T} \left(\tilde{\nabla} - \nabla \right) U_{ij} / 2 \right| + \left| \mu_{1}^{T} \left(\tilde{\nabla} - \nabla \right) \mu_{1} / 2 \right| + \frac{1}{M_{i}} \left| \sum_{j=1}^{M_{i}} \mu_{1}^{T} \left(\tilde{\nabla} - \nabla \right) U_{ij} / 2 \right| \\
\leq \frac{1}{M_{i}} \left| \sum_{j=1}^{M_{i}} U_{ij}^{T} \left(\tilde{\nabla} - \nabla \right) U_{ij} / 2 \right| + \left| \mu_{1}^{T} \left(\tilde{\nabla} - \nabla \right) \mu_{1} / 2 \right| + \frac{1}{M_{i}} \left| \sum_{j=1}^{M_{i}} \mu_{1}^{T} \left(\tilde{\nabla} - \nabla \right) U_{ij} / 2 \right|$$

We deal with these three terms individually. First of all, $|\mu_1^T(\tilde{\nabla} - \nabla)\mu_1/2| \leq C_{\mu}^2 ||\tilde{\nabla} - \nabla|\mu_1/2| \leq$

$$\frac{1}{M_i} \left| \sum_{j=1}^{M_i} \mu_1^T \left(\tilde{\nabla} - \nabla \right) U_{ij} \right| \leq \left(\mu_1^T \left(\tilde{\nabla} - \nabla \right) \Sigma_1 \left(\tilde{\nabla} - \nabla \right) \mu_1 / (m_0 c_m) \right)^{1/2} C_z'' \sqrt{\log p} \\
\leq C_\mu C_z' \left(C_e / c_m \right)^{1/2} \|\tilde{\nabla} - \nabla\|_1 \sqrt{\frac{\log p}{m_0}},$$

where we have used tail probability of standard normal distribution and the last inequality

follows from Condition 1. Third, by Hölder's inequality, we have

$$\frac{1}{M_i} \left| \sum_{j=1}^{M_i} U_{ij}^T \left(\tilde{\nabla} - \nabla \right) U_{ij} / 2 \right| = \left| \operatorname{tr} \left(\left(\tilde{\nabla} - \nabla \right) \sum_{j=1}^{M_i} U_{ij}^T U_{ij} / M_i \right) / 2 \right| \\
\leq \frac{1}{2} \left\| \tilde{\nabla} - \nabla \right\|_1 \left\| \sum_{j=1}^{M_i} U_{ij}^T U_{ij} / M_i \right\|_{\infty}.$$

Since each entry of $\sum_{j=1}^{M_i} U_{ij}^T U_{ij} / M_i - \Sigma_1$ is the sum of centered sub-exponential variable with bounded parameter. The Bernstein's inequality (e.g. Vershynin, 2012, Proposition 5.16) with union bound over all p^2 entries implies that there exists some constant $C_z'' > 0$ depending on L and C_e only such that $\left\|\sum_{j=1}^{M_i} U_{ij}^T U_{ij} / M_i - \Sigma_1\right\|_{\infty} \leq C_z'' \left(\sqrt{\frac{\log p}{c_m m_0}} + \frac{\log p}{c_m m_0}\right)$ with probability at least $1 - O(p^{-L-1})$. Therefore, we obtain that with probability $1 - O(p^{-L-1})$,

$$\frac{1}{M_i} \left| \sum_{j=1}^{M_i} U_{ij}^T \left(\tilde{\nabla} - \nabla \right) U_{ij} / 2 \right| \le \left(C_z'' \left(\sqrt{\frac{\log p}{c_m m_0}} + \frac{\log p}{c_m m_0} \right) + C_e \right) \|\tilde{\nabla} - \nabla\|_1 / 2,$$

where we have used $\|\Sigma_1\|_{\infty} \leq C_e$ by Condition 1. Combining the upper bounds of three terms above, we finally obtain that with probability $1 - O(p^{-L-1})$,

$$\frac{1}{M_{i}} \left| \sum_{j=1}^{M_{i}} X_{ij}^{T} \left(\tilde{\nabla} - \nabla \right) X_{ij} / 2 \right| \leq C'_{z3} \left(\sqrt{\frac{\log p}{m_{0}}} + \frac{\log p}{m_{0}} + 1 \right) \|\tilde{\nabla} - \nabla\|_{1} \\
\leq C_{z3} \left(\frac{\log p}{m_{0}} + 1 \right) \|\tilde{\nabla} - \nabla\|_{1},$$

where constant $C'_{z3} = C_{\mu}^2/2 + C_{\mu}C'_{z} (C_{e}/c_{m})^{1/2} + (C_{e} + C''_{z}/\sqrt{c_{m}} + C''_{z}/c_{m})/2$ and $C_{z3} = 2C'_{z3}$. To complete our proof, we combine all bounds for $\frac{1}{m_{0}c_{m}} \left| \log \left(\frac{\hat{\pi}_{1}\pi_{2}}{\hat{\pi}_{2}\pi_{1}} \right) \right|, |\bar{X}_{i}^{T}(\tilde{\beta} - \beta)|$ and $\frac{1}{M_{i}} |\sum_{j=1}^{M_{i}} X_{ij}^{T}(\tilde{\nabla} - \nabla)X_{ij}/2|$ with $C_{z} = C_{z1} + C_{z2} + C_{z3}$.

Proof of Lemma 6

Proof. We show the first part of Lemma 6 in this proof. The second part of Lemma 6 immediately follows from the first part, that $\log p \leq c_0 N$, and the fact that $\operatorname{pr}(n_k \geq c N m_0) =$

 $1 - p^{-L}$ for k = 1, 2 and some constant c > 0, which is obtained from the argument at the beginning of the proof of Lemma 1.

In this proof, we need the following technical result, which is a direct consequence of Lemma VI.1 in Chen et al. (2016).

Lemma 9 (Chen et al. (2016)). Let $\nu > 1/2$ and $(a_t)_{t \in \mathbb{Z}}$ be a real sequence such that $a_t \leq C_{TS}(1+t)^{-\nu}$ for $t \geq 0$ and $a_t = 0$ if t < 0. Let $\gamma_l = \sum_{t=0}^{\infty} |a_t a_{t+l}|$. Then (i) $\gamma_l = O(l^{-\nu})$ ($O(l^{-1} \log l)$ and $O(l^{1-2\nu})$) and $\sum_{k=0}^{l} \gamma_k = O(1)$ ($O(\log^2 l)$ and $O(l^{2-2\nu})$) hold for $\nu > 1$ ($\nu = 1$ and $1/2 < \nu < 1$ respectively); (ii) $\sum_{k=0}^{l} \gamma_k^2 = O(1)$ ($O(\log l)$ and $O(l^{3-4\nu})$) hold for $\nu > 3/4$ ($\nu = 3/4$ and $1/2 < \nu < 3/4$ respectively).

Without loss of generality, we assume that the first N_1 sets are from Class 1 (i.e., $\mathcal{Y}_i = 1$ for $i = 1, ..., N_1$) and only prove results (i)-(ii) for Class 1. We first show result (i), i.e., bound the term $\|\mu_1 - \hat{\mu}_1\|_{\infty}$. In the following, we bound each entry of $\mu_1 - \hat{\mu}_1$ and then take a union bound argument to finish the proof. To bound the lth entry (l = 1, ..., p), i.e., $|\mu_{1l} - \hat{\mu}_{1l}|$, we collect the lth entry $X_{ij,l}$ of each observation X_{ij} , $i = 1, ..., N_1$, $j = 1, ..., M_i$ and observe that its centered version can be denoted according to the vector linear process (S1.1) as

$$(X_{1M_1,l},...,X_{11,l};X_{2M_2,l},...,X_{21,l};...;X_{N_1M_{N_1},l},...,X_{N_11,l})^T - (\mu_{1l},...,\mu_{1l})^T = \mathbf{A}^{(l)}\boldsymbol{\xi}, \quad (S3.48)$$

where
$$\boldsymbol{\xi} = (\xi_{1M_1}, \xi_{1(M_1-1)}...; \xi_{2M_2}, \xi_{2(M_2-1)}...; ...; \xi_{N_1M_{N_1}}, \xi_{N_1(M_{N_1}-1)}...)^T$$
 with i.i.d. $N(0,1)$ en-

tries, and $\mathbf{A}^{(l)}$ is a block diagonal matrix,

$$\mathbf{A}^{(l)} = egin{bmatrix} \mathbf{A}^{(l),1} & 0 & 0 & 0 \ 0 & \mathbf{A}^{(l),2} & 0 & 0 \ dots & dots & \ddots & \ 0 & 0 & 0 & \mathbf{A}^{(l),N_1} \end{bmatrix},$$

in which the i the block $(i = 1, ..., N_1)$ $\mathbf{A}^{(l),i}$ has the following form

$$\mathbf{A}^{(l),i} = \begin{bmatrix} A_{10,l} & A_{11,l} & A_{12,l} & \dots & A_{1(M_i-1),l} & A_{1M_i,l} & \dots \\ 0 & A_{10,l} & A_{11,l} & \dots & A_{1(M_i-2),l} & A_{1(M_i-1),l} & \dots \\ 0 & 0 & A_{10,l} & \dots & A_{1(M_i-3),l} & A_{1(M_i-2),l} & \dots \\ \vdots & \vdots & \vdots & \ddots & \vdots & \vdots & \vdots \\ 0 & 0 & 0 & \dots & A_{10,l} & A_{11,l} & \dots \end{bmatrix}.$$

In the above representation, $A_{1t,l}$ denotes the lth row of the coefficient matrix A_{1t} defined in our vector linear process (S1.1). Given (S3.48), one immediately obtains that

$$\mu_1 - \hat{\mu}_1 \sim N\left(0, \mathbf{1}^T \mathbf{A}^{(l)} \left(\mathbf{A}^{(l)}\right)^T \mathbf{1}/n_1^2\right),$$
 (S3.49)

where $n_1 = \sum_{i=1}^{N_1} M_i$ denote the total sample size for Class 1, and 1 denotes the n_1 dimensional vector with each entry being 1.

It remains to bound the variance in (S3.49) for different value of $\nu > 1/2$. To this end, we note that

$$\mathbf{1}^T\mathbf{A}^{(l)}\left(\mathbf{A}^{(l)}\right)^T\mathbf{1} = \sum_{i=1}^{N_1}\mathbf{1}^T\mathbf{A}^{(l),i}\left(\mathbf{A}^{(l),i}\right)^T\mathbf{1} := \sum_{i=1}^{N_1}\mathbf{1}^T\Gamma^{(l),i}\mathbf{1},$$

where we set $\Gamma^{(l),i} = \mathbf{A}^{(l),i} \left(\mathbf{A}^{(l),i}\right)^T$ and $\mathbf{1}$ in the *i*th summand denotes the M_i -dimensional vector with each entry being 1 respectively. Due to the time series structure, the matrix

 $\Gamma^{(l),i}$ is a M_i -dimensional Toeplitz matrix with elements $(\gamma_j^l)_{j=0}^{M_i-1}$, where

$$|\gamma_{j}^{l}| = \left| \sum_{t=0}^{\infty} A_{1t,l} \left(A_{1(t+j),l} \right)^{T} \right|$$

$$\leq \sum_{t=0}^{\infty} \left(\left(\sum_{k=1}^{p} a_{1t,lk}^{2} \right)^{1/2} \left(\sum_{k=1}^{p} a_{1(t+j),lk}^{2} \right)^{1/2} \right)$$

$$\leq C\zeta_{j}, \tag{S3.50}$$

where C>0 is some constant, $\zeta_j=j^{-\nu}$ $(j^{-1}\log j \text{ and } j^{1-2\nu})$ for $\nu>1$ $(\nu=1 \text{ and } 1/2<\nu<1 \text{ respectively})$. The first inequality above follows from Cauchy-Schwarz inequality and the second inequality is due to the decay condition of the coefficient matrix in (S1.2) and Lemma 9 (i). Consequently, we can bound the variance as follows, noting that $n_1>c_mN_1m_0$ by Condition 3,

$$\frac{\mathbf{1}^{T} \mathbf{A}^{(l)} \left(\mathbf{A}^{(l)}\right)^{T} \mathbf{1}}{n_{1}^{2}} \leq \frac{\sum_{i=1}^{N_{1}} M_{i} \sum_{j=0}^{M_{i}-1} \zeta_{j}}{(c_{m} N_{1} m_{0})^{2}}$$

$$\leq \frac{C_{m} N_{1} m_{0} \sum_{j=0}^{C_{m} m_{0}-1} \zeta_{j}}{(c_{m} N_{1} m_{0})^{2}} \leq \begin{cases} C \frac{1}{N_{1} m_{0}} & \text{if } \nu > 1\\ C \frac{\log^{2} m_{0}}{N_{1} m_{0}} & \text{if } \nu = 1\\ C \frac{1}{N_{1} m_{0}^{2\nu-1}} & \text{if } 1/2 < \nu < 1 \end{cases},$$

where the last inequality follows from Lemma 9 (i). In the end, the result (i) of the first part immediately follows from the above variance bound and the tail probability of normal distribution with a union bound argument.

Now we turn to the result (ii). In the following, we bound each entry of $\Sigma_1 - \hat{\Sigma}_1$ and then take a union bound argument to finish the proof. To bound the lkth entry (l, k = 1, ..., p), i.e., $|\sigma_{1,lk} - \hat{\sigma}_{1,lk}|$, we note that

$$\sigma_{1,lk} - \hat{\sigma}_{1,lk} = \frac{1}{n_1} \left(\boldsymbol{\xi}^T \left(\mathbf{A}^{(l)} \right)^T \mathbf{A}^{(k)} \boldsymbol{\xi} - \mathbb{E} \boldsymbol{\xi}^T \left(\mathbf{A}^{(l)} \right)^T \mathbf{A}^{(k)} \boldsymbol{\xi} \right) - (\mu_{1l} - \hat{\mu}_{1l})(\mu_{1k} - \hat{\mu}_{1k}) := T_1 + T_2,$$
(S3.51)

where the second term can be bounded with probability at least $1 - O(p^{-(L+2)})$ using the result (i) shown above, that is,

$$|T_2| \le \begin{cases} C\frac{\log p}{N_1 m_0} & \text{if } \nu > 1\\ C\frac{\log p \log^2 m_0}{N_1 m_0} & \text{if } \nu = 1\\ C\frac{\log p}{N_1 m_0^{2\nu - 1}} & \text{if } 1/2 < \nu < 1 \end{cases}$$

It remains to bound the first term $|T_1|$. To this end, we apply the Hanson-Wright inequality (e.g. Rudelson and Vershynin, 2013, Theorem 1.1) since ξ contains i.i.d N(0,1) entries. Note that by Condition 3, we have $c_m m_0 \leq M_i \leq C_m m_0$. Therefore,

$$pr(|T_1| \ge x)$$

$$\le 2 exp\left(-C min\left\{\|\left(\mathbf{A}^{(l)}\right)^T \mathbf{A}^{(k)}\|\right)_F^{-2} x^2 N_1^2 m_0^2, \lambda_{max}^{-1} \left(\left(\mathbf{A}^{(l)}\right)^T \mathbf{A}^{(k)}\right) x N_1 m_0\right\}\right),$$
(S3.52)

where $\lambda_{\max}(\cdot)$ denotes the largest singular value. In what follows, we bound $\|\left(\mathbf{A}^{(l)}\right)^T\mathbf{A}^{(k)}\|_F^2$ and $\lambda_{\max}\left(\left(\mathbf{A}^{(l)}\right)^T\mathbf{A}^{(k)}\right)$ separately.

To bound the first term, we note that by Cauchy-Schwarz inequality,

$$\|\left(\mathbf{A}^{(l)}\right)^{T}\mathbf{A}^{(k)}\|_{F}^{2} = \operatorname{trace}\left(\mathbf{A}^{(l)}\left(\mathbf{A}^{(l)}\right)^{T}\mathbf{A}^{(k)}\left(\mathbf{A}^{(k)}\right)^{T}\right) \leq \|\Gamma^{(l)}\|_{F}\|\Gamma^{(k)}\|_{F}, \tag{S3.53}$$

where we set $\Gamma^{(l)} = \mathbf{A}^{(l)} (\mathbf{A}^{(l)})^T$. In addition, we have

$$\|\Gamma^{(l)}\|_{F}^{2} = \sum_{i=1}^{N_{1}} \|\Gamma^{(l),i}\|_{F}^{2}$$

$$= \sum_{i=1}^{N_{1}} (M_{i}(\gamma_{0}^{l})^{2} + 2(M_{i} - 1)(\gamma_{1}^{l})^{2} + \dots + 2(\gamma_{M_{i-1}}^{l})^{2})$$

$$\leq CN_{1}m_{0} \sum_{j=0}^{C_{m}m_{0}-1} (\gamma_{j}^{l})^{2} \leq \begin{cases} CN_{1}m_{0} & \text{if } \nu > 3/4\\ CN_{1}m_{0}\log m_{0} & \text{if } \nu = 3/4\\ CN_{1}m_{0}^{4-4\nu} & \text{if } 1/2 < \nu < 3/4 \end{cases}$$
(S3.54)

where the last inequality follows from Lemma 9 (ii).

To bound the second term, we note that

$$\lambda_{\max}\left(\left(\mathbf{A}^{(l)}\right)^{T}\mathbf{A}^{(k)}\right) \leq \lambda_{\max}\left(\Gamma^{(l)}\right)^{1/2}\lambda_{\max}\left(\Gamma^{(k)}\right)^{1/2}.$$
 (S3.55)

In addition, due to the block structure of $\Gamma^{(l)}$, we have

$$\lambda_{\max} \left(\Gamma^{(l)} \right) = \max_{i=1,\dots,N_1} \left\{ \lambda_{\max} \left(\Gamma^{(l),i} \right) \right\} \le 2 \sum_{j=0}^{C_m m_0} \gamma_j^{(l)} \le \begin{cases} C & \text{if } \nu > 1 \\ C \log m_0 & \text{if } \nu = 1 \\ C m_0^{2-2\nu} & \text{if } 1/2 < \nu < 1 \end{cases}$$
(S3.56)

where the last inequality is due to Lemma 9 (i).

Plugging equations (S3.53)-(S3.56) into equation (S3.52), we obtain that with probability at least $1 - O(p^{-(L+2)})$,

$$|T_1| \le \begin{cases} C\left(\sqrt{\frac{\log p}{N_k m_0}} + \frac{\log p}{N_k m_0}\right) & \text{if } \nu > 1\\ C\left(\sqrt{\frac{\log p}{N_k m_0}} + \frac{\log p \log^2 m_0}{N_k m_0}\right) & \text{if } \nu = 1\\ C\left(\sqrt{\frac{\log p}{N_k m_0}} + \frac{\log p}{N_k m_0^{2\nu - 1}}\right) & \text{if } 3/4 < \nu < 1\\ C\left(\sqrt{\frac{\log p \log m_0}{N_k m_0}} + \frac{\log p}{N_k m_0^{1/2}}\right) & \text{if } \nu = 3/4\\ C\left(\sqrt{\frac{\log p \log m_0}{N_k m_0}} + \frac{\log p}{N_k m_0^{1/2}}\right) & \text{if } 1/2 < \nu < 3/4 \end{cases}$$

In the end, the result (ii) of the first part immediately follows from a union bound argument by plugging the bounds of T_1 and T_2 above into equation (S3.51). We point out that the upper bound of T_1 dominates that of T_2 . Therefore, we complete the proof.

Proof of Lemma 7

Proof. The proof of this lemma is essentially similar to that of Lemma 3. Recall that $\|\beta_k\|_1 \le C_{\beta}$ for k = 1, 2. Therefore, by Hölder's inequality we have

$$\left\| \hat{\Sigma}_{k} \beta_{k} - \hat{\mu}_{k} \right\|_{\infty}$$

$$\leq \left\| \hat{\Sigma}_{k} - \Sigma_{k} \right\|_{\infty} \left\| \beta_{k} \right\|_{1} + \left\| \mu_{k} - \hat{\mu}_{k} \right\|_{\infty}$$

$$\leq \left\| \hat{\Sigma}_{k} - \Sigma_{k} \right\|_{\infty} C_{\beta} + \left\| \mu_{k} - \hat{\mu}_{k} \right\|_{\infty}.$$

Consequently, the fact that (β_1, β_2) is feasible with probability at least $1 - O(p^{-L})$ immediately follows from our choice of $\lambda_{2,N}$, the fact that $\log p \leq c_0 N$ and results (i)-(ii) in the second part of Lemma 6. It is worthwhile to point out that according to the fact $\log p \leq c_0 N$ and the bounds provided in Lemma 6, $\|\hat{\Sigma}_k \beta_k - \hat{\mu}_k\|_{\infty}$ is dominated by the term $\|\mu_k - \hat{\mu}_k\|_{\infty}$. \square

Proof of Lemma 8

Proof. The proof of this lemma is similar to that of Lemma 5. We only highlight the main differences briefly below. The first inequality follows from the definitions of \tilde{Z}_i and Z_i directly. We show the second inequality holds below with probability at least $1 - O(p^{-(L+1)})$ for the fixed i. Without loss of generality, we assume $\mathcal{Y}_i = 1$ and $M_i = m_0 c_m$.

Following the lines in the proof of Lemma 5, we still can show that $\frac{1}{m_0 c_m} \left| \log \left(\frac{\hat{\pi}_1 \pi_2}{\hat{\pi}_2 \pi_1} \right) \right| \le C_{z1} \max_{k=1,2} |\pi_k - \hat{\pi}_k| / m_0$ with some constant C_{z1} .

To deal with the term $|\bar{X}_i^T(\tilde{\beta}-\beta)|$, we note that with probability at least $1-O(p^{-L-1})$

$$|\bar{X}_{i}^{T}(\tilde{\beta} - \beta)| \leq ||\bar{X}_{i}||_{\infty} ||\tilde{\beta} - \beta||_{1}$$

$$\leq (||\mu_{1}||_{\infty} + U_{\beta})||\tilde{\beta} - \beta||_{1}$$

$$\leq C(1 + U_{\beta})||\tilde{\beta} - \beta||_{1}, \qquad (S3.57)$$

where the first inequity is due to Cauchy-Schwarz inequality, the second one follows from result (i) in the first part of Lemma 6 with $N_1 = 1$, and the last one is due to the fact that $\|\mu_1\| \leq C_{\mu}$.

Finally, we provide an upper bound for $\frac{1}{M_i} \left| \sum_{j=1}^{M_i} X_{ij}^T (\tilde{\nabla} - \nabla) X_{ij} / 2 \right|$. Set $U_{ij} := X_{ij} - \mu_1$. We still decompose it as we did in the proof of Lemma 5,

$$\frac{1}{M_i} \left| \sum_{j=1}^{M_i} X_{ij}^T \left(\tilde{\nabla} - \nabla \right) X_{ij} / 2 \right| \\
\leq \frac{1}{M_i} \left| \sum_{j=1}^{M_i} U_{ij}^T \left(\tilde{\nabla} - \nabla \right) U_{ij} / 2 \right| + \left| \mu_1^T \left(\tilde{\nabla} - \nabla \right) \mu_1 / 2 \right| + \frac{1}{M_i} \left| \sum_{j=1}^{M_i} \mu_1^T \left(\tilde{\nabla} - \nabla \right) U_{ij} \right|.$$

The second term still can be bounded as $|\mu_1^T(\tilde{\nabla}-\nabla)\mu_1/2| \leq C_{\mu}^2 ||\tilde{\nabla}-\nabla||_1/2$ by the assumption $||\mu_1|| \leq C_{\mu}$. To bound the first term $(\sum_{j=1}^{M_i} \mu_1^T(\tilde{\nabla}-\nabla)U_{ij})/M_i$, we note that with probability at least $1 - O(p^{-L-1})$,

$$\frac{1}{M_i} \left| \sum_{j=1}^{M_i} \mu_1^T \left(\tilde{\nabla} - \nabla \right) U_{ij} \right| \leq \| \frac{1}{M_i} \sum_{j=1}^{M_i} U_{ij} \|_{\infty} \| \mu_1^T \left(\tilde{\nabla} - \nabla \right) \|_1 \\
\leq C U_{\beta} C_{\mu} \| \tilde{\nabla} - \nabla \|_1,$$

where we used result (i) in the first part of Lemma 6 with $N_1 = 1$ during the last inequality above. To bound the third term, by Hölder's inequality, we have with probability at least

$$1 - O(p^{-L-1}),$$

$$\frac{1}{M_i} \left| \sum_{j=1}^{M_i} U_{ij}^T \left(\tilde{\nabla} - \nabla \right) U_{ij} / 2 \right| = \left| \operatorname{tr} \left(\left(\tilde{\nabla} - \nabla \right) \sum_{j=1}^{M_i} U_{ij}^T U_{ij} / M_i \right) / 2 \right| \\
\leq \frac{1}{2} \left\| \tilde{\nabla} - \nabla \right\|_1 \left\| \sum_{j=1}^{M_i} U_{ij}^T U_{ij} / M_i \right\|_{\infty} \\
\left\{ C \left\| \tilde{\nabla} - \nabla \right\|_1 \left(\sqrt{\frac{\log p}{m_0}} + \frac{\log p}{m_0} \right) & \text{if } \nu > 1 \\
C \left\| \tilde{\nabla} - \nabla \right\|_1 \left(\sqrt{\frac{\log p}{m_0}} + \frac{\log p \log^2 m_0}{m_0} \right) & \text{if } \nu = 1 \\
\leq \left\{ C \left\| \tilde{\nabla} - \nabla \right\|_1 \left(\sqrt{\frac{\log p}{m_0}} + \frac{\log p}{m_0^{2\nu - 1}} \right) & \text{if } 3/4 < \nu < 1 \\
C \left\| \tilde{\nabla} - \nabla \right\|_1 \left(\sqrt{\frac{\log p \log m_0}{m_0}} + \frac{\log p}{m_0^{1/2}} \right) & \text{if } \nu = 3/4 \\
C \left\| \tilde{\nabla} - \nabla \right\|_1 \left(\sqrt{\frac{\log p}{m_0^{4\nu - 2}}} + \frac{\log p}{m_0^{2\nu - 1}} \right) & \text{if } 1/2 < \nu < 3/4
\end{cases}$$

where we have applied the bound of $|T_1|$ in the proof of Lemma 6 with $N_1 = 1$ in the last inequality above.

Combining the upper bounds of three terms above, we finally obtain that with probability $1 - O(p^{-L-1})$,

$$\frac{1}{M_i} \left| \sum_{j=1}^{M_i} X_{ij}^T \left(\tilde{\nabla} - \nabla \right) X_{ij} / 2 \right| \le C (1 + U_{\nabla}) \|\tilde{\nabla} - \nabla\|_1.$$

To complete our proof, we combine all bounds for $\frac{1}{m_0 c_m} \left| \log \left(\frac{\hat{\pi}_1 \pi_2}{\hat{\pi}_2 \pi_1} \right) \right|, |\bar{X}_i^T (\tilde{\beta} - \beta)|$ and $\frac{1}{M_i} \left| \sum_{j=1}^{M_i} X_{ij}^T (\tilde{\nabla} - \nabla) X_{ij} / 2 \right|.$

Bibliography

Bach, F. et al. (2010). Self-concordant analysis for logistic regression. *Electronic Journal of Statistics*, 4:384–414.

Beran, J. (2017). Statistics for long-memory processes. Routledge.

- Chen, X., Xu, M., and Wu, W. B. (2016). Regularized estimation of linear functionals of precision matrices for high-dimensional time series. *IEEE Trans. Signal Processing*, 64(24):6459–6470.
- Davidson, K. R. and Szarek, S. J. (2001). Local operator theory, random matrices and Banach spaces. *Handbook of the Geometry of Banach Spaces*, 1:317–366.
- Dinov, I. D., Boscardin, J. W., Mega, M. S., Sowell, E. L., and Toga, A. W. (2005). A wavelet-based statistical analysis of fMRI data. *Neuroinformatics*, 3(4):319–342.
- Johnstone, I. (2001). Thresholding for weighted χ^2 . Statistica Sinica, 11:691–704.
- Laurent, B. and Massart, P. (2000). Adaptive estimation of a quadratic functional by model selection. *The Annals of Statistics*, 28(5):1302–1338.
- Posekany, A., Felsenstein, K., and Sykacek, P. (2011). Biological assessment of robust noise models in microarray data analysis. *Bioinformatics*, 27(6):807–814.
- Rudelson, M. and Vershynin, R. (2013). Hanson-Wright inequality and sub-gaussian concentration. *Electronic Communications in Probability*, 18(82):1–9.
- Vershynin, R. (2012). Introduction to the non-asymptotic analysis of random matrices. *In Compressed Sensing, Theory and Applications*, pages 210–268.
- Wu, W. B., Huang, Y., and Zheng, W. (2010). Covariances estimation for long-memory processes. *Advances in Applied Probability*, 42(1):137–157.

Zhao Ren

Department of Statistics, University of Pittsburgh, Pittsburgh, PA 15260, USA

BIBLIOGRAPHY

E-mail:zren@pitt.edu

Sungkyu Jung

Department of Statistics, Seoul National University, Gwanak-gu, Seoul 08826, Korea

E-mail: sungkyu@snu.ac.kr

Xingye Qiao

Department of Mathematical Sciences, Binghamton University, State University of New

York, Binghamton, NY, 13902 USA

E-mail: qiao@math.binghamton.edu