Fast computation of latent correlations

Grace Yoon¹, Christian L. Müller², and Irina Gaynanova^{*1}

¹Department of Statistics, Texas A&M University, 3143 TAMU, College Station, TX 77843

²Center for Computational Mathematics, Flatiron Institute, New York, NY, Department of Statistics, LMU München, Munich, Germany,

Institute of Computational Biology, Helmholtz Zentrum München, Germany

Abstract

Latent Gaussian copula models provide a powerful means to perform multi-view data integration since these models can seamlessly express dependencies between mixed variable types (binary, continuous, zero-inflated) via latent *Gaussian* correlations. The estimation of these latent correlations, however, comes at considerable computational cost, having prevented the routine use of these models on high-dimensional data. Here, we propose a new computational approach for estimating latent correlations via a hybrid multi-linear interpolation and optimization scheme. Our approach speeds up the current state of the art computation by several orders of magnitude, thus allowing fast computation of latent Gaussian copula models even when the number of variables p is large. We provide theoretical guarantees for the approximation error of our numerical scheme and support its excellent performance on simulated and real-world data. We illustrate the practical advantages of our method on high-dimensional sparse quantitative and relative abundance microbiome data as well as multi-view data from The Cancer Genome Atlas Project. Our method is implemented in the R package mixedCCA, available at https://github.com/irinagain/mixedCCA.

Keywords: bridge function, Kendall's tau, latent Gaussian copula, multilinear interpolation

^{*}Corresponding author. E-mail: irinag@stat.tamu.edu

The authors gratefully acknowledge the support from the National Institutes of Health National Cancer Institute training grant T32-CA090301, the National Science Foundation grant DMS-1712943, and the Flatiron Institute of the Simons Foundation

1 Introduction

Multi-view data, i.e, data collected on the same subjects from different sources or views, are becoming increasingly common in the biomedical world thanks to advances in biological high-throughput technologies. For instance, large-scale data collections, such as the Cancer Genome Atlas project (TCGA, 2013), make concurrent gene expression, methylation, mutation, and other data views with a mixed type of measurements (e.g., continuous, binary) readily available for multi-view data analysis. Moreover, recent sequencing-based technologies provide an abundance of high-dimensional biological data with excess zeros, ranging from Chip-Seq, to targeted amplicon and single-cell sequencing data. Many statistical analysis routines often start with estimating covariances and correlations from the different variables. However, standard Pearson sample covariance estimation via maximum likelihood estimation of covariance matrix is not well suited for these data since it is not able to handle the excess zeros in the data and its underlying normality assumption is violated by the highly skewed empirical data distributions.

Latent Gaussian copulas offer an elegant alternative for the analysis of multi-view data as they model associations between mixed variable types on the common latent Gaussian level, rather than on the mixed observed data level. Liu et al. (2009) capture possible skewness in continuous measurements via Gaussian copula model. Fan et al. (2017) capture binary measurements via extra dichotomization step of Gaussian copulas, thus enabling joint modeling of continuous and binary variables. Extensions to ordinal variables have also been considered (Quan et al., 2018; Feng and Ning, 2019). Yoon et al. (2020, 2019) capture variables with excess zeros via extra truncation step of Gaussian copula, thus enabling joint modeling of all continuous/binary/truncated (excess zeros) data types. These models are very flexible and capture all dependencies via the common latent correlation matrix, which is estimated based on a robust rank-based measure of association (Kendall's τ). By replacing Pearson sample correlation estimators with a rank-based correlation matrix estimator, latent Gaussian copula models have been shown to improve graphical model estimation (Liu et al., 2009; Fan et al., 2017; Feng and Ning, 2019; Yoon et al., 2019), canonical correlation analysis (Yoon et al., 2020), and discriminant analysis (Han et al., 2013).

Despite the clear advantages offered by the latent Gaussian copula models, their widespread use on high-dimensional biological data has been hindered by the considerable computational cost associated with the estimation of the latent correlation matrix Σ . Let σ_{jk} be the latent correlation between variables j and k, and $\hat{\tau}_{jk}$ be the corresponding sample Kendall's τ . The two are connected via the strictly increasing bridge function F such that $\mathbb{E}(\hat{\tau}_{jk}) = F(\sigma_{jk})$. This moment equation motivates the estimator $\hat{\sigma}_{jk} = F^{-1}(\hat{\tau}_{jk})$. While the explicit form of F has been derived for multiple variable types (Fan et al., 2017; Quan et al., 2018; Feng and Ning, 2019; Yoon et al., 2020), its inverse F^{-1} is not available in closed form. As a result, the estimation requires solving a uniroot non-linear equation $F(x) = \hat{\tau}_{jk}$ for every element of Σ . When the number of variables p is very large, this becomes computationally expensive. The computational cost also depends on the type of variables (as it influences the form of F), and is especially problematic for truncated variable types, i.e., for data with excess zeros such as single-cell and microbiome data. For instance, single-threaded computation of latent correlations on a subset of the American Gut amplicon data (McDonald et al., 2018) with p = 481 species can take almost an hour on a standard computer (Yoon et al., 2019). This makes repeated computations over sub-sampled or bootstrapped data or data with thousands of variables computationally demanding.

Here, we overcome this challenge via a novel fast computation approach. Our idea is based on the observation that, even though the exact analytic form of the inverse bridge function F^{-1} is unknown, it is amenable to accurate multi-linear interpolation of pre-computed function values over a well-chosen fixed grid of points. This pre-computation only needs to be done once for each pair of variable types (continuous/binary/truncated), and is then readily available for any new dataset. Our interpolation scheme leads to dramatic reduction in computational cost (e.g., latent correlation on the American Gut microbiome data now only takes 5 minutes) while simultaneously controlling the approximation error required for statistical estimation. To provide a visual illustration of the interpolation challenge, Figure 1 shows the surface of the inverse bridge function for the continuous/truncated variables

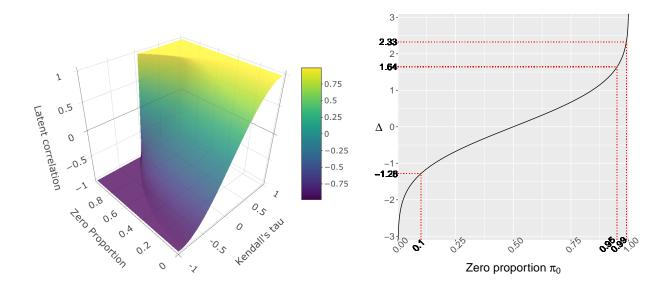


Figure 1: (Left) Bridge inverse function $F^{-1}(\tau, \pi_0)$ for the continuous/truncated variables pair. The arguments are Kendall's τ (x-axis) and the proportion of zeros π_0 in the truncated variable (y-axis). The function values correspond to latent correlations (z-axis). (Right) The estimated latent cutoff level Δ versus the proportion of zeros π_0 based on the moment equation $\widehat{\Delta} = \Phi^{-1}(\pi_0)$.

pair, $F^{-1}(\tau, \pi_0)$, which depends on the value of sample Kendall's τ and on the observed proportion of zeros π_0 . While the function is strictly increasing for each fixed value of π_0 , its smoothness decreases significantly when π_0 increases. We present a hybrid interpolation scheme that approximates the smooth part of the surface by multilinear interpolation of pre-computed function values over the fixed grid of point to obtain $F^{-1}(\tau_i, \pi_{0k})$, and explicit univariate non-linear optimization for the non-smooth part.

The rest of the paper is organized as follows. In Section 2 we review the latent Gaussian copula model for mixed data and the existing computational approach for latent correlation estimation. In Section 3 we propose a new fast computation based on interpolation and provide theoretical guidance on the approximation error. In Section 4, we assess the empirical performance of our approach both in terms of accuracy and speed on several high-throughput biological datasets. Section 5 concludes the paper with a discussion and future challenges. Our method is available in the R package mixedCCA at https://github.com/irinagain/

mixedCCA. A reproducible workflow of the presented numerical results is available at https: //github.com/GraceYoon/Fast-latent-correlation.

2 Latent correlation of latent Gaussian copula model

2.1 Latent Gaussian copula model for mixed data

We begin by reviewing the Gaussian copula model, or non-paranormal (NPN) model, of Liu et al. (2009) for possibly skewed continuous data, e.g. gene expression.

Definition 1 (Continuous model). A random $\mathbf{X} \in \mathbb{R}^p$ satisfies the Gaussian copula model if there exist monotonically increasing $f = (f_j)_{j=1}^p$ with $Z_j = f_j(X_j)$ satisfying $\mathbf{X} \sim N_p(\mathbf{0}, \mathbf{\Sigma})$, $\sigma_{jj} = 1$; $\mathbf{X} \sim \text{NPN}(\mathbf{0}, \mathbf{\Sigma}, f)$.

For binary data, such as mutation data, Fan et al. (2017) propose generalization of Gaussian copula via extra dichotomization step.

Definition 2 (Binary model). A random $\mathbf{X} \in \mathbb{R}^p$ satisfies the binary latent Gaussian copula model if there exists $\mathbf{X} \sim \text{NPN}(\mathbf{0}, \mathbf{\Sigma}, f)$ such that $X_j = I(W_j > c_j)$, where $I(\cdot)$ is the indicator function and c_j are constants.

The binary model has been extended to ordinal variables with more than two levels (Quan et al., 2018; Feng and Ning, 2019). For data with excess zeros, such as microbiome and single-cell data, Yoon et al. (2020) propose extra truncation of Gaussian copula.

Definition 3 (Truncated model). A random $\mathbf{X} \in \mathbb{R}^p$ satisfies the truncated latent Gaussian copula model if there exists $\mathbf{X} \sim \text{NPN}(\mathbf{0}, \mathbf{\Sigma}, f)$ such that $X_j = I(W_j > c_j)W_j$, where $I(\cdot)$ is the indicator function and $c_j > 0$ are constants.

The mixed latent Gaussian copula model jointly models $\mathbf{W} = (\mathbf{W}_1, \mathbf{W}_2, \mathbf{W}_3) \sim \text{NPN}(\mathbf{0}, \boldsymbol{\Sigma}, f)$ such that $X_{1j} = W_{1j}, X_{2j} = I(W_{2j} > c_{2j})$ and $W_{3j} = I(W_{3j} > c_{3j})W_{3j}$.

2.2 Bridge function

The latent correlation matrix Σ is the key parameter in the Gaussian copula models. Estimation of latent correlations is achieved via the bridge function F such that $\mathbb{E}(\hat{\tau}_{jk}) = F(\sigma_{jk})$, where σ_{jk} is the latent correlation between variables j and k, and $\hat{\tau}_{jk}$ is the corresponding sample Kendall's τ . Given observed $\mathbf{x}_j, \mathbf{x}_k \in \mathbb{R}^n$,

$$\widehat{\tau}_{jk} = \widehat{\tau}(\mathbf{x}_j, \mathbf{x}_k) = \frac{2}{n(n-1)} \sum_{1 \le i < i' \le n} \operatorname{sign}(x_{ij} - x_{i'j}) \operatorname{sign}(x_{ik} - x_{i'k}),$$
(1)

where *n* is the sample size. Using *F*, one can construct $\hat{\sigma}_{jk} = F^{-1}(\hat{\tau}_{jk})$ with the corresponding estimator $\hat{\Sigma}$ being consistent for Σ (Fan et al., 2017; Quan et al., 2018; Yoon et al., 2020). The explicit form of *F* has been derived for all combinations of continuous(C)/binary(B)/truncated(T) variables (Fan et al., 2017; Yoon et al., 2020). We summarize these results below.

Theorem 1. Let $\mathbf{W}_1 \in \mathbb{R}^{p_1}$, $\mathbf{W}_2 \in \mathbb{R}^{p_2}$, $\mathbf{W}_3 \in \mathbb{R}^{p_3}$ be such that $\mathbf{W} = (\mathbf{W}_1, \mathbf{W}_2, \mathbf{W}_3) \sim$ NPN $(\mathbf{0}, \mathbf{\Sigma}, f)$ with $p = p_1 + p_2 + p_3$. Let $\mathbf{X} = (\mathbf{X}_1, \mathbf{X}_2, \mathbf{X}_3) \in \mathbb{R}^p$ satisfy $X_j = W_j$ for $j = 1, \ldots, p_1, X_j = I(W_j > c_j)$ for $j = p_1 + 1, \ldots, p_1 + p_2$ and $X_j = I(W_j > c_j)W_j$ for $j = p_1 + p_2 + 1, \ldots, p$ with $\Delta_j = f(c_j)$. The rank-based estimator of $\mathbf{\Sigma}$ based on the observed n realizations of \mathbf{X} is matrix $\widehat{\mathbf{R}}$ with $\widehat{r}_{jj} = 1$, $\widehat{r}_{jk} = \widehat{r}_{kj} = F^{-1}(\widehat{\tau}_{jk})$ with block structure

$$\widehat{\mathbf{R}} = \begin{pmatrix} F_{\rm CC}^{-1}(\widehat{\tau}) & F_{\rm CB}^{-1}(\widehat{\tau}) & F_{\rm CT}^{-1}(\widehat{\tau}) \\ F_{\rm BC}^{-1}(\widehat{\tau}) & F_{\rm BB}^{-1}(\widehat{\tau}) & F_{\rm BT}^{-1}(\widehat{\tau}) \\ F_{\rm TC}^{-1}(\widehat{\tau}) & F_{\rm TB}^{-1}(\widehat{\tau}) & F_{\rm TT}^{-1}(\widehat{\tau}) \end{pmatrix}$$

$$F_{\rm CC}(r) = \frac{2}{\pi} \sin^{-1}(r)$$

 $F_{\rm BB}(r;\Delta_j,\Delta_k) = 2 \left\{ \Phi_2(\Delta_j,\Delta_k;r) - \Phi(\Delta_j)\Phi(\Delta_k) \right\}$

 $F_{\rm BC}(r;\Delta_j) = 4\Phi_2(\Delta_j, 0; r/\sqrt{2}) - 2\Phi(\Delta_j)$

 $F_{\rm TB}(r;\Delta_j,\Delta_k) = 2\{1 - \Phi(\Delta_j)\}\Phi(\Delta_k) - 2\Phi_3(-\Delta_j,\Delta_k,0;\Sigma_{3a}(r)) - 2\Phi_3(-\Delta_j,\Delta_k,0;\Sigma_{3b}(r))$ $F_{\rm TC}(r;\Delta_j) = -2\Phi_2(-\Delta_j,0;1/\sqrt{2}) + 4\Phi_3(-\Delta_j,0,0;\Sigma_3(r))$ $F_{\rm TT}(r;\Delta_j,\Delta_k) = -2\Phi_4(-\Delta_j,-\Delta_k,0,0;\Sigma_{4a}(r)) + 2\Phi_4(-\Delta_j,-\Delta_k,0,0;\Sigma_{4b}(r)),$ with

$$\begin{split} \boldsymbol{\Sigma}_{3a}(r) &= \begin{pmatrix} 1 & -r & 1/\sqrt{2} \\ -r & 1 & -r/\sqrt{2} \\ 1/\sqrt{2} & -r/\sqrt{2} & 1 \end{pmatrix}, \quad \boldsymbol{\Sigma}_{3b}(r) = \begin{pmatrix} 1 & 0 & -1/\sqrt{2} \\ 0 & 1 & -r/\sqrt{2} \\ -1/\sqrt{2} & -r/\sqrt{2} & 1 \end{pmatrix}, \\ \boldsymbol{\Sigma}_{3}(r) &= \begin{pmatrix} 1 & 1/\sqrt{2} & r/\sqrt{2} \\ 1/\sqrt{2} & 1 & r \\ r/\sqrt{2} & r & 1 \end{pmatrix}, \quad \boldsymbol{\Sigma}_{4a}(r) = \begin{pmatrix} 1 & 0 & 1/\sqrt{2} & -r/\sqrt{2} \\ 0 & 1 & -r/\sqrt{2} & 1/\sqrt{2} \\ 1/\sqrt{2} & -r/\sqrt{2} & 1 & -r \\ -r/\sqrt{2} & 1/\sqrt{2} & -r & 1 \end{pmatrix} \\ \boldsymbol{\Sigma}_{4b}(r) &= \begin{pmatrix} 1 & r & 1/\sqrt{2} & r/\sqrt{2} \\ r & 1 & r/\sqrt{2} & 1/\sqrt{2} \\ 1/\sqrt{2} & r/\sqrt{2} & 1 & r \\ 1/\sqrt{2} & r/\sqrt{2} & 1 & r \\ r/\sqrt{2} & 1/\sqrt{2} & r & 1 \end{pmatrix}. \end{split}$$

Here $\Phi(\cdot)$ is the cdf of the standard normal distribution, and $\Phi_d(\cdot, \ldots, \cdot; \Sigma)$ is the cdf of the d-dimensional standard normal distribution with d-dimensional correlation matrix Σ .

2.3 Existing computation

Theorem 1 presents explicit forms of bridge functions for each data type combination. Using the selected bridge function, the computation of latent correlation between two variables jand k is performed via Algorithm 1. Problem (2) has to be solved for all pairs of variables, leading to $O(p^2)$ computations. We refer to this approach as the original (ORG) computation scheme.

3 Inversion via multilinear interpolation

The inverse bridge function is an analytic function of at most three parameters: (i) Kendall's τ , (ii) proportion of zeros in 1st variable and (possibly) (iii) proportion of zeros in 2nd variable (see Theorem 1). We propose to pre-calculate the function on a fixed 2d (or 3d) grid, and perform multilinear interpolation to estimate its values on a new set of arguments.

Algorithm 1 Original (ORG) method for latent correlation computation Input: $F(r) = F(r, \Delta_j, \Delta_k)$ - bridge function based on the type of variables j, k

- 1. Calculate $\hat{\tau}_{jk}$ using (1).
- 2. For truncated/binary variable j, set $\widehat{\Delta}_j = \Phi^{-1}(\pi_{0j})$ with $\pi_{0j} = \sum_{i=1}^n I(x_{ij} = 0)/n$.
- 3. Compute $F^{-1}(\hat{\tau}_{jk})$ as

$$\widehat{r}_{jk} = \arg\min_{r} \left\{ F(r) - \widehat{\tau}_{jk} \right\}^2, \qquad (2)$$

where (2) is solved via optimize function in R.

3.1 Multilinear interpolation

Definition 4 (Bilinear interpolation). Suppose we have 4 neighboring data points $f_{ij} = f(x_i, y_j)$ at (x_i, y_j) for $i, j \in \{0, 1\}$. For $\{(x, y) | x_0 \le x \le x_1, y_0 \le y \le y_1\}$, the bilinear interpolation at (x, y) is

$$\widetilde{f}(x,y) = (1-\alpha)(1-\beta)f_{00} + (1-\alpha)\beta f_{01} + \alpha(1-\beta)f_{10} + \alpha\beta f_{11}$$
(3)

where $\alpha = (x - x_0)/(x_1 - x_0)$ and $\beta = (y - y_0)/(y_1 - y_0)$.

Definition 5 (Trilinear interpolation). Suppose we have 8 neighboring data points $f_{ijk} = f(x_i, y_j, z_k)$ at (x_i, y_j, z_k) for $i, j, k \in \{0, 1\}$. For $\{(x, y, z) | x_0 \le x \le x_1, y_0 \le y \le y_1, z_0 \le z \le z_1\}$, the trilinear interpolation at (x, y, z) is

$$\hat{f}(x, y, z) = (1 - \alpha)(1 - \beta)(1 - \gamma)f_{000} + (1 - \alpha)(1 - \beta)\gamma f_{001} + (1 - \alpha)\beta(1 - \gamma)f_{010}
+ \alpha(1 - \beta)(1 - \gamma)f_{100} + (1 - \alpha)\beta\gamma f_{011} + \alpha(1 - \beta)\gamma f_{101} + \alpha\beta(1 - \gamma)f_{110}$$

$$(4)
+ \alpha\beta\gamma f_{111}$$

where $\alpha = (x - x_0)/(x_1 - x_0)$, $\beta = (y - y_0)/(y_1 - y_0)$ and $\gamma = (z - z_0)/(z_1 - z_0)$.

In short, d-dimensional multilinear interpolation uses a weighted average of 2^d neighbors to approximate the function values at the points within the d-dimensional cube of the neighbors, see Figure 2.

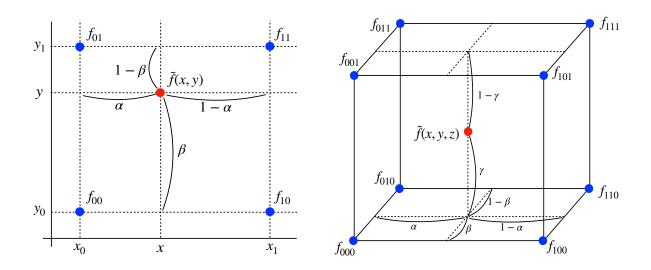


Figure 2: Bilinear (Left) and trilinear (Right) interpolation.

3.2 Error bound for multilinear interpolation

Weiser and Zarantonello (1988) provide an error bound for multilinear interpolation.

Theorem 2. For a function $f : \mathbb{R}^d \to \mathbb{R}$, assume that the function values are given at 2^d points $f(x_{1i}, \ldots, x_{di})$ for i = 0, 1. Let $\tilde{f} : \mathbb{R}^d \to \mathbb{R}$ denote the multilinear interpolation function of f on the d-dimensional cube $\Omega = \{(x_1, \ldots, x_d) : x_{10} < x_1 < x_{11}, \ldots, x_{d0} < x_d < x_{d1}\}$ using the given 2^d neighboring points. Then, for every point $\mathbf{x} = (x_1, \ldots, x_d)^\top \in \Omega$

$$|f(\mathbf{x}) - \widetilde{f}(\mathbf{x})| \le \frac{d}{8}h^2 \sup_{i=1,\dots,d} \left| \frac{\partial^2 f(\mathbf{x})}{\partial x_i^2} \right|,\tag{5}$$

where $h = \max_{j=1,\dots,d} |x_{j1} - x_{j0}|$.

Theorem 2 shows that the error bound in our proposed approximation via multilinear interpolation depends on the second derivative of the bridge inverse function. The dimension d = 2 for the BC and TC cases, and d = 3 for the TT, TB, and BB cases. While the bridge inverse functions are differentiable, the explicit forms of derivatives are difficult to calculate analytically. Nevertheless, we were able to derive explicit bounds for the BC and the TC case, respectively, thus providing theoretical guidance on the aspects of the models that affect interpolation accuracy. The proofs for both theorems are available in the Supplementary Materials.

Theorem 3. Let $F^{-1}(\tau, \Delta)$ be the inverse bridge function for the binary/continuous case and $\widetilde{F}^{-1}(\tau, \Delta)$ be its interpolated counterpart. Let Δ satisfy $|\Delta| \leq M$ for some constant M. Then

$$|F^{-1}(\tau, \Delta) - \widetilde{F}^{-1}(\tau, \Delta)| \le 2h^2 |F^{-1}(\tau, \Delta)| (2M^2 + 1) \exp(M^2), \tag{6}$$

where h is the maximal grid width.

Theorem 3 shows that the approximation error in the BC case strongly depends on the absolute size of Δ . Since we estimate Δ as $\Phi^{-1}(\pi_0)$ (Algorithm 1), and π_0 is the observed proportion of zeros, Theorem 3 implies that the approximation is more accurate when the numbers of zeros and ones are balanced ($\Delta \approx 0$), and less accurate when they are unbalanced (see left panel in Figure 1 for the correspondence between Δ and π_0). The dependence on the latent correlation $r = F^{-1}(\tau, \Delta)$ is less strong. Nonetheless, the accuracy decreases as |r| increases.

Theorem 4. Let $F^{-1}(\tau, \Delta)$ be the inverse bridge function for the truncated/continuous case. Let Δ be such that $\Delta \leq M$ for some positive constant M. Then

$$|F^{-1}(\tau,\Delta) - \widetilde{F}^{-1}(\tau,\Delta)| \le \frac{4h^2}{\left\{\Phi(-\sqrt{2}M)\right\}^2} \max\left(\frac{|F^{-1}(\tau,\Delta)|}{\Phi(-\sqrt{2}M)}, \sqrt{1 - \left\{F^{-1}(\tau,\Delta)\right\}^2}\right), \quad (7)$$

where h is the maximal grid width.

Theorem 4 shows that the approximation error in the TC case strongly depends on how large is Δ . This is similar to the BC case. However, in the TC case, Δ only needs to be bounded from above. This is because as Δ goes to negative infinity, the truncated data type gets closer to the continuous one as the proportion of zeros π_0 goes to zero (see left panel in Figure 1). On the other hand, as M increases, $\Phi(-\sqrt{2}M)$ goes to 0 making the upper bound in Theorem 4 very large. For example, if M = 1.64 (95% zeros, see Figure 1), then $1/\Phi(-\sqrt{2}M)^3 \approx 945099$. The size of the latent correlation has a milder effect on accuracy. Nonetheless, the accuracy decreases as $|r| = |F^{-1}(\tau, \Delta)|$ increases.

In summary, the approximation accuracy of our approach is affected by the observed proportion of zeros (through the size of M) and by the size of latent correlation (the actual

function value at the interpolation point). The interpolation accuracy is poor for binary data when the numbers of zeros and ones are extremely unbalanced, and for truncated data, when the proportion of zero values is close to 1.

Remark 1. The estimation consistency of the original method (Algorithm 1) is established under conditions that all correlation values are bounded away from one, and that the values of Δ are bounded (Fan et al., 2017; Yoon et al., 2020). Theorems 3–4 reveal that the same conditions are required for good interpolation approximation, thus emphasizing a close connection between statistical (estimation) and computational (approximation) accuracy.

3.3 Numerical implementation

Algorithm 2 summarizes the proposed multilinear interpolation approach.

Algorithm 2 Multilinear Interpolation (ML) method for latent correlation computation Input: Pre-computed values $F^{-1}(\tau_l, \Delta_m, \Delta_q)$ on a fixed grid $(\tau_l, \Delta_m, \Delta_q) \in \mathcal{G}$ based on the type of variables j and k.

1-2. Same as Algorithm 1.

3. Set $\hat{r}_{jk} = \tilde{F}^{-1}(\hat{\tau}_{jk}, \hat{\Delta}_j, \hat{\Delta}_k)$, where \tilde{F}^{-1} is the trilinear interpolation of F^{-1} using \mathcal{G} .

We next present a hybrid scheme to prevent interpolation in regions with high approximation errors. From Theorems 3 and 4, the approximation error increases when (i) the proportion of zeros π_0 increases and (ii) the absolute value of latent correlation r is large, i.e., large absolute values of Kendall's τ . However, the range of $\hat{\tau}$ values is directly affected by π_0 since sign $(x_{ij} - x_{i'j})$ sign $(x_{ik} - x_{i'k}) = 0$ in (1) for all pairs (i, i') with zero values. That is, higher π_0 leads to smaller range of $\hat{\tau}$. We derive upper bounds on the values of $\hat{\tau}$ as a function of π_0 and use these bounds to define the boundary (BD) region for interpolation.

Let $\mathbf{x} \in \mathbb{R}^n$ and $\mathbf{y} \in \mathbb{R}^n$ be the observed *n* realizations of truncated continuous and continuous variable, respectively. The upper bound on the range of Kendall's τ can be obtained by enumerating the number of pairs between zero values. Let $\pi_0 = n_0/n$ where $n_0 = \sum_{i=1}^n I(x_i = 0)$ is the number of zero values out of n. Then from (1),

$$\left|\widehat{\tau}(\mathbf{x},\mathbf{y})\right| \leq \left\{ \binom{n}{2} - \binom{n_0}{2} \right\} / \binom{n}{2} \leq 1 - \frac{n_0(n_0 - 1)}{n(n - 1)} \approx 1 - \pi_0^2.$$
(8)

Similarly, we can approximate the range of Kendall's τ for other data type combinations. Detailed derivations are available in the Supplementary Material. In summary, we obtain that $|\hat{\tau}| \leq BD$, where

$$BD = \begin{cases} C \left\{ 1 - (\pi_0)^2 \right\} & \text{for TC case} \\ C \left[1 - \left\{ \max(\pi_{0x}, \pi_{0y}) \right\}^2 \right] & \text{for TT case} \\ C \left\{ 2 (\pi_0) (1 - \pi_0) \right\} & \text{for BC case} \\ C \left\{ 2 (\pi_0) (1 - \pi_0) \right\} \left\{ 1 - \max(\pi_{0x}, \pi_{0y}) \right\} \right] & \text{for BB case} \\ C \times \min \left\{ 1 - (\pi_{0x})^2, 2 (\pi_{0y}) (1 - \pi_{0y}) \right\} & \text{for TB case} \end{cases}$$

with C = 1. As this bound is conservative, we define the interpolation boundary by using the default setting C = 0.9 in (9), corresponding to large values of $|\hat{\tau}|$ and zero proportions, respectively.

In summary, the hybrid multilinear interpolation with boundary (MLBD) algorithm uses multilinear interpolation if $\hat{\tau}$ values fall within the boundary, and uses original method otherwise (Algorithm 3).

Algorithm 3 Multi-Linear interpolation with Boundary (MLBD) method Input: Pre-computed values $F^{-1}(\tau_l, \Delta_m, \Delta_q)$ on a fixed grid $(\tau_l, \Delta_m, \Delta_q) \in \mathcal{G}$ based on the type of variables j and k.

- 1-2. Same as Algorithm 1.
 - 3. If $|\hat{\tau}_{jk}| \leq BD$ in (9) with C = 0.9, apply ML Algorithm 2. If $|\hat{\tau}_{jk}| > BD$ with C = 0.9, apply ORG Algorithm 1.

In our numerical implementation, we use the same grid for both Algorithms 2 and 3, available in the R package mixedCCA. For τ , we use seq(-0.99, 0.99, by = 0.005) for the

TC and TT cases, and seq(-0.5, 0.5, by = 0.005) for the BC, BB and TB cases. For Δ , we first construct the grid based on the values of π_0 and then convert to Δ using the inverse of normal cdf: Φ^{-1} (log 10 {seq (1, 10^{0.99}, length.out = 50)}) for truncated type and Φ^{-1} (seq (0.01, 0.99, length.out = 50)) for the binary type, respectively.

4 Performance Assessment

We assess the approximation quality and computational speed of three algorithm for latent corelation estimation: the ORG method summarized in Algorithm 1, the multilinear interpolation scheme (ML) in Algorithm 2, and the hybrid MLBD scheme in Algorithm 3.

4.1 Approximation accuracy of latent correlation estimation

We first focus on the approximation accuracy in computing latent correlations. We treat the correlations computed by the ORG approach as gold standard and evaluate the maximum value of the absolute difference with the latent correlation estimates using the two approximation schemes, ML and MLBD.

4.1.1 Comparison on simulated data

To assess the approximation accuracy in simulations, we generate two variables using five types combinations: TC, TT, BC, BB, and TB. Here we present results for the TC case, other cases are available in the Supplementary Material. First, we generate two Gaussian variables of sample size n = 100 with mean 0 and fixed value of latent correlation (we consider nine values from 0.05 to 0.91). Given the zero proportion value π_0 (we consider eleven values from 0.03 to 0.95), we shift both variables so that the truncation applied at zero leads to desired value of π_0 . That is, we truncate one of the variables by zeroing all negative values that remain after the shift.

Figure 3 shows the maximum absolute error between the approximated values using interpolation and the gold standard values estimated by optimizing bridge inverse function

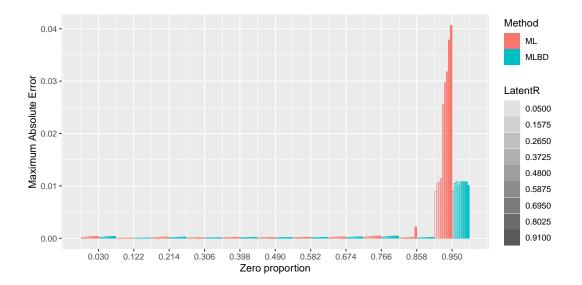


Figure 3: Maximum absolute error of multilinear interpolation approach (ML) and hybrid estimation approach (MLBD) as described in 3.3 for two simulated variables of sample size n = 100. One variable is truncated continuous type with varied fixed zero proportion levels and the other variable is continuous type. The y-axis represents the maximum absolute error across 100 replications.

across 100 replications. In Figure 3, the highest maximum absolute error for the ML method is 0.0406 at latent r = 0.91 and zero proportion rate $\pi_0 = 0.95$, respectively. The MLBD method reduced the error to 0.0101. When $\pi_0 = 0.858$, ML's maximum error is only 0.0022. All other maximum absolute errors are less than or equal to 0.0004 and, on average, 0.0002, thus suitable for downstream statistical inference. The differences between ML and MLBD are because some Kendall's τ values are outside of our bounds (9), however we found this is rather rare and extreme case for real data.

4.1.2 Comparison on real data

We next consider three real-world data sets. The first data set is a subset of the quantitative microbiome profiling data (QMP) put forward in Vandeputte et al. (2017), comprising n = 106 samples across p = 91 bacterial genera, resulting in a 91 by 91 latent correlation matrix estimation problem. The second data set is taken from the American gut project (AGP) (McDonald et al., 2018) and comprises filtered amplicon data for p = 481 operational taxonomic units (OTUs) across n = 6482 samples. Both microbiome data are treated as truncated continuous, and we use the bridge inverse function for the TT case. The final dataset is based on multi-view data from TCGA-BRCA (the cancer genome atlas breast invasive carcinoma) project, comprising gene expression data of 891 genes and micro RNA data of 431 micro-RNAs across 500 samples. The gene expression data are treated as continuous, and the micro-RNA data as truncated continuous. The latent correlation matrix for the gene expression data (of size 891 by 891) can be calculated using the explicit form of the bridge inverse function for the CC case. The correlation matrix estimates between micro-RNAs and genes (of size 431 by 891) and between micro-RNAs (of size 431 by 431) are calculated using the TC and the TT bridge inverse functions, respectively. The entire latent correlation estimate is of size 1322 by 1322 (891 + 431 = 1322).

We observed that, in the QMP and AGP data, there are no pairs of variables outside of our boundary specification (9), implying that ML and MLBD give identical estimates. In the micro-RNA data in TCGA-BRCA, six pairs of variables are outside of the specified bounds. We observed that maximum absolute error between ML (and MLBD) to the gold standard is 0.0006 on both the QMP data and the AGP data. The maximum error for MLBD on the TCGA-BRCA data is 0.0005. MLBD's mean absolute error is 8.4e-05, 8.0e-05, and 1.2e-05 on QMP, AGP, and TCGA-BRCA data, respectively.

4.1.3 Comparison for graphical model estimation

We next assess the MLBD scheme in the context of sparse graphical model estimation with SPRING (Semi-Parametric Rank-based approach for INference in Graphical model) (Yoon et al., 2019). SPRING uses latent correlation estimation followed by neighborhood selection (Meinshausen and Bühlmann, 2006) to estimate sparse graphical models from quantitative and relative microbial abundance data. SPRING selects the optimal tuning parameter λ level via the Stability Approach to Regularization Selection (StARS) (Liu et al., 2010) which requires repeated subsampling of the data to estimate edge selection probabilities and thus

	TC	TT	BC	BB	TB
ORG	5790.27	21315.62	2830.30	4507.15	6068.79
ML	457.09	573.89	439.93	523.94	582.67
MLBD	476.82	613.58	457.38	557.49	621.40

Table 1: Run time (in microseconds $[\mu s]$) for latent correlation estimation across variable pairs (C - continuous, B - binary, T - truncated).

repeated latent correlation matrix estimation.

To assess MLBD's approximation accuracy, we measured the absolute difference of the entries in the estimated sparse partial correlation matrices between ORG and MLBD across two different regularization paths (λ -paths). We set the number of subsamples to 50. We first considered a fixed λ -path with 50 values log-linearly spaced in the interval [0.006, 0.6] for both schemes. At the StARS-selected λ_{StARS} , we observed a maximum absolute difference of 0.0011 and mean difference of 6.1e-06, respectively, in the resulting partial correlation estimates. We also used a data-driven regularization path comprising 50 λ values, log-linearly spaced in [0.01 σ_{max} , σ_{max}] where σ_{max} is the largest off-diagonal element in the respective latent correlation estimates ($\sigma_{\text{max}} = 0.8183$ for ORG, and $\sigma_{\text{max}} = 0.8186$ for MLBD, respectively). At the StARS-selected λ_{StARS} value, we observed a maximum difference of 0.0013 and a mean error of 9.6e-06 in the resulting partial correlation estimates.

4.2 Computational Speed-up

We report the numerical run times and highlight the speed-up of our approximation scheme on all described test scenarios. Run times are measured using the microbenchmark R package on a MacBook Pro 2.7 GHz Dual-Core Intel Core i5 CPU machine. Table 1 presents run time results (in microseconds (μs)) for the synthetic data scenarios. Here, we consider pairs of simulated variables for all five data type combinations.

The run time of the ORG method is highly data type dependent. For instance, the TT case, which is relevant for amplicon, Chip-Seq, or single-cell data, has the longest run

	latent correlation			- SPRING on QMP	
	QMP	AGP	TCGA-BRCA	SFRING OII QMF	
ORG	53.11^{\dagger}	$3102.33^{\$}$	2490.73^{\S}	1697.58^{\S}	
MLBD	1.26^{*}	341.54^{*}	499.65^\dagger	$105.13^{\$}$	
Kendall	1.01^{*}	333.08*	333.44^{\dagger}		

Table 2: Run time (in seconds [s]) for latent correlation estimation on biological data.

*: median value over 100 repetitions and [†]: median value over 10 repetitions, and [§]: one time result.

time (~ 21315 μ s) due to the four-dimensional normal cdfs in its bridge function. Here, the ML and MLBD methods achieve a speed-up of about 40x. For the other cases, both approximation schemes achieve a 6x - 12x speed-up compared to the direct optimization scheme. As expected, the run time of the hybrid MLBD scheme is longer than ML but allows tight control of approximation errors when estimated Kendall's τ values fall outside the boundary BD (see (9)).

Table 2 shows the run time results for latent correlation and graphical model estimation. For comparison, we also include run time results for computing Kendall's τ matrix using cor.fk function in R package pcaPP. We observe that MLBD achieves significant speed up of between 5x for the TCGA-BRCA data to more than 40x on the QMP data. In addition, MLBD's computational cost is comparable to plain Kendall's τ calculation for the AGP and QMP data, and is only 1.5x slower on the TCGA-BRCA data.

We next investigate the run time scaling behavior of the ORG, MLBD (using the TT case), and Kendall's estimators with increasing dimensions p = [20, 50, 100, 200, 300, 400] at two different sample sizes n = 100, 6482 using the AGP data. Figure 4 summarizes the observed scaling in a log-log plot. For all methods we observe the expected $O(p^2)$ scaling behavior with dimension p, i.e., a linear scaling in the log-log plot. However, MLBD is at least one order of magnitude faster than ORG and comparable in run time to standard Kendall's τ independent of the dimension of the problem.

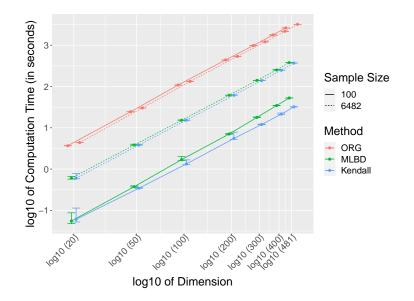


Figure 4: Computational scaling of the run time (median and standard deviation in log10 scale, in seconds) versus dimension p (in log10 scale) for the original optimization method (ORG, two repetitions), the proposed hybrid multi-linear interpolation method (MLBD, TT case, ten repetitions), and Kendall's τ (Kendall, ten repetitions). The Amplicon data from AGP is used for two different sample sizes, n = 100 (solid) and n = 6482 (dotted). All methods show the expected $O(p^2)$ complexity as reflected in the linear run time increase with slope ≈ 2 in the log-log plot. MLBD is one order of magnitude faster than ORG and comparable in run time to standard Kendall's τ .

5 Discussion

We have introduced a fast method for computing latent correlations for variable pairs of continuous/binary/truncated types. The method is implemented in the R package mixedCCA and allows the estimation of latent correlations at a computational cost that is similar to standard Kendall's τ computation. Motivated by the need for fast and accurate methods for processing modern high-dimensional sequencing data, we have focused here on processing sparse, highly skewed count or binary data. For ordinal variable types (Quan et al., 2018; Feng and Ning, 2019), which also have non-trivial bridge functions, our interpolation approach will likely also achieve faster latent correlation computation. In its current form, our hybrid multilinear interpolation scheme requires storing pre-computed function values on a large grid of points. An alternative potentially fruitful approach is to construct a closed-form analytical function that approximates the inverse bridge function directly, thus completely eliminating the grid. The shape of the inverse bridge function for the TC case (Figure 1) suggests that sigmoid log-logistic approximation functions (Kyurkchiev and Markov, 2015, Chapter 3) could be promising candidates, since they can adapt their smoothness to mimic the observed change from the sinusoidal function (zero proportion is equal to zero in Figure 1) to the step function (zero proportion is equal to one). We leave these investigations for future research.

SUPPLEMENTARY MATERIAL

Supplementary: Proofs of Theorem 3 and 4, derivation of bound (9) and additional approximation accuracy results for the TT, TB, BC and BB cases (.pdf file)

References

- Cancer Genome Atlas Research Network, Weinstein, J. N., Collisson, E. A., Mills, G. B., Shaw, K. R. M., Ozenberger, B. A., Ellrott, K., Shmulevich, I., Sander, C., and Stuart, J. M. (2013). The Cancer Genome Atlas Pan-Cancer analysis project. *Nature genetics*, 45, 1113–1120.
- Fan, J., Liu, H., Ning, Y., and Zou, H. (2017). High dimensional semiparametric latent graphical model for mixed data. *Journal of the Royal Statistical Society, Ser. B*, 79, 405–421.
- Feng, H. and Ning, Y. (2019). High-dimensional mixed graphical model with ordinal data: parameter estimation and statistical inference. In Chaudhuri, K. and Sugiyama, M., editors, *Proceedings of 22nd International Conference on Artificial Intelligence and Statistics*, volume 89, pages 654–663. Proceedings of Machine Learning Research.

- Han, F., Zhao, T., and Liu, H. (2013). CODA: High dimensional copula discriminant analysis. Journal of Machine Learning Research, 14, 629–671.
- Kyurkchiev, N. and Markov, S. (2015). Sigmoid functions: some approximation and modelling aspects. *LAP LAMBERT Academic Publishing, Saarbrucken*, .
- Liu, H., Lafferty, J. D., and Wasserman, L. (2009). The Nonparanormal: Semiparametric Estimation of High Dimensional Undirected Graphs. *Journal of Machine Learning Research*, 10, 2295–2328.
- Liu, H., Roeder, K., and Wasserman, L. (2010). Stability approach to regularization selection (stars) for high dimensional graphical models. Proceedings of the Twenty-Third Annual Conference on Neural Information Processing Systems (NIPS), pages 1432–1440.
- McDonald, D., Hyde, E., Debelius, J. W., Morton, J. T., Gonzalez, A., Ackermann, G., et al. (2018). American gut: an open platform for citizen science microbiome research. *mSystems*, 3.
- Meinshausen, N. and Bühlmann, P. (2006). High-dimensional graphs and variable selection with the lasso. *The Annals of statistics*, 34, 1436–1462.
- Quan, X., Booth, J. G., and Wells, M. T. (2018). Rank-based approach for estimating correlations in mixed ordinal data. arXiv, page 1809.06255.
- Vandeputte, D., Kathagen, G., D'hoe, K., Vieira-Silva, S., Valles-Colomer, M., Sabino, J., Wang, J., Tito, R. Y., De Commer, L., Darzi, Y., et al. (2017). Quantitative microbiome profiling links gut community variation to microbial load. *Nature*, 551.
- Weiser, A. and Zarantonello, S. E. (1988). A note on piecewise linear and multilinear table interpolation in many dimensions. *Mathematics of Computation*, 50, 189–196.
- Yoon, G., Carroll, R. J., and Gaynanova, I. (2020). Sparse semiparametric canonical correlation analysis for data of mixed types. *Biometrika*, asaa007.

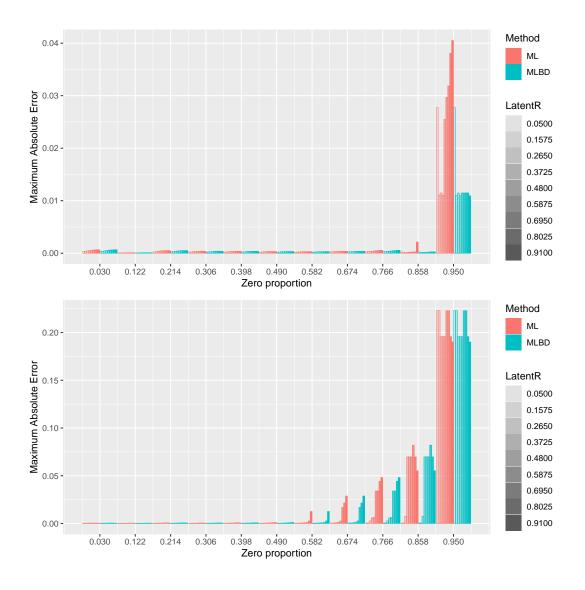
Yoon, G., Gaynanova, I., and Müller, C. (2019). Microbial networks in SPRING - Semiparametric rank-based correlation and partial correlation estimation for quantitative microbiome data. *Frontiers in genetics*, 10, 516.

Supplementary material for "Fast computation of latent correlations"

Grace Yoon, Christian L. Müller and Irina Gaynanova

S.1 Approximation accuracy in calculation of latent correlation in simulation

In this section, we complement the results of Section 4 with TC, TB, BC and BB cases using the same data generation mechanism. Figure S1 shows the maximum absolute error of two approximation methods, ML and MLBD, in the TT and TB cases. Figure S2 is for the BC and BB cases. For binary variables, we find a quantile of the variable based on the specified zero proportion value, and then dichotomize the data by setting the value to one if it is larger than the quantile and zero otherwise.



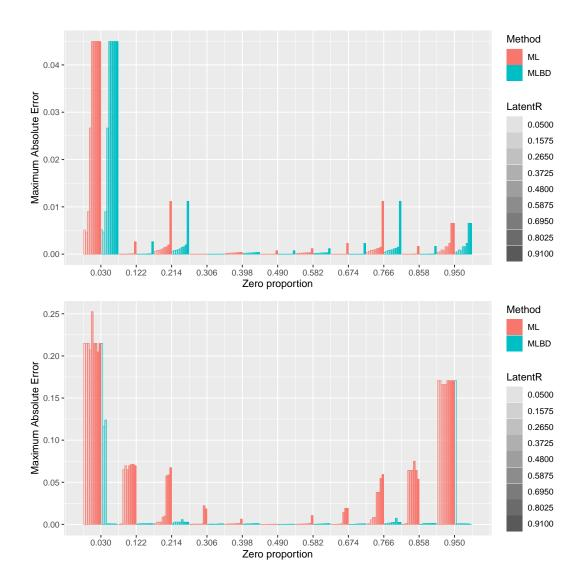


Figure S2: Maximum absolute error of multilinear interpolation approach (ML) and hybrid estimation approach (MLBD) as described in Section 3.3 for two simulated variables of sample size n = 100. The y-axis represents the maximum absolute error across 100 replications. (Top) BC case: One variable is binary type with varied zero proportion levels (x-axis) and the other variable is continuous type. (Bottom) BB case: One variable is binary type with varied zero proportion levels (x-axis) and the other variable is continuous type. (Bottom) BB case: One variable is binary type with varied zero proportion levels (x-axis) and the other variable is also binary type with 0.5 fixed zero proportion level.

S.2 Derivation of boundary region for multilinear interpolation

The sample Kendall's τ formula (1) in the main manuscript compares signs of all possible pairs n(n-1)/2 for sample size n. By subtracting how many zero pairs occur from total number of pairs, we approximate ranges of Kendall's τ for the TT, BC, BB and TB cases.

S2.1 TT case

Let $\mathbf{x} \in \mathbb{R}^n$ and $\mathbf{y} \in \mathbb{R}^n$ be the observed *n* realizations of two truncated continuous type variables. Let $n_{0x} = \sum_{i=1}^n I(x_i = 0)$, $n_{0y} = \sum_{i=1}^n I(y_i = 0)$ be the number of zeros in each variable, and $n_{0\text{both}} = \sum_{i=1}^n I(x_i = 0 \& y_i = 0)$ be the number of samples having concurrent zeros in both variables. We first find the upper bound by subtracting how many pairs are possible between zeros in each variable from the total number of possible pairs and adding back the number of pairs between zeros where both variables are zeros based on the general addition rule in set operations.

$$|\tau(\mathbf{x}, \mathbf{y})| \leq \frac{\binom{n}{2} - \binom{n_{0x}}{2} - \binom{n_{0y}}{2} + \binom{n_{0\text{both}}}{2}}{\binom{n}{2}}$$

Since $n_{0both} \leq \min(n_{0x}, n_{0y})$, we obtain

$$\begin{aligned} |\tau(\mathbf{x}, \mathbf{y})| &\leq \frac{\binom{n}{2} - \binom{n_{0x}}{2} - \binom{n_{0y}}{2} + \binom{\min(n_{0x}, n_{0y})}{2}}{\binom{n}{2}} &\leq \frac{\binom{n}{2} - \binom{\max(n_{0x}, n_{0y})}{2}}{\binom{n}{2}} \\ &\leq 1 - \frac{\max(n_{0x}, n_{0y})(\max(n_{0x}, n_{0y}) - 1)}{n(n-1)} \\ &\approx 1 - \left(\frac{\max(n_{0x}, n_{0y})}{n}\right)^2 = 1 - \left\{\max(\pi_{0x}, \pi_{0y})\right\}^2 \end{aligned}$$

where $\pi_{0x} = n_{0x}/n$ and $\pi_{0y} = n_{0y}/n$.

S2.2 BC case

Let $\mathbf{x} \in \mathbb{R}^n$ and $\mathbf{y} \in \mathbb{R}^n$ be the observed *n* realizations of binary and continuous variables, respectively. Let $n_0 = \sum_{i=1}^n I(x_i = 0)$ and $\pi_0 = n_0/n$. In this case, we exclude the ties, and find the upper bound by only counting the pairs having one value of the pair as zero and the other value as one. That is,

$$|\tau(X,Y)| \le \{n_0(n-n_0)\} / \binom{n}{2} = 2\frac{n_0(n-n_0)}{n(n-1)} = 2\left(\frac{n_0}{n}\right)\left(\frac{n-n_0}{n-1}\right)$$

$$\approx 2\left(\frac{n_0}{n}\right)\left(1-\frac{n_0}{n}\right) = 2\left(\pi_0\right)\left(1-\pi_0\right).$$
(S.1)

S2.3 BB and TB cases

For binary variable, we know $\pi_0 = 1 - \pi_1$, where π_1 is the proportion of zero values and π_1 is the proportion of one values. Rewriting S.1 as $2(1 - \pi_1)(1 - \pi_0)$, we find the upper bound for BB case by taking the maximal proportion between the two variables:

$$|\tau(\mathbf{x},\mathbf{y})| \le 2 \left(1 - \max(\pi_{1x},\pi_{1y})\right) \left(1 - \max(\pi_{0x},\pi_{0y})\right).$$

Similarly for TB case, we take the minimum value across BC and TC cases as the upper bound.

S.3 Proofs of the Theorems 3 and 4

Proof of Theorem 3. From Weiser and Zarantonello (1988),

$$|F^{-1}(\tau,\Delta) - \widetilde{F}^{-1}(\tau,\Delta)| \le \frac{d}{8}h^2 \sup_{x=\tau,\Delta} \left| \frac{\partial^2 F^{-1}(x)}{\partial x^2} \right|$$
(S.2)

holds with d = 2, where h is the maximal grid width. Lemmas S.1 and S.2 give the upper bounds of second derivatives:

$$\left|\frac{\partial^2 F^{-1}}{\partial \tau^2}\right| \le |r| \frac{\pi^2}{2} (2M^2 + 1) \exp(M^2) \quad \text{and} \quad \left|\frac{\partial^2 F^{-1}}{\partial \Delta^2}\right| \le |r| \left\{1 + \frac{\sqrt{\pi}}{\sqrt{2}} M \exp\left(\frac{M^2}{2}\right)\right\}.$$

The upper bound of the second derivative with respect to τ is always larger than the one with respect to Δ for all non-negative M. Thus, plugging in the second derivative with respect to τ into (S.2) and using the constant $\frac{d}{8}\frac{\pi^2}{2} \leq 2$ concludes the proof of Theorem 3.

Proof of Theorem 4. Similarly to the proof of Theorem 3, assuming that $\Delta \leq M$ for a positive M, we have the upper bounds of second derivatives with respect to τ and Δ from Lemma S.3 and S.4:

$$\begin{aligned} \left| \frac{\partial^2 F^{-1}(\tau, \Delta)}{\partial \tau^2} \right| &\leq \frac{16|r|}{\left\{ \Phi(-\sqrt{2}M) \right\}^3}, \\ \left| \frac{\partial^2 F^{-1}}{\partial \Delta^2} \right| &\leq \frac{\sqrt{1 - r^2} \left(4 + 6M\right)}{\Phi(-\sqrt{2}M)} + \frac{5\sqrt{1 - r^2}}{\left\{ \Phi(-\sqrt{2}M) \right\}^2} \end{aligned}$$

Since M is a positive and finite number, $\Phi(-\sqrt{2}M) \in (0, 0.5)$. For example, if M = 1.64, $\Phi(-\sqrt{2}M) \approx 0.01019$. Between these two upper bounds of the second derivatives, which one is larger depends on $\Phi(-\sqrt{2}M)$ and the size of latent correlation r. Thus we obtain

$$\sup_{x=\tau,\Delta} \left| \frac{\partial^2 F^{-1}(x)}{\partial x^2} \right| \le \frac{16}{\left\{ \Phi(-\sqrt{2}M) \right\}^2} \max\left(\frac{|F^{-1}(\tau,\Delta)|}{\Phi(-\sqrt{2}M)}, \sqrt{1 - \left\{ F^{-1}(\tau,\Delta) \right\}^2} \right).$$

S.4 Supporting lemmas

Lemma S.1. Let $F^{-1}(\tau, \Delta)$ be the inverse bridge function for the binary/continuous case. Assume $-M \leq \Delta \leq M$ for some positive value of M, then

$$\left|\frac{\partial^2 F^{-1}}{\partial \tau^2}\right| \le \frac{\pi^2}{2} |r| (2M^2 + 1) \exp(M^2).$$

Proof of Lemma S.1. The bridge function for binary/continuous case is

$$\tau = F_{BC}(r,\Delta) = F(r,\Delta) = 4\Phi_2(\Delta,0;r/\sqrt{2}), -2\Phi(\Delta)$$

with its inverse $r = F^{-1}(\tau, \Delta)$. We first calculate the partial derivatives of bridge function itself, and then use Lemmas S.5 and S.6 to find the second partial derivatives of bridge inverse function.

Consider the first partial derivative of bridge function with respect to r. Using Lemma S1 from Yoon et al. (2020):

$$\frac{\partial F(r,\Delta)}{\partial r} = 4 \frac{\partial \Phi_2(\Delta,0;r/\sqrt{2})}{\partial r} = 4\phi_2(\Delta,0;r/\sqrt{2})/\sqrt{2} = 2\sqrt{2}\phi_2(\Delta,0;r/\sqrt{2}).$$
(S.3)

Using Lemma S.7 and the chain rule, the second partial derivative of bridge function with respect to r is

$$\frac{\partial^2 F(r,\Delta)}{\partial r^2} = 2\sqrt{2} \frac{\partial \phi_2(\Delta,0;r/\sqrt{2})}{\partial (r/\sqrt{2})} \frac{1}{\sqrt{2}} = 2\phi_2(\Delta,0;r/\sqrt{2}) \left[\frac{r/\sqrt{2}}{1-r^2/2} - \frac{\Delta^2 r/\sqrt{2}}{(1-r^2/2)^2} \right]$$
$$= \phi_2(\Delta,0;r/\sqrt{2}) \frac{\sqrt{2}r}{(1-r^2/2)^2} \left[1-r^2/2 - \Delta^2 \right]$$
$$= \phi_2(-\Delta,0;r/\sqrt{2}) \frac{2\sqrt{2}r}{(2-r^2)^2} (2-r^2 - 2\Delta^2).$$
(S.4)

From Lemma S.6, we have

$$\frac{\partial^2 F^{-1}(\tau, \Delta)}{\partial \tau^2} = -\frac{\partial^2 F(r, \Delta)}{\partial r^2} \left(\frac{1}{\frac{\partial F(r, \Delta)}{\partial r}}\right)^3.$$
 (S.5)

Therefore, plugging (S.3) and (S.4) into (S.5) gives

$$\frac{\partial^2 F^{-1}(\tau,\Delta)}{\partial \tau^2} = -\phi_2(-\Delta,0;r/\sqrt{2}) \frac{2\sqrt{2}r}{(2-r^2)^2} (2-r^2-2\Delta^2) \left\{ \frac{1}{2\sqrt{2}\phi_2(\Delta,0;r/\sqrt{2})} \right\}^3$$
$$= -\frac{r}{(2-r^2)^2} (2-r^2-2\Delta^2) \left\{ \frac{1}{2\sqrt{2}\phi_2(\Delta,0;r/\sqrt{2})} \right\}^2.$$

We further simplify using $\phi_2\left(\Delta, 0; r/\sqrt{2}\right) = \frac{1}{\pi\sqrt{2(2-r^2)}} \exp\left\{-\frac{\Delta^2}{2-r^2}\right\}.$

$$\begin{split} \frac{\partial^2 F^{-1}(\tau,\Delta)}{\partial \tau^2} &= -\frac{r}{(2-r^2)^2} (2-r^2-2\Delta^2) \frac{1}{8} \pi^2 2(2-r^2) \exp\left\{\frac{\Delta^2}{2-r^2}\right\} \\ &= -\frac{\pi^2}{4} \frac{r}{2-r^2} (2-r^2-2\Delta^2) \exp\left\{\frac{\Delta^2}{2-r^2}\right\} \\ &= -\frac{\pi^2 r}{4} (1-\frac{2\Delta^2}{2-r^2}) \exp\left\{\frac{\Delta^2}{2-r^2}\right\}. \end{split}$$

Let $z = \Delta^2/(2 - r^2)$. Since $2 - r^2 \in [1, 2]$, we have $\Delta^2/2 \le z \le \Delta^2$ regardless of the value of r. Then, the second derivative with respect to τ is

$$\frac{\partial^2 F^{-1}}{\partial \tau^2} = \frac{\pi^2 r}{2} (2z - 1) \exp(z).$$
 (S.6)

For $z \leq \frac{1}{2}$, we have the second derivative bounded by

$$\left|\frac{\partial^2 F^{-1}}{\partial \tau^2}\right| \le \frac{\pi^2 |r|}{2}.\tag{S.7}$$

For $z > \frac{1}{2}$, (S.6) is strictly increasing in z. Thus, if $|\Delta| \le M$, we have

$$\left|\frac{\partial^2 F^{-1}}{\partial \tau^2}\right| \le \frac{\pi^2}{2} |r(2M^2 - 1)| \exp(M^2).$$
 (S.8)

To combine both cases (S.7) and (S.8) for all z, we use $\max(1, |2M^2 - 1|) \le |2M^2 + 1|$.

Lemma S.2. Let $F^{-1}(\tau, \Delta)$ be the inverse bridge function for the binary/continuous case. Assume $-M \leq \Delta \leq M$ for some positive value of M, then

$$\left|\frac{\partial^2 F^{-1}}{\partial \Delta^2}\right| \le |r| \left(1 + \frac{\sqrt{\pi}}{\sqrt{2}} M \exp(M^2/2)\right).$$

Proof of Lemma S.2. First, we calculate the first partial derivative of bridge function with respect to Δ :

$$\frac{\partial F(r,\Delta)}{\partial \Delta} = 4 \int_{-\infty}^{0} \phi_2(\Delta, x_2; r/\sqrt{2}) dx_2 - 2\phi(\Delta)$$

= $4 \int_{-\infty}^{0} \phi(\Delta)\phi(x_2|x_1 = \Delta, r/\sqrt{2}) dx_2 - 2\phi(\Delta)$
= $2\phi(\Delta) \left\{ 2\Phi(0|x_1 = \Delta, r/\sqrt{2}) - 1 \right\},$ (S.9)

where $\phi(x_2|x_1 = \Delta, r/\sqrt{2})$ denotes the conditional distribution of $X_2|X_1 = \Delta$ where the correlation between X_1 and X_2 is $r/\sqrt{2}$. For bivariate random variable (X_1, X_2) with correlation $r/\sqrt{2}$, $\phi(x_2|x_1 = \Delta, r/\sqrt{2})$ is the density of the normal distribution with mean $r\Delta/\sqrt{2}$ and variance $1 - r^2/2$. Thus, $\Phi(0|x_1 = \Delta, r/\sqrt{2})$ can be simplified as below where $z = \frac{-r\Delta/\sqrt{2}}{\sqrt{1-r^2/2}}$.

$$\Phi(0|x_1 = \Delta, r/\sqrt{2}) = \int_{-\infty}^0 \frac{1}{\sqrt{2\pi \left(1 - \frac{r^2}{2}\right)}} \exp\left\{-\frac{1}{2} \left(\frac{x_2 - \frac{r\Delta}{\sqrt{2}}}{\sqrt{1 - \frac{r^2}{2}}}\right)^2\right\} dx_2 = \Phi(z) \,. \quad (S.10)$$

Plugging (S.10) into (S.9) gives

$$\frac{\partial F(r,\Delta)}{\partial \Delta} = 2\phi(\Delta) \left\{ 2\Phi(z) - 1 \right\}.$$
(S.11)

Based on the chain rule, the first partial derivative of inverse bridge function with respect to Δ is

$$\frac{\partial F^{-1}(\tau,\Delta)}{\partial \Delta} = \frac{\partial F^{-1}(\tau,\Delta)}{\partial \tau} \frac{\partial \tau}{\partial \Delta} = \frac{1}{\frac{\partial F(r,\Delta)}{\partial r}} \frac{\partial F(r,\Delta)}{\partial \Delta}.$$
 (S.12)

Using (S.11) and (S.3), we obtain

$$\frac{\partial F^{-1}}{\partial \Delta} = \frac{\partial F}{\partial \Delta} \Big/ \frac{\partial F}{\partial r} = \frac{2\phi(\Delta) \left\{ 2\Phi(z) - 1 \right\}}{2\sqrt{2}\phi_2(\Delta, 0; r/\sqrt{2})}.$$

In addition, we replace ϕ and ϕ_2 with the normal density function formula and rearrange further to simplify.

$$\begin{split} \frac{\partial F^{-1}}{\partial \Delta} &= \frac{\frac{1}{\sqrt{2\pi}} \exp\{-\Delta^2/2\} \left\{ 2\Phi(z) - 1 \right\}}{\sqrt{2} \frac{1}{\pi \sqrt{2(2-r^2)}} \exp\{-\frac{\Delta^2}{2-r^2}\}} \\ &= \frac{\pi \sqrt{2} \sqrt{2-r^2}}{2\sqrt{\pi}} \exp\left\{-\frac{\Delta^2(2-r^2) - 2\Delta^2}{2(2-r^2)}\right\} \left\{ 2\Phi(z) - 1 \right\} \\ &= \left(\sqrt{\pi} \sqrt{1-r^2/2}\right) \exp\left\{-\frac{1}{2} \left(\frac{r\Delta/\sqrt{2}}{\sqrt{1-r^2/2}}\right)^2\right\} \left\{ 2\Phi(z) - 1 \right\} \\ &= \frac{\sqrt{1-r^2/2} \left\{ 2\Phi(z) - 1 \right\}}{\sqrt{2}\phi(z)}. \end{split}$$

Next, the second derivative with respect to Δ is

$$\frac{\partial^2 F^{-1}}{\partial \Delta^2} = \frac{\sqrt{1 - r^2/2}}{\sqrt{2}} \left\{ \frac{2 \frac{\partial \Phi(z)}{\partial \Delta}}{\phi(z)} - \frac{(2\Phi(z) - 1)}{\phi(z)^2} \frac{\partial \phi(z)}{\partial \Delta} \right\}.$$

Using the chain rules:

$$\frac{\partial \Phi(z)}{\partial \Delta} = \frac{\partial \Phi(z)}{\partial z} \frac{\partial z}{\partial \Delta} = \phi(z) \frac{\partial z}{\partial \Delta} \quad \text{and} \quad \frac{\partial \phi(z)}{\partial \Delta} = \frac{\partial \phi(z)}{\partial z} \frac{\partial z}{\partial \Delta} = -z\phi(z) \frac{\partial z}{\partial \Delta},$$

we get

$$\begin{split} \frac{\partial^2 F^{-1}}{\partial \Delta^2} &= \frac{\sqrt{1 - r^2/2}}{\sqrt{2}} \left\{ \frac{2\phi(z)\frac{\partial z}{\partial \Delta}}{\phi(z)} + \frac{(2\Phi(z) - 1)}{\phi(z)^2} z\phi(z)\frac{\partial z}{\partial \Delta} \right\} \\ &= \frac{\sqrt{1 - r^2/2}}{\sqrt{2}} \left\{ 2\frac{\partial z}{\partial \Delta} + \frac{z(2\Phi(z) - 1)}{\phi(z)}\frac{\partial z}{\partial \Delta} \right\}. \end{split}$$

Plugging $\frac{\partial z}{\partial \Delta} = -\frac{r/\sqrt{2}}{\sqrt{1-r^2/2}}$ into the previous equation gives

$$\begin{aligned} \frac{\partial^2 F^{-1}}{\partial \Delta^2} &= \frac{\sqrt{1 - r^2/2}}{\sqrt{2}} 2 \frac{-r/\sqrt{2}}{\sqrt{1 - r^2/2}} + \frac{\sqrt{1 - r^2/2}}{\sqrt{2}} \frac{z \frac{-r/\sqrt{2}}{\sqrt{1 - r^2/2}} (2\Phi(z) - 1)}{\phi(z)} \\ &= -r + \frac{-rz(2\Phi(z) - 1)}{2\phi(z)} = -r \left\{ 1 + \frac{z(2\Phi(z) - 1)}{2\phi(z)} \right\}. \end{aligned}$$

Using $|2\Phi(z)-1| \leq 1$ and $1/\phi(z) = \sqrt{2\pi} \exp(z^2/2)$, we find that the second derivative with respect to Δ is bounded by

$$\left|\frac{\partial^2 F^{-1}}{\partial \Delta^2}\right| \le |r| \left(1 + \frac{\sqrt{\pi}}{\sqrt{2}} |z| \exp(z^2/2)\right).$$

Recall that $z = \frac{-r\Delta/\sqrt{2}}{\sqrt{1-r^2/2}}$. $|z| \le |\Delta|$ follows from $-M \le \Delta \le M$ for some positive constant M and $-1 \le r \le 1$. This completes the proof.

Lemma S.3. Let $F^{-1}(\tau, \Delta)$ be the inverse bridge function for the truncated/continuous case. Assume $\Delta \leq M$ for some positive value of M, then

$$\left|\frac{\partial^2 F^{-1}}{\partial \tau^2}\right| \leq \frac{16|r|}{\left\{\Phi(-\sqrt{2}M)\right\}^3}.$$

Proof of Lemma S.3. The bridge function for truncated/continuous case is

$$\tau = F_{TC}(r, \Delta) = F(r, \Delta) = -2\Phi_2(-\Delta, 0; 1/\sqrt{2}) + 4\Phi_3(-\Delta, 0, 0; \Sigma_3(r))$$

where $\Sigma_3(r) = \begin{pmatrix} 1 & 1/\sqrt{2} & r/\sqrt{2} \\ 1/\sqrt{2} & 1 & r \\ r/\sqrt{2} & r & 1 \end{pmatrix}$ and we let inverse be $r = F^{-1}(\tau, \Delta)$. Similarly

to the proof of Lemma S.1, we first calculate the first partial derivative of bridge function with respect to r.

$$\frac{\partial F(r,\Delta)}{\partial r} = 4 \frac{\partial}{\partial r} \Phi_3\left(-\Delta, 0, 0; \boldsymbol{\Sigma}_3(r)\right)$$

$$= 4 \int_{-\infty}^0 \phi_3(-\Delta, x_2, 0; \boldsymbol{\Sigma}_3(r)) dx_2 \frac{1}{\sqrt{2}} + 4 \int_{-\infty}^{-\Delta} \phi_3(x_1, 0, 0; \boldsymbol{\Sigma}_3(r)) dx_1.$$
(S.13)

For $X_1, X_2, X_3 \sim N\left((0\ 0\ 0)^{\top}, \Sigma_3(r)\right)$, the conditional distribution of $X_2|X_1 = -\Delta, X_3 = 0$ is normal distribution with mean $\frac{-\sqrt{2}(1-r^2)\Delta}{2-r^2}$ and the variance $\frac{1-r^2}{2-r^2}$. Therefore, the first integral term of (S.13) can be simplified as

$$\int_{-\infty}^{0} \phi_3(-\Delta, x_2, 0; \mathbf{\Sigma}_3(r)) dx_2 = \int_{-\infty}^{0} \phi_2(-\Delta, 0; r/\sqrt{2}) \phi\left(x_2 | x_1 = -\Delta, x_3 = 0; \frac{1 - r^2}{2 - r^2}\right) dx_2$$
$$= \phi_2(-\Delta, 0; r/\sqrt{2}) \Phi\left(\Delta \sqrt{\frac{2(1 - r^2)}{2 - r^2}}\right).$$
(S.14)

Similarly, using the conditional distribution $X_1|X_2 = 0, X_3 = 0 \sim N(0, 1/2)$, the second term of (S.13) can be re-written as

$$\int_{-\infty}^{-\Delta} \phi_3(x_1, 0, 0; \mathbf{\Sigma}_3(r)) dx_1 = \int_{-\infty}^{-\Delta} \phi_2(0, 0; r) \phi(x_1 | x_2 = 0, x_3 = 0; 1/2) dx_1$$

= $\phi_2(0, 0; r) \Phi(-\sqrt{2}\Delta).$ (S.15)

Plugging (S.14) and (S.15) into (S.13) results in

$$\frac{\partial F(r,\Delta)}{\partial r} = 2\sqrt{2}\phi_2\left(-\Delta,0;r/\sqrt{2}\right)\Phi\left(\Delta\sqrt{\frac{2(1-r^2)}{2-r^2}}\right) + 4\phi_2(0,0;r)\Phi(-\sqrt{2}\Delta).$$

Using the fact that $\phi_2(0,0;r) = \frac{1}{2\pi\sqrt{1-r^2}}$ further gives

$$\frac{\partial F(r,\Delta)}{\partial r} = 2\sqrt{2}\phi_2\left(-\Delta,0;r/\sqrt{2}\right)\Phi\left(\Delta\sqrt{\frac{2(1-r^2)}{2-r^2}}\right) + \frac{2}{\pi\sqrt{1-r^2}}\Phi(-\sqrt{2}\Delta).$$
(S.16)

Then, the second partial derivative with respect to r is

$$\frac{\partial^2 F(r,\Delta)}{\partial r^2} = \frac{\partial}{\partial r} \left\{ 2\sqrt{2}\phi_2 \left(-\Delta, 0; r/\sqrt{2} \right) \Phi \left(\Delta \sqrt{\frac{2(1-r^2)}{2-r^2}} \right) + \frac{2}{\pi\sqrt{1-r^2}} \Phi(-\sqrt{2}\Delta) \right\}$$

$$= 2\sqrt{2} \frac{\partial}{\partial r} \phi_2 \left(-\Delta, 0; r/\sqrt{2} \right) \Phi \left(\Delta \sqrt{\frac{2(1-r^2)}{2-r^2}} \right)$$

$$+ 2\sqrt{2} \phi_2 \left(-\Delta, 0; r/\sqrt{2} \right) \frac{\partial}{\partial r} \Phi \left(\Delta \sqrt{\frac{2(1-r^2)}{2-r^2}} \right)$$

$$+ \frac{2}{\pi} \Phi(-\sqrt{2}\Delta) \frac{\partial}{\partial r} \left(\frac{1}{\sqrt{1-r^2}} \right).$$
(S.17)

Next we find three partial derivatives with respect to r in the previous display separately.

$$\frac{\partial}{\partial r}\phi_2\left(-\Delta, 0; r/\sqrt{2}\right) = \frac{1}{\sqrt{2}}\phi_2(-\Delta, 0; r/\sqrt{2}) \left[\frac{r/\sqrt{2}}{1 - r^2/2} - \frac{\Delta^2 r/\sqrt{2}}{(1 - r^2/2)^2}\right]$$
$$= \phi_2(-\Delta, 0; r/\sqrt{2}) \left[\frac{r}{2 - r^2} - \frac{\Delta^2 r}{(2 - r^2)^2/2}\right]$$
$$= \phi_2(-\Delta, 0; r/\sqrt{2}) \left[\frac{r(2 - r^2) - 2\Delta^2 r}{(2 - r^2)^2}\right]$$
$$= \phi_2(-\Delta, 0; r/\sqrt{2}) \frac{r(2 - r^2 - 2\Delta^2)}{(2 - r^2)^2}.$$
(S.18)

$$\begin{aligned} \frac{\partial}{\partial r} \Phi\left(\Delta \sqrt{\frac{2(1-r^2)}{2-r^2}}\right) &= \phi\left(\Delta \sqrt{\frac{2(1-r^2)}{2-r^2}}\right) \frac{\partial}{\partial r} \left\{\Delta \sqrt{\frac{2(1-r^2)}{2-r^2}}\right\} \\ &= \phi\left(\Delta \sqrt{\frac{2(1-r^2)}{2-r^2}}\right) \frac{\sqrt{2}\Delta}{2} \left(\frac{1-r^2}{2-r^2}\right)^{-1/2} \frac{-2r}{(2-r^2)^2} \qquad (S.19) \\ &= \phi\left(\Delta \sqrt{\frac{2(1-r^2)}{2-r^2}}\right) \frac{-\sqrt{2}r\Delta}{(1-r^2)^{1/2}(2-r^2)^{3/2}}. \\ &\frac{\partial}{\partial r} \left(\frac{1}{\sqrt{1-r^2}}\right) = \left(-\frac{1}{2}\right) (1-r^2)^{-3/2} (-2r) = \frac{r}{(1-r^2)^{3/2}}. \end{aligned}$$

.

Plugging (S.18), (S.19) and (S.20) into (S.17) and rearranging yields

$$\begin{aligned} \frac{\partial^2 F(r,\Delta)}{\partial r^2} &= 2\sqrt{2}\phi_2(-\Delta,0;r/\sqrt{2})\frac{r(2-r^2-2\Delta^2)}{(2-r^2)^2}\Phi\left(\Delta\sqrt{\frac{2(1-r^2)}{2-r^2}}\right) \\ &+ 2\sqrt{2}\phi_2\left(-\Delta,0;r/\sqrt{2}\right)\phi\left(\Delta\sqrt{\frac{2(1-r^2)}{2-r^2}}\right)\frac{-\sqrt{2}r\Delta}{(1-r^2)^{1/2}(2-r^2)^{3/2}} \\ &+ \frac{2r}{\pi(1-r^2)^{3/2}}\Phi(-\sqrt{2}\Delta) \\ &= -\frac{2\sqrt{2}r(2-r^2-2\Delta^2)}{(2-r^2)^2}\phi_2(-\Delta,0;r/\sqrt{2})\Phi\left(\Delta\sqrt{\frac{2(1-r^2)}{2-r^2}}\right) \\ &- \frac{4r\Delta}{(2-r^2)^{3/2}(1-r^2)^{1/2}}\phi_2(-\Delta,0;r/\sqrt{2})\phi\left(\Delta\sqrt{\frac{2(1-r^2)}{2-r^2}}\right) \\ &+ \frac{2r}{\pi\sqrt{(1-r^2)^3}}\Phi(-\sqrt{2}\Delta). \end{aligned}$$
(S.21)

From (S.5), we have

$$\frac{\partial^2 F^{-1}(\tau,\Delta)}{\partial \tau^2} = -\frac{\frac{\partial^2 F(r,\Delta)}{\partial r^2}}{\left\{2\sqrt{2}\phi_2\left(-\Delta,0;r/\sqrt{2}\right)\Phi\left(\Delta\sqrt{\frac{2(1-r^2)}{2-r^2}}\right) + \frac{2}{\pi\sqrt{1-r^2}}\Phi(-\sqrt{2}\Delta)\right\}^3}$$

Here, $\phi_2\left(-\Delta, 0; r/\sqrt{2}\right) \Phi\left(\Delta\sqrt{\frac{2(1-r^2)}{2-r^2}}\right)$ in the denominator is always non-negative. We find the upper bound of this second derivative of F^{-1} with respect to τ by eliminating the non-negative term in the denominator.

$$\left|\frac{\partial^2 F^{-1}(\tau, \Delta)}{\partial \tau^2}\right| \le \left|\frac{\frac{\partial^2 F(r, \Delta)}{\partial r^2}}{\left\{\frac{2}{\pi\sqrt{1-r^2}}\Phi(-\sqrt{2}\Delta)\right\}^3}\right|.$$

Plugging (S.21) into the numerator of the previous display and rearranging results in

$$\begin{split} \left| \frac{\partial^2 F^{-1}(\tau, \Delta)}{\partial \tau^2} \right| \\ \leq \left| -\frac{2\sqrt{2}r(2 - r^2 - 2\Delta^2)}{(2 - r^2)^2} \phi_2(-\Delta, 0; r/\sqrt{2}) \Phi\left(\Delta \sqrt{\frac{2(1 - r^2)}{2 - r^2}}\right) \frac{\pi^3(1 - r^2)^{3/2}}{2^3 \left\{\Phi(-\sqrt{2}\Delta)\right\}^3} \right. \\ \left. + \frac{4r\Delta}{(2 - r^2)^{3/2}(1 - r^2)^{1/2}} \phi_2(-\Delta, 0; r/\sqrt{2}) \phi\left(\Delta \sqrt{\frac{2(1 - r^2)}{2 - r^2}}\right) \frac{\pi^3(1 - r^2)^{3/2}}{2^3 \left\{\Phi(-\sqrt{2}\Delta)\right\}^3} \right. \\ \left. - \frac{r\pi^2}{\left(\Phi(-\sqrt{2}\Delta)\right)^2} \right| \\ \leq |r| \left| \frac{2\sqrt{2}(2 - r^2 - 2\Delta^2)}{(2 - r^2)^2} \phi_2(-\Delta, 0; r/\sqrt{2}) \Phi\left(\Delta \sqrt{\frac{2(1 - r^2)}{2 - r^2}}\right) \frac{\pi^3(1 - r^2)^{3/2}}{2^3 \left\{\Phi(-\sqrt{2}\Delta)\right\}^3} \right| \\ \left. + |r| \left| \frac{4\Delta(1 - r^2)}{(2 - r^2)^{3/2}} \phi_2(-\Delta, 0; r/\sqrt{2}) \phi\left(\Delta \sqrt{\frac{2(1 - r^2)}{2 - r^2}}\right) \frac{\pi^3}{2^3 \left\{\Phi(-\sqrt{2}\Delta)\right\}^3} \right| \\ \left. + |r| \left| \frac{\pi^2}{\left(\Phi(-\sqrt{2}\Delta)\right)^2} \right|. \end{split}$$

To further simplify, we use $2 - r^2 \in [1, 2], 1 - r^2 \in [0, 1], \Phi(x) \leq 1$ for all $x \in \mathbb{R}$ and $\frac{1-r^2}{(2-r^2)^{3/2}} \leq \frac{1}{2\sqrt{2}}$ for all $r \in [-1, 1]$. In addition, we have

$$\phi\left(\Delta\sqrt{\frac{2(1-r^2)}{2-r^2}}\right) \le \phi\left(|\Delta|\right) = \frac{1}{\sqrt{2\pi}}\exp\left\{-\frac{\Delta^2}{2}\right\}$$

from $0 \leq \frac{2(1-r^2)}{2-r^2} \leq 1$ and

$$\phi_2\left(-\Delta, 0; r/\sqrt{2}\right) = \frac{1}{\pi\sqrt{2(2-r^2)}} \exp\left\{-\frac{\Delta^2}{2-r^2}\right\} \le \frac{1}{\pi\sqrt{2}} \exp\left\{-\frac{\Delta^2}{2}\right\}.$$

Therefore,

$$\begin{aligned} \left| \frac{\partial^2 F^{-1}(\tau, \Delta)}{\partial \tau^2} \right| \\ &\leq |r| \left| \frac{2\sqrt{2}}{\pi\sqrt{2}} (2 - r^2 - 2\Delta^2) \exp\left\{ -\frac{\Delta^2}{2} \right\} \frac{\pi^3}{2^3 \left\{ \Phi(-\sqrt{2}\Delta) \right\}^3} \right| \\ &+ |r| \left| 4\frac{|\Delta|}{\pi\sqrt{2}} \exp\left\{ -\frac{\Delta^2}{2} \right\} \frac{1}{\sqrt{2\pi}} \exp\left\{ -\frac{\Delta^2}{2} \right\} \frac{\pi^3}{2^3 \left\{ \Phi(-\sqrt{2}\Delta) \right\}^3} \right| + |r| \left| \frac{\pi^2}{\left(\Phi(-\sqrt{2}\Delta) \right)^2} \right|, \end{aligned}$$

and further cancelling and rearranging gives

$$\begin{aligned} &\left|\frac{\partial^2 F^{-1}(\tau, \Delta)}{\partial \tau^2}\right| \\ &\leq |r|\frac{\pi^2}{2^2} \frac{|2 - r^2 - 2\Delta^2| \exp\left\{-\frac{\Delta^2}{2}\right\}}{\left\{\Phi(-\sqrt{2}\Delta)\right\}^3} + |r|\frac{\pi^{3/2}}{4} \frac{|\Delta| \exp\left\{-\Delta^2\right\}}{\left\{\Phi(-\sqrt{2}\Delta)\right\}^3} + |r|\frac{\pi^2}{\left\{\Phi(-\sqrt{2}\Delta)\right\}^3}.\end{aligned}$$

Assume that $\Delta \leq M$ for some positive constant M. Otherwise, $\Phi(-\sqrt{2}\Delta) \to 0$ which leads the upper bound of second derivative of F^{-1} with respect to τ to infinity. Using the fact that $|\Delta \exp\{-\Delta^2\}| \leq \exp\{-1/2\}/\sqrt{2}$ for all $\Delta \in \mathbb{R}$, we obtain

$$\left| \frac{\partial^2 F^{-1}(\tau, \Delta)}{\partial \tau^2} \right| \leq |r| \frac{\pi^2}{2^2} \frac{|2 - r^2 - 2\Delta^2| \exp\left\{-\frac{\Delta^2}{2}\right\}}{\left\{\Phi(-\sqrt{2}M)\right\}^3} + |r| \frac{\pi^{3/2}}{4\sqrt{2}} \frac{\exp\{-1/2\}}{\left\{\Phi(-\sqrt{2}M)\right\}^3} + |r| \frac{\pi^2}{\left\{\Phi(-\sqrt{2}M)\right\}^2}.$$
(S.22)

From $2 - r^2 \in [1, 2]$, we have $1 - 2\Delta^2 < 2 - r^2 - 2\Delta^2 < 2 - 2\Delta^2$. If $\Delta^2 = 3/4$, $|2 - 2\Delta^2| = |1 - 2\Delta^2| = 1/2$. For $\Delta^2 < 3/4$, $|2 - r^2 - 2\Delta^2| \le 2 - 2\Delta^2$ which leads to

$$|2 - r^2 - 2\Delta^2| \exp\left\{-\frac{\Delta^2}{2}\right\} \le (2 - 2\Delta^2) \exp\left\{-\frac{\Delta^2}{2}\right\} \le 2.$$
 (S.23)

On the other hand, if $\Delta^2 > 3/4$, $|2 - r^2 - 2\Delta^2| \le 2\Delta^2 - 1$. Thus,

$$|2 - r^2 - 2\Delta^2| \exp\left\{-\frac{\Delta^2}{2}\right\} \le (2\Delta^2 - 1) \exp\left\{-\frac{\Delta^2}{2}\right\} \le 4 \exp\left\{-\frac{1}{2}\right\}$$

Using $4 \exp \{-1/2\} < 2$ and (S.23), we obtain $|2-r^2-2\Delta^2| \exp \{-\Delta^2/2\} \le 2$ for all $\Delta \in \mathbb{R}$ and (S.22) can be simplified as

$$\left|\frac{\partial^2 F^{-1}(\tau, \Delta)}{\partial \tau^2}\right| \le \frac{|r|\pi^2}{\left\{\Phi(-\sqrt{2}M)\right\}^3} \left[\frac{1}{2} + \frac{\exp\{-1/2\}}{4\sqrt{2\pi}} + \left\{\Phi(-\sqrt{2}M)\right\}\right].$$

Finally, using $\pi^2 \left\{ \frac{1}{2} + \frac{\exp(-1/2)}{4\sqrt{2\pi}} + 1 \right\} \le 16$ completes the proof.

Lemma S.4. Let $F^{-1}(\tau, \Delta)$ be the inverse bridge function for the truncated/continuous case. Assume $\Delta \leq M$ for some positive value of M, then

$$\left|\frac{\partial^2 F^{-1}}{\partial \Delta^2}\right| \le \frac{\sqrt{1 - r^2} \left(4 + 6M\right)}{\Phi(-\sqrt{2}M)} + \frac{5\sqrt{1 - r^2}}{\left\{\Phi(-\sqrt{2}M)\right\}^2}$$

Proof of Lemma S.4. Consider the first partial derivative of bridge function F with respect to Δ :

$$\begin{aligned} \frac{\partial F(r,\Delta)}{\partial \Delta} &= \frac{\partial}{\partial \Delta} \left[-2\Phi_2(-\Delta,0;1/\sqrt{2}) + 4\Phi_3\left(-\Delta,0,0;\boldsymbol{\Sigma}_3(r)\right) \right] \\ &= -2\frac{\partial}{\partial \Delta} \int_{-\infty}^{-\Delta} \int_{-\infty}^{0} \phi_2(x_1,x_2;1/\sqrt{2}) dx_2 dx_1 \\ &+ 4\frac{\partial}{\partial \Delta} \int_{-\infty}^{-\Delta} \int_{-\infty}^{0} \int_{-\infty}^{0} \phi_3\left(x_1,x_2,x_3;\boldsymbol{\Sigma}_3(r)\right) dx_3 dx_2 dx_1 \\ &= 2\int_{-\infty}^{0} \phi_2(-\Delta,x_2;1/\sqrt{2}) dx_2 - 4\int_{-\infty}^{0} \int_{-\infty}^{0} \phi_3\left(-\Delta,x_2,x_3;\boldsymbol{\Sigma}_3(r)\right) dx_2 dx_3 \end{aligned}$$
(S.24)

For a bivariate random variable (X_1, X_2) with mean $(0 \ 0)^{\top}$ and correlation $1/\sqrt{2}$, the conditional distribution $X_2|X_1 = -\Delta$ satisfies $N(-\Delta/2, 1/2)$. Then, the first integral term in the previous display can be simplified as

$$\int_{-\infty}^{0} \phi_2(-\Delta, x_2; 1/\sqrt{2}) dx_2 = \int_{-\infty}^{0} \phi(-\Delta) \phi(x_2 | x_1 = -\Delta; 1/\sqrt{2}) dx_2$$
$$= \phi(\Delta) \int_{-\infty}^{0} \frac{1}{\sqrt{2\pi}/\sqrt{2}} \exp\left\{-\frac{1}{2} \left(\frac{x_2 + \Delta/2}{1/\sqrt{2}}\right)^2\right\} dx_2 \quad (S.25)$$
$$= \phi(\Delta) \Phi(\Delta/\sqrt{2}).$$

Note that $\phi(\Delta) = \phi(-\Delta)$. For $X_1, X_2, X_3 \sim N\left((0\ 0\ 0)^{\top}, \Sigma_3(r)\right)$, since the conditional distribution is

$$X_2, X_3 | X_1 = -\Delta \sim N\left(\begin{pmatrix} -\frac{\Delta}{\sqrt{2}} \\ -\frac{r\Delta}{\sqrt{2}} \end{pmatrix}, \mathbf{\Sigma}_2(r) = \begin{pmatrix} 1/2 & r/2 \\ r/2 & (2-r^2)/2 \end{pmatrix} \right), \quad (S.26)$$

we have

$$\int_{-\infty}^{0} \int_{-\infty}^{0} \phi_3(-\Delta, x_2, x_3; \mathbf{\Sigma}_3(r)) \, dx_2 dx_3$$

=
$$\int_{-\infty}^{0} \int_{-\infty}^{0} \phi(-\Delta) \phi_2(x_2, x_3 | x_1 = -\Delta; \mathbf{\Sigma}_2(r)) \, dx_2 dx_3$$

If we let $g(r, \Delta) = \int_{-\infty}^{0} \int_{-\infty}^{0} \phi_2(x_2, x_3 | x_1 = -\Delta; \Sigma_2(r)) dx_2 dx_3$, then the second term in (S.24) is

$$\int_{-\infty}^{0} \int_{-\infty}^{0} \phi_3(-\Delta, x_2, x_3; \Sigma_3(r)) \, dx_2 dx_3 = \phi(\Delta)g(r, \Delta). \tag{S.27}$$

Using (S.25) and (S.27), we obtain

$$\frac{\partial F(r,\Delta)}{\partial \Delta} = 2\phi(\Delta)\Phi(\Delta/\sqrt{2}) - 4\phi(\Delta)g(r,\Delta).$$

Using (S.12), we obtain the first partial derivative of F^{-1} with respect to Δ

$$\frac{\partial F^{-1}}{\partial \Delta} = \frac{\partial F}{\partial \Delta} \Big/ \frac{\partial F}{\partial r} = \frac{2\phi(\Delta)\Phi(\Delta/\sqrt{2}) - 4\phi(\Delta)g(r,\Delta)}{2\sqrt{2}\phi_2\left(-\Delta,0;r/\sqrt{2}\right)\Phi\left(\Delta\sqrt{\frac{2(1-r^2)}{2-r^2}}\right) + \frac{2}{\pi\sqrt{1-r^2}}\Phi(-\sqrt{2}\Delta)}.$$

Let the whole term in the denominator of $\frac{\partial F^{-1}}{\partial \Delta}$ as $H(r, \Delta)$, then the second derivative of F^{-1} with respect to Δ is

$$\begin{aligned} \frac{\partial^2 F^{-1}}{\partial \Delta^2} &= \frac{\partial}{\partial \Delta} \frac{2\phi(\Delta)\Phi(\Delta/\sqrt{2}) - 4\phi(\Delta)g(r,\Delta)}{H(r,\Delta)} \\ &= \frac{-2\Delta\phi(\Delta)\Phi(\Delta/\sqrt{2}) + \sqrt{2}\phi(\Delta)\phi(\Delta/\sqrt{2}) + 4\Delta\phi(\Delta)g(r,\Delta) - 4\phi(\Delta)\frac{\partial g(r,\Delta)}{\partial \Delta}}{H(r,\Delta)} \\ &- \frac{2\phi(\Delta)\Phi(\Delta/\sqrt{2}) - 4\phi(\Delta)g(r,\Delta)}{H(r,\Delta)^2}\frac{\partial H(r,\Delta)}{\partial \Delta}. \end{aligned}$$
(S.28)

Here, $H(r, \Delta)$ can be rewritten as below using normal probability density function.

$$H(r,\Delta) = \frac{2}{\pi\sqrt{2-r^2}} \exp\left\{-\frac{\Delta^2}{2-r^2}\right\} \Phi\left(\Delta\sqrt{\frac{2(1-r^2)}{2-r^2}}\right) + \frac{2}{\pi\sqrt{1-r^2}} \Phi(-\sqrt{2}\Delta)$$

Since $\frac{2}{\pi\sqrt{2-r^2}} \exp\left\{-\frac{\Delta^2}{2-r^2}\right\} \Phi\left(\Delta\sqrt{\frac{2(1-r^2)}{2-r^2}}\right) \ge 0$, we have
$$H(r,\Delta) \ge \frac{2}{\pi\sqrt{1-r^2}} \Phi(-\sqrt{2}\Delta)$$

and we find the upper bound for $H(r, \Delta)^{-1}$ and $H(r, \Delta)^{-2}$ from this lower bound.

$$\frac{1}{H(r,\Delta)} \leq \frac{\pi\sqrt{1-r^2}}{2\Phi(-\sqrt{2}\Delta)}
\frac{1}{H(r,\Delta)^2} \leq \frac{\pi^2(1-r^2)}{2^2 \left\{\Phi(-\sqrt{2}\Delta)\right\}^2}.$$
(S.29)

The first derivative of $H(r, \Delta)$ is

$$\begin{aligned} \frac{\partial H(r,\Delta)}{\partial \Delta} &= \frac{2}{\pi\sqrt{2-r^2}} \exp\left\{-\frac{\Delta^2}{2-r^2}\right\} \left(-\frac{2\Delta}{2-r^2}\right) \Phi\left(\Delta\sqrt{\frac{2(1-r^2)}{2-r^2}}\right) \\ &+ \frac{2}{\pi\sqrt{2-r^2}} \exp\left\{-\frac{\Delta^2}{2-r^2}\right\} \phi\left(\Delta\sqrt{\frac{2(1-r^2)}{2-r^2}}\right) \sqrt{\frac{2(1-r^2)}{2-r^2}} \\ &+ \frac{2}{\pi\sqrt{1-r^2}} \phi(-\sqrt{2}\Delta)(-\sqrt{2}). \end{aligned}$$

Using the facts that $|\Delta \exp\{-\Delta^2/2\}| \leq \exp\{-1/2\}$, $\exp\{-\Delta^2/2\} \leq 1$ for all Δ and $\phi(x) \leq \frac{1}{\sqrt{2\pi}}$ for all $x \in \mathbb{R}$, we obtain

$$\left| \frac{\partial H(r, \Delta)}{\partial \Delta} \right| \le \frac{4}{\pi} \exp\left\{ -\frac{1}{2} \right\} + \frac{2}{\pi} \frac{1}{\sqrt{2\pi}} + \frac{2\sqrt{2}}{\pi\sqrt{1 - r^2}} \frac{1}{\sqrt{2\pi}} \le c_1 + c_2 \frac{1}{\sqrt{1 - r^2}}$$
(S.30)

where $c_1 = \frac{4}{\pi} \exp\left\{-\frac{1}{2}\right\} + \frac{\sqrt{2}}{\pi\sqrt{\pi}}$ and $c_2 = \frac{2}{\pi\sqrt{\pi}}$ are constants that do not depend on r and Δ . Plugging (S.29) and (S.30) into (S.28) gives us

$$\begin{split} \left| \frac{\partial^2 F^{-1}}{\partial \Delta^2} \right| \\ &\leq \frac{\pi \sqrt{1 - r^2}}{2\Phi(-\sqrt{2}\Delta)} \left\{ 2|\Delta| \phi(\Delta) \Phi(\Delta/\sqrt{2}) + \frac{\sqrt{2}}{2\pi} + 4|\Delta| \phi(\Delta) g(r, \Delta) + 4\phi(\Delta) \left| \frac{\partial g(r, \Delta)}{\partial \Delta} \right| \right\} \\ &- \left(c_1 + c_2 \frac{1}{\sqrt{1 - r^2}} \right) \frac{\pi^2 (1 - r^2)}{2^2 \left\{ \Phi(-\sqrt{2}\Delta) \right\}^2} \left| 2\phi(\Delta) \Phi(\Delta/\sqrt{2}) - 4\phi(\Delta) g(r, \Delta) \right|. \end{split}$$

We use $|\Delta|\phi(\Delta) \leq \exp\{-1/2\}/\sqrt{2\pi}$ and $\phi(x) \leq \frac{1}{\sqrt{2\pi}}$ for all $x \in \mathbb{R}$ to simplify further.

$$\left|\frac{\partial^{2}F^{-1}}{\partial\Delta^{2}}\right| \leq \frac{\pi\sqrt{1-r^{2}}}{2\Phi(-\sqrt{2}\Delta)} \left[\frac{2\exp\left\{-\frac{1}{2}\right\}}{\sqrt{2\pi}} + \frac{\sqrt{2}}{2\pi} + \frac{4\exp\left\{-\frac{1}{2}\right\}}{\sqrt{2\pi}}g(r,\Delta) + \frac{4}{\sqrt{2\pi}}\left|\frac{\partial g(r,\Delta)}{\partial\Delta}\right|\right] + \frac{\pi^{2}\sqrt{1-r^{2}}\left(c_{2}+c_{1}\sqrt{1-r^{2}}\right)}{2^{2}\left\{\Phi(-\sqrt{2}\Delta)\right\}^{2}}\left|\frac{2}{2\pi} - \frac{4}{\sqrt{2\pi}}g(r,\Delta)\right|.$$
(S.31)

Next, we find the upper bound for $g(r, \Delta)$ and $\frac{\partial g(r, \Delta)}{\partial \Delta}$.

$$\begin{split} g(r,\Delta) &= \int_{-\infty}^{0} \int_{-\infty}^{0} \phi_{2}\left(x_{2}, x_{3} | x_{1} = -\Delta; \Sigma_{2}(r)\right) dx_{2} dx_{3} \\ &= \int_{-\infty}^{0} \int_{-\infty}^{0} \phi\left(x_{3} | x_{2}; rx_{2}^{2}, 1 - r^{2}\right) dx_{3} \phi\left(x_{2}; -\Delta/\sqrt{2}, 1/2\right) dx_{2} \\ &= \int_{-\infty}^{0} \int_{-\infty}^{0} \frac{1}{\sqrt{2\pi(1 - r^{2})}} \exp\left\{-\frac{(x_{3} - rx_{2})^{2}}{2(1 - r^{2})}\right\} dx_{3} \frac{1}{\sqrt{\pi}} \exp\left\{-\left(x_{2} + \frac{\Delta}{\sqrt{2}}\right)^{2}\right\} dx_{2} \\ &= \frac{1}{\sqrt{\pi}} \int_{-\infty}^{0} \Phi\left(\frac{-rx_{2}}{\sqrt{1 - r^{2}}}\right) \exp\left\{-\left(x_{2} + \frac{\Delta}{\sqrt{2}}\right)^{2}\right\} dx_{2}. \end{split}$$

For bivariate random variable $(x_2, x_3 | x_1 = -\Delta)$ in (S.26), the conditional distribution $X_3 | X_2 = x_2$ is normally distributed with mean rx_2^2 and variance $1 - r^2$, denoted as

 $\phi(x_3|x_2; rx_2^2, 1 - r^2)$ in the second line. $\phi(x_2; -\Delta/\sqrt{2}, 1/2)$ denotes probability density function of a normal variable x_2 with mean $-\Delta/\sqrt{2}$ and variance 1/2. The upper bound for $g(r, \Delta)$ is

$$|g(r,\Delta)| \le \frac{1}{\sqrt{\pi}} \int_{-\infty}^{0} \exp\left\{-\frac{1}{2} \left(\frac{x_2 + \Delta/\sqrt{2}}{1/\sqrt{2}}\right)^2\right\} dx_2 = \Phi(\Delta) \le 1.$$
(S.32)

The first derivative of $g(r, \Delta)$ with respect to Δ is

$$\frac{\partial g(r,\Delta)}{\partial \Delta} = \frac{1}{\sqrt{\pi}} \int_{-\infty}^{0} \Phi\left(\frac{-rx_2}{\sqrt{1-r^2}}\right) \exp\left\{-(x_2 + \Delta/\sqrt{2})^2\right\} (-\sqrt{2}x_2 - \Delta) dx_2$$
$$= -\sqrt{\frac{2}{\pi}} \int_{-\infty}^{0} x_2 \Phi\left(\frac{-rx_2}{\sqrt{1-r^2}}\right) \exp\left\{-(x_2 + \Delta/\sqrt{2})^2\right\} dx_2 - \Delta g(r,\Delta),$$

and the upper bound is

$$\left|\frac{\partial g(r,\Delta)}{\partial \Delta}\right| \leq \left|\sqrt{\frac{2}{\pi}} \int_{-\infty}^{0} x_2 \exp\left\{-(x_2 + \Delta/\sqrt{2})^2\right\} dx_2\right| + |\Delta|\Phi(\Delta).$$

Using the change of variable technique via $y = \sqrt{2}(x_2 + \Delta/\sqrt{2})$ yields

$$\begin{aligned} \left| \sqrt{\frac{2}{\pi}} \int_{-\infty}^{0} x_2 \exp\left\{-(x_2 + \Delta/\sqrt{2})^2\right\} dx_2 \right| \\ &= \left| \frac{\sqrt{2}}{\sqrt{2\pi}} \int_{-\infty}^{\Delta} \left(\frac{y}{\sqrt{2}} - \frac{\Delta}{\sqrt{2}}\right) \exp\left\{-\frac{y^2}{2}\right\} dy \right| \\ &= \left| \frac{\sqrt{2}}{\sqrt{2\pi}} \int_{-\infty}^{\Delta} \frac{y}{\sqrt{2}} \exp\left\{-\frac{y^2}{2}\right\} dy \right| + \left| \frac{\sqrt{2}}{\sqrt{2\pi}} \int_{-\infty}^{\Delta} \frac{\Delta}{\sqrt{2}} \exp\left\{-\frac{y^2}{2}\right\} dy \right| \\ &\leq \frac{1}{\sqrt{2\pi}} \exp\left\{-\frac{\Delta^2}{2}\right\} + |\Delta| \Phi(\Delta). \end{aligned}$$

Therefore, assume that $\Delta \leq M$ for a positive M,

$$\left|\frac{\partial g(r,\Delta)}{\partial \Delta}\right| = \frac{1}{\sqrt{2\pi}} \exp\left\{-\frac{\Delta^2}{2}\right\} + 2|\Delta|\Phi(\Delta) \le \frac{1}{\sqrt{2\pi}} + 2M.$$

Plugging the upper bound of $g(r, \Delta)$ and $\frac{\partial g(r, \Delta)}{\partial \Delta}$ into (S.31) gives

$$\left|\frac{\partial^2 F^{-1}}{\partial \Delta^2}\right| \leq \frac{\pi\sqrt{1-r^2}}{2\Phi(-\sqrt{2}\Delta)} \left[c_3 + \frac{4}{\sqrt{2\pi}} \left(\frac{1}{\sqrt{2\pi}} + 2M\right)\right] + \frac{\pi^2\sqrt{1-r^2} \left(c_2 + c_1\sqrt{1-r^2}\right)c_4}{2^2 \left\{\Phi(-\sqrt{2}\Delta)\right\}^2}$$

where $c_3 = \frac{2 \exp\left\{-\frac{1}{2}\right\}}{\sqrt{2\pi}} + \frac{\sqrt{2}}{2\pi} + \frac{4 \exp\left\{-\frac{1}{2}\right\}}{\sqrt{2\pi}} \approx 1.68$ and $c_4 = \frac{4}{\sqrt{2\pi}} - \frac{1}{\pi} \approx 1.28$. Note that $\sqrt{1 - r^2} \ge 1 - r^2$ for all $r \in (-1, 1)$. To further simplify, we use $\frac{\pi}{2}c_3 + 1 \le 4$, $2\sqrt{2\pi} \le 6$ and $\frac{\pi^2 c_4(c_1 + c_2)}{2^2} \le 5$. This concludes the proof.

Lemma S.5. Let f^{-1} is an inverse function of f such that y = f(x) and $x = f^{-1}(y)$. Then,

$$\frac{\partial f^{-1}(y)}{\partial y} = \frac{1}{\frac{\partial f(x)}{\partial x}} \quad (expressed in y).$$

Proof of Lemma S.5. We take a derivative with respect to x on both side of $f^{-1}(y) = x$, then we obtain $\frac{\partial f^{-1}(y)}{\partial x} = 1$. By the chain rule,

$$\frac{\partial f^{-1}(y)}{\partial y}\frac{\partial y}{\partial x} = 1$$

Therefore,

$$\frac{\partial f^{-1}(y)}{y} = \frac{1}{\frac{\partial y}{\partial x}} = \frac{1}{\frac{\partial f(x)}{\partial x}}.$$

Lemma S.6. Let f^{-1} is an inverse function of f such that y = f(x) and $x = f^{-1}(y)$. Then,

$$\frac{\partial^2 f^{-1}(y)}{\partial y^2} = -\frac{\partial^2 f(x)}{\partial x^2} \left(\frac{1}{\frac{\partial f(x)}{\partial x}}\right)^3 \quad (expressed in y).$$

Proof of Lemma S.6. From the result of Lemma S.5, we differentiate $\frac{\partial f^{-1}(y)}{\partial y}$ one more time with respect to y using the chain rule to obtain

$$\frac{\partial}{\partial y}\frac{\partial f^{-1}(y)}{\partial y} = \frac{\partial}{\partial y}\frac{1}{\frac{\partial f(x)}{\partial x}} = -\frac{1}{\left(\frac{\partial f(x)}{\partial x}\right)^2}\frac{\partial^2 f(x)}{\partial x^2}\frac{\partial x}{\partial y} = -\frac{1}{\left(\frac{\partial f(x)}{\partial x}\right)^2}\frac{\partial^2 f(x)}{\partial x^2}\frac{\partial f^{-1}(y)}{\partial y}.$$

Lemma S.7. For bivariate normal probability density function with mean $\mathbf{0}$ and correlation r,

$$\phi(x_1, x_2; r) = \frac{1}{2\pi} \frac{1}{\sqrt{1 - r^2}} \exp\left[-\frac{1}{2(1 - r^2)} \left\{x_1^2 + 2rx_1x_2 + x_2^2\right\}\right],$$

the partial derivative with respect to r and x_1 is

$$\frac{\partial \phi(x_1, x_2; r)}{\partial r} = \phi(x_1, x_2; r) \left[\frac{r}{1 - r^2} - \frac{x_1 x_2}{1 - r^2} - \frac{(x_1^2 + 2rx_1 x_2 + x_2^2)r}{(1 - r^2)^2} \right]$$
$$\frac{\partial \phi(x_1, x_2; r)}{\partial x_1} = -\phi(x_1, x_2; r) \frac{x_1 + rx_2}{1 - r^2}.$$

Proof of Lemma S.7.

Consider

$$\begin{split} \frac{\partial \phi(x_1, x_2; r)}{\partial r} &= \left\{ \frac{\partial}{\partial r} \frac{1}{\sqrt{1 - r^2}} \right\} \frac{1}{2\pi} \exp\left[-\frac{x_1^2 + 2rx_1x_2 + x_2^2}{2(1 - r^2)} \right] \\ &+ \phi(x_1, x_2; r) \left[\frac{\partial}{\partial r} \left\{ -\frac{x_1^2 + 2rx_1x_2 + x_2^2}{2(1 - r^2)} \right\} \right] \\ &= -\frac{1}{2} \frac{1}{\sqrt{1 - r^2}} \frac{-2r}{1 - r^2} \frac{1}{2\pi} \exp\left[-\frac{1}{2(1 - r^2)} \left\{ x_1^2 + 2rx_1x_2 + x_2^2 \right\} \right] \\ &+ \phi(x_1, x_2; r) \left\{ -\frac{2x_1x_2}{2(1 - r^2)} - \frac{x_1^2 + 2rx_1x_2 + x_2^2}{2} \left(-\frac{-2r}{(1 - r^2)^2} \right) \right\} \\ &= \phi(x_1, x_2; r) \left[\frac{r}{1 - r^2} - \frac{x_1x_2}{1 - r^2} - \frac{(x_1^2 + 2rx_1x_2 + x_2^2)r}{(1 - r^2)^2} \right]. \end{split}$$

Next

$$\begin{aligned} \frac{\partial \phi(x_1, x_2; r)}{\partial x_1} &= \phi(x_1, x_2; r) \left[\frac{\partial}{\partial x_1} \left\{ -\frac{1}{2(1-r^2)} \left(x_1^2 + 2rx_1 x_2 + x_2^2 \right) \right\} \right] \\ &= -\phi(x_1, x_2; r) \frac{1}{2(1-r^2)} \{ 2x_1 + 2rx_2 \} \\ &= -\phi(x_1, x_2; r) \frac{x_1 + rx_2}{1-r^2}. \end{aligned}$$

г		٦	
L			

References

- Weiser, A. and Zarantonello, S. E. (1988). A note on piecewise linear and multilinear table interpolation in many dimensions. *Mathematics of Computation*, 50, 189–196.
- Yoon, G., Carroll, R. J., and Gaynanova, I. (2020). Sparse semiparametric canonical correlation analysis for data of mixed types. *Biometrika*, asaa007.