Bayesian Quadrature Optimization for Probability Threshold Robustness Measure

Shogo Iwazaki Department of Computer Science, Nagoya Institute of Technology Gokiso-cho, Showa-ku, Nagoya, 466-8555, Japan

> Yu Inatsu RIKEN Center for Advanced Intelligence Project 1-4-1 Nihonbashi, Chuo-ku, Tokyo, 103-0027, Japan

> > Ichiro Takeuchi

Department of Computer Science/Research Institute for Information Science, Nagoya Institute of Technology Gokiso-cho, Showa-ku, Nagoya, 466-8555, Japan takeuchi.ichiro@nitech.ac.jp

Abstract

In many product development problems, the performance of the product is governed by two types of parameters called design parameter and environmental parameter. While the former is fully controllable, the latter varies depending on the environment in which the product is used. The challenge of such a problem is to find the design parameter that maximizes the probability that the performance of the product will meet the desired requisite level given the variation of the environmental parameter. In this paper, we formulate this practical problem as active learning (AL) problems and propose efficient algorithms with theoretically guaranteed performance. Our basic idea is to use Gaussian Process (GP) model as the surrogate model of the product development process, and then to formulate our AL problems as Bayesian Quadrature Optimization problems for probabilistic threshold robustness (PTR) measure. We derive credible intervals for the PTR measure and propose AL algorithms for the optimization and level set estimation of the PTR measure. We clarify the theoretical properties of the proposed algorithms and demonstrate their efficiency in both synthetic and real-world product development problems.

1 Introduction

In many product development problems, the performance of the product is governed by two types of parameters called *design parameter* and *environmental parameter*. While design parameter is fully controllable, environmental parameter varies depending on the environment in which the product is used. The challenge of such a problem is to identify the design parameter that maximizes the probability that the performance of the product will meet a desired requisite level given the variation of the environmental parameter. In this problem setup, it is important to clarify the difference between the *development phase* and the *use phase* of the product. During the *development phase*, we can arbitrarily specify both the design and environmental parameters. On the other hand, during the use phase, the design parameter is held fixed, while the environmental parameter varies. The goal of

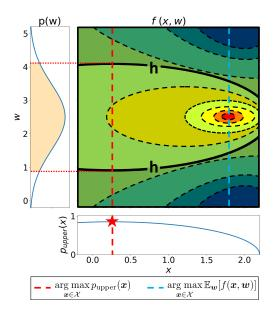


Figure 1: An illustration of our problem setup in a two-dimensional synthetic example. The horizontal and the vertical axes represent the design parameter x and the environmental parameter w, respectively. Our goals is to find the design parameter x^* that maximizes $p_{upper}(x)$ -the probability that the function f exceeds the desired requisite level h under the variation of the environmental parameter w characterized by the probability density p(w). In this example, the optimal design parameter x^* is indicated by the yellow star and dotted line and the $p_{upper}(\boldsymbol{x}^*)$ is indicated by the filled area of the probability distribution in the left. In addition, the blue dotted line represents the design parameter that maximizes the expected value of $f(\boldsymbol{x}, \boldsymbol{w})$. In general, the design parameter that maximizes the expected value of f and those that maximize p_{upper} are not the same.

this paper is to formulate this practical problem as active learning (AL) problems and to propose efficient AL algorithms with theoretically guaranteed performances.

Let us represent the performance of a product as a real-valued function f(x, w) and the desired threshold of the performance as a scalar h, where $x \in \mathcal{X} \subseteq \mathbb{R}^d$ is design parameter and $w \in \Omega \subseteq \mathbb{R}^k$ is environmental parameter. We consider the problem of finding the design parameter x such that the probability that f(x, w) > h is as large as possible or greater than a certain value under the variation of the environmental parameter w. Let

$$p_{\text{upper}}(\boldsymbol{x}) = \int_{\Omega} \mathbb{1}[f(\boldsymbol{x}, \boldsymbol{w}) > h] p(\boldsymbol{w}) d\boldsymbol{w}, \qquad (1)$$

where 1 is the indicator function and p(w) is the probability density (mass) function of w^{-1} . This measure is referred to as the *probabilistic threshold robustness (PTR) measure* in the context of robust optimization [1]. Figure 1 illustrates the problem setup considered in this paper.

In order to make the development phase more efficient, it is desirable to be able to find the design parameter x that maximize $p_{upper}(x)$ or to know the range of design parameter x such that $p_{upper}(x)$ is sufficiently enough with as little trial and error as possible. Therefore, in this paper, we consider AL problems for the optimization and the Level Set Estimation (LSE) of $p_{upper}(x)$. Our basic idea is to consider the function f(x, w) as a black-box function that is costly to evaluate and to use the Gaussian Process (GP) model as its surrogate model. We make use of the uncertainties of the blackbox function estimated by the surrogate GP model to determine how the design parameter x and the environmental parameter w should be selected at the development stage for the optimization and LSE of $p_{upper}(x)$.

Contributions Our contributions in this paper are as follows. First, we introduce new problem setups that are motivated from practical product development problems that involve optimization and LSE of the PTR measure $p_{upper}(x)$. Second, we develop AL methods for the optimization and LSE problems which require non-trivial derivation of credible intervals of $p_{upper}(x)$, Third, we analyze the theoretical properties of ϵ -regret (see §2) for the optimization setting, and ϵ -accuracy (see §2) for the LSE setting. Finally, we demonstrate the efficiency of the proposed methods in both synthetic and real-world problems.

Related works AL methods for optimization and LSE problems have been studied in the contexts of Bayesian Optimization (BO) [2] and Bayesian LSE [3], respectively. In various fields, there are problems in which the effect of uncontrollable and uncertain parameter —such as the environmental

¹ The discrete w case can be similarly defined by replacing the integral with summation.

parameter w in (1) — must be properly taken into account. For example, in material simulations, some properties of the target material cannot actually be measured, so the simulation must take into account the uncertainty of these properties. In medical clinical trials, it is vital to take into account the uncertainty associated with individual differences in patients. In modeling functions with uncertainty parameters such as w, the most common approach is to consider the expectation —using our notation, this corresponds to considering the function in the form of $g(x) = \int_{\Omega} f(x, w) p(w) dw$. A nice aspect of the function g(x) is that, when f(x, w) is written as a GP model, g(x) is also represented as a GP model. AL for maximizing the function in the form of q(x) is called *Bayesian* Quadrature Optimization (BQO) [4]. Another line of research, which deals with uncontrollable and uncertain components of GP models is found in the context of *robust learning*. For example, [5] studied adversarial robust update of a GP model by considering a scenario where the input is perturbed by an adversary. Other closely related works are [6] and [7] where a distributional robust optimization framework was introduced in the context of BOO. Our work is also related to robust BO/LSE methods under input uncertainty [8, 9, 10, 11, 12] in which one can only obtain the function values evaluated at noisy inputs. In addition to these related studies, various forms of robustness of GP modeling have been considered previously [13, 14, 15]; however, to our knowledge, none of these previous works studied AL problems for the PTR measure in the form of $p_{upper}(x)$, for which it is necessary to solve non-trivial and technically challenging problems.

2 Preliminaries

Let $f: \mathcal{X} \times \Omega \to \mathbb{R}$ be a black-box function whose evaluation is costly, where \mathcal{X} is a finite subset ² of \mathbb{R}^d and Ω is a compact subset of \mathbb{R}^k . At step t in the development phase, we query f at $(\boldsymbol{x}_t, \boldsymbol{w}_t)$ and observe noisy function value $y_t = f(\boldsymbol{x}_t, \boldsymbol{w}_t) + \varepsilon_t$, where $\varepsilon_t \sim \mathcal{N}(0, \sigma^2)$ is an independent Gaussian noise. Furthermore, we assume that parameters $\boldsymbol{w} \in \Omega$ are distributed by density $p(\boldsymbol{w})$ at use phase. Given a user-specified threshold h, we consider the PTR measure defined in (1). In this paper, we assume that f is drawn from GP defined over $\mathcal{X} \times \Omega$. Under this setting, we study AL problems for optimization and LSE of the PTR measure. These problems are non-trivial since p_{upper} cannot be directly evaluated and it is not a GP anymore even if f follows GP.

Optimization Setting The first problem we consider is the maximization:

$$oldsymbol{x}^* = rgmax_{oldsymbol{x}\in\mathcal{X}} p_{ ext{upper}}(oldsymbol{x}).$$

In this setting, our goal is to find x^* with few function evaluations as possible. In order to evaluate an algorithm performance, we define the following performance metrics based on what we call ϵ -regret³. Given a user-defined accuracy parameter $\epsilon > 0$, we define the ϵ -regret $r_t(\epsilon)$ at step t as

$$r_t(\epsilon) = (p_{upper}(\boldsymbol{x}^*) - \epsilon) - p_{upper}(\boldsymbol{x}_t),$$

where x_t is the query specified by the algorithm at step t. We then define cumulative ϵ -regret $R_T(\epsilon)$ and Bayes ϵ -regret $BR_T(\epsilon)$ at step T as

$$R_T(\epsilon) = \sum_{t=1}^T r_t(\epsilon)$$
 and $BR_T(\epsilon) = \mathbb{E}[R_T(\epsilon)]$.

where the expectation is taken w.r.t. the GP prior, noise ε and any randomness of the algorithm.

Note that for $\epsilon = 0$, $R_T(0)$ and $BR_T(0)$ are cumulative regret and Bayes cumulative regret [16], respectively, which are commonly used in the context of BO. The reason why we need to consider $r_t(\epsilon)$ instead of $r_t(0)$ is to make a theoretically rigorous argument for the case where f(x, w) is exactly h for some $(x, w) \in \mathcal{X} \times \Omega$. In such a case, since only noisy response of f is observed, the uncertainty of $p_{upper}(x)$ cannot be exactly zero no matter how much we evaluate f(x, w). In §4, we show that our proposed algorithms in §3 are sublinear w.r.t. the ϵ -regret (with high probability) and Bayes ϵ -regret for arbitrary small $\epsilon > 0$.

²Extensions to an infinite subset are given in Appendix.

³Note that the name ϵ -regret is used in [5], but its definition is different from ours.

Level Set Estimation (LSE) Setting The second problem is the LSE problem [3, 17]. An LSE problem is defined as the problem of identifying the input regions where the target function value is above (below) a threshold α . Given a threshold $\alpha \in (0, 1)$, we formulate the LSE of $p_{upper}(x)$ as the problem of classifying all $x \in \mathcal{X}$ into the *superlevel* set \mathcal{H} and the *sublevel* set \mathcal{L} defined as

$$\mathcal{H} = \{ \boldsymbol{x} \in \mathcal{X} \mid p_{\text{upper}}(\boldsymbol{x}) \geq \alpha \} \text{ and } \mathcal{L} = \{ \boldsymbol{x} \in \mathcal{X} \mid p_{\text{upper}}(\boldsymbol{x}) < \alpha \}.$$

In order to evaluate an algorithm performance, we employ ϵ -accuracy which is commonly used in the context of LSE [17]. The ϵ -accuracy is defined by using the misclassification loss $e_{\alpha}(x)$ defined as

$$e_{\alpha}(\boldsymbol{x}) = \begin{cases} \max\{0, p_{\text{upper}}(\boldsymbol{x}) - \alpha\} & \text{if } \boldsymbol{x} \in \hat{\mathcal{L}}, \\ \max\{0, \alpha - p_{\text{upper}}(\boldsymbol{x})\} & \text{if } \boldsymbol{x} \in \hat{\mathcal{H}} \end{cases}$$

where $\hat{\mathcal{H}}$ and $\hat{\mathcal{L}}$ are the estimates of \mathcal{H} and $\hat{\mathcal{L}}$ by the algorithm, respectively. Then, given an accuracy parameter $\epsilon > 0$, the pair $(\hat{\mathcal{H}}, \hat{\mathcal{L}})$ is said to be ϵ -accurate solution if every point $x \in \mathcal{X}$ satisfies $e_{\alpha}(x) \leq \epsilon$. In §4, we show that our proposed algorithm in §3 returns ϵ -accurate solution with high probability for any $\epsilon > 0$.

2.1 Gaussian Process

In this paper, we assume f follows GP [18]. Let $k : (\mathcal{X} \times \Omega) \times (\mathcal{X} \times \Omega) \to \mathbb{R}$ be a positive definite kernel where $0 < \sigma_{0,min}^2 \leq k((\boldsymbol{x}, \boldsymbol{w}), (\boldsymbol{x}, \boldsymbol{w})) \leq 1$ for all $(\boldsymbol{x}, \boldsymbol{w}) \in \mathcal{X} \times \Omega$, and we assume $f \sim \mathcal{GP}(0, k)$ where $\mathcal{GP}(\mu, k)$ is the GP with mean function μ and covariance function k. Given the sequence of queries and responses $\{((\boldsymbol{x}_i, \boldsymbol{w}_i), y_i)\}_{i=1}^t$, the posterior distribution of $f(\boldsymbol{x}, \boldsymbol{w})$ follows a Gaussian with the following mean and variance:

$$\begin{aligned} & \mu_t(\boldsymbol{x}, \boldsymbol{w}) = \boldsymbol{k}_t(\boldsymbol{x}, \boldsymbol{w})^\top (\boldsymbol{K}_t + \sigma^2 \boldsymbol{I}_t)^{-1} \boldsymbol{y}_t, \\ & \sigma_t^2(\boldsymbol{x}, \boldsymbol{w}) = k((\boldsymbol{x}, \boldsymbol{w}), (\boldsymbol{x}, \boldsymbol{w})) - \boldsymbol{k}_t(\boldsymbol{x}, \boldsymbol{w})^\top (\boldsymbol{K}_t + \sigma^2 \boldsymbol{I}_t)^{-1} \boldsymbol{k}_t(\boldsymbol{x}, \boldsymbol{w}), \end{aligned}$$

where $\mathbf{k}_t(\mathbf{x}, \mathbf{w}) = (k((\mathbf{x}, \mathbf{w}), (\mathbf{x}_1, \mathbf{w}_1)), \dots, k((\mathbf{x}, \mathbf{w}), (\mathbf{x}_t, \mathbf{w}_t)))^\top$, $\mathbf{y}_t = (y_1, \dots, y_t)^\top$, and $\mathbf{K}_t \in \mathbb{R}^{t \times t}$ is the kernel matrix whose (i, j)th element is $k((\mathbf{x}_i, \mathbf{w}_i), (\mathbf{x}_j, \mathbf{w}_j))$.

3 Proposed Algorithm

In this section, we propose two AL algorithms for optimization setting and an AL algorithm for LSE setting. Since f is drawn from GP, $p_{upper}(x)$ is a random variable. However, it is important to note that $p_{upper}(x)$ does not follow Gaussian distribution anymore, which means that we cannot rely on acquisition functions (AFs) developed in the literature of standard BO and LSE. Thus, the AFs of our proposed algorithms are constructed using a credible interval of $p_{upper}(x)$. At step t in development phase, we are asked to select not only the design parameter x_t but also the environmental parameter w_t . Our basic strategy is to first select x_t based on the credible interval of $p_{upper}(x)$, and then to select w_t such that the uncertainty of $p_{upper}(x_t)$ is minimized.

3.1 Credible Interval of PTR Measure

Here, we derive a credible interval of $p_{upper}(\boldsymbol{x})$.

Proposition 3.1. Let the mean and the variance of $p_{upper}(x)$ at step t-1 as $\mu_{t-1}^{(p)}(x)$ and $\sigma_{t-1}^{(p)2}(x)$. *Then,*

$$\begin{split} \mu_{t-1}^{(p)}(\boldsymbol{x}) &= \int_{\Omega} \Phi\left(\frac{\mu_{t-1}(\boldsymbol{x}, \boldsymbol{w}) - h}{\sigma_{t-1}(\boldsymbol{x}, \boldsymbol{w})}\right) p(\boldsymbol{w}) d\boldsymbol{w},\\ \sigma_{t-1}^{(p)2}(\boldsymbol{x}) &\leq \gamma_{t-1}^{2}(\boldsymbol{x}) = \int_{\Omega} \Phi\left(\frac{\mu_{t-1}(\boldsymbol{x}, \boldsymbol{w}) - h}{\sigma_{t-1}(\boldsymbol{x}, \boldsymbol{w})}\right) \left\{1 - \Phi\left(\frac{\mu_{t-1}(\boldsymbol{x}, \boldsymbol{w}) - h}{\sigma_{t-1}(\boldsymbol{x}, \boldsymbol{w})}\right)\right\} p(\boldsymbol{w}) d\boldsymbol{w}, \end{split}$$

where Φ is the cdf of the standard Gaussian distribution.

Algorithm 1 BPT-UCB

 $\begin{array}{l} \hline \textbf{Input: Budget } T, \mbox{ GP prior } \mathcal{GP}(0,k), \ \eta \geq 0, \ \{\beta_t\}_{t\leq T}, \ m\geq 2 \\ \textbf{for } t=1 \ \mbox{to } T \ \textbf{do} \\ & \mbox{ Compute } \mu_{t-1;\eta}^{(p)}(\boldsymbol{x}), \ \gamma_{t-1;\eta}^2(\boldsymbol{x}) \ \mbox{for all } \boldsymbol{x} \in \mathcal{X}. \\ & \mbox{ Choose } (\boldsymbol{x}_t, \boldsymbol{w}_t) \ \mbox{from (3) and (4)}. \\ & \mbox{ Observe } y_t = f(\boldsymbol{x}_t, \boldsymbol{w}_t) + \varepsilon_t. \\ & \mbox{ Update GP by adding } ((\boldsymbol{x}_t, \boldsymbol{w}_t), y_t). \\ & \mbox{end for} \\ & \mbox{ Output: } \ \mbox{argmax}_{\boldsymbol{x} \in \{\boldsymbol{x}_1, \dots, \boldsymbol{x}_T\}} \ \mu_{T;\eta}^{(p)}(\boldsymbol{x}). \end{array}$

The proof of the proposition is in Appendix A.

Based on Proposition 3.1, the following Lemma implies that the credible interval of $p_{\text{upper}}(\boldsymbol{x})$ can be constructed by using $\mu_{t-1}^{(p)}(\boldsymbol{x})$ and $\gamma_{t-1}^2(\boldsymbol{x})$

Lemma 3.1. Let $\delta \in (0, 1)$, $m \ge 2$, $t \ge 1$ and $\beta_t = \frac{|\mathcal{X}| \pi^2 t^2}{6\delta}$. Then, with probability at least $1 - \delta$, it holds that

$$|p_{\text{upper}}(\boldsymbol{x}) - \mu_{t-1}^{(p)}(\boldsymbol{x})| < \beta_t^{1/m} \gamma_{t-1}^{2/m}(\boldsymbol{x}), \ \forall \boldsymbol{x} \in \mathcal{X}, \ \forall t \ge 1.$$

The proof of the lemma is in Appendix C.2. Namely, given $\beta_t > 0, m \ge 2$, credible interval $Q_t(\boldsymbol{x})$ can be computed as

$$Q_t(\boldsymbol{x}) = [\mu_{t-1}^{(p)}(\boldsymbol{x}) - \beta_t^{1/m} \gamma_{t-1}^{2/m}(\boldsymbol{x}), \ \mu_{t-1}^{(p)}(\boldsymbol{x}) + \beta_t^{1/m} \gamma_{t-1}^{2/m}(\boldsymbol{x})].$$
(2)

Compared with credible interval of Normal distribution, additional parameter m is introduced to control the $Q_t(\boldsymbol{x})$. In Section 4, we discuss in depth for the details of β_t and m from theoretical viewpoint.

In the development of the proposed algorithms, for theoretically rigorous arguments, we use the following slightly modified versions of $p_{upper}(x)$ and h which are characterized by a parameter $\eta > 0$:

$$p_{t-1;\eta}(\boldsymbol{x}) = \int_{\Omega} \mathbb{1}[f(\boldsymbol{x}, \boldsymbol{w}) > h_{t-1, \boldsymbol{x}, \boldsymbol{w}; \eta}] p(\boldsymbol{w}) d\boldsymbol{w},$$
$$h_{t-1, \boldsymbol{x}, \boldsymbol{w}; \eta} = \begin{cases} h + 2\eta & \text{if } |\mu_{t-1}(\boldsymbol{x}, \boldsymbol{w}) - h| < \eta, \\ h & \text{otherwise} \end{cases}.$$

In §4, we show that, given the desired accuracy parameter ϵ (see §2), the parameter η can be uniquely determined. In what follows, by replacing h in $\mu_{t-1}^{(p)}(\boldsymbol{x})$ and $\gamma_{t-1}^2(\boldsymbol{x})$ with $h_{t-1,\boldsymbol{x},\boldsymbol{w},\eta}$, we similarly define $\mu_{t-1;\eta}^{(p)}(\boldsymbol{x})$ and $\gamma_{t-1;\eta}^2(\boldsymbol{x})$. Furthermore, by replacing $\mu_{t-1}^{(p)}(\boldsymbol{x})$ and $\gamma_{t-1}^2(\boldsymbol{x})$ in (2) with $\mu_{t-1;\eta}^{(p)}(\boldsymbol{x})$ and $\gamma_{t-1;\eta}^2(\boldsymbol{x})$, we similarly define $Q_{t;\eta}(\boldsymbol{x})$. See Appendix A for details.

3.2 Optimization

In this subsection, we propose two AL methods to find maximizer of p_{upper} .

Upper Confidence Bound-based (UCB-based) strategy First, we propose a UCB based method with the following AFs at step *t*:

$$\boldsymbol{x}_{t} = \underset{\boldsymbol{x} \in \mathcal{X}}{\arg \max} \ \mu_{t-1;\eta}^{(p)}(\boldsymbol{x}) + \beta_{t}^{1/m} \gamma_{t-1;\eta}^{2/m}(\boldsymbol{x}),$$
(3)

$$\boldsymbol{w}_{t} = \operatorname*{arg\,max}_{\boldsymbol{w}\in\Omega} \Phi\left(\frac{\mu_{t-1}(\boldsymbol{x}_{t},\boldsymbol{w}) - h_{t-1,\boldsymbol{x}_{t},\boldsymbol{w};\boldsymbol{\eta}}}{\sigma_{t-1}(\boldsymbol{x}_{t},\boldsymbol{w})}\right) \left\{1 - \Phi\left(\frac{\mu_{t-1}(\boldsymbol{x}_{t},\boldsymbol{w}) - h_{t-1,\boldsymbol{x}_{t},\boldsymbol{w};\boldsymbol{\eta}}}{\sigma_{t-1}(\boldsymbol{x}_{t},\boldsymbol{w})}\right)\right\}, \quad (4)$$

where $\beta_t > 0$ and $m \ge 2$ are parameters that control the exploration and exploitation tradeoff. Hereafter, we call this strategy Bayesian Probability Threshold (BPT)-UCB. Algorithm 1 shows the pseudocode of BPT-UCB algorithm.

Algorithm 2 BPT-LSE

Input: GP prior $\mathcal{GP}(0, k)$, $\eta \ge 0$, $\{\beta_t\}_{t \le T}$, $m \ge 2, \epsilon > 0$, threshold α $\mathcal{H}_0 \leftarrow \emptyset, \mathcal{L}_0 \leftarrow \emptyset, \mathcal{U}_0 \leftarrow \mathcal{X}, t \leftarrow 1$ **while** $\mathcal{U}_{t-1} \neq \emptyset$ **do** Compute $\mu_{t-1;\eta}^{(p)}(x)$, $\gamma_{t-1;\eta}^2(x)$ and $\operatorname{STR}_t(x)$ for all $x \in \mathcal{X}$. Choose (x_t, w_t) from (6) and (4). Observe $y_t \leftarrow f(x_t, w_t) + \varepsilon_t$ Update GP by adding $((x_t, w_t), y_t)$ and compute $\mathcal{H}_t, \mathcal{L}_t$ and \mathcal{U}_t . $t \leftarrow t+1$ **end while** $\hat{\mathcal{H}} \leftarrow \mathcal{H}_{t-1}, \hat{\mathcal{L}} \leftarrow \mathcal{L}_{t-1}$ **Output:** Estimated Set $\hat{\mathcal{H}}, \hat{\mathcal{L}}$

Thompson Sampling based strategy We also propose a Thompson Sampling based strategy, in which x_t is selected according to the posterior probability such that $p_{upper}(x)$ is maximized, while w_t is selected in the same way as BPT-UCB. Hereafter we call this strategy BPT-TS. Specifically, the difference from BPT-UCB is that \hat{f} is first sampled from $\mathcal{GP}(\mu_{t-1}, k_{t-1})$, where k_{t-1} is the posterior covariance function at step t - 1. Then, the design parameter is chosen as $x_t = \operatorname{argmax}_{x \in \mathcal{X}} \int_{\Omega} \mathbb{1} \left[\hat{f}(x, w) > h \right] p(w) dw.$

The two proposed methods BPT-UCB and BPT-TS have both advantages and drawbacks. An advantage of BPT-TS is that it does not have hyperparameters (whereas BPT-UCB has two hyperparameters β_t and m). On the other hand, BPT-UCB is computationally more efficient than BPT-TS. Specifically, when \mathcal{X} and Ω are finite sets, BPT-TS requires $O(|\mathcal{X}|^2 |\Omega|^2)$ computational cost which is prohibitive when \mathcal{X} and Ω are large (in contrast to $O(|\mathcal{X}||\Omega|)$) for BPT-UCB). Moreover, if \mathcal{X} or Ω is continuous set, BPT-TS needs to resort on approximate posterior sampling strategies (e.g., [19]), which is only applicable for restricted kernel classes. Therefore, it would be beneficial to use the two proposed methods differently depending on the situation.

3.3 Level Set Estimation

In this subsection, we propose an AL method to for LSE of p_{upper} . Using the credible interval $Q_{t;\eta}(\boldsymbol{x}) = [l_{t;\eta}(\boldsymbol{x}), u_{t;\eta}(\boldsymbol{x})]$, the superlevel set \mathcal{H}_t and the sublevel set \mathcal{L}_t at step t as:

$$\mathcal{H}_{t} = \left\{ \boldsymbol{x} \in \mathcal{X} \mid l_{t;\eta}(\boldsymbol{x}) > \alpha - \epsilon/2 \right\}, \ \mathcal{L}_{t} = \left\{ \boldsymbol{x} \in \mathcal{X} \mid u_{t;\eta}(\boldsymbol{x}) < \alpha + \epsilon/2 \right\}.$$
(5)

Furthermore, we define unclassified set U_t as $U_t = \mathcal{X} \setminus (\mathcal{H}_t \cup \mathcal{L}_t)$.

As the AF for x_t , we use the straddle based criteria [3, 17]:

$$\boldsymbol{x}_{t} = \underset{\boldsymbol{x} \in \mathcal{X}}{\operatorname{arg\,max}} \operatorname{STR}_{t}(\boldsymbol{x}), \text{ where } \operatorname{STR}_{t}(\boldsymbol{x}) := \min \left\{ u_{t;\eta}(\boldsymbol{x}) - \alpha, \ \alpha - l_{t;\eta}(\boldsymbol{x}) \right\}$$
(6)

and w_t is selected in the same way as (4). Hereafter, we call the method as BPT-LSE. Algorithm 2 shows the pseudocode.

4 Theoretical Results

In this section, we show theoretical guarantees for the proposed algorithm (detail proofs are given in Appendix). First, we define the mutual information between f and observations. Let $A = \{a_1, \ldots, a_k\}$ be a finite subset of $\mathcal{X} \times \Omega$, and let y_A be a vector whose *i*th element is $y_{a_i} = f(a_i) + \varepsilon_{a_i}$. Moreover, let $I(y_A; f)$ be the mutual information between f and y_A . Then, we define the maximum information gain κ_T after T rounds as $\kappa_T = \max_{A \subset \mathcal{X} \times \Omega; |A| = T} I(y_A; f)$. The following theorem gives the upper bound of the cumulative ϵ -regret for BPT-UCB:

Theorem 4.1. Let $\delta \in (0,1)$, $m \geq 2$, $\epsilon > 0$, $\beta_t = |\mathcal{X}|\pi^2 t^2/(3\delta)$ and $2\eta = \min\{\epsilon\sigma_{0,min}/2, \epsilon^2 \delta\sigma_{0,min}/(8|\mathcal{X}|)\}$. Then, running BPT-UCB with these parameters, the cumulative ϵ -regret satisfies the following inequality:

$$Pr\{R_T(\epsilon) \le C_1 \beta_T^{1/m} \kappa_T \eta^{-(2+1/m)}, \ \forall T \ge 1\} \ge 1 - \delta,$$

where $C_1 = 8m((2\pi)^{1/2m} \log(1 + \sigma^{-2}))^{-1}.$

Moreover, the following theorem gives the upper bound of the Bayes ϵ -regret for BPT-TS: **Theorem 4.2.** Let $m \ge 2$, $\epsilon > 0$ and $2\eta = \min\{\epsilon \sigma_{0,min}/4, \epsilon^3 \sigma_{0,min}/(32|\mathcal{X}|)\}$. Then, running BPT-TS with these parameters, the Bayes ϵ -regret satisfies the following inequality:

$$BR_T(\epsilon) \le \pi^2/6 + C_2 T^{2/m} \kappa_T \eta^{-(2+1/m)}$$

where $C_2 = 4m|\mathcal{X}|^{1/m}((2\pi)^{1/2m}(\log(1+\sigma^{-2})))^{-1}$.

Finally, we give the theorem about the convergence and accuracy of BPT-LSE:

Theorem 4.3. Let $\epsilon > 0$, $\alpha \in (0, 1)$, $m \ge 2$ and $C_3 = 4m(2\pi)^{-1/2m}/\log(1+\sigma^{-2})$. Furthermore, let $\delta \in (0, 1)$, $\beta_t = |\mathcal{X}|\pi^2 t^2/(3\delta)$ and $2\eta = \min\{\epsilon\sigma_{0,min}/4, \epsilon^2\delta\sigma_{0,min}/(32|\mathcal{X}|)\}$. Then, BPT-LSE algorithm terminates after at most T rounds, where T is the smallest positive integer satisfying

$$C_3 \eta^{-(2+1/m)} \beta_T^{1/m} \kappa_T T^{-1} < \epsilon/2.$$
(7)

Moreover, with probability at least $1 - \delta$, BPT-LSE returns ϵ -accurate solution, i.e., the following inequality holds: $Pr\{\max_{x \in \mathcal{X}} e_{\alpha}(x) \leq \epsilon\} \geq 1 - \delta$.

Note that upper bounds of κ_T have been studied for some kernels [20]. For example, under certain conditions the orders of κ_T in Linear and Gaussian are respectively $\mathcal{O}(\tilde{d}\log T)$ and $\mathcal{O}((\log T)^{\tilde{d}+1})$, where $\tilde{d} = d + k$. Moreover, for Matérn kernels with $\nu > 1$, its order is $\mathcal{O}(T^{\tilde{d}(\tilde{d}+1)/(2\nu+\tilde{d}(\tilde{d}+1))}(\log T))$. Thus, if we use sufficiently large m in Theorem 4.1–4.3, $\beta_T^{1/m}\kappa_T$ can be less than T. Hence, it holds that $\lim_{T\to\infty} T^{-1}BR_T(\epsilon) = 0$. Similarly, with high probability, $R_T(\epsilon)$ satisfies $\lim_{T\to\infty} T^{-1}R_T(\epsilon) = 0$. Moreover, $\beta_t^{1/m}\kappa_t/t$ tends to zero, i.e., there exists the positive integer T satisfying (7).

5 Numerical Experiments

In this section we present numerical experiments both on synthetic and real problems. Due to the space limitation, we present the summary here and the details are deferred to Appendix E.

Artificial Data Experiments We compared the performances of the proposed methods (BPT-UCB, BPT-TS, and BPT-LSE) with a variety of existing methods on two benchmark functions in each of the optimization and the LSE setting. The evaluation metric at step t in the optimization setting is $p_{upper}(x^*) - p_{upper}(\hat{x}_t)$, where \hat{x}_t is the estimated maximizer reported by the algorithm at step t^4 . The evaluation metric at step t in the LSE setting is F1-score which is computed by treating the estimated super/sub-level sets \mathcal{H} and \mathcal{L} as positively and negatively labeled instances, respectively. As the benchmark functions in the optimization setting, we considered 2D-Rosenbrock function and McCormick function. As the benchmark functions in the LSE setting, we considered Himmelblau function and Goldstein-Price function. These benchmark functions are commonly used in previous related studies. Due to the space limitation, the details of these benchmark functions are deferred to Appendix E. In the optimization setting, we considered GP-UCB [20] (with the environmental parameter w fixed as its mean), StableOpt [5], BQO-EI [6], and its UCB version (BQO-UCB), BQO-TS [6], and each of their adaptive versions⁵ (Pmax-GP-UCB, Pmax-StableOpt, Pmax-BQO-EI, Pmax-BQO-UCB, Pmax-BQO-TS) as well as Random Sampling (RS) as existing methods for comparison. In the LSE setting, we considered the standard LSE [3] with the environmental parameter wfixed as its mean (LSE), the LSE version of StableOpt [5] (StableLSE), the LSE version of BOO [4] (BQLSE) and each of their adaptive versions (P-LSE, P-StableLSE, P-BQLSE) as well as Random Sampling (RS) as existing methods for comparison. Due to the space limitation, the details of these existing methods are deferred to Appendix E. Figures 2 and 3 show the results in the optimization and the LSE setting, respectively. In both settings, the proposed methods have better performances than existing methods. This is reasonable since the proposed methods are developed to optimize the target tasks, while existing methods are developed to optimize different robustness measures. In the LSE settings, some of the existing methods could rapidly increase the F1-scores in the early stage. However, since the target robustness measures in the existing methods are inconsistent with the problem setup, they are eventually outperformed by the proposed methods.

⁴ We reported this evaluation metric in experiments because it is easy to interpret in practice. This metric is slightly different from ϵ -regret which we discussed in §4.

⁵In adaptive version, the estimated maximizer \hat{x}_t is chosen in the same way as the proposed method (see Appendix E for the details).

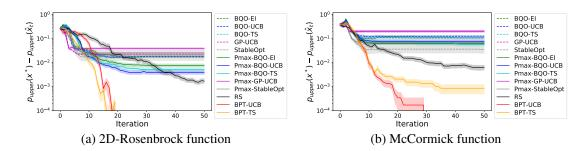


Figure 2: The experimental results in the optimization setting with two benchmark functions. These plots indicate the average performances over 50 trials.

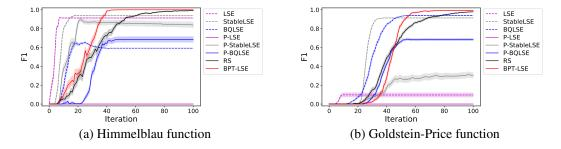


Figure 3: The experimental results in the LSE setting with two benchmark functions. These plots indicate the average F1-scores over 50 trials.

Real Data Experiments We applied the proposed methods in the optimization and the LSE setting to Newsvendor problem under dynamic consumer substitution [21] and Infection control problem [22], respectively. Both of them are simulation-based decision making problem in which the goal is to find the optimal decisions with as small number of simulation runs as possible. The goal of the former problem is to optimize the initial inventory level of each product in order to maximize the revenue that is determined by uncertain customer purchasing behavior. Here, the design parameter x is the initial inventory levels of the products, while the environmental parameter w is customer purchasing behavior which are assumed to follow mutually independent Gamma distribution. This problem was also studied in [4] for demonstrating the performance of BQO. The goal of the latter problem is to decide the target infection rate to minimize the associated economic risk. More specifically, we want to find the range of the target infection rate so that it achieves the economic risk at tolerable level h with sufficiently high probability. Here, the design parameter x is the target infection rate, while the environmental parameter w is the recovery rate because the latter is uncertain and uncontrollable in reality. We describe more details in Appendix E. Figure 4 shows the results of these real data experiments. We observed that the proposed methods (BPT-UCB, BPT-TS for the optimization setting and BPT-LSE) consistently outperformed the existing methods. Deeper discussion on the experimental results are also provided in Appendix E.

6 Conclusion

We proposed AL methods for optimization and Level Set Estimation (LSE) of Probabilistic Threshold Robustness (PTR) measure under uncertain and uncontrollable environmental parameter. We showed that the proposed AL methods have theoretically desirable properties and perform better than existing methods in numerical experiments. One of the key issues for the future is to consider the case where the distribution of environmental parameter is unknown.

Broader Impact

In the fields of manufacturing engineering and materials science, active learning methods are gaining attention as an efficient experimental design method of product development. A common approach

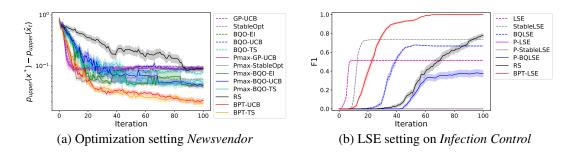


Figure 4: The experimental results in real data experiments. The left and the right plots show the results in the optimization setting on *Newsvendor* problem and the results in the LSE setting on *Infection Control* problem. These plots indicate the average F1-scores over 50 trials.

used in this context is Bayesian Optimization (BO) by which engineers or scientists expect to find the optimal design parameter with as small number of experiments as possible. However, in practice, uncontrolled environmental parameter must often be taken into account. In such cases, it is necessary to robustly determine design parameter that meet certain requirements, even if they are not necessarily optimal, for variations in environmental parameter. This study presents a formulation and a solution to this practical problem. We expect that this study further promotes the use of machine learning in the field of product development.

7 Acknowledgements

This work was partially supported by MEXT KAKENHI (20H00601, 16H06538), JST CREST (JPMJCR1502), and RIKEN Center for Advanced Intelligence Project.

References

- [1] Hans-Georg Beyer and Bernhard Sendhoff. Robust optimization–a comprehensive survey. *Computer methods in applied mechanics and engineering*, 196(33-34):3190–3218, 2007.
- [2] Bobak Shahriari, Kevin Swersky, Ziyu Wang, Ryan P Adams, and Nando De Freitas. Taking the human out of the loop: A review of bayesian optimization. *Proceedings of the IEEE*, 104(1):148–175, 2015.
- [3] Brent Bryan, Robert C Nichol, Christopher R Genovese, Jeff Schneider, Christopher J Miller, and Larry Wasserman. Active learning for identifying function threshold boundaries. In Advances in neural information processing systems, pages 163–170, 2006.
- [4] Saul Toscano-Palmerin and Peter I. Frazier. Bayesian optimization with expensive integrands. *CoRR*, abs/1803.08661, 2018.
- [5] Ilija Bogunovic, Jonathan Scarlett, Stefanie Jegelka, and Volkan Cevher. Adversarially robust optimization with gaussian processes. In *Advances in neural information processing systems*, pages 5760–5770, 2018.
- [6] Thanh Tang Nguyen, Sunil Gupta, Huong Ha, Santu Rana, and Svetha Venkatesh. Distributionally robust bayesian quadrature optimization. In *International Conference on Artificial Intelligence and Statistics, AISTATS 2020, June 3 - 5, 2020, Palermo, Sicily, Italy*, page Accepted on 6 Jan 2020, 2020.
- [7] Johannes Kirschner, Ilija Bogunovic, Stefanie Jegelka, and Andreas Krause. Distributionally robust bayesian optimization. In Proc. International Conference on Artificial Intelligence and Statistics (AISTATS), June 2020.
- [8] Justin J Beland and Prasanth B Nair. Bayesian optimization under uncertainty. In NIPS BayesOpt 2017 workshop, 2017.
- [9] Rafael Oliveira, Lionel Ott, and Fabio Ramos. Bayesian optimisation under uncertain inputs. In Kamalika Chaudhuri and Masashi Sugiyama, editors, *The 22nd International Conference on Artificial Intelligence and Statistics, AISTATS 2019, 16-18 April 2019, Naha, Okinawa, Japan,* volume 89 of *Proceedings of Machine Learning Research*, pages 1177–1184. PMLR, 2019.

- [10] Lukas P. Fröhlich, Edgar D. Klenske, Julia Vinogradska, Christian Daniel, and Melanie N. Zeilinger. Noisy-input entropy search for efficient robust bayesian optimization. *CoRR*, abs/2002.02820, 2020.
- [11] Yu Inatsu, Masayuki Karasuyama, Keiichi Inoue, and Ichiro Takeuchi. Active learning for level set estimation under cost-dependent input uncertainty. *CoRR*, abs/1909.06064, 2019.
- [12] Shogo Iwazaki, Yu Inatsu, and Ichiro Takeuchi. Bayesian experimental design for finding reliable level set under input uncertainty. arXiv preprint arXiv:1910.12043, 2019.
- [13] Amar Shah, Andrew Wilson, and Zoubin Ghahramani. Student-t processes as alternatives to gaussian processes. In *Artificial intelligence and statistics*, pages 877–885, 2014.
- [14] Ruben Martinez-Cantin, Kevin Tee, and Michael McCourt. Practical bayesian optimization in the presence of outliers. In *International Conference on Artificial Intelligence and Statistics* (AISTATS), PMLR 84, pages 1722–1731, 2018.
- [15] Ilija Bogunovic, Andreas Krause, and Jonathan Scarlett. Corruption-tolerant gaussian process bandit optimization. In *Proc. International Conference on Artificial Intelligence and Statistics* (*AISTATS*), June 2020.
- [16] Kirthevasan Kandasamy, Akshay Krishnamurthy, Jeff Schneider, and Barnabás Póczos. Parallelised bayesian optimisation via thompson sampling. In *International Conference on Artificial Intelligence and Statistics*, pages 133–142, 2018.
- [17] Alkis Gotovos, Nathalie Casati, Gregory Hitz, and Andreas Krause. Active learning for level set estimation. In Twenty-Third International Joint Conference on Artificial Intelligence, 2013.
- [18] Carl Edward Rasmussen and Christopher K. I. Williams. *Gaussian Processes for Machine Learning*. MIT Press, 2006.
- [19] Ali Rahimi and Benjamin Recht. Random features for large-scale kernel machines. In Advances in neural information processing systems, pages 1177–1184, 2008.
- [20] Niranjan Srinivas, Andreas Krause, Sham Kakade, and Matthias Seeger. Gaussian process optimization in the bandit setting: No regret and experimental design. In Johannes Fürnkranz and Thorsten Joachims, editors, *Proceedings of the 27th International Conference on Machine Learning (ICML-10)*, pages 1015–1022, Haifa, Israel, June 2010. Omnipress.
- [21] Siddharth Mahajan and Garrett Van Ryzin. Stocking retail assortments under dynamic consumer substitution. *Operations Research*, 49(3):334–351, 2001.
- [22] William Ogilvy Kermack and Anderson G McKendrick. A contribution to the mathematical theory of epidemics. *Proceedings of the royal society of london. Series A, Containing papers of a mathematical and physical character*, 115(772):700–721, 1927.
- [23] Athanasios Papoulis and S Unnikrishna Pillai. *Probability, random variables, and stochastic processes*. Tata McGraw-Hill Education, 2002.
- [24] Daniel Russo and Benjamin Van Roy. Learning to optimize via posterior sampling. Mathematics of Operations Research, 39(4):1221–1243, 2014.
- [25] Subhashis Ghosal, Anindya Roy, et al. Posterior consistency of gaussian process prior for nonparametric binary regression. *The Annals of Statistics*, 34(5):2413–2429, 2006.
- [26] Alexandra Gessner, Javier Gonzalez, and Maren Mahsereci. Active multi-information source bayesian quadrature. In Amir Globerson and Ricardo Silva, editors, *Proceedings of the Thirty-Fifth Conference on Uncertainty in Artificial Intelligence, UAI 2019, Tel Aviv, Israel, July* 22-25, 2019, page 245. AUAI Press, 2019.

A The mean and an upper bound of the variance of PTR measure

In this section, we derive $\mu_{t-1}^{(p)}(\boldsymbol{x})$, $\gamma_{t-1}^2(\boldsymbol{x})$, $\mu_{t-1;\eta}^{(p)}(\boldsymbol{x})$ and $\gamma_{t-1;\eta}^2(\boldsymbol{x})$. Since f follows GP, integrands of (1) $\mathbb{1}[f(\boldsymbol{x}, \boldsymbol{w}) > h] : \mathcal{X} \times \Omega \to \{0, 1\}$ follow certain stochastic process, which is not GP. Thus, (1) becomes the integral of stochastic process. Then, by using known results about the integral of stochastic process (see, e.g., [23]), at time t - 1 its mean $\mu_{t-1}^{(p)}(\boldsymbol{x})$ and variance $\sigma_{t-1}^{(p)2}(\boldsymbol{x})$ can be expressed as follows:

$$\begin{split} \mu_{t-1}^{(p)} &= \mathbb{E}[p(\boldsymbol{x})] = \int_{\Omega} \mathbb{E}[\mathbbm{1}[f(\boldsymbol{x}, \boldsymbol{w}) > h]]p(\boldsymbol{w}) \mathrm{d}\boldsymbol{w}, \\ \sigma_{t-1}^{(p)2}(\boldsymbol{x}) &= \mathbb{V}[p(\boldsymbol{x})] = \int_{\Omega} \int_{\Omega} \mathrm{Cov}[\mathbbm{1}[f(\boldsymbol{x}, \boldsymbol{w}) > h], \mathbbm{1}[f(\boldsymbol{x}, \boldsymbol{w}') > h]]p(\boldsymbol{w})p(\boldsymbol{w}') \mathrm{d}\boldsymbol{w} \mathrm{d}\boldsymbol{w}' \end{split}$$

where the expectation, covariance and variance are taken with respect to the posterior of f. Furthermore, from $\text{Cov}(X, Y) \leq (\mathbb{V}[X] + \mathbb{V}[Y])/2$, we define the variance upper bound $\gamma_{t-1}^2(x)$ as:

$$\begin{split} \sigma_{t-1}^{(p)2}(\boldsymbol{x}) &\leq \int_{\Omega} \int_{\Omega} \frac{(\mathbb{V}[\mathbf{1}[f(\boldsymbol{x},\boldsymbol{w}) > h]] + \mathbb{V}[\mathbf{1}[f(\boldsymbol{x},\boldsymbol{w}') > h]])}{2} p(\boldsymbol{w}) p(\boldsymbol{w}') \mathrm{d}\boldsymbol{w} \mathrm{d}\boldsymbol{w}' \\ &= \int_{\Omega} \mathbb{V}[\mathbf{1}[f(\boldsymbol{x},\boldsymbol{w}) > h]] p(\boldsymbol{w}) \mathrm{d}\boldsymbol{w} \\ &\coloneqq \gamma_{t-1}^{2}(\boldsymbol{x}). \end{split}$$

Here, from $f(\boldsymbol{x}, \boldsymbol{w}) \sim \mathcal{N}(\mu_{t-1}(\boldsymbol{x}, \boldsymbol{w}), \sigma_{t-1}^2(\boldsymbol{x}, \boldsymbol{w}))$ at time t-1, $\mathbb{1}[f(\boldsymbol{x}, \boldsymbol{w}) > h]$ follows Bernoulli distribution with mean $\Phi\left(\frac{\mu_{t-1}(\boldsymbol{x}, \boldsymbol{w}) - h}{\sigma_{t-1}(\boldsymbol{x}, \boldsymbol{w})}\right)$, where $\Phi(\cdot)$ is a cumulative distribution function of standard Normal distribution. Therefore, $\mu_{t-1}^{(p)}(\boldsymbol{x})$ and $\gamma_{t-1}^{(p)}(\boldsymbol{x})$ can be expressed as

$$\begin{split} \mu_{t-1}^{(p)}(\boldsymbol{x}) &= \int_{\Omega} \Phi\left(\frac{\mu_{t-1}(\boldsymbol{x}, \boldsymbol{w}) - h}{\sigma_{t-1}(\boldsymbol{x}, \boldsymbol{w})}\right) p(\boldsymbol{w}) \mathrm{d}\boldsymbol{w}, \\ \gamma_{t-1}^{2}(\boldsymbol{x}) &= \int_{\Omega} \Phi\left(\frac{\mu_{t-1}(\boldsymbol{x}, \boldsymbol{w}) - h}{\sigma_{t-1}(\boldsymbol{x}, \boldsymbol{w})}\right) \left\{1 - \Phi\left(\frac{\mu_{t-1}(\boldsymbol{x}, \boldsymbol{w}) - h}{\sigma_{t-1}(\boldsymbol{x}, \boldsymbol{w})}\right)\right\} p(\boldsymbol{w}) \mathrm{d}\boldsymbol{w}. \end{split}$$

Similarly, since $h_{t-1,\boldsymbol{x},\boldsymbol{w};\eta}$ is a deterministic function at time t-1, $\mathbf{1}[f(\boldsymbol{x},\boldsymbol{w}) > h_{t-1,\boldsymbol{x},\boldsymbol{w};\eta}]$ follows Bernoulli distribution with mean $\Phi\left(\frac{\mu_{t-1}(\boldsymbol{x},\boldsymbol{w})-h_{t-1,\boldsymbol{x},\boldsymbol{w};\eta}}{\sigma_{t-1}(\boldsymbol{x},\boldsymbol{w})}\right)$. Hence, the mean $\mu_{t-1;\eta}^{(p)}(\boldsymbol{x})$ and upper bound of variance $\gamma_{t-1;\eta}^2(\boldsymbol{x})$ of $p_{t-1;\eta}(\boldsymbol{x})$ at time t-1 are given by

$$\begin{split} \mu_{t-1;\eta}^{(p)}(\boldsymbol{x}) &= \int_{\Omega} \Phi\left(\frac{\mu_{t-1}(\boldsymbol{x}, \boldsymbol{w}) - h_{t-1, \boldsymbol{x}, \boldsymbol{w}; \eta}}{\sigma_{t-1}(\boldsymbol{x}, \boldsymbol{w})}\right) p(\boldsymbol{w}) \mathrm{d}\boldsymbol{w}, \\ \gamma_{t-1;\eta}^{2}(\boldsymbol{x}) &= \int_{\Omega} \Phi\left(\frac{\mu_{t-1}(\boldsymbol{x}, \boldsymbol{w}) - h_{t-1, \boldsymbol{x}, \boldsymbol{w}; \eta}}{\sigma_{t-1}(\boldsymbol{x}, \boldsymbol{w})}\right) \left\{1 - \Phi\left(\frac{\mu_{t-1}(\boldsymbol{x}, \boldsymbol{w}) - h_{t-1, \boldsymbol{x}, \boldsymbol{w}; \eta}}{\sigma_{t-1}(\boldsymbol{x}, \boldsymbol{w})}\right)\right\} p(\boldsymbol{w}) \mathrm{d}\boldsymbol{w}. \end{split}$$

B Details of the modified version of PTR measure and ϵ -regret

In this section, we explain about inaccurate behaviors of the predicted distribution for $p_{upper}(x)$. After that, we also explain the motivation of $p_{t-1;\eta}(x)$ and ϵ -regret.

B.1 Inaccurate behaviors of the predicted distribution

As mentioned in §2, when f(x, w) is exactly h, the prediction of $p_{upper}(x)$ is still inaccurate no matter how much we evaluate f(x, w) because f(x, w) = h and observations of f(x, w) have noise. For example, as an extreme case, let $\mathcal{X} = \{x\} \subset \mathbb{R}$, $\Omega = \{w\} \subset \mathbb{R}$ and f(x, w) = h. Assume that $f \sim \mathcal{GP}(0, k)$, where k((x, w), (x, w)) = 1. Then, the posterior mean $\mu_t(x, w)$ and variance $\sigma_t^2(x, w)$ can be given by

$$\mu_t(x,w) = \mathbf{1}_t^\top (\mathbf{1}_t \mathbf{1}_t^\top + \sigma^2 \boldsymbol{I}_t)^{-1} \boldsymbol{y}_t, \tag{8}$$

$$\sigma_t^2(x,w) = 1 - \mathbf{1}_t^\top (\mathbf{1}_t \mathbf{1}_t^\top + \sigma^2 \mathbf{I}_t)^{-1} \mathbf{1}_t,$$
(9)

where $\mathbf{1}_t$ is a *t*-dimension vector in which all elements are 1. Here, noting that

$$(\mathbf{1}_t\mathbf{1}_t^{\top} + \sigma^2 \mathbf{I}_t)^{-1} = \sigma^{-2}\mathbf{I}_t - \frac{\sigma^{-4}\mathbf{1}_t\mathbf{1}_t^{\top}}{1 + t\sigma^{-2}},$$

(8) and (9) can be rewritten as follows:

$$\begin{split} \mu_t(x,w) &= \sigma^{-2} t \bar{y}_t - \frac{\sigma^{-4} t^2 \bar{y}_t}{1 + t \sigma^{-2}} = \frac{\sigma^{-2} t \bar{y}_t}{1 + t \sigma^{-2}} = \frac{1}{\sigma^2/t + 1} \bar{y}_t, \\ \sigma_t^2(x,w) &= 1 - \left(\sigma^{-2} t - \frac{\sigma^{-4} t^2}{1 + t \sigma^{-2}}\right) = 1 - \frac{\sigma^{-2} t}{1 + t \sigma^{-2}} = \frac{1}{1 + t \sigma^{-2}} \end{split}$$

where $\bar{y}_t = t^{-1} \sum_{i=1}^t y_i$. Therefore, the posterior distribution of f(x, w) can be expressed as

$$\frac{1}{\sigma^2/t+1}\bar{y}_t + \frac{1}{\sqrt{1+t\sigma^{-2}}}Z,$$

where $Z \sim \mathcal{N}(0, 1)$. Hence, the posterior distribution of f(x, w) - h is given by

$$\begin{aligned} \frac{1}{\sigma^2/t+1}\bar{y}_t + \frac{1}{\sqrt{1+t\sigma^{-2}}}Z - h &= \frac{1}{\sigma^2/t+1}(\bar{y}_t - h) + \frac{1}{\sqrt{1+t\sigma^{-2}}}Z + \frac{h}{\sigma^2/t+1} - h \\ &= \frac{1}{\sigma^2/t+1}(\bar{y}_t - h) + \frac{1}{\sqrt{1+t\sigma^{-2}}}Z - \frac{h\sigma^2/t}{\sigma^2/t+1}. \end{aligned}$$

Thus, we get

$$\begin{split} f(x,w) > h &\Leftrightarrow f(x,w) - h > 0 \\ &\Leftrightarrow \sqrt{t\sigma^{-2}} \{ f(x,w) - h \} > 0 \\ &\Leftrightarrow \frac{\sqrt{t\sigma^{-2}}}{\sigma^2/t + 1} (\bar{y}_t - h) + \frac{\sqrt{t\sigma^{-2}}}{\sqrt{1 + t\sigma^{-2}}} Z - \frac{h\sigma^2/t}{\sigma^2/t + 1} \sqrt{t\sigma^{-2}} > 0 \end{split}$$

Moreover, noting that $\sqrt{t\sigma^{-2}}(\bar{y}_t - h) \sim \mathcal{N}(0, 1)$, $(\bar{y}_t - h)$ and Z are mutually independent and

$$\lim_{t \to \infty} \frac{1}{\sigma^2/t + 1} = 1, \ \lim_{t \to \infty} \frac{\sqrt{t\sigma^{-2}}}{\sqrt{1 + t\sigma^{-2}}} = 1, \ \lim_{t \to \infty} \frac{h\sigma^2/t}{\sigma^2/t + 1}\sqrt{t\sigma^{-2}} = 0,$$

we have

$$\frac{\sqrt{t\sigma^{-2}}}{\sigma^2/t+1}(\bar{y}_t-h) + \frac{\sqrt{t\sigma^{-2}}}{\sqrt{1+t\sigma^{-2}}}Z - \frac{h\sigma^2/t}{\sigma^2/t+1}\sqrt{t\sigma^{-2}} \xrightarrow{d} \mathcal{N}(0,2),$$

where $\stackrel{d}{\rightarrow}$ means convergence in distribution. This implies that

$$\lim_{t \to \infty} \Pr(p_{\text{upper}}(x) = 1) = \lim_{t \to \infty} \Pr(f(x, w) > h) = \lim_{t \to \infty} \Pr(\sqrt{t\sigma^{-2}}(f(x, w) - h) > 0)$$

= $\Pr(\mathcal{N}(0, 2) > 0) = 0.5.$

Hence, the prediction of $p_{upper}(x)$ is still inaccurate no matter how much observations of f(x, w) including noise are evaluated.

B.2 Motivations of the modified version of PTR measure and ϵ -regret

In order to avoid the issue explained in subsection B.1, we consider the posterior distribution of $p_{t-1;\eta}(\boldsymbol{x})$, instead of $p_{upper}(\boldsymbol{x})$. Our idea is based on the following inequality:

$$p_{t-1;\eta}(\boldsymbol{x}) \le p_{\text{upper}}(\boldsymbol{x}) \le p_{t-1;\eta}(\boldsymbol{x}) + \int_{\Omega} \mathbb{1}[h+2\eta \ge f(\boldsymbol{x},\boldsymbol{w}) > h] p(\boldsymbol{w}) d\boldsymbol{w}.$$
(10)

Note that (10) holds for any $t \ge 1$, $\boldsymbol{x} \in \mathcal{X}$, threshold $h, \eta > 0$, $p(\boldsymbol{w})$ and f. In addition, if \boldsymbol{w}_t is chosen by using (4), the upper bound $\gamma_{t-1;\eta}^2(\boldsymbol{x}_t)$ of the posterior variance of $p_{t-1;\eta}(\boldsymbol{x}_t)$ satisfies

$$\gamma_{t-1;\eta}^{2/m}(\boldsymbol{x}_t) \leq C_{m,\eta} \sigma_{t-1}^2(\boldsymbol{x}_t, \boldsymbol{w}_t), \ \forall m \geq 2, \ \eta > 0,$$

where $C_{m,\eta}$ is a constant (see, (16)). Therefore, the prediction of $p_{t-1;\eta}(\boldsymbol{x}_t)$ becomes more accurate if $\gamma_{t-1;\eta}^2(\boldsymbol{x}_t)$ becomes small. In this sense, the posterior distribution of $p_{t-1;\eta}(\boldsymbol{x})$ is more tractable than that of $p_{\text{upper}}(\boldsymbol{x})$. Furthermore, for any $\epsilon > 0$, the following holds with high probability if an appropriate η is chosen (see, Lemma C.1):

$$\int_{\Omega} \mathbf{1} \left[h + 2\eta \ge f(\boldsymbol{x}, \boldsymbol{w}) > h \right] p(\boldsymbol{w}) \mathrm{d}\boldsymbol{w} < \epsilon.$$

Hence, with high probability, the ordinary regret $r_t(0)$ can be bounded as follows:

$$r_t(0) = p_{\text{upper}}(\boldsymbol{x}^*) - p_{\text{upper}}(\boldsymbol{x}_t) \le p_{t-1;\eta}(\boldsymbol{x}^*) + \epsilon - p_{t-1;\eta}(\boldsymbol{x}_t).$$

Thus, from the definition of ϵ -regret, the following holds with high probability:

$$r_t(\epsilon) = r_t(0) - \epsilon \le p_{t-1;\eta}(\boldsymbol{x}^*) - p_{t-1;\eta}(\boldsymbol{x}_t).$$

Note that the right hand side in this inequality has only $p_{t-1;\eta}(x)$ which is more tractable, not $p_{upper}(x)$. Therefore, by considering ϵ -regret, theoretical guarantees for $R_t(\epsilon)$ and $BR_t(\epsilon)$ based on ϵ -regret can be obtained (see, §4).

C Proofs

In this section, we show the theoretical guarantees for our proposed methods. First, we define the random variable $\tilde{p}_{2\eta}(x)$ as

$$ilde{p}_{2\eta}(oldsymbol{x}) = \int_{\Omega} 1\!\!1 \left[h + 2\eta \ge f(oldsymbol{x},oldsymbol{w}) > h
ight] p(oldsymbol{w}) \mathrm{d}oldsymbol{w}.$$

C.1 Regret Bound of BPT-UCB

In this subsection, we show the upper for the cumulative ϵ -regret in BPT-UCB. The basic techniques used in this section are based on [20].

Lemma C.1. Let $\delta \in (0,1)$, $\epsilon > 0$ and $2\eta = \min\{\frac{\epsilon \sigma_{0,min}}{2}, \frac{\epsilon^2 \delta \sigma_{0,min}}{8|\mathcal{X}|}\}$. Then, with probability at least $1 - \delta/2$, the following inequality holds for any $\mathbf{x} \in \mathcal{X}$:

$$\tilde{p}_{2\eta}(\boldsymbol{x}) < \epsilon.$$

Proof. From Chebyshev's inequality, for any $\tau > 0$ and $x \in \mathcal{X}$, the following holds:

$$Pr\{|\tilde{p}_{2\eta}(\boldsymbol{x}) - \tilde{\mu}(\boldsymbol{x})| \ge \tau\} \le \frac{\mathbb{V}[\tilde{p}_{2\eta}(\boldsymbol{x})]}{\tau^2},$$

where $\tilde{\mu}(\boldsymbol{x}) = \mathbb{E}[\tilde{p}_{2\eta}(\boldsymbol{x})]$. Note that the expectation and variance are taken with respect to the prior distribution. Thus, by replacing τ with $(\delta/(2|\mathcal{X}|))^{-1/2}(\mathbb{V}[\tilde{p}_{2\eta}(\boldsymbol{x})])^{1/2}$, with probability at least $1 - \delta/2$ the following holds for any $\boldsymbol{x} \in \mathcal{X}$:

$$| ilde{p}_{2\eta}(oldsymbol{x}) - ilde{\mu}(oldsymbol{x})| < rac{\sqrt{\mathbb{V}[ilde{p}_{2\eta}(oldsymbol{x})]}}{\sqrt{\delta/(2|\mathcal{X}|)}}$$

This implies that

$$\tilde{p}_{2\eta}(\boldsymbol{x}) < \tilde{\mu}(\boldsymbol{x}) + \frac{\sqrt{\mathbb{V}[\tilde{p}_{2\eta}(\boldsymbol{x})]}}{\sqrt{\delta/(2|\mathcal{X}|)}}.$$
(11)

Furthermore, $\tilde{\mu}(\boldsymbol{x})$ can be expressed as

$$ilde{\mu}(oldsymbol{x}) = \int_{\Omega} \left\{ \Phi\left(rac{h+2\eta}{\sigma_0(oldsymbol{x},oldsymbol{w})}
ight) - \Phi\left(rac{h}{\sigma_0(oldsymbol{x},oldsymbol{w})}
ight)
ight\} p(oldsymbol{w}) \mathrm{d}oldsymbol{w}.$$

Here, from Taylor's expansion, for any a < b, it holds that

$$\Phi(b) = \Phi(a) + \phi(c)(b-a) \le \Phi(a) + \frac{1}{\sqrt{2\pi}}(b-a) \le \Phi(a) + (b-a),$$

where $c \in (a, b)$. Therefore, we have

$$\tilde{\mu}(\boldsymbol{x}) \leq \int_{\Omega} \frac{2\eta}{\sigma_0(\boldsymbol{x}, \boldsymbol{w})} p(\boldsymbol{w}) \mathrm{d}\boldsymbol{w} \leq \int_{\Omega} \frac{2\eta}{\sigma_{0,min}} p(\boldsymbol{w}) \mathrm{d}\boldsymbol{w} = \frac{2\eta}{\sigma_{0,min}}.$$
(12)

Moreover, $\mathbb{V}[\tilde{p}_{2\eta}(\boldsymbol{x})]$ can be bounded as

$$\begin{aligned} & \forall [p_{2\eta}(\boldsymbol{x})] \\ &= \int_{\Omega} \int_{\Omega} \operatorname{Cov}[\mathbf{1} [h+2\eta \ge f(\boldsymbol{x},\boldsymbol{w}) > h], \mathbf{1} [h+2\eta \ge f(\boldsymbol{x},\boldsymbol{w}') > h]]p(\boldsymbol{w})p(\boldsymbol{w}')d\boldsymbol{w}d\boldsymbol{w}' \\ &\leq \int_{\Omega} \int_{\Omega} \frac{\forall [\mathbf{1} [h+2\eta \ge f(\boldsymbol{x},\boldsymbol{w}) > h]] + \forall [\mathbf{1} [h+2\eta \ge f(\boldsymbol{x},\boldsymbol{w}') > h]]}{2} p(\boldsymbol{w})p(\boldsymbol{w}')d\boldsymbol{w}d\boldsymbol{w}' \\ &= \int_{\Omega} \forall [\mathbf{1} [h+2\eta \ge f(\boldsymbol{x},\boldsymbol{w}) > h]]p(\boldsymbol{w})d\boldsymbol{w} \\ &= \int_{\Omega} \left\{ \Phi\left(\frac{h+2\eta}{\sigma_0(\boldsymbol{x},\boldsymbol{w})}\right) - \Phi\left(\frac{h}{\sigma_0(\boldsymbol{x},\boldsymbol{w})}\right) \right\} \left\{ 1 - \Phi\left(\frac{h+2\eta}{\sigma_0(\boldsymbol{x},\boldsymbol{w})}\right) + \Phi\left(\frac{h}{\sigma_0(\boldsymbol{x},\boldsymbol{w})}\right) \right\} p(\boldsymbol{w})d\boldsymbol{w} \\ &\leq \int_{\Omega} \left\{ \Phi\left(\frac{h+2\eta}{\sigma_0(\boldsymbol{x},\boldsymbol{w})}\right) - \Phi\left(\frac{h}{\sigma_0(\boldsymbol{x},\boldsymbol{w})}\right) \right\} p(\boldsymbol{w})d\boldsymbol{w} \\ &= \tilde{\mu}(\boldsymbol{x}) \le \frac{2\eta}{\sigma_{0,min}}. \end{aligned}$$
(13)

Hence, by substituting (12) and (13) into (11), we get

$$ilde{p}_{2\eta}(\boldsymbol{x}) < rac{2\eta}{\sigma_{0,min}} + \sqrt{rac{2|\mathcal{X}|2\eta}{\delta\sigma_{0,min}}}.$$

Thus, from the assumption, we have

$$ilde{p}_{2\eta}(oldsymbol{x}) < rac{\epsilon}{2} + \sqrt{rac{\epsilon^2}{4}} = \epsilon.$$

Lemma C.2. Let $\delta \in (0, 1)$, $m \ge 2$, $\eta \ge 0$ and $\beta_t = \frac{|\mathcal{X}|\pi^2 t^2}{3\delta}$. Then, with probability at least $1 - \delta/2$, it holds that

$$|p_{t-1;\eta}(\boldsymbol{x}) - \mu_{t-1;\eta}^{(p)}(\boldsymbol{x})| < \beta_t^{1/m} \gamma_{t-1;\eta}^{2/m}(\boldsymbol{x}), \ \forall \boldsymbol{x} \in \mathcal{X}, \ \forall t \ge 1.$$

Proof. From Chebyshev's inequality and LemmaA.2 in [12], noting that $|p_{t-1;\eta}(x) - \mu_{t-1;\eta}^{(p)}(x)| \le 1$ the inequality holds for any $\tau > 0, t \ge 1$ and $x \in \mathcal{X}$:

$$Pr\left\{|p_{t-1;\eta}(\boldsymbol{x}) - \mu_{t-1;\eta}^{(p)}(\boldsymbol{x})| \geq \tau\right\} = Pr\left\{|p_{t-1;\eta}(\boldsymbol{x}) - \mu_{t-1;\eta}^{(p)}(\boldsymbol{x})|^{m} \geq \tau^{m}\right\}$$

$$\leq \frac{\mathbb{E}[|p_{t-1;\eta}(\boldsymbol{x}) - \mu_{t-1;\eta}^{(p)}(\boldsymbol{x})|^{m}]}{\tau^{m}}$$

$$\leq \frac{\mathbb{E}[|p_{t-1;\eta}(\boldsymbol{x}) - \mu_{t-1;\eta}^{(p)}(\boldsymbol{x})|^{2}]}{\tau^{m}}$$

$$= \frac{\mathbb{V}[p_{t-1;\eta}(\boldsymbol{x})]}{\tau^{m}} \leq \frac{\gamma_{t-1;\eta}^{2}(\boldsymbol{x})}{\tau^{m}}.$$
(14)

By replacing τ with $(\delta/2)^{-1/m}\gamma_{t-1;\eta}^{2/m}(\boldsymbol{x})$, for any $t \geq 1$ and $\boldsymbol{x} \in \mathcal{X}$ the following inequality holds with probability at least $1 - \delta/2$:

$$|p_{t-1;\eta}(\boldsymbol{x}) - \mu_{t-1;\eta}^{(p)}(\boldsymbol{x})| < (\delta/2)^{-1/m} \gamma_{t-1;\eta}^{2/m}(\boldsymbol{x}).$$

Therefore, by replacing δ with $6\delta/(|\mathcal{X}|\pi^2 t^2)$, with probability at least $1 - 3\delta/(|\mathcal{X}|\pi^2 t^2)$ the following holds:

$$|p_{t-1;\eta}(\boldsymbol{x}) - \mu_{t-1;\eta}^{(p)}(\boldsymbol{x})| < (|\mathcal{X}|\pi^2 t^2 / (3\delta))^{1/m} \gamma_{t-1;\eta}^{2/m}(\boldsymbol{x}) = \beta_t^{1/m} \gamma_{t-1;\eta}^{2/m}(\boldsymbol{x}).$$

Thus, noting that $\sum_{t=1}^{\infty} t^{-2} = \pi^2/6$, with probability at least $1 - \delta/2$ the following union bound holds:

$$|p_{t-1;\eta}(\boldsymbol{x}) - \mu_{t-1;\eta}^{(p)}(\boldsymbol{x})| < \beta_t^{1/m} \gamma_{t-1;\eta}^{2/m}(\boldsymbol{x}), \ \forall \boldsymbol{x} \in \mathcal{X}, \ \forall t \ge 1.$$

Note that when $\eta = 0$, by replacing δ with 2δ we have Lemma 3.1.

Lemma C.3. Let $\epsilon > 0$. Assume that there exists $t \ge 1$ such that $|p_{t-1;\eta}(\boldsymbol{x}) - \mu_{t-1;\eta}^{(p)}(\boldsymbol{x})| < \beta_t^{1/m} \gamma_{t-1;\eta}^{2/m}(\boldsymbol{x})$ for any $\boldsymbol{x} \in \mathcal{X}$. Also assume that $\tilde{p}_{2\eta}(\boldsymbol{x}) < \epsilon$ for any $\boldsymbol{x} \in \mathcal{X}$. Then, the ϵ -regret $r_t(\epsilon)$ satisfies the following inequality:

$$r_t(\epsilon) \le \frac{4C_4 \beta_t^{1/m} \sigma_{t-1}^2(\boldsymbol{x}_t, \boldsymbol{w}_t)}{\eta^{2+1/m}},$$

where $C_4 = \frac{m}{(2\pi)^{1/2m}}$.

Proof. From the definition of $r_t(\epsilon)$, noting that $p_{t-1;\eta}(\boldsymbol{x}) \leq p_{upper}(\boldsymbol{x}) \leq p_{t-1;\eta}(\boldsymbol{x}) + \tilde{p}_{2\eta}(\boldsymbol{x})$, the following holds:

$$r_{t}(\epsilon) = p_{\text{upper}}(\boldsymbol{x}^{*}) - \epsilon - p_{\text{upper}}(\boldsymbol{x}_{t})$$

$$\leq p_{t-1;\eta}(\boldsymbol{x}^{*}) + \tilde{p}_{2\eta}(\boldsymbol{x}^{*}) - \epsilon - p_{t-1;\eta}(\boldsymbol{x}_{t})$$

$$\leq \mu_{t-1;\eta}^{(p)}(\boldsymbol{x}^{*}) + \beta_{t}^{1/m}\gamma_{t-1;\eta}^{2/m}(\boldsymbol{x}^{*}) - \left(\mu_{t-1;\eta}^{(p)}(\boldsymbol{x}_{t}) - \beta_{t}^{1/m}\gamma_{t-1;\eta}^{2/m}(\boldsymbol{x}_{t})\right)$$

$$\leq \mu_{t-1;\eta}^{(p)}(\boldsymbol{x}_{t}) + \beta_{t}^{1/m}\gamma_{t-1;\eta}^{2/m}(\boldsymbol{x}_{t}) - \left(\mu_{t-1;\eta}^{(p)}(\boldsymbol{x}_{t}) - \beta_{t}^{1/m}\gamma_{t-1;\eta}^{2/m}(\boldsymbol{x}_{t})\right)$$

$$= 2\beta_{t}^{1/m}\gamma_{t-1;\eta}^{2/m}(\boldsymbol{x}_{t}).$$
(15)

Moreover, from the definitions of $\gamma_{t-1;\eta}$ and w_t , $\gamma_{t-1;\eta}^2(x_t)$ can be bounded as follows:

$$\begin{split} &\gamma_{t-1;\eta}^{2}(\boldsymbol{x}_{t}) \\ &= \int_{\Omega} \Phi\left(\frac{\mu_{t-1}(\boldsymbol{x}_{t},\boldsymbol{w}) - h_{t-1,\boldsymbol{x}_{t},\boldsymbol{w};\eta}}{\sigma_{t-1}(\boldsymbol{x}_{t},\boldsymbol{w})}\right) \left(1 - \Phi\left(\frac{\mu_{t-1}(\boldsymbol{x}_{t},\boldsymbol{w}) - h_{t-1,\boldsymbol{x}_{t},\boldsymbol{w};\eta}}{\sigma_{t-1}(\boldsymbol{x}_{t},\boldsymbol{w})}\right)\right) p(\boldsymbol{w}) \mathrm{d}\boldsymbol{w} \\ &\leq \Phi\left(\frac{\mu_{t-1}(\boldsymbol{x}_{t},\boldsymbol{w}_{t}) - h_{t-1,\boldsymbol{x}_{t},\boldsymbol{w};\eta}}{\sigma_{t-1}(\boldsymbol{x}_{t},\boldsymbol{w}_{t})}\right) \left(1 - \Phi\left(\frac{\mu_{t-1}(\boldsymbol{x}_{t},\boldsymbol{w}_{t}) - h_{t-1,\boldsymbol{x}_{t},\boldsymbol{w};\eta}}{\sigma_{t-1}(\boldsymbol{x}_{t},\boldsymbol{w}_{t})}\right)\right) \\ &\leq \Phi\left(\frac{-\eta}{\sigma_{t-1}(\boldsymbol{x}_{t},\boldsymbol{w}_{t})}\right). \end{split}$$

Furthermore, for the cumulative distribution function of standard Normal distribution, the following holds:

$$\Phi\left(\frac{-\eta}{\sigma_{t-1}(\boldsymbol{x}_t, \boldsymbol{w}_t)}\right) = \int_{-\infty}^{-\frac{\eta}{\sigma_{t-1}(\boldsymbol{w}_t, \boldsymbol{w}_t)}} \phi(a) da$$
$$= \int_{\frac{\eta}{\sigma_{t-1}(\boldsymbol{x}_t, \boldsymbol{w}_t)}}^{\infty} \phi(a) da$$
$$\leq \int_{\frac{\eta}{\sigma_{t-1}(\boldsymbol{x}_t, \boldsymbol{w}_t)}}^{\infty} \frac{a\phi(a)}{\eta} da$$
$$= \frac{1}{\eta\sqrt{2\pi}} \exp\left(-\frac{\eta^2}{2\sigma_{t-1}^2(\boldsymbol{x}_t, \boldsymbol{w}_t)}\right)$$

where $\phi(\cdot)$ is the probability density function of standard Normal distribution. In addition, noting that $k((\boldsymbol{x}, \boldsymbol{w}), (\boldsymbol{x}, \boldsymbol{w})) \leq 1$ for any $(\boldsymbol{x}, \boldsymbol{w})$, the inequality for the third row can be obtained by using $\sigma_{t-1}(\boldsymbol{x}_t, \boldsymbol{w}_t) \leq 1$, i.e., $\eta/\sigma_{t-1}(\boldsymbol{x}_t, \boldsymbol{w}_t) \geq \eta$. Moreover, since $e^{-x} \leq 1/x$ for any positive number x, the following inequality holds:

$$\gamma_{t-1;\eta}^{2/m}(\boldsymbol{x}_{t}) \leq (\eta\sqrt{2\pi})^{-1/m} \exp\left(-\frac{\eta^{2}}{2m\sigma_{t-1}^{2}(\boldsymbol{x}_{t},\boldsymbol{w}_{t})}\right)$$
$$\leq (\eta\sqrt{2\pi})^{-1/m} \frac{2m\sigma_{t-1}^{2}(\boldsymbol{x}_{t},\boldsymbol{w}_{t})}{\eta^{2}}.$$
(16)

Therefore, by using (15) and (16), we get the desired inequality.

Lemma C.4. Fix $T \ge 1$. Then, the following inequality holds:

$$\sum_{t=1}^{T} \sigma_{t-1}^2(\boldsymbol{x}_t, \boldsymbol{w}_t) \le \frac{2}{\log(1+\sigma^{-2})} \kappa_T.$$
(17)

Proof. From Lemma 5.3 in [20], $I(\boldsymbol{y}_T; f)$ can be expressed as

$$I(\boldsymbol{y}_{T}; f) = \frac{1}{2} \sum_{t=1}^{T} \log(1 + \sigma^{-2} \sigma_{t-1}(\boldsymbol{x}_{t}, \boldsymbol{w}_{t})).$$
(18)

Similarly, from Lemma 5.4 in [20], it holds that

$$\sigma_{t-1}^{2}(\boldsymbol{x}_{t}, \boldsymbol{w}_{t}) \leq \frac{\log(1 + \sigma^{-2}\sigma_{t-1}(\boldsymbol{x}_{t}, \boldsymbol{w}_{t}))}{\log(1 + \sigma^{-2})}.$$
(19)

Therefore, using (18) and (19) we have

$$\sum_{t=1}^{T} \sigma_{t-1}^2(\boldsymbol{x}_t, \boldsymbol{w}_t) \le \frac{2}{\log(1+\sigma^{-2})} I(\boldsymbol{y}_T; f)$$
$$\le \frac{2}{\log(1+\sigma^{-2})} \kappa_T.$$

	L

Finally, we prove Theorem 4.1.

Proof. Let $\delta \in (0,1)$, $m \ge 2$, and let β_t be defined as in Lemma C.2. Moreover, let $\epsilon > 0$ and let 2η be defined as in Lemma C.1. Then, from Lemma C.1, C.2 and C.3, with probability at least $1 - \delta$, the following inequality holds for any $t \ge 1$:

$$r_t(\epsilon) \le \frac{4C_4 \beta_t^{1/m} \sigma_{t-1}^2(\boldsymbol{x}_t, \boldsymbol{w}_t)}{\eta^{2+1/m}} \\ \le \frac{4C_4 \beta_T^{1/m} \sigma_{t-1}^2(\boldsymbol{x}_t, \boldsymbol{w})}{\eta^{2+1/m}},$$

where the second inequality is obtained by using monotonicity of β_t . Therefore, from Lemma C.4, the following holds with probability at least $1 - \delta$:

$$R_{T}(\epsilon) = \sum_{t=1}^{T} r_{t}(\epsilon) \leq \frac{4C_{4}\beta_{T}^{1/m} \sum_{t=1}^{T} \sigma_{t-1}^{2}(\boldsymbol{x}_{t}, \boldsymbol{w}_{t})}{\eta^{2+1/m}}$$
$$\leq \frac{8C_{4}\beta_{T}^{1/m} \kappa_{T}}{\log(1+\sigma^{-2})\eta^{2+1/m}}, \ \forall T \geq 1.$$

Therefore, noting that $\frac{8C_4}{\log(1+\sigma^{-2})} = \frac{8m}{(2\pi)^{\frac{1}{2m}}\log(1+\sigma^{-2})} = C_1$ we get Theorem 4.1.

C.2 Regret Bound of BPT-TS

In this subsection, we prove Theorem 4.2. The basic ideas for the proof are based on [24]. First, we show the following lemmas.

Lemma C.5. Let $T \ge 1$, $\epsilon > 0$ and $\eta > 0$. Then, for any sequence of upper confidence bounds $\{U_t : \mathcal{X} \to \mathbb{R}\}_{t \ge 1}$, the following holds:

$$BR_{T}(\epsilon) \leq \sum_{t=1}^{T} \mathbb{E}\left[U_{t}(\boldsymbol{x}_{t}) - p_{t-1;\eta}(\boldsymbol{x}_{t})\right] + \sum_{t=1}^{T} \mathbb{E}\left[p_{t-1;\eta}(\boldsymbol{x}^{*}) - U_{t}(\boldsymbol{x}^{*})\right] + \sum_{t=1}^{T} \mathbb{E}[\tilde{p}_{2\eta}(\boldsymbol{x}^{*}) - \epsilon].$$

Proof. Noting that $p_{t-1;\eta}(x) \le p_{upper}(x) \le p_{t-1;\eta}(x) + \tilde{p}_{2\eta}(x)$, the following inequality holds:

$$p_{\text{upper}}(\boldsymbol{x}^*) - \epsilon - p_{\text{upper}}(\boldsymbol{x}_t) \le p_{t-1;\eta}(\boldsymbol{x}^*) + \tilde{p}_{2\eta}(\boldsymbol{x}^*) - \epsilon - p_{t-1;\eta}(\boldsymbol{x}_t).$$

Therefore, we get

$$\mathbb{E}[p_{\text{upper}}(\boldsymbol{x}^*) - \epsilon - p_{\text{upper}}(\boldsymbol{x}_t)] \\
\leq \mathbb{E}[p_{t-1;\eta}(\boldsymbol{x}^*) - p_{t-1;\eta}(\boldsymbol{x}_t)] + \mathbb{E}[\tilde{p}_{2\eta}(\boldsymbol{x}^*) - \epsilon] \\
= \mathbb{E}[p_{t-1;\eta}(\boldsymbol{x}^*) - U_t(\boldsymbol{x}^*)] + \mathbb{E}[U_t(\boldsymbol{x}^*) - U_t(\boldsymbol{x}_t)] + \mathbb{E}[U_t(\boldsymbol{x}_t) - p_{t-1;\eta}(\boldsymbol{x}_t)] + \mathbb{E}[\tilde{p}_{2\eta}(\boldsymbol{x}^*) - \epsilon].$$
(20)

Here, let $H_t = \{x_1, w_1, y_1, \dots, x_{t-1}, w_{t-1}, y_{t-1}\}$. Then, conditioned on H_t, x^* and x_t have the same distribution, and U_t is a deterministic function. Therefore, it holds that $\mathbb{E}[U_t(x^*) | H_t] = \mathbb{E}[U_t(x_t) | H_t]$. This implies that

$$\mathbb{E}[U_t(\boldsymbol{x}^*) - U_t(\boldsymbol{x}_t)] = \mathbb{E}[\mathbb{E}[U_t(\boldsymbol{x}^*) - U_t(\boldsymbol{x}_t) \mid H_t]]$$

= $\mathbb{E}[\mathbb{E}[U_t(\boldsymbol{x}^*) \mid H_t] - \mathbb{E}[U_t(\boldsymbol{x}_t) \mid H_t]] = 0.$ (21)

Thus, from (20) and (21), we have

 $\mathbb{E}[p_{\text{upper}}(\boldsymbol{x}^*) - \epsilon - p_{\text{upper}}(\boldsymbol{x}_t)] \leq \mathbb{E}[p_{t-1;\eta}(\boldsymbol{x}^*) - U_t(\boldsymbol{x}^*)] + \mathbb{E}[U_t(\boldsymbol{x}_t) - p_{t-1;\eta}(\boldsymbol{x}_t)] + \mathbb{E}[\tilde{p}_{2\eta}(\boldsymbol{x}^*) - \epsilon].$ Summing over *t*, we get the desired inequality. \Box

Lemma C.6. Let $\epsilon > 0$ and $2\eta = \min\{\frac{\epsilon\sigma_{0,min}}{4}, \frac{\epsilon^3\sigma_{0,min}}{32|\mathcal{X}|}\}$. Then, the following inequality holds for any $t \ge 1$:

$$\mathbb{E}[\tilde{p}_{2\eta}(\boldsymbol{x}^*) - \epsilon] \le 0$$

Proof. Let 2η be defined as in Lemma C.6. Note that this value is given by replacing ϵ and δ in Lemma C.1 with $\epsilon/2$ and ϵ , respectively. Then, from Lemma C.1, with probability at least $1 - \epsilon/2$, the following holds for any $x \in \mathcal{X}$:

$$\tilde{p}_{2\eta}(\boldsymbol{x}) < \epsilon/2.$$

Here, we define an event H as

$$H = \{ f \mid \tilde{p}_{2\eta}(\boldsymbol{x}) < \epsilon/2, \ \forall \boldsymbol{x} \in \mathcal{X} \}.$$

Since the result of Lemma C.1 is derived for the prior distribution, the expected value $\mathbb{E}[\mathbb{1}[f \in H]]$ satisfies $\mathbb{E}[\mathbb{1}[f \in H]] \ge 1 - \epsilon/2$, where the expectation is taken with respect to the prior distribution f. Moreover, for any $t \ge 1$, let θ_t be a random vector which contains the observation noise, optimal value x^* and any randomness of the algorithm. Note that θ_t does not contain f. Therefore, for any $t \ge 1$, noting that $0 \le \tilde{p}_{2\eta}(x^*) \le 1$ and the definition of H, the following holds:

$$\mathbb{E}[\tilde{p}_{2\eta}(\boldsymbol{x}^*)] = \mathbb{E}_{f,\boldsymbol{\theta}_t}[\tilde{p}_{2\eta}(\boldsymbol{x}^*)] = \mathbb{E}_{f,\boldsymbol{\theta}_t}[\mathbf{1}[f \in H]\tilde{p}_{2\eta}(\boldsymbol{x}^*)] + \mathbb{E}_{f,\boldsymbol{\theta}_t}[\mathbf{1}[f \notin H]\tilde{p}_{2\eta}(\boldsymbol{x}^*)] \\ \leq \mathbb{E}_{f,\boldsymbol{\theta}_t}[\mathbf{1}[f \in H](\epsilon/2)] + \mathbb{E}_{f,\boldsymbol{\theta}_t}[\mathbf{1}[f \notin H]] \\ \leq \mathbb{E}_{f,\boldsymbol{\theta}_t}[\epsilon/2] + \mathbb{E}_{f,\boldsymbol{\theta}_t}[\mathbf{1}[f \notin H]] \\ \leq \epsilon/2 + \mathbb{E}_f[\mathbf{1}[f \notin H]] \leq \epsilon/2 + \epsilon/2 = \epsilon.$$

Hence, we obtain $\mathbb{E}[\tilde{p}_{2\eta}(\boldsymbol{x}^*)] - \epsilon \leq 0.$

Lemma C.7. Let $m \ge 2$, $\eta > 0$, $\beta_t = t^2 |\mathcal{X}|$ and $U_t(\mathbf{x}) = \mu_{t-1;\eta}^{(p)}(\mathbf{x}) + \beta_t^{1/m} \gamma_{t-1;\eta}^{2/m}(\mathbf{x})$. Then, the following holds:

$$\sum_{t=1}^{T} \mathbb{E}\left[p_{t-1;\eta}(\boldsymbol{x}^*) - U_t(\boldsymbol{x}^*)\right] \le \pi^2/6, \ \forall T \ge 1.$$

Proof. Noting that $0 \le p_{t-1;\eta}(\boldsymbol{x}) \le 1$ and $U_t(\boldsymbol{x}) \ge 0$, for any $\boldsymbol{x} \in \mathcal{X}$ the following inequality holds:

$$\mathbb{E}\left[\mathbb{1}\left[p_{t-1;\eta}(\boldsymbol{x}) - U_t(\boldsymbol{x}) > 0\right] \{p_{t-1;\eta}(\boldsymbol{x}) - U_t(\boldsymbol{x})\} \mid H_t\right] \le \mathbb{E}\left[\mathbb{1}\left[p_{t-1;\eta}(\boldsymbol{x}) - U_t(\boldsymbol{x}) > 0\right] \mid H_t\right].$$

Moreover, conditioned on H_t , the conditional expected value of $p_{t-1;\eta}(x)$ is equal to $\mu_{t-1;\eta}^{(p)}(x)$. Furthermore, the conditional variance can be bounded by $\gamma_{t-1;\eta}^2(x)$. Therefore, by using the same technique as in (14), the following holds for any $t \ge 1$ and $x \in \mathcal{X}$:

$$\left\{ |p_{t-1;\eta}(\boldsymbol{x}) - \mu_{t-1;\eta}^{(p)}(\boldsymbol{x})| > \beta_t^{1/m} \gamma_{t-1;\eta}^{2/m}(\boldsymbol{x}) \mid H_t \right\} < \beta_t^{-1}.$$

In addition, it holds that

$$Pr\left\{ |p_{t-1;\eta}(\boldsymbol{x}) - \mu_{t-1;\eta}^{(p)}(\boldsymbol{x})| > \beta_t^{1/m} \gamma_{t-1,\eta}^{2/m}(\boldsymbol{x}) \mid H_t \right\} < \beta_t^{-1}$$

$$\Leftrightarrow Pr\left\{ p_{t-1;\eta}(\boldsymbol{x}) - \mu_{t-1;\eta}^{(p)}(\boldsymbol{x}) - \beta_t^{1/m} \gamma_{t-1;\eta}^{2/m}(\boldsymbol{x}) > 0 \mid H_t \right\}$$

$$+ Pr\left\{ \mu_{t-1}^{(p)}(\boldsymbol{x}) - \beta_t^{1/m} \gamma_{t-1;\eta}^{2/m}(\boldsymbol{x}) - p_{t-1;\eta}(\boldsymbol{x}) > 0 \mid H_t \right\} < \beta_t^{-1}$$

$$\Rightarrow Pr\left\{ p_{t-1;\eta}(\boldsymbol{x}) - \mu_{t-1;\eta}^{(p)}(\boldsymbol{x}) - \beta_t^{1/m} \gamma_{t-1;\eta}^{2/m}(\boldsymbol{x}) > 0 \mid H_t \right\} < \beta_t^{-1}.$$

Thus, we have

where C_2

$$\mathbb{E}\left[\mathbb{1}\left[p_{t-1;\eta}(\boldsymbol{x}) - U_{t}(\boldsymbol{x}) > 0\right] \mid H_{t}\right] = Pr\left\{p_{t-1;\eta}(\boldsymbol{x}) - \mu_{t-1;\eta}^{(p)}(\boldsymbol{x}) - \beta_{t}^{1/m}\gamma_{t-1;\eta}^{2/m}(\boldsymbol{x}) > 0 \mid H_{t}\right\}$$

$$< \beta_{t}^{-1} = \frac{1}{t^{2}|\mathcal{X}|}.$$
(22)

Here, the following inequality holds for any $t \ge 1$ and $x \in \mathcal{X}$:

$$p_{t-1;\eta}(\boldsymbol{x}) - U_t(\boldsymbol{x}) \leq \mathbf{1}[p_{t-1;\eta}(\boldsymbol{x}) - U_t(\boldsymbol{x}) > 0]\{p_{t-1;\eta}(\boldsymbol{x}) - U_t(\boldsymbol{x})\} \\ \leq \sum_{\boldsymbol{x} \in \mathcal{X}} \mathbf{1}[p_{t-1;\eta}(\boldsymbol{x}) - U_t(\boldsymbol{x}) > 0]\{p_{t-1;\eta}(\boldsymbol{x}) - U_t(\boldsymbol{x})\}.$$

Note that $p_{t-1;\eta}(x) - U_t(x) \le 1$ because $0 \le p_{t-1;\eta}(x) \le 1$ and $U_t(x) \ge 0$. Thus, we get

$$p_{t-1;\eta}(\boldsymbol{x}^*) - U_t(\boldsymbol{x}^*) \leq \sum_{\boldsymbol{x}\in\mathcal{X}} \mathbb{1}[p_{t-1;\eta}(\boldsymbol{x}) - U_t(\boldsymbol{x}) > 0].$$

By using this inequality and (22), the following holds for any $T \ge 1$:

$$\sum_{t=1}^{T} \mathbb{E} \left[p_{t-1;\eta}(\boldsymbol{x}^*) - U_t(\boldsymbol{x}^*) \right] \le \sum_{t=1}^{T} \sum_{\boldsymbol{x} \in \mathcal{X}} \mathbb{E} \left[\mathbb{1} \left[p_{t-1;\eta}(\boldsymbol{x}) - U_t(\boldsymbol{x}) > 0 \right] \right]$$
$$= \sum_{t=1}^{T} \sum_{\boldsymbol{x} \in \mathcal{X}} \mathbb{E} \left[\mathbb{E} \left[\mathbb{1} \left[p_{t-1;\eta}(\boldsymbol{x}) - U_t(\boldsymbol{x}) > 0 \right] \mid H_t \right] \right]$$
$$\le \sum_{t=1}^{T} \sum_{\boldsymbol{x} \in \mathcal{X}} \frac{1}{t^2 |\mathcal{X}|}$$
$$= \sum_{t=1}^{T} \frac{1}{t^2} \le \sum_{t=1}^{\infty} \frac{1}{t^2} = \frac{\pi^2}{6}.$$

Lemma C.8. Let $m \ge 2$, $\eta > 0$, and let U_t and β_t be defined as in Lemma C.7. Then, the following holds:

$$\sum_{t=1}^{T} \mathbb{E} \left[U_t(\boldsymbol{x}_t) - p_{t-1;\eta}(\boldsymbol{x}_t) \right] \le C_2 T^{2/m} \eta^{-(2+1/m)} \kappa_T,$$
$$= \frac{4m|\mathcal{X}|^{1/m}}{(2\pi)^{1/2m} (\log(1+\sigma^{-2}))}.$$

Proof. From the definition of U_t , the following holds:

$$\sum_{t=1}^{T} \mathbb{E} \left[U_t(\boldsymbol{x}_t) - p_{t-1;\eta}(\boldsymbol{x}_t) \right] = \sum_{t=1}^{T} \mathbb{E} \left[\mu_{t-1;\eta}^{(p)}(\boldsymbol{x}_t) + \beta_t^{1/m} \gamma_{t-1;\eta}^{2/m}(\boldsymbol{x}_t) - p_{t-1;\eta}(\boldsymbol{x}_t) \right]$$
$$= \sum_{t=1}^{T} \mathbb{E} \left[\mu_{t-1;\eta}^{(p)}(\boldsymbol{x}_t) - p_{t-1;\eta}(\boldsymbol{x}_t) \right] + \sum_{t=1}^{T} \mathbb{E} \left[\beta_t^{1/m} \gamma_{t-1;\eta}^{2/m}(\boldsymbol{x}_t) \right].$$
(23)

Here, by using the tower property of conditional expectation, we get

$$\sum_{t=1}^{T} \mathbb{E} \left[\mu_{t-1;\eta}^{(p)}(\boldsymbol{x}_t) - p_{t-1;\eta}(\boldsymbol{x}_t) \right] = 0.$$
(24)

Next, from (16) we have

$$\sum_{t=1}^{T} \mathbb{E}\left[\beta_t^{1/m} \gamma_{t-1;\eta}^{2/m}(\boldsymbol{x}_t)\right] \leq \sum_{t=1}^{T} \mathbb{E}\left[\beta_t^{1/m} (\eta \sqrt{2\pi})^{-1/m} \frac{2m\sigma_{t-1}^2(\boldsymbol{x}_t, \boldsymbol{w}_t)}{\eta^2}\right].$$

In addition, from monotonicity of β_t , the following inequality holds:

$$\sum_{t=1}^{T} \mathbb{E}\left[\beta_t^{1/m} \gamma_{t-1;\eta}^{2/m}(\boldsymbol{x}_t)\right] \le 2m(2\pi)^{-1/2m} \beta_T^{1/m}(\eta)^{-(2+1/m)} \mathbb{E}\left[\sum_{t=1}^{T} \sigma_{t-1}^2(\boldsymbol{x}_t, \boldsymbol{w}_t)\right].$$

Hence, from Lemma C.4 we obtain

$$\sum_{t=1}^{T} \mathbb{E} \left[\beta_t^{1/m} \gamma_{t-1;\eta}^{2/m}(\boldsymbol{x}_t) \right] \leq 4m \frac{(2\pi)^{-1/2m}}{\log(1+\sigma^{-2})} \beta_T^{1/m}(\eta)^{-(2+1/m)} \kappa_T$$
$$= 4m \frac{(2\pi)^{-1/2m}}{\log(1+\sigma^{-2})} |\mathcal{X}|^{1/m} T^{2/m}(\eta)^{-(2+1/m)} \kappa_T$$
$$\leq C_2 T^{2/m}(\eta)^{-(2+1/m)} \kappa_T, \tag{25}$$

where $C_2 = \frac{4m|\mathcal{X}|^{1/m}}{(2\pi)^{1/2m}(\log(1+\sigma^{-2}))}$. Therefore, by substituting (24) and (25) into (23), we get the desired inequality.

Finally, from Lemma C.5, C.6, C.7 and C.8, we have Theorem 4.2.

C.3 Convergence of BPT-LSE

In this subsection, we prove Theorem 4.3.

Lemma C.9. For any $t \ge 1$ and m > 0, it holds that

$$STR_t(\boldsymbol{x}_t) \leq \beta_t^{1/m} \gamma_{t-1;\eta}^{2/m}(\boldsymbol{x}_t).$$

Proof. From the definition of STR_t , the following holds:

$$\begin{aligned} \operatorname{STR}_t(\boldsymbol{x}_t) &= \min\{u_{t;\eta}(\boldsymbol{x}_t) - \alpha, \ \alpha - l_{t;\eta}(\boldsymbol{x}_t)\} \\ &\leq \frac{u_{t;\eta}(\boldsymbol{x}_t) - l_{t;\eta}(\boldsymbol{x}_t)}{2} \\ &= \beta_t^{1/m} \gamma_{t-1;\eta}^{2/m}(\boldsymbol{x}_t). \end{aligned}$$

Lemma C.10. Let m > 0, and let β_t be defined as in Lemma C.2. Then, for any $t \ge 1$, there exists a natural number t' such that $t' \le t$ and

$$STR_{t'}(\boldsymbol{x}_{t'}) \le \frac{C_3 \eta^{-(2+1/m)} \beta_t^{1/m} \kappa_t}{t},$$
 (26)

where $C_3 = \frac{4m}{(2\pi)^{1/2m}\log(1+\sigma^{-2})}$.

Proof. Fix $t \ge 1$. From (16) and Lemma C.9, it holds that

$$\begin{aligned} \text{STR}_{t}(\boldsymbol{x}_{t}) &\leq \beta_{t}^{1/m} \gamma_{t-1;\eta}^{2/m}(\boldsymbol{x}_{t}) \\ &\leq \beta_{t}^{1/m} 2m(2\pi)^{-1/2m} \eta^{-(2+1/m)} \sigma_{t-1}^{2}(\boldsymbol{x}_{t}, \boldsymbol{w}_{t}). \end{aligned}$$

Thus, noting that monotonicity of β_t we get

$$\sum_{i=1}^{t} \operatorname{STR}_{i}(\boldsymbol{x}_{i}) \leq \sum_{i=1}^{t} \beta_{i}^{1/m} 2m(2\pi)^{-1/2m} \eta^{-(2+1/m)} \sigma_{i-1}^{2}(\boldsymbol{x}_{i}, \boldsymbol{w}_{i})$$
$$\leq \beta_{t}^{1/m} 2m(2\pi)^{-1/2m} \eta^{-(2+1/m)} \sum_{i=1}^{t} \sigma_{i-1}^{2}(\boldsymbol{x}_{i}, \boldsymbol{w}_{i}).$$

Hence, from LemmaC.4 the following inequality holds:

$$\sum_{i=1}^{t} \operatorname{STR}_{i}(\boldsymbol{x}_{i}) \leq \frac{4m(2\pi)^{-1/2m}}{\log(1+\sigma^{-2})} \eta^{-(2+1/m)} \beta_{t}^{1/m} \kappa_{t} = C_{3} \eta^{-(2+1/m)} \beta_{t}^{1/m} \kappa_{t},$$

where $C_3 = \frac{4m}{(2\pi)^{1/2m}\log(1+\sigma^{-2})}$. Here, let t' be a natural number satisfying $t' \leq t$ and $\text{STR}_{t'}(\boldsymbol{x}_{t'}) \leq \text{STR}_i(\boldsymbol{x}_i) \ (\forall i \leq t)$, i.e., t' is given by

$$t' = \arg\min_{i:\ i \le t} \mathrm{STR}_i(\boldsymbol{x}_i).$$

Then, it holds that

$$t \operatorname{STR}_{t'}(\boldsymbol{x}_{t'}) \leq \sum_{i=1}^{t} \operatorname{STR}_{i}(\boldsymbol{x}_{i}) \leq C_{3} \eta^{-(2+1/m)} \beta_{t}^{1/m} \kappa_{t}.$$
(27)

Therefore, by dividing (27) by t, we obtain (26).

Lemma C.11. While running BPT-LSE, if $STR_t(\mathbf{x}_t) < \epsilon/2$ for some $t \ge 1$, then $\mathcal{U}_t = \emptyset$.

Proof. Assume that $U_t \neq \emptyset$. Then, there exists $x \in \mathcal{X}$ such that $STR_t(x) \ge \epsilon/2$. Therefore, from the definition of x_t , it holds that

$$\epsilon/2 \leq \mathrm{STR}_t(\boldsymbol{x}) \leq \mathrm{STR}_t(\boldsymbol{x}_t).$$

However, it contradicts the assumption $STR_t(x_t) < \epsilon/2$.

Finally, we prove Theorem 4.3 by using Lemma C.1, C.2, C.10 and C.11. Let $m \ge 2$. Then, from Lemma C.2, with probability at least $1 - \delta/2$, it holds that for any $t \ge 1$ and $x \in \mathcal{X}$:

$$p_{t-1;\eta}(\boldsymbol{x}) \in Q_{t;\eta}(\boldsymbol{x}) = [l_{t;\eta}(\boldsymbol{x}), u_{t;\eta}(\boldsymbol{x})].$$

Moreover, by replacing ϵ in Lemma C.1 with $\epsilon/2$, with probability at least $1 - \delta/2$, the following holds for any $x \in \mathcal{X}$:

$$\tilde{p}_{2\eta}(\boldsymbol{x}) < \epsilon/2.$$

Furthermore, noting that $p_{t-1;\eta}(\boldsymbol{x}) \leq p_{upper}(\boldsymbol{x}) \leq p_{t-1;\eta}(\boldsymbol{x}) + \tilde{p}_{2\eta}(\boldsymbol{x})$, with probability at least $1 - \delta$, it holds that

$$p_{\text{upper}}(\boldsymbol{x}) \in [l_{t:n}(\boldsymbol{x}), u_{t:n}(\boldsymbol{x}) + \epsilon/2], \ \forall t \ge 1, \ \forall \boldsymbol{x} \in \mathcal{X}.$$

Therefore, from the classification condition, if $x \in \mathcal{H}_t$, then $p_{upper}(x) \ge \alpha - \epsilon/2$. Similarly, if $x \in \mathcal{L}_t$, then $p_{upper}(x) \le \alpha + \epsilon$. Hence, noting that the definition of $e_{\alpha}(x)$, with probability at least $1 - \delta$ the following holds:

$$\max_{\boldsymbol{x}\in\mathcal{X}}e_{\alpha}(\boldsymbol{x})\leq\epsilon.$$

Next, from Lemma C.10 and (7), there exists t' such that $t' \leq T$ and $STR_{t'}(\boldsymbol{x}_{t'}) < \epsilon/2$. Hence, from Lemma C.11, BPT-LSE terminates after at most T rounds.

D Extension to Query-based Setting

In this section, we consider extensions to an infinite set for \mathcal{X} . Basic ideas used in this section are based on [20], i.e., we assume stochastic Lipschitz continuity for $p_{\text{upper}}(\boldsymbol{x})$. Let $\mathcal{X} \subset \mathbb{R}^d$ be an infinite set. For simplicity, assume that $\mathcal{X} \subset [0, r]^d$, for some r > 0. In addition, for finite subset $\tilde{\mathcal{X}} \subset \mathcal{X}$ and $\boldsymbol{x} \in \mathcal{X}$, let $[\boldsymbol{x}]$ be the closest point in $\tilde{\mathcal{X}}$ to \boldsymbol{x} . Hereafter, we assume that $\tilde{\mathcal{X}}$ has ζ^d elements. Also assume that the following inequality holds for any $\boldsymbol{x} \in \mathcal{X}$:

$$\|\boldsymbol{x} - [\boldsymbol{x}]\|_1 \le rd/\zeta. \tag{28}$$

Moreover, for $p_{upper}(\boldsymbol{x})$, we assume the following condition:

(C1) There exists positive constants a and b such that

$$Pr\left\{\sup_{\boldsymbol{x}\in\mathcal{X}}|\partial p_{\text{upper}}(\boldsymbol{x})/\partial x_j|>L\right\}\leq ae^{-(L/b)^2},\ j=1,\ldots,d.$$

D.1 Regret bound of BPT-UCB when X is infinite set

In this subsection, we give the theorem about the cumulative ϵ -regret for BPT-UCB. The following theorem holds:

Theorem D.1. Let $\delta \in (0,1)$, $\epsilon > 0$, $m \ge 2$, $\zeta = \lceil d(\epsilon/4)^{-1}br\sqrt{\log(4da/\delta)} \rceil$ and $\beta_t = 2(1+\zeta^d)\pi^2t^2/(3\delta)$ and $2\eta = \min\{\frac{3\epsilon\sigma_{0,min}}{8}, \frac{9\epsilon^2\delta\sigma_{0,min}}{128\zeta^d}\}$. Then, running BPT-UCB with these parameters, the cumulative ϵ -regret satisfies the following inequality:

$$Pr\left\{R_T(\epsilon) \le C_1 \beta_T^{1/m} \kappa_T \eta^{-(2+1/m)}, \ \forall T \ge 1\right\} \ge 1 - \delta,$$

where $C_1 = \frac{8m}{(2\pi)^{\frac{1}{2m}}\log(1+\sigma^{-2})}$.

In order to prove Theorem D.1, first, we show the following lemma:

Lemma D.1. Let $\delta \in (0,1)$, $\epsilon > 0$, $m \ge 2$, $\zeta = \lceil d(\epsilon/4)^{-1} br \sqrt{\log(2da/\delta)} \rceil$ and $\beta_t = (1 + \zeta^d) \pi^2 t^2 / (3\delta)$. Then, for any $\eta \ge 0$, with probability at least $1 - \delta$, the following inequality holds for any $\mathbf{x} \in \mathcal{X}$ and $t \ge 1$:

$$p_{\text{upper}}(\boldsymbol{x}) \leq \epsilon/4 + \tilde{p}_{2\eta}([\boldsymbol{x}]) + \mu_{t-1;\eta}^{(p)}([\boldsymbol{x}]) + \beta_t^{1/m} \gamma_{t-1;\eta}^{2/m}([\boldsymbol{x}])$$

$$p_{\text{upper}}(\boldsymbol{x}) \geq -\epsilon/4 + \mu_{t-1;\eta}^{(p)}([\boldsymbol{x}]) - \beta_t^{1/m} \gamma_{t-1;\eta}^{2/m}([\boldsymbol{x}]),$$

$$|p_{t-1;\eta}(\boldsymbol{x}_t) - \mu_{t-1;\eta}^{(p)}(\boldsymbol{x}_t)| \leq \beta_t^{1/m} \gamma_{t-1;\eta}^{2/m}(\boldsymbol{x}_t).$$

Proof. From the condition (C1), we have

$$Pr\{\forall j, \forall \boldsymbol{x} \in \mathcal{X}, |\partial p_{upper}(\boldsymbol{x})/\partial x_j| < L\} \ge 1 - dae^{-L^2/(b^2)}$$

This implies that with probability at least $1 - dae^{-L^2/(b^2)}$ the following holds:

$$\forall \boldsymbol{x}, \boldsymbol{x}' \in \mathcal{X}, \ |p_{\text{upper}}(\boldsymbol{x}) - p_{\text{upper}}(\boldsymbol{x}')| \leq L \|\boldsymbol{x} - \boldsymbol{x}'\|_{1}.$$

Here, by replacing x' with [x], we get

$$\forall \boldsymbol{x} \in \mathcal{X}, \ |p_{\text{upper}}(\boldsymbol{x}) - p_{\text{upper}}([\boldsymbol{x}])| \leq L \|\boldsymbol{x} - [\boldsymbol{x}]\|_{1}$$

Therefore, by choosing $L = b\sqrt{\log(2da/\delta)}$, with probability at least $1 - \delta/2$, the following holds:

$$\forall \boldsymbol{x} \in \mathcal{X}, \ |p_{\text{upper}}(\boldsymbol{x}) - p_{\text{upper}}([\boldsymbol{x}])| \le b \sqrt{\log(2da/\delta)} \|\boldsymbol{x} - [\boldsymbol{x}]\|_{1}.$$

Moreover, from (28), we have

$$\forall \boldsymbol{x} \in \mathcal{X}, \ |p_{\text{upper}}(\boldsymbol{x}) - p_{\text{upper}}([\boldsymbol{x}])| \le b \sqrt{\log(2da/\delta)rd/\zeta}.$$

Hence, from the definition of ζ , the following inequality holds:

 $\forall \boldsymbol{x} \in \mathcal{X}, \ |p_{\text{upper}}(\boldsymbol{x}) - p_{\text{upper}}([\boldsymbol{x}])| \le \epsilon/4.$ (29)

On the other hand, by using the same argument as the proof of Lemma C.2, for any $t \ge 1$ and $x' \in \tilde{\mathcal{X}}$, the following holds with probability at least $1 - 3\delta/((1 + \zeta^d)\pi^2 t^2)$:

$$|p_{t-1;\eta}(\boldsymbol{x}') - \mu_{t-1;\eta}^{(p)}(\boldsymbol{x}')| \le \beta_t^{1/m} \gamma_{t-1;\eta}^{2/m}(\boldsymbol{x}').$$

Similarly, with probability at least $1 - 3\delta/((1 + \zeta^d)\pi^2 t^2)$, the following inequality holds:

$$|p_{t-1;\eta}(\boldsymbol{x}_t) - \mu_{t-1;\eta}^{(p)}(\boldsymbol{x}_t)| \le \beta_t^{1/m} \gamma_{t-1;\eta}^{2/m}(\boldsymbol{x}_t).$$

Thus, since $|\tilde{\mathcal{X}}| = \zeta^d$, with probability at least $1 - \delta/2$, the following holds for any $t \ge 1$ and $x' \in \tilde{\mathcal{X}}$:

$$|p_{t-1;\eta}(\boldsymbol{x}') - \mu_{t-1;\eta}^{(p)}(\boldsymbol{x}')| \le \beta_t^{1/m} \gamma_{t-1;\eta}^{2/m}(\boldsymbol{x}'),$$
(30)

$$|p_{t-1;\eta}(\boldsymbol{x}_t) - \mu_{t-1;\eta}^{(p)}(\boldsymbol{x}_t)| \le \beta_t^{1/m} \gamma_{t-1;\eta}^{2/m}(\boldsymbol{x}_t).$$
(31)

Therefore, noting that $p_{t-1;\eta}(\boldsymbol{x}) \leq p_{upper}(\boldsymbol{x}) \leq p_{t-1;\eta}(\boldsymbol{x}) + \tilde{p}_{2\eta}(\boldsymbol{x})$, using (29), (30) and (31), with probability at least $1 - \delta$, desired inequalities hold for any $\boldsymbol{x} \in \mathcal{X}$ and $t \geq 1$. \Box

By using Lemma D.1, we prove Theorem D.1.

Proof. Let $\delta \in (0,1)$, $\epsilon > 0$, $m \ge 2$, $\zeta = \lceil d(\epsilon/4)^{-1} br \sqrt{\log(4da/\delta)} \rceil$, $\beta_t = 2(1+\zeta^d)\pi^2 t^2/(3\delta)$ and $2\eta = \min\{\frac{3\epsilon\sigma_{0,min}}{8}, \frac{9\epsilon^2\delta\sigma_{0,min}}{128\zeta^d}\}$. Then, from Lemma D.1, with probability at least $1 - \delta/2$, the following holds for any $\boldsymbol{x} \in \mathcal{X}$ and $t \ge 1$:

$$p_{\text{upper}}(\boldsymbol{x}) \leq \epsilon/4 + \tilde{p}_{2\eta}([\boldsymbol{x}]) + \mu_{t-1;\eta}^{(p)}([\boldsymbol{x}]) + \beta_t^{1/m} \gamma_{t-1;\eta}^{2/m}([\boldsymbol{x}]),$$

$$p_{t-1;\eta}(\boldsymbol{x}_t) \geq \mu_{t-1;\eta}^{(p)}(\boldsymbol{x}_t) - \beta_t^{1/m} \gamma_{t-1;\eta}^{2/m}(\boldsymbol{x}_t).$$

Here, noting that $p_{t-1;\eta}(\boldsymbol{x}_t) \leq p_{upper}(\boldsymbol{x}_t)$, from the definition of $r_t(\epsilon)$ we get

$$\begin{aligned} r_t(\epsilon) \\ &= (p_{\text{upper}}(\boldsymbol{x}^*) - \epsilon) - p_{\text{upper}}(\boldsymbol{x}_t) \\ &\leq -3\epsilon/4 + \tilde{p}_{2\eta}([\boldsymbol{x}^*]) + \mu_{t-1;\eta}^{(p)}([\boldsymbol{x}^*]) + \beta_t^{1/m} \gamma_{t-1;\eta}^{2/m}([\boldsymbol{x}^*]) - p_{t-1;\eta}(\boldsymbol{x}_t) \\ &\leq -3\epsilon/4 + \tilde{p}_{2\eta}([\boldsymbol{x}^*]) + \mu_{t-1;\eta}^{(p)}([\boldsymbol{x}^*]) + \beta_t^{1/m} \gamma_{t-1;\eta}^{2/m}([\boldsymbol{x}^*]) - (\mu_{t-1;\eta}^{(p)}(\boldsymbol{x}_t) - \beta_t^{1/m} \gamma_{t-1;\eta}^{2/m}(\boldsymbol{x}_t)). \end{aligned}$$

Moreover, from the definition of x_t , it holds that

$$\mu_{t-1;\eta}^{(p)}([\boldsymbol{x}^*]) + \beta_t^{1/m} \gamma_{t-1;\eta}^{2/m}([\boldsymbol{x}^*]) \le \mu_{t-1;\eta}^{(p)}(\boldsymbol{x}_t) + \beta_t^{1/m} \gamma_{t-1;\eta}^{2/m}(\boldsymbol{x}_t).$$

Thus, we have

$$r_t(\epsilon) \leq -3\epsilon/4 + \tilde{p}_{2\eta}([\boldsymbol{x}^*]) + 2\beta_t^{1/m} \gamma_{t-1;\eta}^{2/m}(\boldsymbol{x}_t).$$

In addition, from Lemma C.1, with probability at least $1 - \delta/2$, it holds that

$$\tilde{p}_{2\eta}(\boldsymbol{x}') < 3\epsilon/4, \ \forall \boldsymbol{x}' \in \tilde{\mathcal{X}}$$

because the value of 2η is given by replacing ϵ and $|\mathcal{X}|$ in Lemma C.1 with $3\epsilon/4$ and $|\tilde{\mathcal{X}}| = \zeta^d$, respectively. Therefore, with probability at least $1 - \delta$, the following holds for any $t \ge 1$:

$$r_t(\epsilon) \le 2\beta_t^{1/m} \gamma_{t-1;\eta}^{2/m}(\boldsymbol{x}_t).$$
(32)

Hence, from (32), (16) and (17), with probability at least $1 - \delta$, the following holds for any $T \ge 1$:

$$R_{T}(\epsilon) = \sum_{t=1}^{T} r_{t}(\epsilon) \leq 2\beta_{T}^{1/m} \sum_{t=1}^{T} \gamma_{t-1;\eta}^{2/m}(\boldsymbol{x}_{t})$$

$$\leq 2\beta_{T}^{1/m} \frac{2m}{(2\pi)^{1/(2m)} \eta^{2+1/m}} \sum_{t=1}^{T} \sigma_{t-1}^{2}(\boldsymbol{x}_{t}, \boldsymbol{w}_{t})$$

$$\leq 2\beta_{T}^{1/m} \frac{2m}{(2\pi)^{1/(2m)} \eta^{2+1/m}} \frac{2}{\log(1+\sigma^{-2})} \kappa_{T} = C_{1}\beta_{T}^{1/m} \kappa_{T} \eta^{-(2+1/m)}.$$

D.2 Regret bound of BPT-TS when \mathcal{X} is infinite set

In this subsection, we give the theorem about the Bayes ϵ -regret for BPT-TS. First, we change the selection strategy for x_t . The design parameter x_t is chosen as

$$oldsymbol{x}_t = [oldsymbol{x}_t'] ext{ and } oldsymbol{x}_t' = rgmax_{oldsymbol{x} \in \mathcal{X}} \int_\Omega 1\!\!1[\widehat{f}(oldsymbol{x},oldsymbol{w}) > h] p(oldsymbol{w}) ext{d}oldsymbol{w}.$$

Then, the following theorem holds:

Theorem D.2. Let $m \ge 2$, $\epsilon > 0$, $\zeta = \lceil d(\epsilon/4)^{-1} br \sqrt{\log(4da/\epsilon)} \rceil$ and $2\eta = \min\{\frac{\epsilon\sigma_{0,min}}{8}, \frac{\epsilon^3\sigma_{0,min}}{256\zeta^d}\}$. Then, running BPT-TS with these parameters, the Bayes ϵ -regret satisfies the following inequality:

$$BR_T(\epsilon) \le \pi^2/6 + C_4 T^{2/m} \kappa_T \eta^{-(2+1/m)},$$

where $C_4 = \frac{4m\zeta^{d/m}}{(2\pi)^{1/(2m)}\log(1+\sigma^{-2})}$.

In order to prove Theorem D.2, we show the following lemmas:

Lemma D.2. Let $T \ge 1$, $\epsilon > 0$ and $\eta > 0$. Then, for any sequence of upper confidence bounds $\{U_t : \mathcal{X} \to \mathbb{R}\}_{t \ge 1}$, the following holds:

$$BR_{T}(\epsilon) \leq \sum_{t=1}^{T} \mathbb{E}[p_{\text{upper}}(\boldsymbol{x}^{*}) - p_{\text{upper}}([\boldsymbol{x}^{*}]) - \epsilon/2] + \sum_{t=1}^{T} \mathbb{E}[p_{t-1;\eta}([\boldsymbol{x}^{*}]) - U_{t}([\boldsymbol{x}^{*}])] + \sum_{t=1}^{T} \mathbb{E}[\tilde{p}_{2\eta}([\boldsymbol{x}^{*}]) - \epsilon/2] + \sum_{t=1}^{T} \mathbb{E}[U_{t}(\boldsymbol{x}_{t}) - p_{t-1;\eta}(\boldsymbol{x}_{t})].$$

Proof. From the definition of $r_t(\epsilon)$, we have

$$\begin{aligned} r_t(\epsilon) &= (p_{\text{upper}}(\boldsymbol{x}^*) - \epsilon) - p_{\text{upper}}(\boldsymbol{x}_t) \\ &= (p_{\text{upper}}(\boldsymbol{x}^*) - p_{\text{upper}}([\boldsymbol{x}^*]) - \epsilon/2) + (p_{\text{upper}}([\boldsymbol{x}^*]) - U_t([\boldsymbol{x}^*]) - \epsilon/2)) \\ &+ (U_t([\boldsymbol{x}^*]) - U_t(\boldsymbol{x}_t)) + (U_t(\boldsymbol{x}_t) - p_{\text{upper}}(\boldsymbol{x}_t)). \end{aligned}$$

Thus, from $p_{t-1;\eta}(\boldsymbol{x}) \leq p_{\text{upper}}(\boldsymbol{x}) \leq p_{t-1;\eta}(\boldsymbol{x}) + \tilde{p}_{2\eta}(\boldsymbol{x})$ and

$$\mathbb{E}[U_t([\boldsymbol{x}^*]) - U_t(\boldsymbol{x}_t)] = \mathbb{E}[\mathbb{E}[U_t([\boldsymbol{x}^*]) - U_t(\boldsymbol{x}_t) \mid H_t]], \ \mathbb{E}[U_t([\boldsymbol{x}^*]) - U_t(\boldsymbol{x}_t) \mid H_t] = 0,$$

taking expectation and summing over t we get the desired inequality.

Lemma D.3. Let $\epsilon > 0$ and $\zeta = \lceil d(\epsilon/4)^{-1} br \sqrt{\log(4da/\epsilon)} \rceil$. Then, the following holds: $\sum_{t=1}^{T} \mathbb{E}[p_{\text{upper}}(\boldsymbol{x}^*) - p_{\text{upper}}([\boldsymbol{x}^*]) - \epsilon/2] \leq 0.$

Proof. By using the same argument as proof of Lemma D.1, with probability at least $1 - \epsilon/4$, the following holds:

$$\forall \boldsymbol{x} \in \mathcal{X}, |p_{\text{upper}}(\boldsymbol{x}) - p_{\text{upper}}([\boldsymbol{x}])| \leq b\sqrt{\log(4da/\epsilon)}rd/\zeta.$$

Hence, from the definition of ζ , the following holds with probability at least $1 - \epsilon/4$:

 $\forall \boldsymbol{x} \in \mathcal{X}, \ |p_{\text{upper}}(\boldsymbol{x}) - p_{\text{upper}}([\boldsymbol{x}])| \leq \epsilon/4.$

Here, let $\tilde{H} = \{f \mid \forall x \in \mathcal{X}, |p_{upper}(x) - p_{upper}([x])| \le \epsilon/4\}$. Then, noting that $p_{upper}(x) - p_{upper}(x') \le 1$, we obtain

$$\begin{split} & \mathbb{E}[p_{\text{upper}}(\boldsymbol{x}^*) - p_{\text{upper}}([\boldsymbol{x}^*])] \\ &= \mathbb{E}[\mathbf{1}[f \in \tilde{H}](p_{\text{upper}}(\boldsymbol{x}^*) - p_{\text{upper}}([\boldsymbol{x}^*]))] + \mathbb{E}[\mathbf{1}[f \notin \tilde{H}](p_{\text{upper}}(\boldsymbol{x}^*) - p_{\text{upper}}([\boldsymbol{x}^*]))] \\ &\leq \mathbb{E}[\mathbf{1}[f \in \tilde{H}]|p_{\text{upper}}(\boldsymbol{x}^*) - p_{\text{upper}}([\boldsymbol{x}^*])|] + \mathbb{E}[\mathbf{1}[f \notin \tilde{H}]] \\ &\leq \mathbb{E}[\mathbf{1}[f \in \tilde{H}]\epsilon/4] + \mathbb{E}[\mathbf{1}[f \notin \tilde{H}]] \leq \epsilon/4 + \epsilon/4 = \epsilon/2. \end{split}$$

Therefore, we get the desired inequality.

Lemma D.4. Let $\epsilon > 0$ and $2\eta = \min\{\frac{\epsilon\sigma_{0,min}}{8}, \frac{\epsilon^3\sigma_{0,min}}{256|\tilde{\chi}|}\}$. Then, the following holds for any $t \ge 1$: $\mathbb{E}[\tilde{p}_{2n}([\boldsymbol{x}^*]) - \epsilon/2] \le 0.$

Proof. Proof is the same as that of Lemma C.6.

Lemma D.5. Let $m \ge 2$, $\eta > 0$, $\beta_t = t^2 |\tilde{\mathcal{X}}|$ and $U_t = \mu_{t-1:\eta}^{(p)}(x) + \beta_t^{1/m} \gamma_{t-1:\eta}^{2/m}(x)$. Then, the following holds for any $T \ge 1$:

$$\sum_{t=1}^{T} \mathbb{E}[p_{t-1;\eta}([\boldsymbol{x}^*]) - U_t([\boldsymbol{x}^*])] \le \pi^2/6,$$
$$\sum_{t=1}^{T} \mathbb{E}[U_t(\boldsymbol{x}_t) - p_{t-1;\eta}(\boldsymbol{x}_t)] \le \frac{4m|\tilde{\mathcal{X}}|^{1/m}}{(2\pi)^{1/(2m)}\log(1+\sigma^{-2})} T^{2/m} \eta^{-(2+1/m)} \kappa_T.$$

Proof. Proof is the same as that of Lemma C.7 and Lemma C.8.

Finally, we prove Theorem D.2.

Proof. From Lemma D.2, D.3, D.4 and D.5, noting that $|\tilde{\mathcal{X}}| = \zeta^d$ we get Theorem D.2.

D.3 Convergence of BPT-LSE when \mathcal{X} is infinite set

In this subsection, we give the theorem about the accuracy and convergence for BPT-LSE. First, for BPT-LSE, we redefine \mathcal{H}_t , \mathcal{L}_t as

$$\mathcal{H}_t = \{ \boldsymbol{x} \in \mathcal{X} \mid l_{t;\eta}([\boldsymbol{x}]) > \alpha - \epsilon/2 \}, \ \mathcal{L}_t = \{ \boldsymbol{x} \in \mathcal{X} \mid u_{t;\eta}([\boldsymbol{x}]) < \alpha + \epsilon/2 \}$$

Then, the following theorem holds:

Theorem D.3. Let $\delta \in (0,1)$, $\alpha \in (0,1)$, $\epsilon > 0$, $m \ge 2$, $\zeta = \lfloor d(\epsilon/4)^{-1} br \sqrt{\log(4da/\delta)} \rfloor$, $\beta_t = 2(1+\zeta^d)\pi^2 t^2/(3\delta)$ and $2\eta = \min\{\frac{\epsilon\sigma_{0,min}}{8}, \frac{\epsilon^2\delta\sigma_{0,min}}{128\zeta^d}\}$. Furthermore, let C_3 be defined as in Theorem 4.3. Then, running BPT-LSE terminates after at most T rounds, where T is the smallest positive integer satisfying (7). Moreover, with probability at least $1 - \delta$, BPT-LSE returns ϵ -accurate solution, i.e., the following inequality holds:

$$Pr\left\{\sup_{\boldsymbol{x}\in\mathcal{X}}e_{\alpha}(\boldsymbol{x})\leq\epsilon\right\}\geq1-\delta.$$

Proof. From the definition of x_t , the following inequality holds for any $t \ge 1$ and $x' \in \tilde{\mathcal{X}}$:

$$\operatorname{STR}_t(\boldsymbol{x}') \leq \operatorname{STR}_t(\boldsymbol{x}_t).$$
 (33)

In addition, by using the same argument as the proof of Lemma C.10, the following holds for some $t' \leq t$:

$$\operatorname{STR}_{t'}(\boldsymbol{x}_{t'}) \leq \frac{C_3 \eta^{-(2+1/m)} \beta_t^{1/m} \kappa_t}{t}.$$
(34)

Therefore, if a positive integer T satisfies (7), from (33) and (34) we have

$$\forall \boldsymbol{x}' \in \mathcal{X}, \ \mathrm{STR}_{\tilde{t}}(\boldsymbol{x}') < \epsilon/2,$$

where $\tilde{t} \leq T$. Hence, from the classification rule, each point $x \in \mathcal{X}$ is classified into $\mathcal{H}_{\tilde{t}}$ or $\mathcal{L}_{\tilde{t}}$ at time \tilde{t} .

On the other hand, from Lemma D.1, with probability at least $1 - \delta/2$, the following holds for any $x \in \mathcal{X}$ and $t \geq 1$:

$$-\epsilon/4 + l_{t;\eta}([\boldsymbol{x}]) \le p_{\text{upper}}(\boldsymbol{x}) \le \epsilon/4 + \tilde{p}_{2\eta}([\boldsymbol{x}]) + u_{t;\eta}([\boldsymbol{x}]).$$

Moreover, from Lemma C.1, with probability at least $1 - \delta/2$, it holds that

$$\forall \boldsymbol{x} \in \mathcal{X}, \ \tilde{p}_{2\eta}([\boldsymbol{x}]) < \epsilon/4.$$

By combining these, with probability at least $1 - \delta$, the following holds inequality holds for any $x \in \mathcal{X}$ and $t \ge 1$:

$$-\epsilon/4 + l_{t;\eta}([\boldsymbol{x}]) \le p_{\text{upper}}(\boldsymbol{x}) \le \epsilon/2 + u_{t;\eta}([\boldsymbol{x}]).$$
(35)

Thus, when $x \in \mathcal{H}_t$, $l_{t;\eta}([x])$ satisfies $l_{t;\eta}([x]) > \alpha - \epsilon/2$. By substituting this inequality into (35), we have

$$\alpha - 3\epsilon/4 \le p_{\text{upper}}(\boldsymbol{x}).$$

Similarly, when $x \in \mathcal{L}_t$, we get

$$p_{\text{upper}}(\boldsymbol{x}) \leq \epsilon.$$

This means that $e_{\alpha}(\boldsymbol{x}) \leq \epsilon$. Therefore, with probability at least $1 - \delta$, each point $\boldsymbol{x} \in \mathcal{X}$ satisfies $e_{\alpha}(\boldsymbol{x}) \leq \epsilon$ when BPT-LSE terminates.

D.4 Details for condition (C1)

In this subsection, we consider a sufficient condition of (C1) because all theorems in this section are derived based on it. However, it is difficult to derive a sufficient condition because $p_{upper}(x)$ does not follow GP. For this reason, instead of (C1), we derive a sufficient condition for the following inequality:

$$Pr(\forall \boldsymbol{x} \in \mathcal{X}, |p_{upper}(\boldsymbol{x}) - p_{upper}([\boldsymbol{x}])| \le \epsilon) \ge 1 - \delta.$$
(36)

Note that (36), derived from (C1), is the basis of proofs of all theorems in this section. In order to derive (36), we assume the following condition about stochastic Lipschitz continuity for f(x, w):

(C2) There exists positive constants a' and b' such that

$$Pr\left\{\sup_{\boldsymbol{\theta}\equiv(\boldsymbol{x},\boldsymbol{w})\in\mathcal{X}\times\Omega}|\partial f(\boldsymbol{\theta})/\partial\theta_{j}|>L\right\}\leq a'e^{-(L/b')^{2}},\ j=1,\ldots,d+k$$

This condition is also used in [20] to derive theoretical guarantee of (original) GP-UCB under the case of infinite sample space. It is known that (C2) holds under mild conditions such as compactness of the sample space and smoothness of the kernel function [20, 25]. Hereafter, assume that $\mathcal{X} \times \Omega \subset [0, r]^{d+k}$ is compact and convex, which is the same assumption of [20]. In addition, we allow that a prior mean function $\mu(\boldsymbol{x}, \boldsymbol{w})$ of GP is non-zero. For simplicity, we set $\mu(\boldsymbol{x}, \boldsymbol{w}) = \mu < h$. Then, the following lemma holds:

Lemma D.6. Let $\delta \in (0, 1)$, $\epsilon > 0$, $h - \mu > \eta > 0$ and $\zeta = \lceil d\eta^{-1}b'r\sqrt{\log(2da'/\delta)} \rceil$. Assume that (C2) holds. Then, with probability at least $1 - \delta$, the following holds for any $x \in \mathcal{X}$:

$$|p_{\text{upper}}(\boldsymbol{x}) - p_{\text{upper}}([\boldsymbol{x}])| \le \phi(h - \eta - \mu)\frac{\eta}{\sigma_{0,min}} + \sqrt{\frac{4\zeta^d \eta \phi(h - \eta - \mu)}{\delta \sigma_{0,min}}}.$$
 (37)

Moreover, if $\phi(h - \eta - \mu)$ *satisfies*

$$\phi(h - \eta - \mu) \le \min\left\{\frac{\sigma_{0,\min}\epsilon}{2\eta}, \frac{\delta\sigma_{0,\min}\epsilon^2}{16\zeta^d\eta}\right\},\tag{38}$$

then, the inequality (36) holds.

Proof. From the condition (C2), with probability at least $1 - da' e^{-(L/b')^2}$, the following inequality holds:

$$\forall \boldsymbol{x} \in \mathcal{X}, \forall \boldsymbol{w} \in \Omega, |f(\boldsymbol{x}, \boldsymbol{w}) - f([\boldsymbol{x}], \boldsymbol{w})| \leq L \|\boldsymbol{x} - [\boldsymbol{x}]\|_{1}$$

Thus, since $\|\boldsymbol{x} - [\boldsymbol{x}]\|_1 \le rd/\zeta$, by choosing $L = b'\sqrt{\log(2da'/\delta)}$ we have

$$\forall \boldsymbol{x} \in \mathcal{X}, \forall \boldsymbol{w} \in \Omega, \ |f(\boldsymbol{x}, \boldsymbol{w}) - f([\boldsymbol{x}], \boldsymbol{w})| \leq b' \sqrt{\log(2da'/\delta)rd/\zeta}$$

Note that this inequality holds with probability at least $1 - \delta/2$. Hence, from the definition of ζ , we get

$$\forall \boldsymbol{x} \in \mathcal{X}, \forall \boldsymbol{w} \in \Omega, \ |f(\boldsymbol{x}, \boldsymbol{w}) - f([\boldsymbol{x}], \boldsymbol{w})| \leq \eta.$$

Here, with probability at least $1 - \delta/2$, for any $\boldsymbol{x} \in \mathcal{X}$ it holds that

$$p_{\text{upper}}([\boldsymbol{x}]) \leq \int_{\Omega} \mathbf{1}[f([\boldsymbol{x}], \boldsymbol{w}) > h + \eta] p(\boldsymbol{w}) d\boldsymbol{w} + \int_{\Omega} \mathbf{1}[h + \eta \geq f([\boldsymbol{x}], \boldsymbol{w}) > h] p(\boldsymbol{w}) d\boldsymbol{w}$$
$$\leq \int_{\Omega} \mathbf{1}[f(\boldsymbol{x}, \boldsymbol{w}) + \eta > h + \eta] p(\boldsymbol{w}) d\boldsymbol{w} + \int_{\Omega} \mathbf{1}[h + \eta \geq f([\boldsymbol{x}], \boldsymbol{w}) > h] p(\boldsymbol{w}) d\boldsymbol{w}$$
$$= p_{\text{upper}}(\boldsymbol{x}) + \int_{\Omega} \mathbf{1}[h + \eta \geq f([\boldsymbol{x}], \boldsymbol{w}) > h] p(\boldsymbol{w}) d\boldsymbol{w}$$
$$\equiv p_{\text{upper}}(\boldsymbol{x}) + p_{\eta}([\boldsymbol{x}]).$$

Similarly, we obtain

$$p_{\text{upper}}([\boldsymbol{x}]) \geq \int_{\Omega} \mathbf{1}[f([\boldsymbol{x}], \boldsymbol{w}) > h - \eta] p(\boldsymbol{w}) d\boldsymbol{w} - \int_{\Omega} \mathbf{1}[h \geq f([\boldsymbol{x}], \boldsymbol{w}) > h - \eta] p(\boldsymbol{w}) d\boldsymbol{w}$$
$$\geq \int_{\Omega} \mathbf{1}[f(\boldsymbol{x}, \boldsymbol{w}) - \eta > h - \eta] p(\boldsymbol{w}) d\boldsymbol{w} - \int_{\Omega} \mathbf{1}[h \geq f([\boldsymbol{x}], \boldsymbol{w}) > h - \eta] p(\boldsymbol{w}) d\boldsymbol{w}$$
$$= p_{\text{upper}}(\boldsymbol{x}) - \int_{\Omega} \mathbf{1}[h \geq f([\boldsymbol{x}], \boldsymbol{w}) > h - \eta] p(\boldsymbol{w}) d\boldsymbol{w}$$
$$\equiv p_{\text{upper}}(\boldsymbol{x}) - p_{-\eta}([\boldsymbol{x}]).$$

Therefore, by combining these we get

$$|p_{\text{upper}}(\boldsymbol{x}) - p_{\text{upper}}([\boldsymbol{x}])| \le \max\{p_{\eta}([\boldsymbol{x}]), p_{-\eta}([\boldsymbol{x}])\}.$$
(39)

In addition, by using the same argument as the proof of Lemma C.1, with probability at least $1-\delta/2$ the following holds for any $x \in \mathcal{X}$:

$$p_{\eta}([\boldsymbol{x}]) < \mathbb{E}[p_{\eta}([\boldsymbol{x}])] + \sqrt{\frac{4|\tilde{\mathcal{X}}|\mathbb{E}[p_{\eta}([\boldsymbol{x}])]}{\delta}},$$
$$p_{-\eta}([\boldsymbol{x}]) < \mathbb{E}[p_{-\eta}([\boldsymbol{x}])] + \sqrt{\frac{4|\tilde{\mathcal{X}}|\mathbb{E}[p_{-\eta}([\boldsymbol{x}])]}{\delta}}.$$

Moreover, $\mathbb{E}[p_{\eta}([\boldsymbol{x}])]$ can be expressed as

$$\mathbb{E}[p_{\eta}([\boldsymbol{x}])] = \int_{\Omega} \left\{ \Phi\left(\frac{h+\eta-\mu}{\sigma_0([\boldsymbol{x}], \boldsymbol{w})}\right) - \Phi\left(\frac{h-\mu}{\sigma_0([\boldsymbol{x}], \boldsymbol{w})}\right) \right\} p(\boldsymbol{w}) \mathrm{d}\boldsymbol{w}.$$

Furthermore, from Taylor's expansion, for any 0 < a < b, it holds that

$$\Phi(b) = \Phi(a) + \phi(c)(b-a) \le \Phi(a) + \phi(a)(b-a),$$

where $c \in (a, b)$ and the last inequality is given by using $\phi(0) \ge \phi(a) \ge (c)$ and $b - a \ge 0$. Hence, we have

$$\mathbb{E}[p_{\eta}([\boldsymbol{x}])] = \int_{\Omega} \phi\left(\frac{h-\mu}{\sigma_{0}([\boldsymbol{x}], \boldsymbol{w})}\right) \frac{\eta}{\sigma_{0}([\boldsymbol{x}], \boldsymbol{w})} p(\boldsymbol{w}) \mathrm{d}\boldsymbol{w}$$
$$\leq \int_{\Omega} \phi\left(\frac{h-\mu}{1}\right) \frac{\eta}{\sigma_{0,min}} p(\boldsymbol{w}) \mathrm{d}\boldsymbol{w} = \phi(h-\mu) \frac{\eta}{\sigma_{0,min}}.$$

Therefore, we get

$$p_{\eta}([\boldsymbol{x}]) < \phi(h-\mu)\frac{\eta}{\sigma_{0,min}} + \sqrt{\frac{4|\tilde{\mathcal{X}}|\eta\phi(h-\mu)}{\delta\sigma_{0,min}}}.$$
(40)

Similarly, we have

$$p_{-\eta}([\boldsymbol{x}]) < \phi(h - \eta - \mu) \frac{\eta}{\sigma_{0,min}} + \sqrt{\frac{4|\tilde{\mathcal{X}}|\eta\phi(h - \eta - \mu)}{\delta\sigma_{0,min}}}.$$
(41)

Here, it holds that $\phi(h - \eta - \mu) \ge \phi(h - \mu)$ because $0 \le h - \eta - \mu \le h - \mu$. In addition, from the definition of $\tilde{\mathcal{X}}$, $|\tilde{\mathcal{X}}|$ is ζ^d . Thus, by substituting (40) and (41) into (39), with probability at least $1 - \delta$, the inequality (37) holds for any $\boldsymbol{x} \in \mathcal{X}$. Finally, if (38) holds, then we get (36).

Note that (38) is the strong condition to derive (36). Thus, it is important to derive a mild condition. It is also important to derive a sufficient condition for the condition (C1) to be satisfied. These will be considered in our future work.

E Details of Numerical Experiments

In this appendix, we describe the details of the experimental results summarized in §5. For the sake of readability, some results already described in §5 are also replicated here.

E.1 Artificial Data Experiments

In this subsection, we present experiments on artificial data.

E.1.1 Optimization Experiments

Here, we tested the performances of the proposed methods in the optimization setting. We evaluated the performances of the algorithms up to step t by $p_{upper}(\mathbf{x}^*) - p_{upper}(\hat{\mathbf{x}}_t)$, where $\hat{\mathbf{x}}_t$ is the estimated maximizer reported by the algorithm at step t. In BPT-UCB and BPT-TS, $\hat{\mathbf{x}}_t$ is defined as $\operatorname{argmax}_{t'=1,\ldots,t}\mu_t^{(p)}(\mathbf{x}_{t'})$. For comparison, we considered the following existing methods. Although these existing methods can be directly applied to the problem setup considered in this paper, they were originally designed to optimize different objective functions.

GP-UCB [20] First, we considered the GP-UCB method by assuming that w is fixed to its mean. Specifically, in this method, we chose x_t and \hat{x}_t as

$$egin{aligned} m{x}_t &= rg\max_{m{x}\in\mathcal{X}} ext{ucb}_t^f(m{x},\mathbb{E}[m{w}]), \ \hat{m{x}_t} &= rg\max_{t'=1,...,t} ext{lcb}^f(m{x}_{t'}). \end{aligned}$$

where $\operatorname{lcb}_t^f(\boldsymbol{x}, \boldsymbol{w})$ and $\operatorname{ucb}_t^f(\boldsymbol{x}, \boldsymbol{w})$ represent the LCB and UCB of $f(\boldsymbol{x}, \boldsymbol{w})$ at step t. To compute lcb_t^f and ucb_t^f , we used $\beta_t^{1/2} = 2$.

StableOpt [5] This method was designed to find the worst-case maximizer within a user specified domain $\Delta \subset \Omega$. Given Δ , $(\boldsymbol{x}_t, \boldsymbol{w}_t)$ were chosen as:

$$oldsymbol{x}_t = rgmax_{oldsymbol{x}\in \mathcal{X}} \min_{oldsymbol{w}\in \Delta} \ \mathrm{ucb}^f_t(oldsymbol{x},oldsymbol{w}), \ oldsymbol{w}_t = rgmin_{oldsymbol{w}\in \Delta} \ \mathrm{lcb}^f_t(oldsymbol{x}_t,oldsymbol{w}).$$

and we defined \hat{x}_t as $\operatorname{argmax}_{t'=1,\ldots,t} \min_{\boldsymbol{w} \in \Delta} \operatorname{lcb}_t^f(\boldsymbol{x}_{t'}, \boldsymbol{w})$. We set $\beta_t^{1/2} = 2$ to compute ucb_t^f and lcb_t^f . In this method, there is no canonical way to choose Δ . In our experiments, we defined Δ as 50% credible interval of \boldsymbol{w} . We confirmed that this choice worked well in all the settings of our experiment.

BQO-EI [6] This method was designed to find the maximum of expected function $g(x) := \int_{\Omega} f(x, w) p(w) dw$. To this end, x_t was chosen by EI of g(x) and w_t was chosen as $\arg \max \sigma_{t-1}(x_t, w)$. We defined \hat{x}_t as $\operatorname{argmax}_{t'=1,...,t} \int_{\Omega} \mu_t(x_{t'}) p(w) dw$. Note that this definition of \hat{x}_t represents the point that has the highest posterior mean of g among $\{x_t\}_{t'=1}^t$.

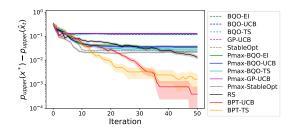


Figure 5: The experimental results in optimization setting with a test function generated from GP. This plot shows the average performance over 50 trials. The shaded area represents the confidence interval of the average performance ($\pm 2 \times [$ standard error]).

- **BQO-UCB** In this method, x_t was chosen by UCB of g, and w_t was chosen in the same way as BQO-EI. We set $\beta_t^{1/2} = 2$ to compute the UCB of g. Additionally, \hat{x}_t was chosen in the same way as BQO-EI.
- **BQO-TS** [6] In this method, x_t was chosen by the posterior probability such that g(x) is maximized and w_t was chosen in the same way as BQO-EI. Additionally, \hat{x}_t was chosen in the same way as BQO-EI.

We also tested the performances of Random Sampling (RS), in which samples $(\boldsymbol{x}_t, \boldsymbol{w}_t)$ were uniformly at random, and $\hat{\boldsymbol{x}}_t$ was defined as $\operatorname{argmax}_{t'=1} t_t \mu_t^{(p)}(\boldsymbol{x}_{t'})$.

Furthermore, we also considered the adapted versions of these existing methods, in which $(\boldsymbol{x}_t, \boldsymbol{w}_t)$ were chosen as above, while their $\hat{\boldsymbol{x}}_t$ was selected in the same way as the proposed method, i.e., as $\operatorname{argmax}_{t'=1,...,t} \mu_t^{(p)}(\boldsymbol{x}_{t'})$. We denote these adapted versions of the extended methods with prefix of **Pmax** (e.g., the adapted version of **GP-UCB** is referred to as **Pmax-GP-UCB**). Furthermore, in BPT-UCB, since the theoretically recommended values of β_t and m are well known to be overly conservative, we used $\beta_t = 2, m = 2$ and chose $\eta = 0$ for simplicity.

GP Test Function First, we tested the performances on a test function generated by two-dimensional GP. We used Gaussian kernel $k((\boldsymbol{x}, \boldsymbol{w}), (\boldsymbol{x}', \boldsymbol{w}')) = \sigma_{\text{ker}}^2 \exp\left((\|\boldsymbol{x} - \boldsymbol{x}'\|^2 + \|\boldsymbol{w} - \boldsymbol{w}'\|^2)/2l^2\right)$ with l = 0.5, $\sigma_{\text{ker}} = 1$, and defined \mathcal{X} and Ω as the 50 girds points evenly allocated in [-1, 1]. Furthermore, we defined $p(w) = \phi(w)/Z$, $Z = \sum_{w \in \Omega} \phi(w)$, where $\phi(w)$ is the density function of the standard Normal distribution. We set h = 0 and $\sigma = 0.001$.

The experimental results are shown in Fig. 5. The proposed methods have better performances than existing methods. It is reasonable since the proposed methods are developed to optimize the target task, while existing methods are developed to optimize different robustness measures. Furthermore, adaptive versions of existing methods did not work well because their selected points (x_t, w_t) are inefficient for optimizing p_{upper} .

Benchmark Functions for Optimization We also tested the performances with two benchmark functions called 2d-Rosenbrock function and McCormick function that are often used as benchmark in optimization setting. First, we rescaled the domain of these functions to $[-1, 1]^2$ and considered 50 evenly allocated grids points in each dimension. We set \mathcal{X} , Ω as the first and the second dimension of the domain, respectively. Furthermore, we defined $p(w) = \text{Gam}(w+1 \mid 2, 0.5)/Z$, $Z = \sum_{w \in \Omega} \text{Gam}(w+1 \mid 2, 0.5)$, where $\text{Gam}(w \mid a, b)$ is the density of Gamma distribution with parameters a and b. For modeling f, we used Gaussian kernel with l = 0.5, $\sigma_{\text{ker}} = 150$ in Rosenbrock function, and with l = 1, $\sigma_{\text{ker}} = 4$ in McCormick function. We chose h = -1000 in Rosenbrock function, and h = -5 in McCormick, and $\sigma = 0.01$ in both functions. The experimental results are shown in Fig. 6. The proposed methods also have better performances than existing methods.

E.1.2 Level Set Estimation Experiments

We also tested the performance of the proposed method in the LSE setting. In the LSE setting, we chose the following methods for comparison:

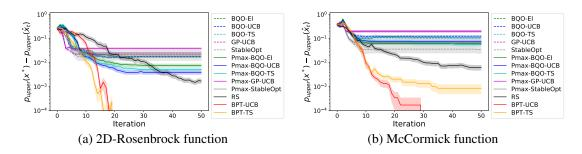


Figure 6: The experimental results in optimization setting with two benchmark functions. The left and the right plots represent the results of Rosenbrock function and McCormick function, respectively. These plots show the average performances over 50 trials.

LSE[3] We considered the standard LSE by assuming that w is fixed to its mean. Namely, we chose x_t as

$$\boldsymbol{x}_t = rgmax_{\boldsymbol{x}\in\mathcal{X}}\min\left\{\tilde{u}_t^f(\boldsymbol{x}) - h, h - \tilde{l}_t^f(\boldsymbol{x})
ight\}$$

where $[\tilde{l}_t^f(\boldsymbol{x}), \tilde{u}_t^f(\boldsymbol{x})]$ denotes the credible interval of $f(\boldsymbol{x}, \mathbb{E}[\boldsymbol{w}])$ at step t. In this method, at step t, estimated superlevel set $\hat{\mathcal{H}}_t$ and sublevel set $\hat{\mathcal{L}}_t$ are respectively defined as

$$\hat{\mathcal{H}}_t = \{ \boldsymbol{x} \in \mathcal{X} \mid \tilde{l}_t^{(f)}(\boldsymbol{x}) > h \}, \ \hat{\mathcal{L}}_t = \{ \boldsymbol{x} \in \mathcal{X} \mid \tilde{u}_t^{(f)}(\boldsymbol{x}) < h \}.$$

To compute \tilde{l}_t^f and \tilde{u}_t^f , we used $\beta_t^{1/2} = 2$.

StableLSE We considered the LSE version of StableOpt to classify the worst-case function within a domain $\Delta \subset \Omega$. We initially constructed the credible interval Q_t^{worst} as $Q_t^{\text{worst}}(\boldsymbol{x}) = [\min_{\boldsymbol{w} \in \Delta} \text{lcb}^f(\boldsymbol{x}, \boldsymbol{w}), \min_{\boldsymbol{w} \in \Delta} \text{ucb}^f(\boldsymbol{x}, \boldsymbol{w})] \coloneqq [l_t^{\text{worst}}(\boldsymbol{x}), u_t^{\text{worst}}(\boldsymbol{x})]$. In the experiment, we chose $\beta_t^{1/2} = 2$ to compute lcb^f and ucb^f . Then, $(\boldsymbol{x}_t, \boldsymbol{w}_t)$ were chosen as

$$oldsymbol{x}_t = rg\max_{oldsymbol{x}\in\mathcal{X}} \mathrm{STR}^{\mathrm{worst}}_t(oldsymbol{x}), \ oldsymbol{w}_t = rg\max_{oldsymbol{w}\in\Delta} \sigma_{t-1}(oldsymbol{x}_t,oldsymbol{w})$$

where $\text{STR}_t^{\text{worst}}(\boldsymbol{x}) = \min \{ u_t^{\text{worst}}(\boldsymbol{x}) - h, h - l_t^{\text{worst}}(\boldsymbol{x}) \}$. In this method, $\hat{\mathcal{H}}_t$ and $\hat{\mathcal{L}}_t$ are respectively defined as

$$\hat{\mathcal{H}}_t = \{ \boldsymbol{x} \in \mathcal{X} \mid l_t^{\text{worst}}(\boldsymbol{x}) > h \}, \ \hat{\mathcal{L}}_t = \{ \boldsymbol{x} \in \mathcal{X} \mid u_t^{\text{worst}}(\boldsymbol{x}) < h \}.$$

Finally, we chose Δ as 50% credible interval of w in our experiment.

BQLSE This method was designed to classify the expected function $g(\boldsymbol{x}) \coloneqq \int_{\Omega} f(\boldsymbol{x}, \boldsymbol{w}) p(\boldsymbol{w}) d\boldsymbol{w}$. First, the credible interval $Q_t^{(g)}$ was constructed as $Q_t(\boldsymbol{x}) = [\mu_{t-1}^{(g)}(\boldsymbol{x}) - \beta_t^{1/2} \sigma_{t-1}^{(g)}(\boldsymbol{x}), \ \mu_{t-1}^{(g)}(\boldsymbol{x}) + \beta_t^{1/2} \sigma_{t-1}^{(g)}(\boldsymbol{x})] \coloneqq [l_t^{(g)}(\boldsymbol{x}), \ u_t^{(g)}(\boldsymbol{x})]$, where $\mu_{t-1}^{(g)}$ and $\sigma_{t-1}^{(g)}$ are the posterior mean and variance of g, respectively. In the experiment, we chose $\beta_t^{1/2} = 3$. Then, $(\boldsymbol{x}_t, \boldsymbol{w}_t)$ were chosen as

$$oldsymbol{x}_t = rg\max_{oldsymbol{x}\in\mathcal{X}} \mathrm{STR}_t^{(g)}(oldsymbol{x}), \ oldsymbol{w}_t = rg\max_{oldsymbol{w}\in\Omega} \sigma_{t-1}(oldsymbol{x}_t,oldsymbol{w})$$

where $\text{STR}_t^{(g)}(\boldsymbol{x}) = \min \left\{ u_t^{(g)}(\boldsymbol{x}) - h, h - l_t^{(g)}(\boldsymbol{x}) \right\}$. In this method, $\hat{\mathcal{H}}_t$ and $\hat{\mathcal{L}}_t$ are respectively defined as

$$\hat{\mathcal{H}}_t = \{ \boldsymbol{x} \in \mathcal{X} \mid l_t^{(g)}(\boldsymbol{x}) > h \}, \ \hat{\mathcal{L}}_t = \{ \boldsymbol{x} \in \mathcal{X} \mid u_t^{(g)}(\boldsymbol{x}) < h \}$$

We also tested the performances of Random Sampling (RS), in which $(\boldsymbol{x}_t, \boldsymbol{w}_t)$ were sampled uniformly at random. We defined $\hat{\mathcal{H}}_t$ and $\hat{\mathcal{L}}_t$ as in (5). Furthermore, we also considered the adapted versions of the existing methods, in which $(\boldsymbol{x}_t, \boldsymbol{w}_t)$ were chosen as above, while their $\hat{\mathcal{H}}_t$ and $\hat{\mathcal{L}}_t$ were selected in the same way as the proposed method. We denote these adapted versions of the extended methods with prefix of **P** (e.g., the adapted version of **LSE** is referred to as **P-LSE**).

For the evaluation of the algorithm performance, as in [17], we used F1-score, which is computed by treating \mathcal{H} and \mathcal{L} as positively and negatively labeled instances, respectively. Furthermore, we choose $\beta_t = 1.5, k = 2, \eta = 0, \epsilon = 0$ in BPT-LSE.

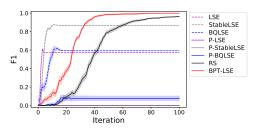


Figure 7: The experimental results in the LSE setting with the test function generated from GP. This plot shows the average performance over 50 trials.

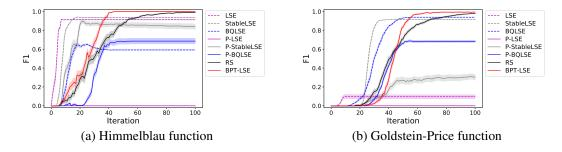


Figure 8: The experimental results in the LSE setting with two benchmark functions. The left and the right plots represent the result on Himmelblau function and Goldstein-Price function, respectively. These plots show the average performances over 50 trials.

GP Test Function First, we tested the performances on the test function sampled from GP in the same way as E.1.1 except $\alpha = 0.8$. The results are shown in Fig. 7. F1-score of BPT-LSE converged to 1. On the other hand, existing methods tend to be low F1-score because their objective functions have different formulations. Furthermore, adaptive versions of existing methods did not work well. This is because existing methods tend to finish the classification of their objective in relatively early stage hence their sample points (x_t, w_t) were stacked before our classification scheme worked well. These results indicate that properly designed classification scheme and sample strategy of (x_t, w_t) are important to classify $p_{upper}(x)$.

Benchmark Functions for Optimization We also tested the performances on two benchmark functions called Himmelblau function and Goldstein-Price function. First, we defined \mathcal{X} and Ω in the same way as in E.1.1. Additionally, in Goldstein-Price function, we rescaled the function range by multiplying 10^{-5} . Furthermore, we defined p(w) as in E.1.1. For modeling f, we used Gaussian kernel with l = 0.5, $\sigma_{\text{ker}} = 200$ in Himmelblau function, and with l = 0.4, $\sigma_{\text{ker}} = 200$ in Goldstein-Price function. Moreover, we chose h = -150, $\alpha = 0.8$ in Himmelblau function, and h = -1, $\alpha = 0.5$ in Goldstein-Price function, and $\sigma = 0.01$ in both functions.

The results are shown in Fig. 8. Although some of the existing methods could increase the F1-scores in the early stage when the parameter settings were appropriate to the test functions. However, since the target robustness measures in the existing methods are inconsistent with the problem setup considered in this paper, the proposed methods eventually outperformed.

E.1.3 Hyperparameter Sensitivity in BPT-UCB and BPT-LSE

In this subsection, we analyzed the effect of the choices β_t and m in BPT-UCB and BPT-LSE. The experiments were conducted in the same settings as E.1.1 and E.1.2 except β_t and m. Fig. 9 and Fig. 10 show results of BPT-UCB and BPT-LSE with various β_t , respectively, while Fig. 11 and Fig. 12 show results of BPT-UCB and BPT-LSE with various m, respectively. From these results, we observe that BPT-LSE is especially sensitive to the choice of m. It is reasonable in LSE because m affects not only sample points (x_t, w_t) but also estimated sets $\hat{\mathcal{H}}$ and $\hat{\mathcal{L}}$. For example, if m = 2 is sufficient to archive high precision, larger m makes our classification scheme unnecessarily conservative and it leads to low F1-score.

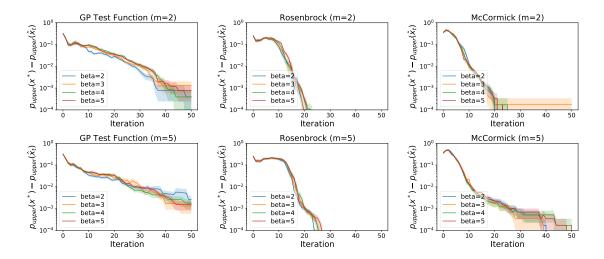


Figure 9: The experimental results of BPT-UCB with various β_t . The left, middle and the right plots represent the result on a function generated from GP, 2D-Rosenbrock function and McCormick function, respectively. Additionally, top and bottom plots represent results of m = 2 and m = 5 respectively. These plots show the average performances over 50 trials.

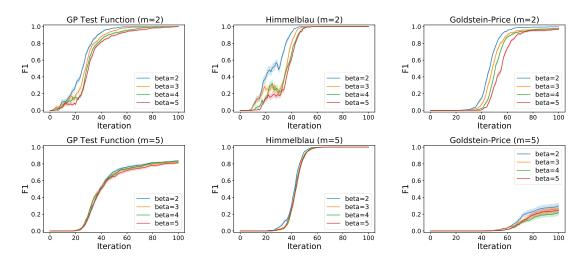


Figure 10: The experimental results of BPT-LSE with various β_t . The left, the middle and the right plots represent the result on a function generated from GP, Himmelblau function and Goldstein-Price function, respectively. Additionally, top and bottom plots represent results of m = 2 and m = 5 respectively. These plots show the average performances over 50 trials.

Although our experiments show that BPT-LSE is sensitive to the choice of m, since all our experiments show that m = 2 is the best choice, we recommend m = 2 as the choice of BPT-LSE in practice.

E.2 Real Data Experiments

We tested the performances of the proposed methods on two real examples for the optimization setting and one example in the LSE setting.

E.2.1 Infection Control Problem

We considered a decision making problem on epidemic simulation model used in [26] with a slight modification. In this problem, the goal is to decide the target infection rate to minimize the associated

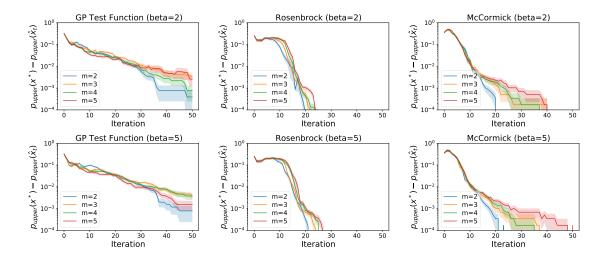


Figure 11: The experimental results of BPT-UCB with various β_t . The left, the middle and the right plots represent the result on a function generated from GP, 2D-Rosenbrock function and McCormick function, respectively. Additionally, the top and the bottom plots represent results of $\beta_t = 2$ and $\beta_t = 5$ respectively. These plots show the average performances over 50 trials.

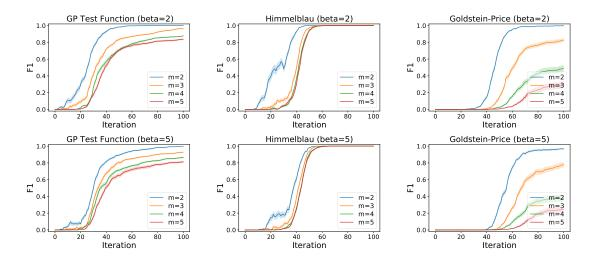


Figure 12: The experimental results of BPT-LSE with various m. The left, middle and the right plots represent the result on a function generated from GP, Himmelblau function and Goldstein-Price function, respectively. Additionally, the top and the bottom plots represent results of $\beta_t = 2$ and $\beta_t = 5$ respectively. These plots show the average performances over 50 trials.

economic risk with as small number of simulation runs as possible. For instance, if we decide to make all the economic activity stop, the lowest infection rate would be archived but the economic risk would be extremely large. On the other hand, if we do not take any action to control the infection, the infection rate stays high and the economic risk would be also non-negligibly high due to the spread of infection. Hence, we want to find the target infection rate that archives low risk on tolerance level h with the highest probability (or with sufficiently high probability in LSE) In our experiments, we used SIR model [22] as the epidemic simulation model. This model simulates the transition of the number of infected people given two parameters called infection rate and recovery rate. Here we regarded the infection rate as the design parameter x and the recovery rate as the environmental parameter w because the uncertainty of the latter is uncontrollable in reality. We assumed shifted gamma prior: $c/w - 1 \sim \text{Gam}(a, b)$, where c = 0.5, a = 5, b = 4 as in [26], and then define p(w). We then rescaled the domain of x and w to [-1, 1], and considered evenly

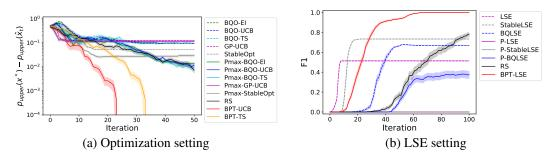


Figure 13: The experimental results on the infection control problem. The left and the right plots represent the results in the optimization and the LSE settings, respectively. These plots show the average performances over 50 trials.

allocated 50 grid points in each dimension. We assumed the following risk function as f:

$$f(x,w) = n_{\text{infected}}(x,w) - 150x,$$

where $n_{\text{infected}}(x, w)$, which is computed via SIR model simulation, is the maximum number of infected people within a certain period. Furthermore, we set h = 135 and $\alpha = 0.9$, and for GP modeling, we used Gaussian kernel with l = 0.5, $\sigma_{\text{ker}} = 250$, and $\sigma^2 = 0.025$. Additionally, we used the same settings as §E.1 for other parameters.

The results are shown in Fig. 13. We confirm that the proposed methods worked well in both the optimization and the LSE settings.

E.3 Newsvendor Problem under Dynamic Consumer Substitution

We applied the proposed methods to Newsvendor Problem under Dynamic Consumer Substitution [21]. This problem was also studied in [4]. The goal of this problem is to find the optimal initial inventory level to maximize profit, which is computed by a stochastic simulation, with as small number of simulation runs as possible.

In this problem, each product j has the cost c_j and p_j , and the initial inventory level is noted as x_j . In a simulation, a sequence of I customers indexed by i arrives in order and decide whether they buy an in-stock product or not. These decisions are made based on the utility U_i^j , which is assigned for the customer i and the product j. Utilities are modeled with the multi-nominal logit model, where $U_i^j = u^j + \xi_i^j$ and u_j are constant. Here, $\{\xi_i^j\}$ follows mutually independent Gumbel distributions, whose distribution function is written as $\Psi_i^j(z) := P(\xi_i^j \le z) = \exp(-e^{-(z/\mu+\eta)})$, where η is Euler's constant. Furthermore, let w_j be $\sum_{i=1}^{I} \Upsilon^{-1} \left(\Psi_i^j(\xi_i^j) \right)$ where Υ is the cumulative distribution function of Gamma distribution, and w_j follows mutually independent Gamma distribution. Additionally, $\{\xi_i^j\}$ can be simulated given $\{w_j\}$ (see more details at §6.6 in [4]). In the end of the simulation, the profit is computed as the sum of the prices of the products sold minus the cost of the initial inventory. We defined the function f(x, w) as the conditional expectation of the profit given initial inventory x and w described above.

In our experiment, we considered two products whose costs are $c_1 = 4, c_2 = 13$ and the prices are $p_1 = 10, p_2 = 23$, respectively, and chose $I = 50, u^1 = 1, u^2 = 1$. Furthermore, we set $\mathcal{X} = [0, I] \times [0, I]$, and $\Omega = [w_1^{\text{st}}, w_1^{\text{ed}}] \times [w_2^{\text{st}}, w_2^{\text{ed}}]$, where $[w_j^{\text{st}}, w_j^{\text{ed}}]$ is the 99.9% confidence interval of w_j .

In this experiment, since \mathcal{X} and Ω are continuous set, we use Random Feature Map method [19] with 1000 random features to approximate posterior sampling of GP in BQO-TS and BPT-TS. Additionally, we chose h = 350, and for GP modeling, we used Matern5/2 kernel $k((\boldsymbol{x}, \boldsymbol{w}), (\boldsymbol{x}', \boldsymbol{w}')) = \sigma_{\text{ker}}^2(1 + \sqrt{5}r + \frac{5}{3}r^2) \exp(-\sqrt{5}r), r = \sqrt{\sum_{j=1}^d (\boldsymbol{x}_j - \boldsymbol{x}'_j)^2/l_j^{(x)2}} + \sum_{j=1}^k (\boldsymbol{w}_j - \boldsymbol{w}'_j)^2/l_j^{(w)2}$, and all the kernel hyper parameters were estimated within algorithms by maximizing marginal likelihood.

The experimental results in the optimization setting is in Fig 14. The proposed methods archived better performance than existing methods.

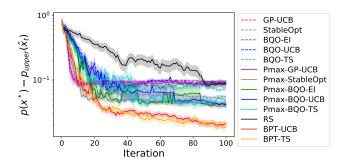


Figure 14: The experimental result in the optimization setting for Newsvendor Problem. This plot shows the average performance over 50 trials.