On the Secrecy of UAV Systems With Linear Trajectory

Gaofeng Pan, SeniorMember, IEEE, Hongjiang Lei, Member, IEEE, Jianping An, Member, IEEE, Shuo Zhang, and Mohamed-Slim Alouini, Fellow, IEEE

Abstract

By observing the fact that moving in a straight line is a common flying behavior of unmanned aerial vehicles (UAVs) in normal applications, e.g., power line inspections, and air patrols along with highway/streets/borders, in this paper we investigate the secrecy outage performance of a UAV system with linear trajectory, where a UAV (S) flies in a straight line and transmits its information over the downlink to a legitimate receiver (D) on the ground while an eavesdropping UAV (E) trying to overhear the information delivery between S and D. Meanwhile, some information is delivered to S over the uplink from D, such as commanding messages to control S's detecting operations, which can also be eavesdropped by E. The locations of S, D, and E are randomly distributed. We first characterize the statistical characteristics (including cumulative distribution functions and probability density function) of the received signal-to-noise ratio over both downlink and uplink, and then the closed-form analytical

Manuscript received**, 2019; revised **, 2019; accepted **, 2019. This research was supported by the NSF of China under Grant 61620106001 and 6180011907, the Open Fund of the Shaanxi Key Laboratory of Information Communication Network and Security under Grant ICNS201807. The associate editor coordinating the review of this paper and approving it for publication was ***. (Corresponding author: Jianping An.)

G. Pan is with the School of Information and Electronics Engineering, Beijing Institute of Technology, Beijing 100081, China, and he is also with CEMSE Division, King Abdullah University of Science and Technology (KAUST), Thuwal 23955-6900, Saudi Arabia.

H. Lei is with the School of Communication and Information Engineering, Chongqing University of Posts and Telecommunications, Chongqing 400065, China, and he is also with Shannxi Key Laboratory of Information Communication Network and Security, Xi'an University of Posts and Telecommunications, Xi'an, Shaanxi 710121, China.

J. An is with the School of Information and Electronics Engineering, Beijing Institute of Technology, Beijing 100081, China. (e-mail: an@bit.edu.cn)

S. Zhang is with National Key Laboratory of Science and Technology on Aerospace Intelligence Control, Beijing 100854, China, and he is also with Beijing Aerospace Automatic Control Institute, Beijing 100854, China.

M.-S. Alouini is with CEMSE Division, King Abdullah University of Science and Technology (KAUST), Thuwal 23955-6900, Saudi Arabia.

expressions for the lower boundary of the secrecy outage probability of both downlink and uplink have also been derived accordingly. Finally, Monte-Carlo simulations are given to testify our proposed analytical models.

Index Terms

Linear trajectory, secrecy outage probability, stochastic geometry, unmanned aerial vehicles.

I. INTRODUCTION

Benefiting from the unique characteristics, e.g., fast deployment, easy programmability, reconfiguration, control flexibility, and scalability, unmanned aerial vehicle (UAV) gets more and more popular and are always used for inspection and supervision purposes, such as power line inspection, maritime/harbor/border/highway/street patrol, and police surveillance (like scouting property and locating fugitives) [1–6]. In these application scenarios, moving in a straight line is a common flying behavior for UAVs, leading to the linear distribution of the positions of the UAVs, which is different from some other cases that UAVs can locate at any positions in the target zones.

Similar to common territorial wireless systems, information security problems also exist in UAV communication systems, as open wireless channels are employed to deliver information. Observing the fact that wireless security can be enhanced in the physical layer, rather than only relying upon generic higher-layer cryptographic mechanisms, physical layer security has been broadly considered as a practicable approach to protecting the data confidentiality from eavesdropping in wireless communication systems [7–10], and wireless optical communication systems [11–13]. Recently, some researchers pay their attenuations on realizing and enhancing the secure information delivery in common UAV communication systems in term of cooperative transmission, trajectory design, UAV placement, power control, jamming design, and performance modeling [14–24].

As UAV can be flexibly placed in the sky, it is naturally employed to set up or improve the quality of the information delivery over the link between a source and a destination, which suffers deep fading or obstacles, to realize future networks, e.g., sustainable access networks and ultra-dense heterogeneous networks [25, 26]. Then, similar to traditional cooperative systems on the ground, under this case the probability of information leakage always increases, as introducing UAV relay will inevitably increase the opportunity for the eavesdropper to overhear the transmitted information. In [14], security was studied from multiple UAV control perspective, namely, spatially secure group communication problem is presented and solved to maximize spatial UAV group size while minimizing the communication boundary of the group. To promise the secrecy requirement, it is important to choose the location of the UAV

relay, which was studied in Ref. [15]. The authors of Ref. [16] investigated the secure transmissions of millimeter-wave simultaneous wireless information and power transfer UAV relay networks.

On the other handle, due to the growing cost of infrastructure and the increasing requirements on the performance, UAV's mobility can be exploited to fulfill the requirements arisen day and day. So, the transmission quality between UAV and ground users can be greatly improved via carefully adjusting or calculating UAV's trajectory, while achieving a reasonable balance between the cost and the performance. Ref. [17] jointly adjusted UAV trajectories and user scheduling to maximize the minimum worst-case secrecy rate among the users within each period under various constraints, e.g., the maximum UAV speed constraints, UAV return constraints, UAV collision avoidance constraints, etc. In [18], the high mobility of UAV was exploited to proactively establish favorable and degraded channels for the legitimate and eavesdropping links, and then to maximize the average secrecy rates of UAV-to-ground and ground-to-UAV transmissions, UAV's trajectory and the transmit power of the legitimate transmitter were jointly optimized.

Moreover, jamming has been widely regarded as a realistic method to improve the secrecy performance of wireless communication systems. Then, the jamming method has also been introduced into UAV communication systems. In [19], the source was designed to transmit artificial noise signals, in addition to information signals, to confuse this eavesdropper. In [20], a cooperative UAV was considered to transmit the jamming signal. Furthermore, the authors maximized the minimum secrecy rate among the ground users by jointly optimizing the trajectory and the transmit power of the UAVs as well as the user scheduling.

Since performance modeling is an efficient way to study and understand the performance of communication systems, researchers set up mathematic models to investigate the secrecy performance of UAV communication systems. The influence of the randomness of the location of UAV has been studied for UAV-to-UAV and UAV-to-ground links while suffering multiple eavesdropping UAVs in [21–23]. The analytical expression was derived for the secure connection probability of the legitimate ground link in the presence of non-colluding UAV eavesdroppers [24].

Therefore, it is clear that no works have been presented to study the secure information delivery in UAV systems with linear trajectory, though there are some works proposed for various kinds of UAV communication systems. To fulfill this blank and understand how system factors affect the secrecy performance, it is necessary to investigate the secure information transmission in UAV systems with linear trajectory. In this work, a UAV system with a linear trajectory is considered, where a UAV (S) is adopted to perform inspection/supervision. Especially, S moves in a straight line (e.g., power line inspections, and air patrols along with highway/streets/borders), and sends back inspection data to a ground receiver (G). Similar to [27, 28], the impacts of the randomness of S and E in 3-dimensional space, and that of G on the ground on the secrecy outage performance of the considered UAV system with linear trajectory are investigated by employing stochastic geometry theory.

The main contributions of this paper are summarized as follows:

1) We characterize the statistical characteristics (including cumulative distribution functions (CDF) and probability density function (PDF)) of the received signal-to-noise ratio (SNR) at E, G over the downlink, and at S over the uplink, respectively;

2) We derive the closed-form analytical expressions for the lower boundary of the secrecy outage probability (SOP) of uplink and downlink, respectively;

3) We systematically study and summarize the impacts of the radius of the coverage space of S and G, the transmit SNR at S and G, and the height of UAV on the secrecy performance of the considered system.

The rest of this paper is organized as follows. In Section II, the considered power-line inspection UAV system is described. In Section III and IV, the secrecy outage analysis is conducted for both the uplink and the downlink, respectively. Also, closed-form analytical expressions for the lower boundary of the SOP of both uplink and downlink are derived. In Section V, numerical results for the secrecy outage are presented and discussed. Finally, we conclude the paper with some remarks in Section VI.

II. SYSTEM MODEL

In this paper, a UAV system with linear trajectory is considered, in which S is adopted to perform inspection/supervision. Specially, S moves in a straight line (e.g., power line inspections, and air patrols along with highway/streets/borders), and sends back inspection data to G. Simultaneously, E tries to overhear the information transmissions between S and G. In other words, E can eavesdrop the information delivery over both the uplink link from G to S and the downlink from S to G. To facilitate the illustration, we take power line inspection as an example of the considered system, shown in Fig. 1. Furthermore, an omnidirectional transmission antenna is assumed to be employed at both S and G. In this work, we also assume that all links suffer independent Rayleigh fading to reflect the effects of small-scale fading, namely, the channel gain $h_{jk} \sim C\mathcal{N}(0, g_{jk})$, where $g_{jk} = E\left(|h_{jk}|^2\right)$ and $j, k \in \{G, S, E\}^1$.

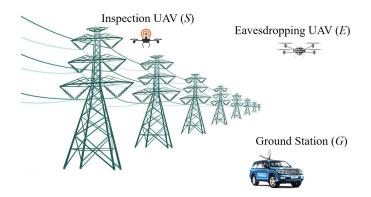


Fig. 1: Automatic power-line inspection UAV system.

In this work, it is assumed that the trajectory of S is in a straight line for tractability purposes. This assumption is reasonable, as S normally flies along with highway/streets/borders to inspect/monitor and gather the state information. Furthermore, we also assume that E is uniformly distributed in the airspace to eavesdrop the information delivery between S and G^2 .

As depicted in Fig. 2, during the uplink transmission stage, the coverage space of G is a hemisphere with radius R_G , the center of which is G^3 . As presented in Fig. 3, in the downlink delivery stage, the coverage space of S is a spherical cap with height $R_S + h$ (where $R_C = \sqrt{R_S^2 - h^2}$) and the radius of the base R_C (where $0 \le h \le R_S$). Moreover, it is easy to obtain the volumes of the coverage spaces of G and S as $V_G = \frac{2}{3}\pi R_G^3$ and $V_{S_1} = \frac{\pi}{3} \left(4R_S^3 - 3R_Sh^2 + h^3\right)$, respectively.

In the following two sections, secrecy outage analysis will be presented for the information delivery over uplink and downlink, respectively.

¹In this work, non-line-of-sight (NLOS) propagation scenarios (e.g., UAVs are employed to patrol and monitor the urban streets) are considered to facilitate presenting the technical road-map on analyzing the SOP of the considered system, which can serve as a useful reference to study the performance of similar systems, no matter in NLOS or line-of-sight propagation scenarios.

²In this work, passive eavesdropping is considered, which can realize the optimal eavesdropping from E's side. If the operating space of the legitimate users is open, E can share this space with legitimate users and pretend to be the legal user, and then it can approach the legitimate users with no doubts. Therefore, here we do not consider the minimum distance between E and legitimate users for simplification.

³In practical, UAVs suffer their minimum flying heights ranging from meters or more, which depends on the designs and application purposes. Similar to the analysis on traditional wireless systems, in order to facilitate theoretical analysis, in this work the minimum operating heights of the UAVs and the height of the transceiver antennas at G are ignored.

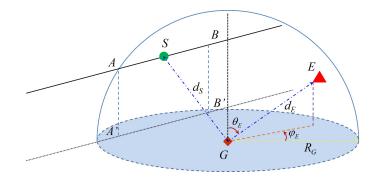


Fig. 2: Uplink model.

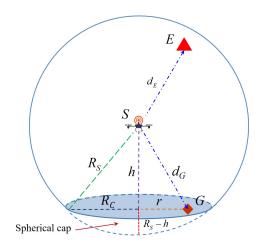


Fig. 3: Downlink model.

III. SECRECY OUTAGE ANALYSIS FOR THE UPLINK

As depicted in Fig. 2, it is assumed that S is uniformly distributed in a straight-line segment AB, the length of which l ($0 < l \le 2R_G$) is determined by the juncture points of power-line and the coverage space of G. E is uniformly distributed in the hemisphere with radius R_G and center G.

A. Signal model

The received signals at S and E can be respectively written as

$$y_S = \sqrt{P_G d_S^{-n} h_{GS} s_G + z_S} \tag{1}$$

and

$$y_E = \sqrt{P_G d_E^{-n}} h_{GE} s_G + z_E, \tag{2}$$

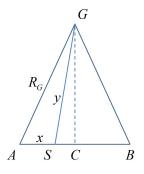


Fig. 4: An isosceles triangle.

where P_G is the transmit power at G, s_G denotes the transmitted symbols from G, d_S is the distance between G and S, d_E is the distance between G and E, n is the path-loss exponent, z_S and z_E denote the independent complex Gaussian noise at S and E, respectively. In this work, to simplify the analysis, we assume that z_S and z_E are with zero means and a same variances, N_0 .

Therefore, the received SNR at S and E can be further given as

$$\gamma_S = \frac{P_G |h_{GS}|^2}{d_S^n N_0} = \lambda_G \frac{|h_{GS}|^2}{d_S^n}$$
(3)

and

$$\gamma_E = \frac{P_G |h_{GE}|^2}{d_E^n N_0} = \lambda_G \frac{|h_{GE}|^2}{d_E^n},$$
(4)

respectively, where $\lambda_G = \frac{P_G}{N_0}$.

As in this work all links suffer independent Rayleigh fading, we can obtain the PDF of $|h_{jk}|^2$ $(j, k \in \{G, S, E\})$ as

$$f_{|h_{jk}|^2}(x) = \frac{1}{g_{jk}} \exp\left(-\frac{x}{g_{jk}}\right),\tag{5}$$

where g_{jk} is the mean value of the power gain, $|h_{jk}|^2$.

B. The Derivation of The CDF of γ_S

In order to facilitate the following analysis, we first give a useful theorem to characterize the statistical characteristics of d_S as follows:

Theorem 1. As shown in Fig. 4, given an isosceles triangle $\triangle GAB$, in which GA = GB = b, AB = l, S is uniformly distributed over AB, C is the midpoint of AB, AS = x ($0 \le x \le l$) and GS = y($c = \sqrt{b^2 - \frac{l^2}{4}} \le y \le b$). Thus, the PDF of y can be written as

$$f_Y(y) = \begin{cases} \frac{4y}{l\sqrt{4y^2 + l^2 - 4b^2}} & \text{if } \sqrt{b^2 - \frac{l^2}{4}} \le y \le b\\ 0 & \text{else} \end{cases}$$
(6)

Proof. Please refer to Appendix A.

Corollary 1. As shown in Fig. 2, S is uniformly distributed in AB and G is at the centra of the hemisphere. Then, the the PDF of the distance between S and G, d_S , can be given as

$$f_{d_S}(x) = \begin{cases} \frac{4x}{l\sqrt{4x^2 + l^2 - 4b^2}} & \text{if } \sqrt{b^2 - \frac{l^2}{4}} \le x \le b\\ 0, & \text{else} \end{cases}$$
(7)

Proof. Eq. (7) can be easily achieved by applying Theorem 1.

Corollary 2. Considering the randomness of the position of S, the PDF of d_S^n/λ_G can be presented as

$$f_{\frac{d_{S}^{n}}{\lambda_{G}}}(x) = \begin{cases} \frac{2\lambda_{G}}{nl} \frac{(\lambda_{G}x)^{\frac{2}{n}-1}}{\sqrt{(\lambda_{G}x)^{\frac{2}{n}}-c}}, & \frac{1}{\lambda_{G}}c^{\frac{n}{2}} < x < \frac{b^{n}}{\lambda_{G}} \\ 0, & \text{else} \end{cases}$$

$$(8)$$

Proof. Using Corollary 1, the CDF of d_S can be given as

$$F_{d_{S}}(x) = \int_{0}^{x} f_{d_{S}}(y) dy$$

=
$$\begin{cases} 0 & x < \sqrt{c} \\ \frac{2\sqrt{x^{2}-c}}{l} & \sqrt{c} < x < b \\ 1 & y > b \end{cases}$$
 (9)

where $c = b^2 - \frac{l^2}{4}$.

So, one can have the CDF of d_S^n/λ_G as

$$F_{\frac{d_{S}^{n}}{\lambda_{G}}}(x) = \left\{ \frac{d_{S}^{n}}{\lambda_{G}} \le x \right\}$$

$$= \left\{ d_{S} \le \sqrt[n]{\lambda_{G}x} \right\}$$

$$= \left\{ \begin{array}{ccc} 0 & x < \frac{1}{\lambda_{G}}c^{\frac{n}{2}} \\ \frac{2\sqrt{(x\lambda_{G})^{\frac{2}{n}} - c}}{l} & \frac{1}{\lambda_{G}}c^{\frac{n}{2}} < x < \frac{b^{n}}{\lambda_{G}} \\ 1 & x > \frac{b^{n}}{\lambda_{G}} \end{array} \right.$$
(10)

Therefore, the PDF of d_S^n/λ_G can be obtained, as it is the derivation of Eq. (10). Then, the proof is completed.

Observing Eq. (3), and using Eqs. (5) and (8), the CDF of γ_S can be calculated as

$$F_{\gamma_S}(\gamma) = \Pr\left\{\lambda_G \frac{|h_{GS}|^2}{d_S^n} < \gamma\right\}$$

= $\Pr\left\{|h_{GS}|^2 < \frac{d_S^n}{\lambda_G}\gamma\right\}$
= $\int_0^\infty F_{|h_{GS}|^2}(t\gamma) f_{\frac{d_S}{\lambda_G}}(t) dt$
= $1 - \frac{2\lambda_G}{nl} \int_{\frac{c^n}{\lambda_G}}^{\frac{b^n}{\lambda_G}} \exp\left(-\frac{t\gamma}{g_{GS}}\right) \frac{(\lambda_G t)^{\frac{2}{n}-1}}{\sqrt{(\lambda_G t)^{\frac{2}{n}} - c}} dt.$ (11)

For analytical tractability, in this work, we only consider cases that the path loss factor is n = 2, which is suitable for the case of infinite space and match the open air space scenarios considered in this work, as suggested in [29].

Then, we can further calculate the CDF of γ_S as

$$F_{\gamma_S}(\gamma) = 1 - \frac{\lambda_G}{l} \int_{\frac{c}{\lambda_G}}^{\frac{b^2}{\lambda_G}} \exp\left(-\frac{t\gamma}{g_{GS}}\right) \frac{1}{\sqrt{\lambda_G t - c}} dt$$

$$= 1 - \frac{\sqrt{\lambda_G}}{l} \int_{\frac{c}{\lambda_G}}^{\frac{b^2}{\lambda_G}} \exp\left(-\frac{t\gamma}{g_{GS}}\right) \frac{1}{\sqrt{t - \frac{c}{\lambda_G}}} dt$$

$$= 1 - A_S \gamma^{-\frac{1}{2}} \exp\left(-B_S \gamma\right) \exp\left(C_S \gamma^{\frac{1}{2}}\right),$$

$$B_S = \frac{c}{g_{GS} \lambda_G}, \text{ and } C_S = \sqrt{\frac{b^2 - c}{g_{GS} \lambda_G}}.$$
(12)

C. The Derivation of The PDF of γ_E

where $A_S = \frac{2\sqrt{\pi g_{GS}\lambda_G}}{l}$,

Lemma 1. As E is uniformly distributed in the coverage space of S, the PDF of d_E can be written as

$$f_{d_E}(x) = \begin{cases} \frac{3x^2}{R_G^3}, \text{ if } 0 \le x \le R_G \\ 0, \text{ else} \end{cases}$$
(13)

10

Proof. The PDF of the distance between E and S can be easily calculated as $f_D(x) = \frac{3}{2\pi R_G^3}$. Therefore, we can have the CDF of d_E as

$$F_{d_E}(x) = \int_{0}^{x} \int_{0}^{\pi/2} \int_{0}^{2\pi} \frac{3}{2\pi R_G^3} \sin \phi_i d_i^2 \mathrm{d}\theta_i \mathrm{d}\phi_i \mathrm{d}(d_i)$$
$$= \begin{cases} 0, & x < R_G \\ \frac{x^3}{R_G^3}, & 0 \le x \le R_G \\ 1, & x > R_G \end{cases}$$
(14)

Thus, one can easily achieve the PDF of d_E as the derivative of Eq. (14). Then, the proof is completed.

So, it is easy to have the CDF of d_E^n/λ_G as

$$F_{\frac{d_E^n}{\lambda_G}}(x) = \left\{ \frac{d_E^n}{\lambda_G} \le x \right\}$$
$$= \left\{ d_E \le \sqrt[n]{\lambda_G x} \right\}$$
$$= \left\{ \begin{array}{ll} 0, & x \le 0\\ \frac{\lambda_G \frac{3}{n}}{R_G^3} x^{\frac{3}{n}} & 0 < x \le \frac{R_G^n}{\lambda_G} \\ 1 & x \ge \frac{R_G^n}{\lambda_G} \end{array} \right.$$
(15)

Accordingly, the PDF of d_E^n/λ_G can be derived as

$$f_{\frac{d_E^n}{\lambda_G}}(x) = \begin{cases} \frac{3\lambda_G^{\frac{3}{n}}}{nR_G^3} x^{\frac{3}{n}-1} & \text{if } 0 < x \le \frac{R_G^n}{\lambda_G} \\ 0 & \text{else} \end{cases}$$
(16)

Observing Eq. (4) and using [30, Eq. (3.351.1)] and Eqs. (5) and (16), the PDF of γ_E can be calculated as

$$f_{\gamma_E}(x) = \int_0^\infty y f_{|h_{GE}|^2}(yx) f_{\frac{d_E}{\lambda_G}}(y) \, dy$$
$$= \frac{3\lambda_G^{\frac{3}{n}}}{nR_G^3 g_{GE}} \int_0^{\frac{R_G^n}{\lambda_G}} y \exp\left(-\frac{yx}{g_{GE}}\right) y^{\frac{3}{n}-1} dy$$
$$= \eta x^{-\frac{3}{n}-1} \Upsilon\left(1 + \frac{3}{n}, \frac{R_G^n}{\lambda_G g_{GE}}x\right), \qquad (17)$$

where $\eta = \frac{3\lambda_G^{\frac{3}{n}}g_{GE}^{\frac{3}{n}}}{nR_G^3}$ and $\Upsilon(\alpha, x) = \int_0^x e^{-t}t^{\alpha-1}dt$ is the lower incomplete Gamma function, as defined by [30, (8.350.1)].

D. The Calculation of SOP

Therefore, the instantaneous secrecy capacity of the uplink transmission can be presented as

$$C_{s,\text{up}}(\gamma_S, \gamma_E) = \max \{ \log_2 (1 + \gamma_S) - \log_2 (1 + \gamma_E), 0 \}.$$
 (18)

In this work, SOP is defined as the probability that the secrecy capacity is less than a outage threshold R_s , which can be written as

$$P_{out,up} = \Pr \{ C_{s,up} (\gamma_S, \gamma_E) \le R_s \}$$

= $\Pr \{ \log_2 (1 + \gamma_S) - \log_2 (1 + \gamma_E) \le R_s \}$
= $\Pr \{ \gamma_S \le \Theta \gamma_E + \Theta - 1 \},$ (19)

where $\Theta = 2^{R_s}$.

It must be noted that obtaining a closed-form result for Eq. (19) is almost impossible and/or too complex. Therefore in the subsequent section, the lower bound of the SOP is considered⁴, which has been utilized in many works [31, 32], as

$$P_{out,up}^{L} = \Pr \left\{ \gamma_{S} \leqslant \Theta \gamma_{E} \right\}$$

=
$$\int_{0}^{\infty} F_{\gamma_{S}} \left(\Theta \gamma_{E} \right) f_{\gamma_{E}} \left(\gamma_{E} \right) d\gamma_{E}.$$
 (20)

Then, using Eqs. (12) and (17), $\Upsilon(a, z) = G_{1,2}^{1,1} [z |_{a,0}^{1}]$, $\operatorname{erf}(x) = \pi^{-0.5} G_{1,2}^{1,1} [x^2 |_{0.5,0}^{1}]$, $\exp(-x) = G_{0,1}^{1,0} [x |_{0}^{-}]$, and utilizing the integral equation presented in [33, (20)], we can calculate SOP as

$$P_{out,up}^{L} = \int_{0}^{\infty} F_{\gamma_{S}}(\Theta x) f_{\gamma_{E}}(x) dx$$

$$= 1 - \frac{A_{S}\eta}{\sqrt{\Theta}} \int_{0}^{\infty} x^{-3} \exp\left(-B_{S}\Theta x\right) \exp\left(C_{S}\sqrt{\Theta}x^{\frac{1}{2}}\right) \Upsilon\left(\frac{5}{2}, \frac{R_{G}^{2}}{\lambda_{G}g_{GE}}x\right) dx$$

$$= 1 - \frac{A_{S}\eta}{\sqrt{\Theta\pi}} \int_{0}^{\infty} x^{-3}G_{0,1}^{1,0} \left[B_{S}\Theta x\right]_{0}^{-1} G_{1,2}^{1,1} \left[C_{S}^{2}\Theta x\right]_{0,5,0}^{1,1} G_{1,2}^{1,1} \left[\frac{R_{G}^{2}}{\lambda_{G}g_{GE}}x\right]_{2,5,0}^{1,1} dx \qquad (21)$$

$$= 1 - \frac{A_{S}\eta(C^{2}\Theta)^{3}}{\sqrt{\Theta\pi}} \int_{0}^{\infty} G_{0,1}^{1,0} \left[B_{S}\Theta x\right]_{0}^{-1} G_{1,2}^{1,1} \left[C_{S}^{2}\Theta x\right]_{-2,5,-3}^{-2} G_{1,2}^{1,1} \left[\frac{R_{G}^{2}}{\lambda_{G}g_{GE}}x\right]_{2,5,0}^{1,1} dx$$

$$= 1 - \frac{A_{S}\eta C_{S}^{6}\Theta^{2}}{N_{S}\sqrt{\Theta\pi}} G_{0,1,1,2,1,2}^{1,0,1,1;1,1} \left(\frac{1}{-}\right)_{-2,5,-3}^{-2} \left[\frac{1}{2,5,0}\right] \left[\frac{C_{S}^{2}}{B_{S}}, \frac{R_{G}^{2}}{B_{S}\Theta\lambda_{G}g_{GE}}\right]$$

where $G_{p,q}^{m,n}\left[x\Big|_{b_1,\cdots,b_q}^{a_1,\cdots,a_p}\right] = \frac{1}{2\pi i}\int \frac{\prod\limits_{j=1}^{j=1}\Gamma(b_j-s)\prod\limits_{j=n+1}^{r}\Gamma(1-a_j+s)}{\prod\limits_{j=n+1}^{q}\Gamma(1-b_j+s)\prod\limits_{j=n+1}^{p}\Gamma(a_j-s)}x^s ds$ is the Meijer's *G*-function, as defined by [30, Eq. (9.301)], and $G_{p_1,q_1:p_2,q_2:p_3,q_3}^{m_1,n_1:m_2,n_2:m_3,n_3}$ [·] is the EGBMGF function, which can be easily realized by utilizing MATHEMATICA® (see Table 1 in [34]).

⁴In this work, the lower bound of SOP is considered by exploiting the fact that, compared with $\Theta \gamma_E + \Theta - 1$, a lower outage threshold, $\Theta \gamma_E$, represents a more rigorous outage request for γ_S and is more useful from the engineering perspective.

IV. SECRECY OUTAGE ANALYSIS FOR DOWNLINK

As shown in Fig. 3, it is assumed that G is uniformly distributed in the base of the cap with height $(R_S + h)$, which is a circle with radius $R_C = \sqrt{R_S^2 - h^2}$. In the following, we name the spherical cap shown in Fig. 3 as S_1 and its volume as $V_{S_1} = \frac{\pi}{3} (4R_S^3 - 3R_Sh^2 + h^3)$.

Therefore, similar to last section, we can obtain the SOP for the downlink transmission as

$$P_{out,dn}^{\rm L} = \int_0^\infty F_{\gamma_G}(\Theta x) f_{\gamma_E}(x) dx, \qquad (22)$$

where $\gamma_G = \frac{P_S |h_{SG}|^2}{d_G^n N_0} = \lambda_S \frac{|h_{SG}|^2}{d_G^n}$ is the received SNR at G, P_S is the transmit power at S, $\lambda_S = \frac{P_S}{N_0}$, $\gamma_E = \frac{P_S |h_{SE}|^2}{d_E^n N_0} = \lambda_S \frac{|h_{SE}|^2}{d_E^n}$ is the received SNR at E.

As depicted in Fig. 3 and considering the randomness of the positions of G and E, one can have

$$P_{out,dn}^{L} = \int_{V_{S_1}} \Pr\{\gamma_G \le \Theta \gamma_E\} dV_{S_1}$$

=
$$\int_{V_{S_p}} \Pr\{\gamma_G \le \Theta \gamma_E\} dV_{S_1}$$

$$- \frac{V_{S_2}}{V_{S_p}} \int_{V_{S_2}} \Pr\{\gamma_G \le \Theta \gamma_E\} dV_{S_2}$$

=
$$I_{Sp} - \frac{h^2 (3R_S - h)}{4R_S^3} I_{S_2},$$
 (23)

where $I_{Sp} = \int_{V_{Sp}} \Pr\{\gamma_G \leq \Theta \gamma_E\} dV_{S_1}, I_{S_2} = \int_{V_{S_2}} \Pr\{\gamma_G \leq \Theta \gamma_E\} dV_{S_2}, S_p \text{ is the sphere with radius } R_S$ and volume as $V_{Sp} = \frac{4}{3} \pi R_S^3$, the spherical cap (S_2) with the height $(R_S - h)$ and volume $V_{S_2} = \pi h^2 \left(R_S - \frac{h}{3}\right)$.

In the following two subsections, we will calculate I_{Sp} and I_{S_2} , respectively.

A. The Derivation of I_{Sp}

Lemma 2. When E is uniformly distributed in the ball with the centra, S, the PDF of d_E^n/λ_S can presented as

$$f_{\frac{d_{E}^{n}}{\lambda_{S}}}(x) = \begin{cases} \frac{3\lambda_{S}^{\frac{3}{n}}}{nR_{S}^{\frac{3}{n}}}x^{\frac{3}{n}-1} & \text{if } 0 \le x \le \frac{R_{S}^{n}}{\lambda_{S}} \\ 0 & \text{else} \end{cases}$$
(24)

13

Proof. As suggested in [21], when E is randomly distributed in S_p , the CDF of d_E can be given as

$$F_{d_E}(x) = \int_{0}^{x} \int_{0}^{\pi} \int_{0}^{2\pi} \frac{3}{4\pi R_S^3} d_E^2 \sin \phi_E d\theta_E d\phi_E d(d_E)$$
$$= \begin{cases} 0 & x < 0\\ \frac{x^3}{R_S^3} & 0 \le x \le R_S \\ 1 & x > R_S \end{cases}$$
(25)

So, one can have the CDF of d_E^n/λ_S as

$$F_{\frac{d_E^n}{\lambda_S}}(x) = \left\{ \frac{d_E^n}{\lambda_S} \le x \right\}$$
$$= \left\{ d_E \le \sqrt[n]{\lambda_S x} \right\}$$
$$= \left\{ \begin{array}{cc} 0, & x < 0\\ \frac{\lambda_S \frac{3}{n}}{R_S^3} x^{\frac{3}{n}} & 0 \le x \le \frac{R_S^n}{\lambda_S} \\ 1 & x \ge \frac{R_S^n}{\lambda_S} \end{array} \right.$$
(26)

Thus, one can easily obtain the PDF of d_E^n/λ_S as it is the derivative of Eq. (24). Then, the proof is completed.

Observing Eq. (4), and using Eqs. (5) and (24), the PDF of γ_E can be calculated as

$$f_{\gamma_{E}}(x) = \int_{0}^{\infty} y f_{|h_{SE}|^{2}}(yx) f_{\frac{d_{E}}{\lambda_{S}}}(y) dy$$

$$= \frac{3\lambda_{S}^{\frac{3}{n}}}{nR_{S}^{3}g_{SE}} \int_{0}^{\frac{R_{S}^{n}}{\lambda_{S}}} y^{\frac{3}{n}} \exp\left(-\frac{yx}{g_{SE}}\right) dy$$

$$= \frac{3\lambda_{S}^{\frac{3}{n}}g_{SE}^{\frac{3}{n}}}{nR_{S}^{3}} x^{-\frac{3}{n}-1}\gamma\left(1+\frac{3}{n}, \frac{R_{S}^{n}}{\lambda_{G}g_{SE}}x\right)$$

$$= B_{E}x^{-\frac{3}{n}-1}G_{1,2}^{1,1}\left[C_{E}x\left|_{1+\frac{3}{n},0}^{1}\right], \qquad (27)$$

where $B_E = \frac{3(\lambda_S g_{SE})^{\frac{3}{n}}}{nR_S^3}$ and $C_E = \frac{R_S{}^n}{\lambda_S g_{SE}}$.

Lemma 3. When G is uniformly distributed in the circle with radius R_C , the PDF of d_G^n/λ_S can presented as

$$f_{\frac{d_{G}^{n}}{\lambda_{S}}}(x) = \begin{cases} \frac{2\lambda_{S}^{\frac{2}{n}}}{nR_{C}^{2}}x^{\frac{2}{n}-1} & \text{if } \frac{h^{n}}{\lambda_{S}} \le x \le \frac{(R_{C}^{2}+h^{2})^{\frac{n}{2}}}{\lambda_{S}} \\ 0 & \text{else} \end{cases}$$
(28)

14

Proof. When G is uniformly distributed in the circle with radius R_C , as shown in [12], one can have the PDF of r as

$$f_r\left(x\right) = \frac{2x}{R_C^2}.$$
(29)

As $d_G^2 = h^2 + r^2$ and using Eq. (29), the CDF of $d_G = \sqrt{h^2 + r^2}$ can be presented as

$$F_{d_G}(x) = \frac{x^2}{R_C^2} - \frac{h^2}{R_C^2}, \ h \le x \le \sqrt{R_C^2 + h^2} = R_G.$$
(30)

Therefore, one can have the CDF of d_G^n/λ_S as

$$F_{\frac{d_{R}^{n}}{\lambda_{S}}}(x) = \left\{ \frac{d_{R}^{n}}{\lambda_{S}} \le x \right\}$$

$$= \left\{ d_{G} \le \sqrt[n]{\lambda_{S}x} \right\}$$

$$= \left\{ \begin{array}{cc} 0 & x \le \frac{h^{n}}{\lambda_{S}} \\ \frac{\lambda_{S}\frac{2}{n}}{R_{C}^{2}}x^{\frac{2}{n}} - \frac{h^{2}}{R_{C}^{2}} & \frac{h^{n}}{\lambda_{S}} \le x \le \frac{(R_{C}^{2} + h^{2})^{\frac{n}{2}}}{\lambda_{S}} \\ 1 & x \ge \frac{(R_{C}^{2} + h^{2})^{\frac{n}{2}}}{\lambda_{S}} \end{array} \right.$$
(31)

So, the PDF of d_G^n/λ_S can be obtained as it is the derivative of Eq. (31). Then, the proof is completed.

So, using [30, Eq. (3.351.1)], and Eqs. (5) and (28), the PDF of γ_G can be calculated as

$$\begin{split} f_{\gamma_{G}}(x) &= \int_{0}^{\infty} y f_{|h_{SG}|^{2}}(yx) f_{\frac{d_{G}}{\lambda_{S}}}(y) \, dy \\ &= \frac{1}{g_{SG}} \int_{\frac{h^{n}}{\lambda_{S}}}^{\frac{(R_{C}^{2}+h^{2})^{\frac{n}{2}}}{\lambda_{S}}} y \exp\left(-\frac{yx}{g_{SG}}\right) \frac{2\lambda_{S}^{\frac{2}{n}}}{nR_{C}^{2}} y^{\frac{2}{n}-1} dy \\ &= \frac{2\lambda_{S}^{\frac{2}{n}}}{nR_{C}^{2}g_{SG}} \int_{0}^{\frac{(R_{C}^{2}+h^{2})^{\frac{n}{2}}}{\lambda_{S}}} y^{\frac{2}{n}} \exp\left(-\frac{yx}{g_{SG}}\right) dy - \frac{2\lambda_{S}^{\frac{2}{n}}}{nR_{C}^{2}g_{SG}} \int_{0}^{\frac{h^{n}}{\lambda_{S}}} y^{\frac{2}{n}} \exp\left(-\frac{yx}{g_{SG}}\right) dy \\ &= C_{G}x^{-\frac{2}{n}-1}G_{1,2}^{1,1} \left(\frac{(R_{C}^{2}+h^{2})^{\frac{n}{2}}}{\lambda_{S}g_{SG}}x \bigg| \frac{1}{1+\frac{2}{n},0}\right) - C_{G}x^{-\frac{2}{n}-1}G_{1,2}^{1,1} \left(\frac{h^{n}}{\lambda_{S}g_{SG}}x\bigg| \frac{1}{1+\frac{2}{n},0}\right), \end{split}$$
(32)

where $C_G = \frac{2(\lambda_S g_{SG})^{\frac{2}{n}}}{nR_C^2}$.

Accordingly, the CDF of γ_G can be easily obtained as

$$\begin{aligned} F_{\gamma_G}(x) &= \int_0^x f_{\gamma_G}(y) dy \\ &= C_G \int_0^x y^{-\frac{2}{n}-1} G_{1,2}^{1,1} \left(\frac{(R_C^2 + h^2)^{\frac{n}{2}}}{\lambda_S g_{SG}} y \bigg| \frac{1}{1 + \frac{2}{n}, 0} \right) dy \\ &- C_G \int_0^x y^{-\frac{2}{n}-1} G_{1,2}^{1,1} \left(\frac{h^n}{\lambda_S g_{SG}} y \bigg| \frac{1}{1 + \frac{2}{n}, 0} \right) dy \\ &= C_G x^{-\frac{2}{n}} G_{2,3}^{1,2} \left(\frac{(R_C^2 + h^2)^{\frac{n}{2}}}{\lambda_S g_{SG}} x \bigg| \frac{1 + \frac{2}{n}, 1}{1 + \frac{2}{n}, 0, \frac{2}{n}} \right) - C_G x^{-\frac{2}{n}} G_{2,3}^{1,2} \left(\frac{h^n}{\lambda_S g_{SG}} x \bigg| \frac{1 + \frac{2}{n}, 1}{1 + \frac{2}{n}, 0, \frac{2}{n}} \right) \\ &= C_G x^{-\frac{2}{n}} G_{2,3}^{1,2} \left(\frac{A_G x \bigg|_{1 + \frac{2}{n}, 0, \frac{2}{n}}^{1 + \frac{2}{n}, 0, \frac{2}{n}} \right) - C_G x^{-\frac{2}{n}} G_{2,3}^{1,2} \left(\frac{h^n}{\lambda_S g_{SG}} x \bigg| \frac{1 + \frac{2}{n}, 0, \frac{2}{n}}{1 + \frac{2}{n}, 0, \frac{2}{n}} \right) \end{aligned}$$

$$(33)$$

where $A_G = \frac{(R_C^2 + h^2)^{\frac{n}{2}}}{\lambda_S g_{SG}}$ and $B_G = \frac{h^n}{\lambda_S g_{SG}}$.

Therefore, utilizing Eqs. (38) and (33), $I_{Sp} = \int_{V_{Sp}} \Pr{\{\gamma_G \leq \gamma_E\}} dV_{S_1}$ can be further derived as

$$\begin{split} I_{SP} &= \int_{V_{Sp}} \Pr\{\gamma_G \le \Theta \gamma_E\} dV_{S_1} \\ &= \int_{0}^{\infty} F_{\gamma_G} \left(\Theta x\right) f_{\gamma_E} \left(x\right) dx \\ &= C_G \Theta^{-\frac{2}{n}} \int_{0}^{\infty} x^{-\frac{2}{n}} G_{2,3}^{1,2} \left[A_G \Theta xx \left| \substack{1+\frac{2}{n}, 1\\ 1+\frac{2}{n}, 0, \frac{2}{n} \right|}{I_{1+\frac{2}{n}, 0, \frac{2}{n}}} \right] f_{\gamma_E} \left(x\right) dx - C_G \int_{0}^{\infty} x^{-\frac{2}{n}} G_{2,3}^{1,2} \left[B_G \Theta x \left| \substack{1+\frac{2}{n}, 1\\ 1+\frac{2}{n}, 0, \frac{2}{n} \right|}{I_{1+\frac{2}{n}, 0, \frac{2}{n}}} \right] f_{\gamma_E} \left(x\right) dx \\ &= C_G B_E \Theta^{\frac{3}{n}} A_G^{\frac{5}{n}} G_{4,4}^{3,2} \left[\frac{C_E}{A_G \Theta} \left| \substack{1, \frac{3}{n}, 1+\frac{5}{n}, 1+\frac{3}{n}}{I_{1+\frac{3}{n}, \frac{3}{n}, \frac{5}{n}, 0} \right] - C_G B_E \Theta^{\frac{3}{n}} B_G^{\frac{5}{n}} G_{4,4}^{3,2} \left[\frac{C_E}{B_G \Theta} \left| \substack{1, \frac{3}{n}, 1+\frac{5}{n}, 1+\frac{3}{n}}{I_{1+\frac{3}{n}, \frac{3}{n}, \frac{5}{n}, 0} \right] \end{split}$$
(34)

B. The Derivation of I_{S_2}

Lemma 4. As shown in Fig. 3, when E is uniformly distributed in the spherical cap with height $(R_S - h)$, the PDF of d_E^n/λ_S can presented as

$$f_{\frac{d_E}{\lambda_S}}(x) = \begin{cases} \frac{2\pi}{nV_S} \left(\lambda_S^{\frac{3}{n}} x^{\frac{3}{n}-1} - h\lambda_S^{\frac{2}{n}} x^{\frac{2}{n}-1}\right) & \text{if } \frac{h^n}{\lambda_S} \le x \le \frac{R_G^n}{\lambda_S} \\ 0 & \text{else} \end{cases}$$
(35)

Proof. When E is randomly distributed in S_2 , the CDF of d_E can be given as

$$F_{d_E}(x) = \frac{1}{V_S} \int_0^{\arccos\left(\frac{h}{x}\right)} \int_{\frac{h}{\cos(\phi)}}^x \int_0^{2\pi} \delta^2 \sin(\phi) \, d\theta d\delta d\phi$$
$$= \frac{2\pi}{V_S} \int_0^{\arccos\left(\frac{h}{x}\right)} \int_{\frac{h}{\cos(\phi)}}^x \delta^2 \sin(\phi) \, d\delta d\phi$$
$$= \frac{2\pi}{3V_S} \int_0^{\arccos\left(\frac{h}{x}\right)} \left(x^3 - h^3 \sec^3(\phi)\right) \sin(\phi) \, d\phi$$
$$= \frac{\pi}{3V_S} \left(2x^3 - 3hx^2 + h^3\right). \tag{36}$$

So, the CDF of d_E^n/λ_S can be obtained as

$$F_{\frac{d_E^n}{\lambda_S}}(x) = \Pr\left\{\frac{d_E^n}{\lambda_S} < x\right\}$$

$$= \Pr\left\{d_E < (\lambda_S x)^{\frac{1}{n}}\right\}$$

$$= \frac{\pi}{3V_S} \left(2\left((\lambda_S x)^{\frac{1}{n}}\right)^3 - 3h\left((\lambda_S x)^{\frac{1}{n}}\right)^2 + h^3\right)$$

$$= \frac{\pi}{3V_S} \left(2\lambda_S^{\frac{3}{n}}x^{\frac{3}{n}} - 3h\lambda_S^{\frac{2}{n}}x^{\frac{2}{n}} + h^3\right).$$
(37)

Thus, the the PDF of d_E^n/λ_S can be derived via performing differential operation on Eq. (37). Then, the proof is completed.

Observing Eq. (4), and using [30, Eq. (3.351.1)], Eqs. (5) and (35), the PDF of γ_E can be calculated as

$$f_{\gamma_E}(x) = \int_0^\infty y f_{|h_{SE}|^2}(yx) f_{\frac{d^n}{\lambda_S}}(y) \, dy$$

$$= E_1 \int_{\frac{h^n}{\lambda_S}}^{\frac{R^n_G}{\lambda_S}} y^{\frac{3}{n}} \exp\left(-\frac{yx}{g_{SE}}\right) dy$$

$$- E_2 \int_{\frac{h^n}{\lambda_S}}^{\frac{R^n_G}{\lambda_S}} y^{\frac{2}{n}} \exp\left(-\frac{yx}{g_{SE}}\right) dy$$

$$= E_1 g_{SE}^{\frac{3}{n}+1} f_1\left(\frac{3}{n}\right) - E_2 g_{SE}^{\frac{2}{n}+1} f_1\left(\frac{2}{n}\right), \qquad (38)$$

$$E_1 = \frac{2\pi\lambda_S^{\frac{3}{n}}}{nV_S g_{SG}}, E_2 = \frac{2\pi h\lambda_S^{\frac{2}{n}}}{nV_S g_{SG}} \text{ and } f_1(a) = \int_{\frac{h^n}{\lambda_S}}^{\frac{R^n_S}{\lambda_S}} y^a \exp\left(-\frac{yx}{g_{SG}}\right) dy.$$

where

Therefore, using Eqs. (33) and (38), and the integral equation of Meijer's G-function presented in [35], $I_{S_2} = \int_{V_{S_2}} \Pr\{\gamma_G \le \gamma_E\} dV_{S_2} \text{ can be further derived as}$

$$I_{S_{2}} = \int_{0}^{\infty} F_{\gamma_{G}}(\Theta x) f_{\gamma_{E}}(x) dx$$

= $C_{G}\Theta^{-\frac{2}{n}} \int_{0}^{\infty} x^{-\frac{2}{n}} G_{2,3}^{1,2} \left[A_{G}\Theta x \Big|_{1+\frac{2}{n},0,\frac{2}{n}}^{1+\frac{2}{n},0,\frac{2}{n}} \right] f_{\gamma_{E}}(x) dx$
- $C_{G}\Theta^{-\frac{2}{n}} \int_{0}^{\infty} x^{-\frac{2}{n}} G_{2,3}^{1,2} \left[A_{G}\Theta x \Big|_{1+\frac{2}{n},0,\frac{2}{n}}^{1+\frac{2}{n},0,\frac{2}{n}} \right] f_{\gamma_{E}}(x) dx$
= $C_{G}\Theta^{-\frac{2}{n}} \left(f_{2}(A_{G}) - f_{2}(B_{G}) \right),$ (39)

where

$$f_{2}(t) = \int_{0}^{\infty} x^{-\frac{2}{n}} G_{2,3}^{1,2} \left[t\Theta x \Big|_{1+\frac{2}{n},0,\frac{2}{n}}^{1+\frac{2}{n},0,\frac{2}{n}} \right] f_{\gamma_{E}}(x) dx$$

$$= E_{1}g_{SG}^{\frac{3}{n}+1} \int_{0}^{\infty} f_{1}\left(\frac{3}{n}\right) x^{-\frac{2}{n}} G_{2,3}^{1,2} \left[t\Theta x \Big|_{1+\frac{2}{n},0,\frac{2}{n}}^{1+\frac{2}{n},0,\frac{2}{n}} \right] dx$$

$$- E_{2}g_{SG}^{\frac{2}{n}+1} \int_{0}^{\infty} f_{1}\left(\frac{2}{n}\right) x^{-\frac{2}{n}} G_{2,3}^{1,2} \left[t\Theta x \Big|_{1+\frac{2}{n},0,\frac{2}{n}}^{1+\frac{2}{n},0,\frac{2}{n}} \right] dx$$

$$= E_{1}g_{SG}^{\frac{3}{n}+1} \left(f_{3}\left(\frac{3}{n},t,C_{E}\right) - f_{3}\left(\frac{3}{n},t,D_{E}\right) \right)$$

$$- E_{2}g_{SG}^{\frac{2}{n}+1} \left(f_{3}\left(\frac{2}{n},t,C_{E}\right) - f_{3}\left(\frac{2}{n},t,D_{E}\right) \right)$$
(40)

and

$$f_{3}(s,t,b) = \int_{0}^{\infty} x^{-s-1-\frac{2}{n}} G_{1,2}^{1,1} \left[bx \left|_{s+1,0}^{1} \right] G_{2,3}^{1,2} \left[t\Theta x \left|_{1+\frac{2}{n},0,\frac{2}{n}}^{1+\frac{2}{n},1} \right] dx \\ = b^{s+\frac{2}{n}} G_{4,4}^{2,3} \left[\frac{t\Theta}{b} \left|_{1+\frac{2}{n},s+\frac{2}{n},0,\frac{2}{n}}^{1+\frac{2}{n},1+s+\frac{2}{n}} \right] .$$

$$(41)$$

Finally, the SOP over the downlink, $P_{out,dn}$, can be obtained by inserting Eqs. (34) and (39) into Eq. (23).

V. NUMERICAL RESULTS

In this section, Monte Carlo simulations are carried out to validate our proposed analytical expressions for the SOP over both downlink and uplink. The main adopted parameters are set as $R_S = 20$ m, h = 10m, $R_G = 15$ m, $R_s = 0.1$ bits/s/Hz, $\lambda_S = 5$ dB, $\lambda_G = 1.25$ dB and $g_{GE} = g_{SE} = 1.1$. Moreover, the coverage distance of the source UAV is set from tens of meters to hundreds of meters to reflect the practical scenarios of UAVs in civil applications. During each case, we run 10^5 trials for the Monte Carlo simulations and also consider 10^5 times of the realizations of the considered systems. Furthermore, all following numerical results are given while the mean value of the power gain over the link between S and $G(g_{GS} \text{ or } g_{SG})$ increasing, to show the system performance that can be achieved in each potential channel situations.

A. Secrecy Outage over The Uplink

In this subsection, we will investigate the secrecy outage performance over the uplink of the considered system shown in Fig. 2.

In Fig. 5, numerical results are presented to address the influence of g_{GE} on the secrecy outage performance of the considered system. We can see that the mean value of the power gain over G - Elink (g_{GE}) shows a negative effect on the secrecy outage, as a large g_{GE} leads to degraded secrecy outage performance. Because a large g_{GE} represents a high channel gain for the eavesdropping link from G to E.

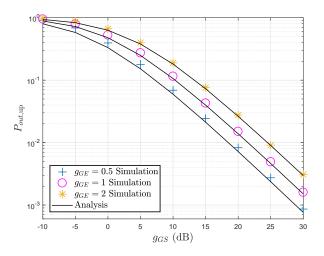


Fig. 5: Secrecy outage vs. g_{GS} for various g_{GE}

The effect of λ_G (the transmit SNR at G) on the secrecy outage performance of the considered system is studied in Fig. 6. λ_G does not exhibit a significant influence on the secrecy outage performance, while a large λ_G incurs improved secrecy outage performance. Moreover, as presented in Fig. 6, the lines for the lower boundary of the SOP with $\lambda_G = 0$ and 5 dB are almost overlapped with each other. Then, we can have that increasing λ_G is not an effective way to improve the secrecy outage performance of the considered system. Because the changing of λ_G will show the same trend and scale on the received SNR at S and E, which can also be proved by Eqs. (3) and (4).

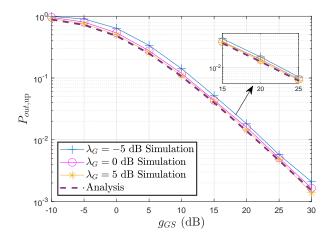


Fig. 6: Secrecy outage vs. g_{GS} for various λ_S

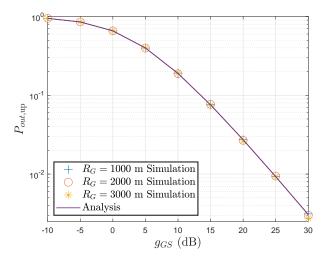


Fig. 7: Secrecy outage vs. g_{GS} for various R_G

Fig. 7 presents the secrecy outage performance of the considered system, while the radius of the coverage space of G, $R_G = 1000$, 2000 and 3000 m⁵. One can easily observe that the $P_{out,up}$ with various R_G is similar. Moreover, we can also find that R_G (the radius of the coverage space of the ground receiver, G) shows a negative effect on the secrecy outage performance, which is more apparent when R_G is small. This comes from the fact that a large R_G leads to a large coverage space of G,

⁵In this work, the effects of the radius of the coverage space of S and G on the secrecy outage performance are considered. Because the radius of the coverage space of a transmitter not only depends on the transmit power at the transmitter but also is determined by the sensitivity of the receiver.

19

and then the probability that the distance d_{GE} gets large increases, which finally results in bad channel quality of the eavesdropping link.

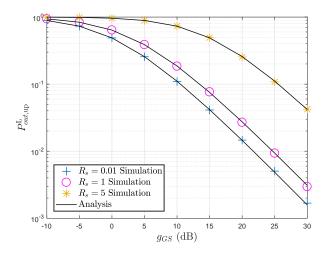


Fig. 8: Secrecy outage vs. g_{GS} for various R_s

In Fig. 8, the secrecy outage performance of the considered system with various outage threshold (R_s) is studied. A large R_s shows a large $P_{out,up}$, which means the secrecy outage performance of the considered system gets worse. It is because that a large R_s represents a large outage threshold.

Furthermore, it can be seen from Figs. 5-8 that increasing g_{GS} can improve the secrecy outage performance of the considered system. Because a large g_{GS} represents a high channel gain for the main link from G to S. Also, simulation and analysis results match very well with each other, which verifies the correctness of our proposed analytical model.

B. Secrecy Outage over The Downlink

In this subsection, the secrecy outage performance over the uplink of the considered system (shown in Fig. 3) will be studied.

Fig. 9 depicts the numerical results of the secrecy outage performance with various the mean value of the power gain over S - E link, g_{SE} , while g_{SG} increasing. One can observe that the secrecy outage performance with a small g_{SE} outperforms that with a large g_{SE} , as a large g_{SE} means better channel gain for the eavesdropping link, which leads to more information being overheard.

In Fig. 10, we investigate how the secrecy outage performance is influenced by λ_S (the transmit SNR at S). The secrecy outage lines for different λ_S (namely, -5, 0, and 5 dB) overlap with each other, which indicates that adjusting λ_S cannot improve the secrecy outage performance of the considered system.

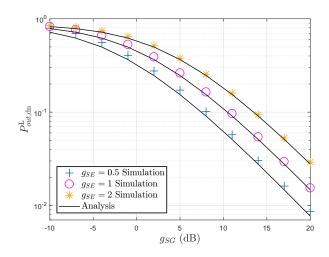


Fig. 9: Secrecy outage vs. g_{SG} for various g_{GE}

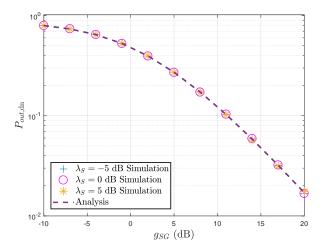


Fig. 10: Secrecy outage vs. g_{SG} for various λ_S

This observation is similar to the one obtained for the uplink from Fig. 6. Also, it can be explained that increasing λ_S will improve the received SNR at both G and E, and then the secrecy outage performance of the considered system cannot be improved anymore.

The impact of R_S (the radius of the coverage space of S) on the secrecy outage performance of the considered system is shown in Fig. 11, while g_{SG} increasing. It is shown that the curves of $P_{out,dn}$ for $R_S = 1000$, 2000 and 3000 m fully overlap with each other, which reveals that R_S has no influence on the secrecy outage performance of the considered system, because adjusting R_s exhibits a same influence on the transmission distances of S - E and S - G links. This finding is similar to the one achieved from

Fig. 7, both of which demonstrate that enlarging the coverage space of the transmitter cannot improve the secrecy outage performance.

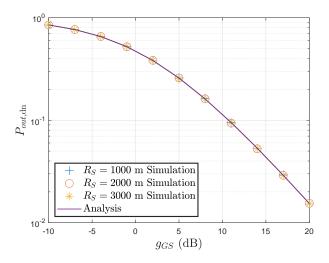


Fig. 11: Secrecy outage vs. g_{SG} for various R_S

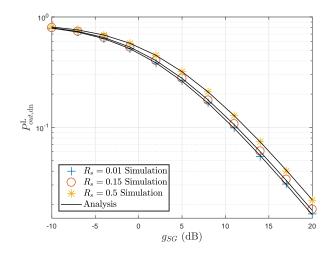


Fig. 12: Secrecy outage vs. g_{SG} for various R_s

Fig. 12 presents the secrecy outage performance of the considered system with various outage threshold (R_s) . The results show that $P_{out,dn}$ with a small R_s outperforms that with a large R_s . Because a large R_s implies that the probability that secrecy capacity of the considered system is less than the threshold will increases. This observation is as same as the one seen from Fig. 8 for the uplink.

In Fig. 13, the SOP lines for various the height of S, h, are depicted while $R_S = 1000$ m. Clearly, the height of S, h, shows a negative effect on SOP, because a large h leads to a low received SNR

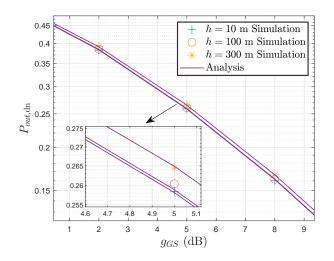


Fig. 13: Secrecy outage vs. g_{SG} for various h

at the ground receiver, G, and further incurs the degraded secrecy outage performance. Though the secrecy performance will degrade while the height of the UAV increases, optimizations can be set up to realize optimal secrecy performance vis choosing suitable heights for the UAV, and some schemes can be designed to safeguard the security of UAV system, e.g., jamming and artificial noise schemes.

Finally, as presented in Figs. 9-13, it is noted that g_{SG} exhibits a similar effect on the secrecy outage performance of the considered system as g_{GS} does in Figs. 5-8. This can also be explained by the idea of the reason given at the end of the last subsection. Moreover, simulation and analysis results show perfect matching with each other, which demonstrates the accuracy of the proposed analysis model.

VI. CONCLUSION

In this paper, we have studied the secrecy outage performance of a UAV system with linear trajectory and derived the closed-form analytical expressions for the lower boundary of the SOP of both downlink and uplink. We consider the randomness of the positions of all UAVs and the ground receiver to make the considered system more practical.

Observing from the numerical results, we can reach some remarks as follows:

1) The radius of the coverage space of S does not exhibit an apparent impact on the secrecy outage performance over the downlink, as well as that of G showing a weak influence on the secrecy outage performance over the uplink.

2) The transmit SNR at S and G provides a very weak impact on the secrecy outage performance over the downlink and the uplink, respectively.

23

3) The height of S exhibits a negative effect on the secrecy outage performance of the considered system.

In this work, we mainly deal with modeling and analyzing the secrecy outage performance of the target system. In future work, we will work on the methods to improve the secrecy outage performance of the target system. e.g., cooperative jamming and artificial noise.

APPENDIX: PROOF OF THEOREM 1

As C is the midpoint of AB, it is easy to obtain AC = l/2. Then, we can have $\cos A = \frac{l}{2b}$. According to Cosine theorem, we can also achieve

$$\cos A = \frac{b^2 + x^2 - y^2}{2bx}.$$
(42)

Solving this quadric equation leads

$$x = \frac{l \pm \sqrt{4y^2 + l^2 - 4b^2}}{2}$$

= g(y). (43)

Since S is uniformly distributed over AB, the PDF of x is given as

$$f_x(x) = \frac{1}{l}, 0 \le x \le l.$$
 (44)

Using transformation of random variable, we can obtain the PDF of y as

$$f_{y}(y) = f_{x}(g(y)) |g'(y)|$$

$$= \begin{cases} \frac{2y}{l\sqrt{4y^{2}+l^{2}-4b^{2}}} & \text{if } \sqrt{b^{2}-\frac{l^{2}}{4}} \le y \le b \\ 0 & \text{else} \end{cases}$$
(45)

Then, the proof is completed.

REFERENCES

- S. Hayat, E. Yanmaz, and R. Muzaffar, "Survey on unmanned aerial vehicle networks for civil applications: A communications viewpoint," *IEEE Commun. Surveys Tuts.*, vol. 18, no. 4, pp. 2624-2661, 4th Quart., 2016.
- [2] M. Erdelj, E. Natalizio, K. R. Chowdhury, and I. F. Akyildiz, "Help from the sky: Leveraging UAVs for disaster management," *IEEE Pervasive Comput.*, vol. 16, no. 1, pp. 24-32, Jan. 2017.
- [3] Y. Zeng, R. Zhang, and T. J. Lim, "Wireless communications with unmanned aerial vehicles: Opportunities and challenges," *IEEE Commun. Mag.*, vol. 54, no. 5, pp. 36-42, May 2016.

- [4] M. Mozaffari, W. Saad, M. Bennis and M. Debbah, "Unmanned aerial vehicle with underlaid device-to-device communications: Performance and tradeoffs," *IEEE Trans. Wireless Commun.*, vol. 15, no. 6, pp. 3949-3963, Jun. 2016.
- [5] Z. Zhou, C. Zhang, C. Xu, F. Xiong, Y. Zhang and T. Umer, "Energy-efficient industrial internet of UAVs for power line inspection in smart grid," *IEEE Trans. Ind. Informat.*, vol. 14, no. 6, pp. 2705-2714, June 2018.
- [6] V. N. Nguyen, R. Jenssen and D. Roverso, "Intelligent monitoring and inspection of power line components powered by UAVs and deep learning," *IEEE Power Energy Technol. Syst. J.*, vol. 6, no. 1, pp. 11-21, Mar. 2019.
- [7] Z. Xiang, W. Yang, G. Pan, Y. Cai, Y. Song and Y. Zou, "Secure transmission in HARQ-assisted non-orthogonal multiple access networks," *IEEE Trans. Inf. Forensics Secur.*, vol. 15, pp. 2171-2182, 2020.
- [8] Y. Cao, N. Zhao, G. Pan, Y. Chen, L. Fan, M. Jin, M.-S. Alouini, "Secrecy analysis for cooperative NOMA networks with multi-antenna full-duplex relay," *IEEE Trans. Commun.*, vol. 67, no. 8, pp. 5574-5587, Aug. 2019.
- [9] Z. Xiang, W. Yang, G. Pan, Y. Cai, Y. Song, "Physical layer security in cognitive radio inspired NOMA network," *IEEE J. Sel. Areas Sig. Process.*, vol. 13, no. 3, pp. 700 - 714, Feb. 2019.
- [10] H. Lei, Z. Dai, K.-H. Park, G. Pan, W. Lei, and M.-S. Alouini, "Secrecy outage analysis of mixed RF-FSO downlink SWIPT systems," *IEEE Trans. Commun.*, vol. 66, no. 12, pp. 6384-6395, Dec. 2018.
- [11] G. Pan, J. Ye, Z. Ding, "Secure hybrid VLC-RF systems with light energy harvesting," *IEEE Trans. Commun.*, vol. 65, no. 10, pp. 4348-4359, Oct. 2017.
- [12] G. Pan, J. Ye, Z. Ding, "On secure VLC systems with spatially random terminals," *IEEE Commun. Lett.*, vol. 21, no. 3, pp. 492-495, Mar. 2017.
- [13] H. Lei, H. Luo, K.-H. Park, Z. Ren, G. Pan, and M.-S. Alouini, "Secrecy outage analysis of mixed RF-FSO systems with channel imperfection," *IEEE Photon. J.*, vol. 10, no. 3, pp. 1-13, June 2018.
- [14] S. W. Kim and S. W. Seo, "Cooperative unmanned autonomous vehicle control for spatially secure group communications," *IEEE J. Sel. Areas Commun.*, vol. 30, no. 5, pp. 870-882, June 2012.
- [15] Y. Chen, W. Feng and G. Zheng, "Optimum placement of UAV as relays," *IEEE Commun. Lett.*, vol. 22, no. 2, pp. 248-251, Feb. 2018.
- [16] X. Sun, W. Yang, Y. Cai, Z. Xiang and X. Tang, "Secure transmissions in millimeter wave SWIPT UAV-based relay networks," *IEEE Wireless Commun. Lett.*, vol. 8, no. 3, pp. 785-788, June 2019.
- [17] Y. Cai, F. Cui, Q. Shi, M. Zhao and G. Y. Li, "Dual-UAV-enabled secure communications: Joint

trajectory design and user scheduling," *IEEE J. Sel. Areas Commun.*, vol. 36, no. 9, pp. 1972-1985, Sept. 2018.

- [18] G. Zhang, Q. Wu, M. Cui and R. Zhang, "Securing UAV communications via joint trajectory and power control," *IEEE Trans. Wireless Commun.*, vol. 18, no. 2, pp. 1376-1389, Feb. 2019.
- [19] C. Liu, J. Lee and T. Q. S. Quek, "Safeguarding UAV communications against full-duplex active eavesdropper," *IEEE Trans. Wireless Commun.*, vol. 18, no. 6, pp. 2919-2931, June 2019.
- [20] H. Lee, S. Eom, J. Park and I. Lee, "UAV-aided secure communications with cooperative jamming," *IEEE Trans. Veh. Technol.*, vol. 67, no. 10, pp. 9385-9392, Oct. 2018.
- [21] J. Ye, C. Zhang, H. Lei, G. Pan, Z. Ding, "Secure UAV-to-UAV systems with spatially random UAVs," *IEEE Wireless Commun. Lett.*, vol. 8, no. 2, pp. 564-567, Apr. 2019.
- [22] H. Lei et al., "Safeguarding UAV IoT communication systems against randomly located eavesdroppers," *IEEE Internet Things J.*, vol. 7, no. 2, pp. 1230-1244, Feb. 2020.
- [23] J. Ye, C. Zhang, G. Pan, Y. Chen and Z. Ding, "Secrecy analysis for spatially random UAV systems," in *Proc. 2018 IEEE Globecom Workshops (GC Wkshps)*, Abu Dhabi, United Arab Emirates, 2018, pp. 1-6.
- [24] J. Tang, G. Chen and J. P. Coon, "Secrecy performance analysis of wireless communications in the presence of UAV jammer and randomly located UAV eavesdroppers," *IEEE Trans. Inf. Forensics Security*, vol. 14, no. 11, pp. 3026-3041, Nov. 2019.
- [25] K. Yang, N. Yang, N. Ye, M. Jia, Z. Gao, and R. Fan, "Non-orthogonal multiple access: Achieving sustainable future radio access," *IEEE Commun. Mag.*, vol. 57, no. 2, pp. 116-121, Feb. 2019.
- [26] J. An, K. Yang, J. Wu, N. Ye, S. Guo, and Z. Liao, "Achieving sustainable ultra-dense heterogeneous networks for 5G," *IEEE Commun. Mag.*, vol. 55, no. 12, pp. 84-90, Dec. 2017.
- [27] G. Pan, H. Lei, Z. Ding and Q. Ni, "On 3-D hybrid VLC-RF systems with light energy harvesting and OMA scheme over RF links," in *Proc. GLOBECOM 2017*, Singapore, 2017, pp. 1-6.
- [28] G. Pan, H. Lei, Z. Ding and Q. Ni, "3-D hybrid VLC-RF indoor IoT systems with light energy harvesting," *IEEE Trans. Green Commun. Netw.*, vol. 3, no. 3, pp. 853-865, Sept. 2019.
- [29] T. S. Rappaport, Wireless Communications: Principles and Practices, Second Edition, Upper Saddle River, New Jersey, USA: Prentice Hall, 2002.
- [30] I.S. Gradshteyn and I.M. Ryzhik, *Table of Integrals, Series and Products*, 7 Ed. San Diego: Academic Press, 2007.
- [31] H. Lei, H. Luo, K.-H. Park, G. Pan, Z. Ren, and M.-S. Alouini, "On secrecy performance of mixed RF-FSO systems with channel imperfection," *IEEE Photon. J.*, vol. 10, no. 3, pp. 1-14, Jun. 2018.
- [32] H. Lei, H. Luo, K.-H. Park, I. S. Ansari, W. Lei, G. Pan, and M.-S. Alouini, "On secure

mixed RF-FSO systems with TAS and imperfect CSI," to appear in *IEEE Trans. Commun.*, DOI: 10.1109/TCOMM.2020.2985028.

- [33] H. Lei, C. Gao, I. S. Ansari, Y. Guo, G. Pan, and K. Qaraqe, "On physical layer security over SIMO generalized-K fading channels," *IEEE Trans. Veh. Technol.*, vol. 65, no. 9, pp. 7780-7785, Sept. 2016.
- [34] I. S. Ansari, S. Al-Ahmadi, F. Yilmaz, M. S. Alouini, and H. Yanikomeroglu, "A new formula for the BER of binary modulations with dual-branch selection over generalized-K composite fading channels, *IEEE Trans. Commun.*, vol. 59, no. 10, pp. 2654C2658, Oct. 2011.
- [35] http://functions.wolfram.com/HypergeometricFunctions/MeijerG/21/ShowAll.html