APPLYING DEEP REINFORCEMENT LEARNING TO ACTIVE FLOW CONTROL IN TURBULENT CONDITIONS

Feng Ren Research Center for Fluid Structure Interactions Department of Mechanical Engineering The Hong Kong Polytechnic University Jean Rabault Department of Mathematics University of Oslo Contributed equally to this work

Hui Tang Research Center for Fluid Structure Interactions Department of Mechanical Engineering The Hong Kong Polytechnic University h.tang@polyu.edu.hk

July 21, 2020

ABSTRACT

Machine learning has recently become a promising technique in fluid mechanics, especially for active flow control (AFC) applications. A recent work [J. Fluid Mech. (2019), vol. 865, pp. 281-302] has demonstrated the feasibility and effectiveness of deep reinforcement learning (DRL) in performing AFC over a circular cylinder at Re = 100, i.e., in the laminar flow regime. As a follow-up study, we investigate the same AFC problem at an intermediate Reynolds number, i.e., Re = 1000, where the turbulence in the flow poses great challenges to the control. The results show that the DRL agent can still find effective control strategies, but requires much more episodes in the learning. A remarkable drag reduction of around 30% is achieved, which is accompanied by elongation of the recirculation bubble and reduction of turbulent fluctuations in the cylinder wake. To our best knowledge, this study is the first successful application of DRL to AFC in weak turbulent conditions. It therefore sets a new milestone in progressing towards AFC in strong turbulent flows.

1 Introduction

Active flow control (AFC) is a longstanding topic in fluid mechanics. Using actuators it alters flow behavior to improve aerodynamic/hydrodynamic performance, such as lift augmentation, drag reduction, flow-induced-vibration suppression, and mixing or thermal convection enhancement. AFC can be either open-loop or closed-loop, depending on whether measured flow information is used to adjust the control. Compared with open-loop controls, well designed closed-loop controls can be adaptive and effective in a wider range of flow conditions. However, when flow is turbulent involving strong nonlinearity and multiple spatial and temporal scales, it is quite challenging to design suitable closed-loop control laws in an explicit form.

In the past few years, AFC started to benefit from advances in the field of machine learning (ML). Genetic Programming (GP) was probably the first ML technique applied in AFC. For example, Gautier *et al.* (2015) applied GP to search explicit control laws for reducing the recirculation zone behind a backwards-facing step. Fan *et al.* (2018) applied the linear GP to enhance jet mixing and discovered novel wake patterns. Ren *et al.* (2019) adopted GP-identified control laws to successfully suppress vortex-induced vibrations in a numerical simulation environment.

Recently, a novel ML technique, deep reinforcement learning (DRL), has been attracting increasing attentions in the fluid mechanics community (Brunton *et al.*, 2020; Rabault *et al.*, 2020; Ren *et al.*, 2020), following its many successes in robotics control (Mnih *et al.*, 2015) and sophisticated game playing such as Go (Silver *et al.*, 2016). Applications were mainly focused on agile maneuvering and biomimetism. For example, Reddy *et al.* (2016) used DRL to train a

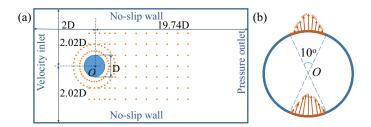


Figure 1: Schematics of the computational domain, boundary conditions and layout of velocity sensor array (a) and the cylinder with a pair of anti-phase jets (b). A sinusoidal velocity profile is applied to the jets.

glider to fly autonomously by exploiting thermal currents in sunny weathers. Verma *et al.* (2018) studied the locomotion of fish schoolings, and using DRL trained rear fishes to harness energy from the wake of leading fishes. In these studies, owing to the limitations of early DRL algorithms, discretized control was used, where the control space was limited to a few discrete values rather than spanning a continuous range. With continuous efforts from ML community, however, novel DRL algorithms have been developed to overcome such limitations and, in particular, the so-called "policy-based methods" are now well suited to continuous-control problems.

By applying a policy-based method, i.e., the proximal policy optimization (PPO) method that is now regarded as one of the state-of-the-art methods for continuous control (Schulman *et al.*, 2017; Heess *et al.*, 2017), Rabault *et al.* (2019) achieved a drag reduction of approximately 8% for a circular cylinder immersed in a laminar channel flow at a diameter-based Reynolds number Re = 100, using a pair of anti-phase jets that are issued transversely from the top and bottom of the cylinder. To speed up the simulation-based training, Rabault & Kuhnle (2019) also proposed a multi-environment approach, which opens the way to performing DRL-trained controls at higher Reynolds numbers. Following this work, Tang *et al.* (2020) were able to design a robust DRL controller, which can effectively control the flow around the cylinder in the range of Reynolds numbers from 60 to 400.

In this study we aim to further push the boundary by conducting more challenging DRL-trained AFC in turbulent conditions. Specifically, we will investigate the same AFC problem as in Rabault *et al.* (2019) and Tang *et al.* (2020), but at a higher Reynolds number, i.e., Re = 1000, where the cylinder wake becomes turbulent and difficult to control. Our results show that the DRL-trained AFC not only continues to perform well in this weak turbulent condition, but also achieves a remarkable drag reduction of around 30%.

2 Methodology

2.1 Flow configuration

In the present work, we adopt the flow system similar to that in Rabault *et al.* (2019), except for the Reynolds number being increased from 100 to 1000 to consider possible turbulence. As sketched in figure 1(a), a circular cylinder of diameter D is located in the centerline of a narrow channel, 2D downstream of the inlet boundary and about 20Dupstream of the outlet boundary. The incoming flow from the inlet boundary has a parabolic velocity profile. The Reynolds number is then defined based on the mean incoming velocity U and the cylinder diameter D as $Re = UD/\nu$, where ν is kinematic viscosity of the fluid. In the following, all results will be presented in non-dimensional form, nondimensionalized with combinations of U, D, and a reference time T = D/U.

An array of velocity sensors is employed to perceive the flow environment. As illustrated by orange dots around and behind the cylinder in figure 1(a), in total 151 sensors are used, each providing two time dependent signals, i.e., the streamwise and transverse velocity components.

As actuators for the flow control, a pair of jets being issued transversely are implemented at the top and bottom of the cylinder, each covering an arc of 10° , as depicted in figure 1(b). This jet pair operates in anti-phase, realizing a zero net mass flux at anytime. A sinusoidal profile is applied to the jet velocities, so that the no-slip boundary condition is satisfied at the slot edges. The jet centerline velocity is confined in the range of [-1.62, 1.62], consistent with the range set in Rabault *et al.* (2019).

The goal of the DRL agent is to reduce drag and meanwhile to mitigate lift fluctuation. To achieve it, we adopt a similar reward function defined in Rabault & Kuhnle (2019):

$$r = -\langle C_D \rangle_S - w \langle |C_L| \rangle_S \tag{1}$$

Table 1. Validation and convergence study									
Re	Configuration	Method	$D/\delta x$	$T/\delta t$	\overline{C}_D	$C_{D,max}$	$\overline{ C_L }$	$C_{L,max}$	St
100	Ι	DNS	94	2000	3.204	3.244	0.646	1.021	0.3021
	II	DNS	47	1000	3.200	3.240	0.639	0.999	0.3021
	III	DNS	23.5	500	3.196	3.236	0.608	0.948	0.3030
	Schäfer et al.	DNS				3.22~3.24		$0.99 {\sim} 1.01$	0.295~0.305
	Tang et al.	DNS				3.230		1.032	0.3020
1000	IV	DNS	282	6000	3.476		2.515		
	V	DNS	141	3000	3.438		2.463		
	VI	LES	70.5	1500	3.293		2.339		
NY	1.54	1.1.1	1.1			1: 1010	4		

Table 1: Validation and convergence study

Note: δx and δt are the lattice unit length and time step, respectively, used in our LBM code.

where C_D and C_L are the drag and lift coefficients, respectively. $\langle \cdot \rangle_S$ indicates an average over a typical actuation period. w is a weighting factor that weights the contributions of drag and lift fluctuation in the reward. In this study it is set as 1, different from that used in Rabault *et al.* (2019) due to a significant increase in $\overline{|C_L|}/C_D$ from the Re = 100case to the Re = 1000 case.

2.2 Flow solver

In prior studies by Rabault *et al.* (2019) and Tang *et al.* (2020), the flow solver used failed at Reynolds numbers roughly larger than 500. To overcome this, here we adopt a well established lattice-Boltzmann-method (LBM) code for flow simulation. In this code, we use a uniform Cartesian mesh in the entire computational domain. The boundary conditions (BCs) are similar to those in Rabault *et al.* (2019): a constant parabolic velocity profile is applied at the inlet and a zero pressure condition is applied at the outlet. Both BCs are implemented using the non-equilibrium extrapolation scheme (Guo *et al.*, 2002). The half-way bounce-back scheme (He *et al.*, 1997) is used to satisfy no-penetration and no-slip BC at the top and bottom walls. As for the cylinder with jets, we apply the double linear interpolation method for curved boundary treatment (Yu *et al.*, 2003), and the corrected momentum exchange method for hydrodynamic force calculation (Chen *et al.*, 2013).

In ML-based AFC, it is vital to reduce the time taken by the flow solver to perform each training simulation, as many such simulations are required to find an effective control strategy. Thus, instead of conducting accurate but time-consuming direct numerical simulations (DNS) for the training, we resort to large eddy simulations (LES) when simulating flows at Re = 1000. In LES, fluid viscosity involves both molecular viscosity and eddy viscosity, the latter modeling subgrid-scale dissipation and being derived from a local velocity derivative tensor. In this study the Vreman model (Vreman, 2004) is implemented to realize LES, where velocity derivatives are calculated using a second-order finite difference scheme. This model has been successfully implemented in our previous works (Ren *et al.*, 2018*a*,*b*).

To validate the current flow solver, we conduct simulations using different configurations and make comparisons with prior benchmark results, as summarized in table 1. For the three configurations at Re = 100, the intermediate mesh (Configuration II) generates \overline{C}_D and $|\overline{C}_L|$ values fairly close to those obtained with the finest mesh (Configuration I). The maximum C_D and C_L values as well as the vortex shedding Strouhal number St match the benchmark results in Schäfer *et al.* (1996) and approximate those in Tang *et al.* (2020). For the three configurations at Re = 1000, although LES with the coarsest mesh (Configuration IV) gives results with errors of 5% in \overline{C}_D and 7% in $|\overline{C}_L|$ compared with the highly resolved DNS (Configuration IV), it has good numerical stability and, more importantly, takes only 2% of the latter's computational time, showing a very good balance between accuracy and efficiency. Based on these results, the settings in Configurations II and VI are adopted for the DRL training at Re = 100 and 1000, respectively. At Re = 1000, each trial simulation running for a duration of 32T only takes about 5 minutes, using our in-house flow solver accelerated with a NVIDIA K40c GPU. These efficient simulations to a great extent make the present DRL-based AFC feasible. On the other hand, once the training is done and effective control strategies are identified, the settings in the highly resolved DNS configuration, i.e., Configuration V, are used to evaluate the well trained PPO agents, for which the computational cost is not a big concern.

Figure 2 presents snapshots of typical velocity fields obtained at Re = 100 and 1000. One can observe that, compared with the laminar case at Re = 100, the simulation at Re = 1000 has revealed some chaotic characteristics: vortices shed from the cylinder lose the spatial-temporal symmetry and strongly interact with the channel walls. These can also be clearly seen from the first part of the video in the supplementary material.

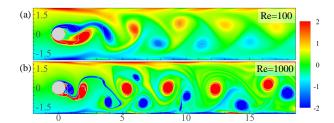


Figure 2: Snapshots of the flow fields obtained at Re = 100 (a) and Re = 1000 (b). The vorticity contours are normalized by U/D and scaled in a [-2, 2] range. Vortices are identified using the λ_{ci} criterion (Zhou *et al.*, 1999) and enclosed with grey lines. The chaotic features in the flow at Re = 1000 is clearly visible.



Figure 3: Schematic of the DRL loop

2.3 Deep reinforcement learning

The PPO DRL setup for performing AFC is similar to that in Rabault *et al.* (2019). The closed-loop interaction between the cylinder, i.e., the DRL agent, and the fluid environment is depicted in figure 3. The sensor array collects the velocity information at selected locations, i.e., the state, from the simulation. The cylinder uses the jet-pair actuation, i.e., the action, to alter the fluid environment. The performance of the AFC is then evaluated using the reward r (defined in Eq. 1). In the present study, the DRL algorithm is implemented with an in-house code using Python. More implementation details can be found in Appendix A.

3 Results and discussions

To build confidence on our in-house flow solver and DRL algorithm, we start with benchmarking our DRL-trained AFC at Re = 100 against those reported in Rabault *et al.* (2019). Both the identified strategies and the control performance are in good agreement, as detailed in Appendix B. This constitutes an additional validation for the present methods. For the sake of brevity, in the following we only focus on discussing the DRL training at Re = 1000. To deal with high-frequency turbulence at this Re, in the learning process we run each episode for 32T and adjust the jet actuation 5 times per T, both significantly longer than those adopted at Re = 100.

We adopt two different learning strategies for more challenging controls at Re = 1000: the first one is to start the learning from a randomly initialized policy, whereas the second one is the so-called "transfer learning", i.e., to start the learning from the well-trained policy at Re = 100. Learning curves are presented in figure 4, where three independent trainings are performed for each learning strategy. Very similar learning trends are observed for the trainings under the same strategy, demonstrating the robustness of these two learning strategies. By adopting different strategies, however, an obvious difference in the learning curves is observed: the learnings using transfer learning start with much higher initial \overline{C}_D values than those started from randomly initialized policies. This indicates that the policies learnt at Re = 100 do not work well at Re = 1000, due to the big difference in the flow dynamics. Nevertheless, all the learning curves eventually approach to similar low \overline{C}_D values, mutually verifying the effectiveness of learnings using both strategies. Note that, compared to the learnings at Re = 100, all these learnings take much more episodes to converge, revealing the difficulty in controlling chaotic flow systems.

Once the trainings are done, the converged policies from each training are evaluated in the deterministic mode using the highly resolved DNS configuration (i.e., Configuration V in table 1). As shown in figure 5(a), the evident reductions in \overline{C}_D (ranging from 27.4% to 34.2%, with a mean value 30.7%) predicted by DNS simulations confirm that the policies trained using less accurate LES simulations are valid. The slight variation is within expectation, which arises from the eminently random exploration mechanism present in the PPO algorithm and the strong nonlinearity and chaoticity of the turbulent flow considered here. Meanwhile, the fluctuation in C_D is also greatly mitigated by the control. As

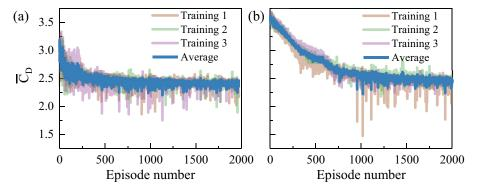


Figure 4: Learning curves of DRL-trained AFC at Re = 1000: starting from scratch (a) and starting from the strategy learnt at Re = 100 (b).

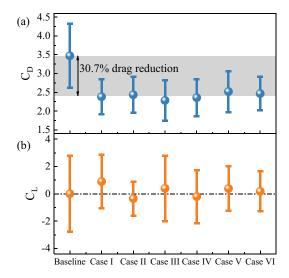


Figure 5: Comparison of mean drag coefficient (a) and mean lift coefficient (b) among the baseline (i.e., uncontrolled) and six controlled cases that are evaluated using well trained policies and in deterministic mode. The error bars denote the standard deviations of the data.

revealed in figure 5(b), lift fluctuations are also reduced by the control. The maximum reduction of 55.2% occurs in Case II. However, the control generally leads to asymmetric lift fluctuations, resulting in non-zero \overline{C}_L .

Two cases with the smallest lift fluctuations, i.e., Cases II and VI, are chosen to reveal more details about control effects of these learnt policies. The temporal variations of C_D , C_L , and jet velocity u_{jet} presented in figure 6 clearly show the irregular feature of the control in turbulence conditions, contrarily to those at Re = 100 as shown in figure 12 in Appendix B.

Contours of the first- and second-order turbulence quantities are presented in figure 7. Comparison among the meanstreamwise-velocity contours in figure 7(a-c) reveals that the control significantly elongates the recirculation bubble in the wake, by 211% in Case II and 195% in Case VI, which is accompanied by significant reduction of hydrodynamic drag as revealed earlier. The control also significantly reduces the Reynolds stresses, i.e., $\overline{u'u'}$, $\overline{v'v'}$ and $\overline{u'v'}$, in the wake region, indicating that the wake flow becomes less fluctuating. The turbulent-kinetic-energy (TKE) spectra at two selected locations in the wake, one in the recirculation bubble at 0.75D downstream of the cylinder center and the other outside the bubble at 3D, are presented in figure 8. It is seen that the peak at $St \approx 0.7$ in the baseline (i.e., uncontrolled) case disappears in the controlled cases, reflecting the fact that the natural vortex formation and shedding process is significantly altered by the jet actuation. In addition, with the control, obvious decrease in the spectra at higher frequencies is observed. This is consistent with the significant reduction of the Reynolds stresses revealed in figure 7.

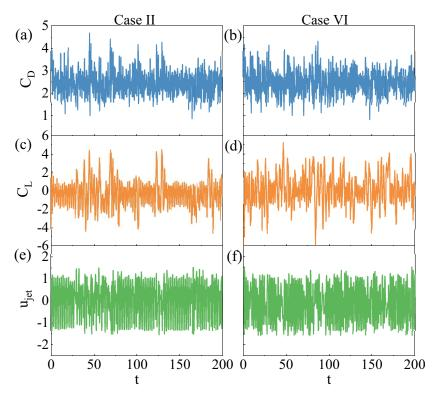


Figure 6: Temporal variations of drag coefficient (a-b), lift coefficient (c-d), and jet velocity (e-f) for two representative cases evaluated using well trained policies and in deterministic mode: Case DRL II (left column) and Case DRL VI (right column)

From the results shown in figures 6 to 8, it is seen that the flow characteristics in Cases II and VI are very similar, indicating that different learning strategies eventually give similar control policies. This similarity can also be clearly seen from the video in the supplementary material.

To further evaluate the effectiveness of the learnt control policies, we conduct a comparative study similar to that in Bergmann *et al.* (2005), which was also adopted in, among others, Rabault *et al.* (2019) and Tang *et al.* (2020). Bergmann *et al.* (2005) suggests that the drag experienced by the cylinder consists of two main components, one arising from a "symmetric base flow" around the cylinder, and the other arising due to the vortex shedding from the cylinder. We estimate the symmetric-base-flow drag by performing a simulation of flow around a half cylinder at Re = 1000with a symmetrical boundary condition employed at the centerline of the channel. The resulting flow is shown in figure 9. In this case, the mean drag coefficient on the half cylinder is read as $\overline{C}_D = 0.927$. Therefore, according to Bergmann *et al.* (2005), it is deduced that for the whole cylinder $\overline{C}_D = 1.854$ if the vortex shedding is fully suppressed. This is a 47% reduction from the uncontrolled \overline{C}_D listed in table 1. Compare to this idealized value, the maximum reduction of 34% (Case III in figure 5) obtained using the present DRL-trained AFC is still quite remarkable. We anticipate that further improvements can be made by using finer grained actuation, for example, through multiple jet pairs deployed on the cylinder.

4 Summary and conclusion

In the present work, we performed the first PPO DRL trained AFC in weak turbulent conditions, with the aim to reduce the drag and mitigate lift fluctuations experienced by a circular cylinder at Re = 1000. The findings are summarized as follows:

• At intermediate Reynolds numbers where the flow shows turbulent features, DRL can still find effective control strategies. Due to the much stronger nonlinear flow features involved, however, the learning takes much more episodes to converge than the learning in the laminar flow regime.

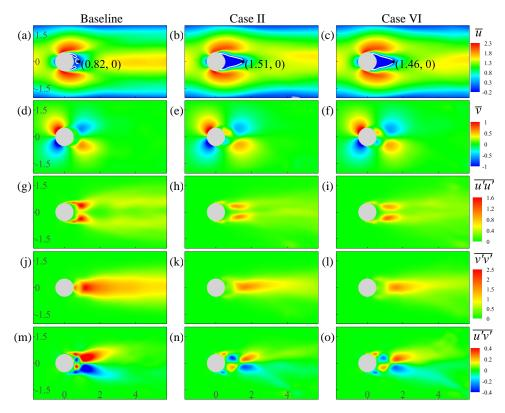


Figure 7: Contours of mean and turbulence quantities of the flow without (left column) and with (middle column, Case II; right column, Case VI) control: mean streamwise velocity \overline{u} (a-c), mean transverse velocity \overline{v} (d-f), streamwise Reynolds stress $\overline{u'u'}$ (g-i), transverse Reynolds stress $\overline{v'v'}$ (j-l), Reynolds shear stress $\overline{u'v'}$ (m-o). The white lines in (a-c) are iso-lines of zero streamwise velocity, enclosing the recirculation bubble. The data are obtained through processing 10000 snapshots of the flow filed collected from t = 100 to 200, where the control starts at t = 0 from a statistically stationary state.

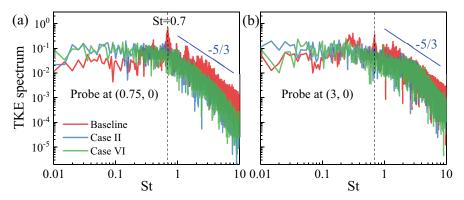


Figure 8: TKE spectra at two locations in the centerline of the channel, i.e., 0.75D (a) and 3D (b) downstream of the cylinder center. The frequency is represented by the Strouhal number St = fD/U.

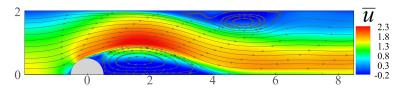


Figure 9: Time-averaged flow field of the half flow domain. The arrowed lines are streamlines, and the background is colored by mean streamwise velocity.

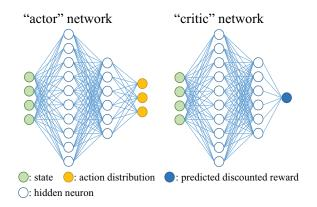


Figure 10: General actor-critic setup used in the PPO algorithm.

- Both randomly-initialized and transfer-learning strategies perform well to reach a similar drag reduction level, i.e., around 30%. The latter strategy does not show obvious advantages over the former strategy as expected, mainly due to the large difference in flow dynamics caused by turbulence.
- Through analysing the AFC results, two flow features associated with the drag reduction are identified: First, the recirculation bubble is greatly elongated, similar to what has been observed in the laminar regime. Second, turbulence levels in the wake, especially in the near wake, are significantly reduced by the control.

This work further qualifies DRL as a useful machine-learning tool for solving AFC problems, and sets a new milestone by illustrating the effectiveness of DRL in a case much more complex than previous studies. We anticipate that more relevant studies will be conducted in much stronger turbulent conditions to further progress towards real-world applications.

5 Acknowledgments

Feng Ren and Hui Tang gratefully acknowledge financial support from the Research Grants Council of Hong Kong under the General Research Fund (Project No. 15249316 & 15214418), and the Departmental General Research Fund (Project No. G-YBXQ). They would also like to acknowledge the University Research Facility in Big Data Analytics (UBDA) of The Hong Kong Polytechnic University for providing high-performance computing resources. Jean Rabault acknowledges funding obtained through the Petromaks II project (Grand No. 280625).

6 Appendix A: Deep reinforcement learning

Here we present a brief description about the proximal policy optimization (PPO) algorithm. For more details, readers are referred to any of the many discussions on this topic, such as Heess *et al.* (2017), Schulman *et al.* (2017), and Rabault *et al.* (2019, 2020).

In each episode, the PPO agent applies the control policy N times and collects a sequence of state-action-reward combinations, i.e.,

$$\tau = (s_1, a_1, r_1), (s_2, a_2, r_2), (s_t, a_t, r_t), \dots, (s_N, a_N, r_N).$$
(2)

To optimize against a long-term objective, the learning process is driven by a discounted reward:

$$R_t = \sum_{t'>t} \gamma^{t'-t} r_{t'},\tag{3}$$

where $0 < \gamma < 1$ is a discount factor usually close to 1, such that later rewards contribute more to the discounted reward.

The policy, π_{Θ} , is modeled by an ANN having a set of weights Θ . As shown in figure 10, the PPO algorithms uses two sets of ANNs: an "actor" network whose input is the state and output the action, and a "critic" network whose input is the state and output a prediction of the discounted reward.

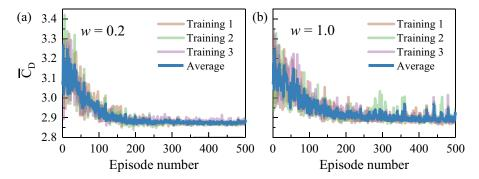


Figure 11: Learning process at Re = 100: (a) using weighting factor w = 0.2, (b) results using w = 1.0.

In order to perform training, an appropriate loss function must be defined for each ANN. When training the critic network, an intermediate variable, i.e., the "advantage", is used to evaluate the difference between the predicted and actual discounted rewards

$$\hat{A}_t = R_t - V_{\Theta}(s_t). \tag{4}$$

Then, the objective of the critic network is to minimize a loss function measuring the discrepancy between the predicted and actual discounted reward, i.e.,

$$J_{critic} = \hat{E}_t(-\hat{A}_t^2),\tag{5}$$

where \hat{E}_t denotes the empirical expectation over time.

As learning progresses, the PPO agent always attempts to increase its cumulative reward. To achieve this, the actor network is used to generate actions so that the agent can interact with the environment. In return, this network is also trained using the reward information. In the present PPO implementation, we follow the work in Schulman *et al.* (2017), where a clipped surrogate objective function is used, i.e.,

$$J_{actor} = \hat{E}_t[\min(q_t(\Theta)\hat{A}_t, \operatorname{clip}(q_t(\Theta), 1 - \epsilon, 1 + \epsilon)\hat{A}_t)], \tag{6}$$

where $q_t(\Theta) = \pi_{\Theta}(a_t|s_t)/\pi_{old}(a_t|s_t)$ is the ratio of the probability of current policy π_{Θ} in adopting action a_t according to state s_t to the probability of previous policy π_{old} . The clipped term inside the above equation means that $q_t(\Theta)$ is constrained to an interval $[1 - \epsilon, 1 + \epsilon]$, where ϵ is a hyper-parameter set as 0.2 as recommended by Schulman *et al.* (2017). Therefore, excessively large policy updates, which would make the training process unstable, are avoided.

When updating the policy, we use the Adam (short for "adaptive moment estimation") optimizer, which performs better in fast convergence than conventional stochastic gradient descent optimizers (Kingma & Ba, 2014). To deal with continuous control, the actor network does not directly generate actions. Instead, it generates a combination of parameters for a certain probability distribution for actions. In this study, we choose the beta distribution, from which the actions are sampled in a predefined range (Chou *et al.*, 2017).

Once the learning converges and the performance reaches a satisfactory level, deterministic runs can be performed to reveal more details. In these runs, the agent no longer conducts learning from the sampled data. Instead, it directly generates deterministic actions, which come with the highest probability in the distribution, i.e., no random process is involved.

7 Appendix B: DRL control of laminar flow

Since in the present work different flow solver and DRL implementation are employed, we cross-validate our methods by performing the same AFC problem at Re = 100 as in Rabault *et al.* (2019). We adopt the same settings for the learning. The learning curves, performed using two different weighting factors for lift, i.e., w = 0.2 and 1.0, are presented in figure 11, all showing good learning trends and converge within about 200 episodes. During the learning progress, each episode, i.e., a complete run of the simulation starting from a uncontrolled, fully-developed flow, runs for 24T, corresponding to about 7.3 vortex shedding periods in the uncontrolled case. During each episode the action is adjusted 60 times according to the latest policy. To mitigate possible instability in the simulation, each adjustment of action is gradually realized using a smooth function. The control policy learnt by the PPO agent is updated every 20 episodes.

Once the training is done, deterministic controls are performed using the learnt policies. Results from three representative cases (i.e., DRL I, II and III) are presented in figure 12. The achieved drag reduction rates are 7.6%, 7.5% and 7.1%,

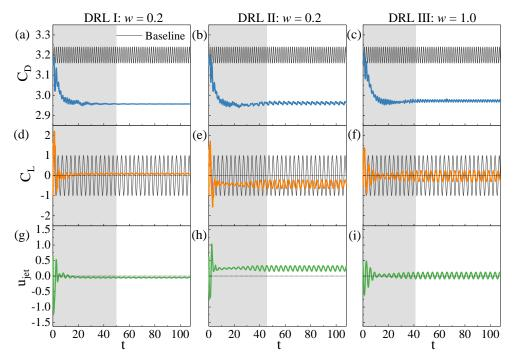


Figure 12: Three typical control strategies observed in the deterministic run at Re = 100. Results shown in the left and middle columns use lift weighting factor w = 0.2, and results shown in the right column correspond to w = 1.0. The black lines represent data from the baseline (uncontrolled) case. In each subfigure, the grey background indicates the transient process, whereas the white background indicates the steady-state process.

respectively, close to 8% as reported in Rabault *et al.* (2019). Note that, different weighting factors for lift give different results. As w = 0.2 is relatively small (i.e., DRL I and II), the agent pursues larger drag reduction rates. However, as revealed in figure 12(g-h), the jet forcing is significantly biased, i.e., one side of the jet pair always blows and the other side always sucks. As a result, the cylinder will experience non-zero mean lift force, as evidenced in figure 12(d-e), which is unexpected and could cause serious problems to the structure. On the other hand, as w = 1.0 is relatively large (i.e., DRL III), the agent weights the lift fluctuation more. Although a smaller drag reduction rate is obtained, the undesirable asymmetric lift fluctuation is significantly mitigated, as evidenced in figure 12(f). Moreover, the significant reduction in the fluctuation amplitude, compared to that in the baseline case, also suggests that the vortex formation and shedding is well suppressed by the control.

References

- BERGMANN, MICHEL, CORDIER, LAURENT & BRANCHER, JEAN-PIERRE 2005 Optimal rotary control of the cylinder wake using proper orthogonal decomposition reduced-order model. *Physics of fluids* **17** (9), 097101.
- BRUNTON, STEVEN L, NOACK, BERND R & KOUMOUTSAKOS, PETROS 2020 Machine learning for fluid mechanics. *Annual Review of Fluid Mechanics* **52**, 477–508.
- CHEN, YU, CAI, QINGDONG, XIA, ZHENHUA, WANG, MORAN & CHEN, SHIYI 2013 Momentum-exchange method in lattice boltzmann simulations of particle-fluid interactions. *Physical Review E* **88** (1), 013303.
- CHOU, PO-WEI, MATURANA, DANIEL & SCHERER, SEBASTIAN 2017 Improving stochastic policy gradients in continuous control with deep reinforcement learning using the beta distribution. In *Proceedings of the 34th International Conference on Machine Learning-Volume 70*, pp. 834–843. JMLR. org.
- FAN, DEWEI, ZHOU, YU & NOACK, BERND R 2018 Artificial intelligence control of a turbulent jet. Artificial intelligence 10, 13.
- GAUTIER, NICOLAS, AIDER, J-L, DURIEZ, THOMAS, NOACK, BR, SEGOND, MARC & ABEL, MARKUS 2015 Closed-loop separation control using machine learning. *Journal of Fluid Mechanics* **770**, 442–457.

- GUO, ZHAO-LI, ZHENG, CHU-GUANG & SHI, BAO-CHANG 2002 Non-equilibrium extrapolation method for velocity and pressure boundary conditions in the lattice boltzmann method. *Chinese Physics* **11** (4), 366.
- HE, XIAOYI, ZOU, QISU, LUO, LI-SHI & DEMBO, MICAH 1997 Analytic solutions of simple flows and analysis of nonslip boundary conditions for the lattice boltzmann bgk model. *Journal of Statistical Physics* 87 (1-2), 115–136.
- HEESS, NICOLAS, TB, DHRUVA, SRIRAM, SRINIVASAN, LEMMON, JAY, MEREL, JOSH, WAYNE, GREG, TASSA, YUVAL, EREZ, TOM, WANG, ZIYU, ESLAMI, SM & OTHERS 2017 Emergence of locomotion behaviours in rich environments. *arXiv preprint arXiv:1707.02286*.
- KINGMA, DIEDERIK P & BA, JIMMY 2014 Adam: A method for stochastic optimization. arXiv preprint arXiv:1412.6980.
- MNIH, VOLODYMYR, KAVUKCUOGLU, KORAY, SILVER, DAVID, RUSU, ANDREI A, VENESS, JOEL, BELLEMARE, MARC G, GRAVES, ALEX, RIEDMILLER, MARTIN, FIDJELAND, ANDREAS K, OSTROVSKI, GEORG & OTHERS 2015 Human-level control through deep reinforcement learning. *Nature* **518** (7540), 529–533.
- RABAULT, JEAN, KUCHTA, MIROSLAV, JENSEN, ATLE, RÉGLADE, ULYSSE & CERARDI, NICOLAS 2019 Artificial neural networks trained through deep reinforcement learning discover control strategies for active flow control. *Journal of Fluid Mechanics* **865**, 281–302.
- RABAULT, JEAN & KUHNLE, ALEXANDER 2019 Accelerating deep reinforcement learning strategies of flow control through a multi-environment approach. *Physics of Fluids* **31** (9), 094105.
- RABAULT, JEAN, REN, FENG, ZHANG, WEI, TANG, HUI & XU, HUI 2020 Deep reinforcement learning in fluid mechanics: A promising method for both active flow control and shape optimization. *Journal of Hydrodynamics* 32 (2), 234–246.
- REDDY, GAUTAM, CELANI, ANTONIO, SEJNOWSKI, TERRENCE J & VERGASSOLA, MASSIMO 2016 Learning to soar in turbulent environments. *Proceedings of the National Academy of Sciences* **113** (33), E4877–E4884.
- REN, FENG, HU, HAI-BAO & TANG, HUI 2020 Active flow control using machine learning: A brief review. *Journal of Hydrodynamics* **32** (2), 247–253.
- REN, FENG, SONG, BAOWEI & HU, HAIBAO 2018a Lattice boltzmann simulations of turbulent channel flow and heat transport by incorporating the vreman model. *Applied Thermal Engineering* **129**, 463–471.
- REN, FENG, SONG, BAOWEI, ZHANG, YA & HU, HAIBAO 2018b A gpu-accelerated solver for turbulent flow and scalar transport based on the lattice boltzmann method. *Computers & Fluids* **173**, 29–36.
- REN, FENG, WANG, CHENGLEI & TANG, HUI 2019 Active control of vortex-induced vibration of a circular cylinder using machine learning. *Physics of Fluids* **31** (9), 093601.
- SCHÄFER, MICHAEL, TUREK, STEFAN, DURST, FRANZ, KRAUSE, EGON & RANNACHER, ROLF 1996 Benchmark computations of laminar flow around a cylinder. In *Flow simulation with high-performance computers II*, pp. 547–566. Springer.
- SCHULMAN, JOHN, WOLSKI, FILIP, DHARIWAL, PRAFULLA, RADFORD, ALEC & KLIMOV, OLEG 2017 Proximal policy optimization algorithms. *arXiv preprint arXiv:1707.06347*.
- SILVER, DAVID, HUANG, AJA, MADDISON, CHRIS J, GUEZ, ARTHUR, SIFRE, LAURENT, VAN DEN DRIESSCHE, GEORGE, SCHRITTWIESER, JULIAN, ANTONOGLOU, IOANNIS, PANNEERSHELVAM, VEDA, LANCTOT, MARC & OTHERS 2016 Mastering the game of go with deep neural networks and tree search. *nature* **529** (7587), 484.
- TANG, HONGWEI, RABAULT, JEAN, KUHNLE, ALEXANDER, WANG, YAN & WANG, TONGGUANG 2020 Robust active flow control over a range of reynolds numbers using an artificial neural network trained through deep reinforcement learning. *Physics of Fluids* **32** (5), 053605.
- VERMA, SIDDHARTHA, NOVATI, GUIDO & KOUMOUTSAKOS, PETROS 2018 Efficient collective swimming by harnessing vortices through deep reinforcement learning. *Proceedings of the National Academy of Sciences* **115** (23), 5849–5854.
- VREMAN, AW 2004 An eddy-viscosity subgrid-scale model for turbulent shear flow: Algebraic theory and applications. *Physics of fluids* **16** (10), 3670–3681.

- YU, DAZHI, MEI, RENWEI, LUO, LI-SHI & SHYY, WEI 2003 Viscous flow computations with the method of lattice boltzmann equation. *Progress in Aerospace Sciences* **39** (5), 329–367.
- ZHOU, JIGEN, ADRIAN, RONALD J, BALACHANDAR, S & KENDALL, TM 1999 Mechanisms for generating coherent packets of hairpin vortices in channel flow. *Journal of fluid mechanics* **387**, 353–396.