The Nyström method for convex loss functions

Andrea Della Vecchia^{1,2}, Ernesto De Vito², Jaouad Mourtada³, and Lorenzo Rosasco^{4,5,6}

¹EPFL and Swiss Finance Institute, Lausanne, Switzerland
 ²MaLGa Center - DIMA - Università di Genova, Italy
 ³ CREST, ENSAE - Institut Polytechnique de Paris, France
 ⁴MaLGa Center - DIBRIS, Università di Genova, Genoa, Italy
 ⁵Center for Brains, Minds and Machines, MIT, Cambridge, MA, USA
 ⁶Istituto Italiano di Tecnologia, Genoa, Italy

Abstract

We investigate an extension of classical empirical risk minimization, where the hypothesis space consists of a random subspace within a given Hilbert space. Specifically, we examine the Nyström method where the subspaces are defined by a random subset of the data. This approach recovers Nyström approximations used in kernel methods as a specific case. Using random subspaces naturally leads to computational advantages, but a key question is whether it compromises the learning accuracy. Recently, the tradeoffs between statistics and computation have been explored for the square loss and self-concordant losses, such as the logistic loss. In this paper, we extend these analyses to general convex Lipschitz losses, which may lack smoothness, such as the hinge loss used in support vector machines. Our main results show the existence of various scenarios where computational gains can be achieved without sacrificing learning performance. When specialized to smooth loss functions, our analysis recovers most previous results. Moreover, it allows to consider classification problems and translate the surrogate risk bounds into classification error bounds. Indeed, this gives the opportunity to compare the effect of Nyström approximations when combined with different loss functions such as the hinge or the square loss.

Keywords: statistical learning theory, classification, Nyström approximation, kernel methods

Contents

1	Introduction	2
	Setting and notations 2.1 Notation	4 6
	Empirical risk minimization 3.1 Computational aspects 3.2 Statistical analysis	6 7 7
	ERM on random subspaces 4.1 Computational aspects 1 4.2 Statistical analysis 1	

5	Fast rates	13
	5.1 Polynomial decay of Σ	15
	5.2 Exponential decay of Σ	16
	5.3 Comparison with Random Features	16
6	Differentiable loss functions	17
	6.1 Square loss	17
	6.2 Logistic loss	20
7	From surrogates to classification loss	20
	7.1 From square and logistic losses to classification loss	21
	7.2 From hinge loss to classification loss	21
	7.3 Discussion of the results	22
8	Experiments	22
A	Proof of Section 3	30
В	Proof of Section 4	34
С	Proofs of Section 5	36
Ũ	C.1 Excess risk under exponential decay	43
D	Proofs of Section 6	44
	D.1 Square loss	44
	D.2 Logistic Loss	45
E	Entropy Numbers and Exponential Decay	46
	E.1 Entropy numbers in Hilbert spaces	46
	E.2 Entropy numbers of \mathcal{F}_r	46
	E.3 Bound the Rademacher Complexity of \mathcal{F}_r	47
F	Known results	48
G	Experiments: datasets and tuning	50

1 Introduction

Despite excellent practical performances, state of the art machine learning (ML) methods often require huge computational resources, motivating the search for more efficient solutions. This has led to a number of new results in optimization (Johnson and Zhang, 2013; Schmidt et al., 2017), as well as the development of approaches mixing linear algebra and randomized algorithms (Mahoney, 2011; Drineas and Mahoney, 2005; Woodruff, 2014; Calandriello et al., 2017).

While these techniques are applied to empirical objectives, in the context of learning it is natural to study how different numerical solutions affect statistical accuracy. Interestingly, it is now clear that there is a whole set of problems and approaches where computational savings do not lead to any degradation in terms of learning performance (Rudi et al., 2015; Bach, 2017; Bottou and Bousquet, 2008; Sun et al., 2018; Li et al., 2019; Rudi and Rosasco, 2017; Calandriello and Rosasco, 2018).

Here, we follow this line of research and study an instance of regularized empirical risk minimization where, given a fixed high or infinite dimensional hypothesis space, the search for a solution is restricted to a smaller, possibly random, subspace. This is equivalent to considering sketching operators (Kpotufe and Sriperumbudur, 2019), or equivalently regularization with random projections (Woodruff, 2014). For infinite dimensional hypothesis spaces, it includes Nyström methods used for kernel methods (Smola and Schölkopf, 2000) and Gaussian processes (Williams and Seeger, 2001). Recent works in statistical learning analyzed this approach for smooth loss functions (Rudi et al., 2015; Bach, 2013; Marteau-Ferey et al., 2019), whereas here we want to extend these results to convex, Lipschitz but possibly non smooth losses.

In fact, for the square loss, all relevant quantities (i.e. loss function, excess risk) are quadratic, while the regularized estimator has an explicit expression, allowing for an explicit analysis based on linear algebra and matrix concentration (Tropp, 2012). Similarly, for the logistic loss the analysis can be reduced to the quadratic case through a local quadratic approximation based on the self-concordance property (Bach, 2010). Instead, convex, Lipschitz but non-smooth losses, such as the hinge loss, do not allow for such a quadratic approximation and we need to combine empirical process theory (Boucheron et al., 2013) with results for random projections (Rudi et al., 2015). In particular, fast rates require considering localized complexity measures (Steinwart and Christmann, 2008; Bartlett et al., 2005; Koltchinskii et al., 2006) and sub-gaussian inputs (Koltchinskii and Lounici, 2014; Vershynin, 2018). We note that, related ideas have been used to extend results for random features from the square loss (Rudi and Rosasco, 2017) to general loss functions (Li et al., 2019; Sun et al., 2018).

Our main interest is in characterizing the relation between computational efficiency and statistical accuracy, while giving a unified study of the Nyström method including both smooth and non-smooth losses. We do so studying the interplay between regularization, subspace size and the different parameters describing the hardness of the problem. Our results show that also for convex, Lipschitz losses there are settings in which the best known statistical bounds can be obtained while substantially reducing computational requirements. Interestingly, these effects are relevant but also less marked than for smooth losses. In particular, some form of adaptive sampling seems to be needed to ensure no loss of accuracy and achieve sharp learning bounds. More than that, differently from quadratic loss, also a fast eigenvalues decay of the covariance operator is fundamental to have some computational savings.

As a byproduct of the aforementioned extension, we consider the Nyström method in the context of binary classification when the relevant error measure is the misclassification risk. Indeed, in this case convex loss functions are used as surrogate to 0-1 loss function and the corresponding excess risk bounds can be used to derive bounds on the excess misclassification risk (Bartlett et al., 2006). Since the latter is a weaker error measure is then natural to ask how the Nyström method can affect the classification accuracy and to compare different loss functions in this context. Indeed, our results show that the hinge loss can always achieve a better rate than the one derived by smooth loss functions. As regards computational savings, the comparison of the two upper bounds for hinge and quadratic losses suggests that hinge loss is cheaper only for certain classes of *hard* problems, characterized by a high complexity.

We note that a shorter version of the current paper has appeared in (Della Vecchia et al., 2021). Here we further develop this analysis, in particular extending our results to square and logistic losses, deriving classification risk bounds under margin assumption and finally compare the obtained results.

The rest of the paper is organized as follow. In Section 2, we introduce the setting and the main notation. In Section 3, we review the ERM approach and in Section 4 we introduce ERM on random subspaces and our setting. In Section 5, we present and discuss the main results and defer the proofs to the appendix. In Section 6, we extend our previous results to smooth losses. In Section 7 we analyse the *classification risk* with 0 - 1 loss and discuss the comparison between the derived classification bounds from hinge and square losses. In Section 8, we collect some simple numerical results.

Main contributions In Section 3.2, Theorem 1 provides a finite sample bound of the excess risk for the regularized ERM in the misspecified case. This result was already established for bounded random variables, but had never been proved in the sub-gaussian case. Our proof in Appendix A also holds for the bounded case. In Section 4.2, Theorem 7 presents the first bound on the excess risk for generic convex loss functions when using the Nyström method. Under certain eigenvalue decay conditions of the covariance operator, this result leads to significant computational benefits while preserving the optimal rates achieved by standard ERM. However, the bound is suboptimal in terms of the required number of

Nyström points compared to known bounds for smooth losses. Our refined analysis in Sections 5 and 6 overcomes this issue. Theorem 10, the most novel aspect of our work, provides the first optimal excess risk bound for the Nyström method for generic convex, possibly non-smooth, losses in the sub-gaussian case. We demonstrate that ERM with the Nyström algorithm can achieve fast rates under suitable eigenvalue decay conditions. Our result matches those obtained using random features but experiences a milder saturation effect, allowing for further improvements in the convergence rate with an increased number of sampled points. When adapting this result to smooth losses, Theorem 12 finally matches the known optimal results in (Rudi et al., 2015), while extending that analysis also to fast rates. In Section 7 we present a first comparison between the obtained results for hinge and square surrogates when considering classification error and under certain low noise condition.

2 Setting and notations

We start by introducing the learning setting and the assumptions we consider. Let \mathcal{H} be a real separable Hilbert space with scalar product $\langle \cdot, \cdot \rangle$ and \mathcal{Y} a Polish space, i.e a separable complete metrizable topological space. Let (X, Y) be a pair of random variables taking value in \mathcal{H} and \mathcal{Y} , respectively, and denote by P their joint distribution defined on the Borel σ -algebra of $\mathcal{H} \times \mathcal{Y}$. Let $\ell : \mathcal{Y} \times \mathbb{R} \to [0, \infty]$ be a loss function and

$$L: \mathcal{H} \to [0, \infty) \qquad L(w) = \int_{\mathcal{H} \times \mathcal{Y}} \ell(y, \langle w, x \rangle) dP(x, y) = \mathbb{E}[\ell(Y, \langle w, X \rangle)]$$

the corresponding expected risk. Given $w \in \mathcal{H}$, $\ell(y, \langle w, x \rangle)$ can be viewed as the error made in predicting y with the linear function $\langle w, x \rangle$, while L(w) can be interpreted as the expected loss on future data.

In this setting, we are interested in solving the problem

$$\inf_{w \in \mathcal{H}} L(w),\tag{1}$$

when the distribution P is only known through a training set $(X_1, Y_1), \ldots, (X_n, Y_n)$ composed by n copies of (X, Y). Since the data are finite, we cannot expect to solve the problem exactly. Given an empirical approximate solution \hat{w} , a natural error measure is the the excess risk

$$L(\widehat{w}) - \inf_{w \in \mathcal{H}} L(w)$$

which is a random variable through its dependence on \hat{w} , and hence on the data $(X_i, Y_i)_{i=1}^n$. We make the following assumptions on the data distributions and the loss.

Assumption 1 There exists C > 0 such that X is a C-sub-gaussian centered random vector.

We recall that a random vector X taking value in a Hilbert space \mathcal{H} is called C-sub-gaussian if

$$\|\langle X, u \rangle\|_p \leqslant C\sqrt{p} \|\langle X, u \rangle\|_2 \qquad \forall u \in \mathcal{H}, p \ge 2,$$
(2)

where $\|\langle X, u \rangle\|_p^p = \mathbb{E}[|\langle X, u \rangle|^p]$ (Koltchinskii and Lounici, 2014). Note that (2) implies that for any vector $u \in \mathcal{H}$, the projection $\langle X, u \rangle$ is a real sub-gaussian random variable (Vershynin, 2018), but this latter condition is not sufficient since the sub-gaussian norm

$$|\langle X, u \rangle \|_{\psi_2} = \sup_{p \ge 2} \frac{\|\langle X, u \rangle\|_p}{\sqrt{p}}$$
(3)

should be bounded from above by the L_2 -norm $\|\langle X, u \rangle\|_2$. In particular, we note that, in general, bounded random vectors in \mathcal{H} are not sub-gaussian.

Under the above conditions, $\mathbb{E}[||X||^2]$ is finite, so that the (non-centered) covariance operator

$$\Sigma: \mathcal{H} \to \mathcal{H} \qquad \Sigma = \mathbb{E}[X \otimes X]$$

is a trace-class positive operator. We define the effective rank of Σ as

$$r_{\Sigma} = \frac{\text{Tr}\Sigma}{\|\Sigma\|} \tag{4}$$

where $\operatorname{Tr} \Sigma = \mathbb{E}[||X||^2]$ is the trace of Σ .

We define the so-called effective dimension (Zhang, 2005; Caponnetto and De Vito, 2007), for $\alpha > 0$, as

$$d_{\alpha} = \operatorname{Tr}((\Sigma + \alpha I)^{-1}\Sigma) = \sum_{j} \frac{\sigma_{j}}{\sigma_{j} + \alpha}$$
(5)

where $(\sigma_j)_j$ are the strictly positive eigenvalues of Σ , with eigenvalues counted with respect to their multiplicity and ordered in a non-increasing way, and (u_j) is the corresponding family of eigenvectors. Note that d_{α} is always finite since Σ is trace class.

The next assumption is on the loss function.

Assumption 2 (Lipschitz loss) The loss function $\ell : \mathcal{Y} \times \mathbb{R} \to [0, \infty)$ is convex and Lipschitz in its second argument, namely there exists G > 0 such that

$$|\ell(y,a) - \ell(y,a')| \le G|a - a'| \quad \forall y \in \mathcal{Y} \quad and \quad a, a' \in \mathbb{R}.$$
(6)

We also assume $\ell_0 = \sup_{y \in \mathcal{Y}} \ell(y, 0)$ for all $y \in \mathcal{Y}$.

Under the above condition, the expected risk L(w) is finite, convex and Lipschitz.

We next provide some relevant examples. The classical linear regression problem corresponds to the choice $\mathcal{H} = \mathbb{R}^d$ and $\mathcal{Y} = \mathbb{R}$. Another example is provided by kernel methods (Steinwart and Christmann, 2008).

Example 1 The input variable X takes value in an abstract measurable set \mathcal{X} . We fix a reproducing kernel Hilbert space on \mathcal{X} with (measurable) reproducing kernel $K : \mathcal{X} \times \mathcal{X} \to \mathbb{R}$. By mapping the inputs from \mathcal{X} to \mathcal{H} through the feature map

$$\mathcal{H} \ni x \mapsto K(\cdot, x) = K_x \in \mathcal{H}$$

we can always identify X with K_X , which is a random variable taking value in \mathcal{H} .

We now provide some examples of loss functions.

Example 2 The main examples are

(a) hinge loss:

$$\ell(y,a) = |1 - ya|_{+} = \max\{0, 1 - ya\} \qquad \mathcal{Y} = \{-1, 1\}$$
(7)

which is convex, but non-differentiable with G = 1 and $\ell_0 = 1$;

(b) logistic loss

$$\ell(y,a) = \log(1 + e^{-ya}) \qquad \mathcal{Y} = \{-1,1\}$$
(8)

which is convex and differentiable with G = 1 and $\ell_0 = \log 2$;

(c) square loss

$$\ell(y,a) = (y-a)^2 \qquad \mathcal{Y} \subseteq [-M,M],\tag{9}$$

which is convex and differentiable with $G_{loc} = 2M$ (locally Lipschitz with $a \in [-M, M]$) and $\ell_0 = M^2$.

For classification, where $\mathcal{Y} = \{-1, 1\}$, a natural loss function is given by the 0-1 loss

 $\ell_{0-1}(y,a) := \mathbb{1}_{(-\infty,0]}(y \operatorname{sign} a),$

which is not convex.

In the next subsection we introduce the main notation.

2.1 Notation

For the reader's convenience we collect the main notation we introduced in the paper. We denote with the "hat", e.g. $\widehat{\cdot}$, random quantities depending on the data. Given a linear operator A we denote by A^{\top} its adjoint (transpose for matrices). For any $n \in \mathbb{N}$, we denote by $\langle \cdot, \cdot \rangle_n$, $\|\cdot\|_n$ the inner product and Euclidean norm in \mathbb{R}^n . Given two quantities a, b (depending on some parameters), the notation $a \leq b$, or a = O(b) means that there exists a constant C such that $a \leq Cb$. We denote by P_X the marginal distribution of X and by $P(\cdot|x)$ is the conditional distribution of Y given X = x. The conditional probability is well-defined since \mathcal{H} is separable and \mathcal{Y} is a Polish space (Steinwart and Christmann, 2008).

Table I. Definition	of tho	moin	auontitioa	11000	110	tho 1	nonor
	OF THE	шаш	uuannines	useu			Daider
Table 1: Definition			1			I	r

	Definition
L(w)	$\int_{\mathcal{H}\times\mathcal{Y}}\ell(y,\langle w,x\rangle)dP(x,y)$
$L_{\lambda}(w)$	$L(w) + \lambda \ w\ ^2$
$\widehat{L}(w)$	$n^{-1}\sum_{i=1}^{n}\ell(y_i,\langle w,x_i\rangle)$
$\widehat{L}_{\lambda}(w)$	$\widehat{L}(w) + \lambda \ w\ ^2$
w_*	$\operatorname{argmin}_{w\in\mathcal{H}}L(w)$
w_{λ}	$\operatorname{argmin}_{w\in\mathcal{H}}L_{\lambda}(w)$
\widehat{w}_{λ}	$\operatorname{argmin}_{w\in\mathcal{H}}\widehat{L}_{\lambda}(w)$
$f_*(x)$	$\arg\min_{a \in \mathbb{R}} \int_{\mathcal{Y}} \ell(y, a) dP(y x)$
\mathcal{B}_m	$\operatorname{span}{\widetilde{x}_1,\ldots,\widetilde{x}_m}$
$\beta_{\lambda,m}$	$\arg\min_{\beta\in\mathcal{B}_m}L_\lambda(\beta)$
$\widehat{eta}_{\lambda,m}$	$\operatorname{argmin}_{\beta\in\mathcal{B}_m}\widehat{L}_\lambda(\beta)$
\mathcal{P}_m	projection operator onto \mathcal{B}_m

3 Empirical risk minimization

A classical approach to derive empirical solutions is based on replacing the expected risk with the empirical risk $\hat{L} : \mathcal{H} \to [0, \infty)$ defined for all $w \in \mathcal{H}$ as

$$\widehat{L}(w) = \frac{1}{n} \sum_{i=1}^{n} \ell(y_i, \langle w, x_i \rangle).$$

We consider the (regularized) empirical risk minimization (ERM) based on the solution of the problem,

$$\min_{w \in \mathcal{H}} \widehat{L}_{\lambda}(w), \qquad \widehat{L}_{\lambda}(w) = \widehat{L}(w) + \lambda \|w\|^{2}, \qquad (10)$$

where $\lambda > 0$ is a positive regularization parameter. Since $\hat{L}_{\lambda} : \mathcal{H} \to \mathbb{R}$ is continuous and strongly convex, there exists a unique minimizer \hat{w}_{λ} and, by the representer theorem (Wahba, 1990; Schölkopf et al., 2001), there exists $c \in \mathbb{R}^n$ such that

$$\widehat{w}_{\lambda} = \widehat{X}^{\top} c \in \operatorname{span}\{x_1, \dots, x_n\},\tag{11}$$

where $\widehat{X} : \mathcal{H} \to \mathbb{R}^n$ denotes the input data matrix

$$(\widehat{X}w)_i = \langle w, x_i \rangle$$
 $i = 1, \dots, n, w \in \mathcal{H}.$

The explicit form of the coefficient vector c depends on the considered loss function. In Section 3.1 we briefly recall some possible approaches to compute c, whereas in Section 3.2 we analyze the statistical properties of the above estimator.

Example 3 (Representer theorem for kernel machines) In the context of kernel methods, see Example 1, the above discussion, and in particular (11), can be easily adapted. Indeed, the parameter w corresponds to a function $f \in \mathcal{H}$ in the RKHS, while the norm $\|\cdot\|$ is the RKHS norm $\|\cdot\|_{\mathcal{H}}$. Eq. (11) simply states that there exists constants c_i such that the solution of the regularized ERM can be written as $\widehat{f}_{\lambda}(x) = \sum_{i=1}^{n} K(x, x_i)c_i \in \operatorname{span}\{K_{x_1}, \ldots, K_{x_n}\}.$

3.1 Computational aspects

Problem (10) can be solved in many ways and we provide below some basic considerations. If \mathcal{H} is finite dimensional, gradient methods can be used. For example, the subgradient method (Boyd and Vandenberghe, 2004) applied to (10) gives, for some suitable w_0 and step-size sequence $(\eta_t)_t$,

$$w_{t+1} = w_t - \eta_t \left(\frac{1}{n} \sum_{i=1}^n y_i x_i g_i(w_t) + 2\lambda w_t \right),$$
(12)

where for all $i = 1, ..., n, g_i(w) \in \partial \ell(y_i, \langle w, x_i \rangle)$ is the subgradient of the map $a \mapsto \ell(y_i, a)$ evaluated at $a = \langle w, x_i \rangle$, see (Rockafellar, 1970). The corresponding per iteration cost is O(nd) in time and memory. A more refined accelerated version of this algorithm can be found in (Tanji et al., 2023). When \mathcal{H} is infinite dimensional a different approach is possible, provided $\langle x, x' \rangle$ can be computed for all $x, x' \in \mathcal{H}$. For example, it is easy to prove by induction that the iteration in (12) satisfies $w_t = \hat{X}^{\top} c_{t+1}$, with

$$c_{t+1} = c_t - \eta_t \left(\frac{1}{n} \sum_{i=1}^n y_i e_i g_i(\widehat{X}^{\top} c_t) + 2\lambda c_t \right),$$
(13)

and where e_1, \ldots, e_n is the canonical basis in \mathbb{R}^n . The cost of the above iteration is $O(n^2 C_K)$ for computing $g_i(w) \in \partial \ell \left(y_i, \left\langle \widehat{X}^\top c_t, x_i \right\rangle \right) = \partial \ell \left(y_i, \sum_{j=1}^n \left\langle x_j, x_i \right\rangle (c_t)_i \right)$, where C_K is the cost of evaluating the inner product. Also in this case, a number of approaches can be considered, see e.g. (Steinwart and Christmann, 2008, Chap.11) and references therein. We illustrate the above ideas for the hinge loss.

Example 4 (Hinge loss & SVM) Problem (10) with the hinge loss corresponds to support vector machines for classification. With this choice, $\partial \ell(y_i, \langle w, x_i \rangle) = 0$ if $y_i \langle w, x_i \rangle > 1$, $\partial \ell(y_i, \langle w, x_i \rangle) = [-1, 0]$ if $y_i \langle w, x_i \rangle = 1$ and $\partial \ell(y_i, \langle w, x_i \rangle) = -1$ if $y_i \langle w, x_i \rangle < 1$. In particular, in (13) we can take $g_i(w) = -\mathbb{1}_{[y_i \langle w, x_i \rangle \leq 1]}$.

3.2 Statistical analysis

In this section, we summarize the main statistical properties of the regularized ERM under the subgaussian hypothesis in Assumption 1. In the following theorem we provide a finite sample bound on the excess risk of \hat{w}_{λ} without assuming the existence of w^* (which will instead be assumed in Theorem 2 via Assumption 3). Towards this end, we introduce the approximation error,

$$\mathcal{A}(\lambda) = \inf_{w \in \mathcal{H}} [L(w) + \lambda \|w\|^2] - \inf_{w \in \mathcal{H}} L(w).$$
(14)

Note that, if w_* exists, then $\mathcal{A}(\lambda) \leq \lambda ||w_*||^2$. More generally, the approximation error decreases with λ and learning rates can be derived assuming a suitable decay.

Theorem 1 Under Assumptions 1 and 2, fix $\lambda > 0$ and $0 < \delta < 1$. Then, with probability at least $1 - \delta$,

$$L(\widehat{w}_{\lambda}) - \inf_{w \in \mathcal{H}} L(w) < 2\mathcal{A}(\lambda) + \frac{D^2 G^2 C^2 \|\Sigma\| ((\sqrt{r_{\Sigma}} + K)^2 + (\sqrt{r_{\Sigma}} + \sqrt{\log(1/\delta)})^2)}{4\lambda n} + \frac{DGC(\sqrt{r_{\Sigma}} + K) \|\Sigma\|^{\frac{1}{2}} + D\ell_0 (K + \sqrt{\log(1/\delta)})}{\sqrt{n}}.$$
(15)

where C and G are the constants defined respectively in (2) and (6), D is a numerical constant and

$$K = K_{\lambda,\delta} = \sqrt{\log(1 + \log_2(3 + \ell_0/\lambda)) + \log(1/\delta)} = O(\sqrt{\log\log(3 + \ell_0/\lambda) + \log(1/\delta)}).$$

The theorem can be easily extended to non-centered sub-gaussian variables. Notice that the same result is well known for bounded random variables; see, for example (Steinwart and Christmann, 2008; Shalev-Shwartz et al., 2010). We are not aware of a reference for the sub-gaussian case. In Appendix A we provide a simple self-contained proof, which also holds true for the bounded case (Della Vecchia et al., 2021). It is based on the fact that the excess risk bound for regularized ERM arises from a trade-off between an estimation and an approximation error. Similar bounds in high-probability for ERM constrained to the ball of radius $R \ge ||w_*||$ can be obtained through a uniform convergence argument over such balls, see (Bartlett and Mendelson, 2002; Meir and Zhang, 2003; Kakade et al., 2009). To apply this line of reasoning to regularized ERM, one could in principle use the fact that by Assumption 2, $||\widehat{w}_{\lambda}|| \le \sqrt{\ell_0/\lambda}$ (see Appendix) (Steinwart and Christmann, 2008), but this would yield a suboptimal dependence in λ . Finally, a similar rate, though only in expectation, can be derived through a stability argument (Bousquet and Elisseeff, 2002; Shalev-Shwartz et al., 2010).

The bound (55) shows that the learning rate depends on some a-priori assumption on the distribution that allows control of the approximation error $\mathcal{A}(\lambda)$. The simplest assumption is that the best in the model exists.

Assumption 3 There exists $w_* \in \mathcal{H}$ such that $L(w_*) = \min_{w \in \mathcal{H}} L(w)$.

Under the above condition, we have the following result.

Theorem 2 Under Assumption 1, 2, and 3, take $\lambda > 0$ and $0 < \delta < 1$, then with probability at least $1 - \delta$:

$$L(\widehat{w}_{\lambda}) - L(w_{*}) < \lambda \|w_{*}\|^{2} + \frac{D^{2}G^{2}C^{2}(\sqrt{r_{\Sigma}} + K)^{2}\|\Sigma\|}{4\lambda n} + \frac{DGC(\sqrt{r_{\Sigma}} + K)\|\Sigma\|^{\frac{1}{2}} + D\ell_{0}(K + \sqrt{\log(8/\delta)})}{\sqrt{n}} + \frac{DGC\|\Sigma\|^{\frac{1}{2}}\|w_{*}\|\left(\sqrt{r_{\Sigma}} + \sqrt{\log(8/\delta)}\right)}{\sqrt{n}}.$$
(16)

Hence, let $\lambda = \lambda_n \asymp (DGC \|\Sigma\|^{1/2} / \|w_*\|) \sqrt{\log(1/\delta)/n}$ with high probability:

$$L(\widehat{w}_{\lambda_n}) - L(w_*) = O(\|w_*\|\sqrt{\log(1/\delta)/n}), \tag{17}$$

up to $a \log \log n$ terms.

As above, the proof is given in Appendix A. In a nutshell, what Theorem. 2 shows is that, with high probability,

$$L(\widehat{w}_{\lambda}) - \inf_{w \in \mathcal{H}} L(w) \lesssim \frac{1}{\lambda n} + \lambda \|w_*\|^2,$$

provided that the best in model $w_* \in \mathcal{H}$ exists. With the choice $\lambda \simeq \sqrt{1/n}$ it holds that

$$L(\widehat{w}_{\lambda}) - \inf_{w \in \mathcal{H}} L(w) = O(\sqrt{1/n}), \tag{18}$$

which provides a benchmark for the results in the next sections.

Remark 3 Note that for all $w \in \mathcal{H}$ with $||w|| \leq R$,

$$\mathcal{A}(\lambda) \leq L(w) + \lambda \|w\|^2 - \inf_{\mathcal{H}} L \leq L(w) - \inf_{\mathcal{H}} L + \lambda R^2$$

hence $\mathcal{A}(\lambda) \leq \inf_{\|w\| \leq R} L(w) - \inf_{\mathcal{H}} L + \lambda R^2$ and

$$L(\widehat{w}_{\lambda}) - \inf_{w \in \mathcal{H}} L(w) < 2 \Big(\inf_{\|w\| \leq R} L(w) - \inf_{\mathcal{H}} L \Big) + 2\lambda R^{2} + \frac{D^{2}G^{2}C^{2}\|\Sigma\|((\sqrt{r_{\Sigma}} + K)^{2} + (\sqrt{r_{\Sigma}} + \sqrt{\log(8/\delta)})^{2})}{4\lambda n} + \frac{DGC(\sqrt{r_{\Sigma}} + K)\|\Sigma\|^{\frac{1}{2}} + DK\ell_{0} + D\ell_{0}\sqrt{\log(8/\delta)}}{\sqrt{n}}.$$

Letting $\lambda \simeq 1/(R\sqrt{n})$, this gives $L(\widehat{w}_{\lambda}) - \inf_{w \in \mathcal{H}} L(w) \leq 2(\inf_{\|w\| \leq R} L(w) - \inf_{\mathcal{H}} L) + O(R/\sqrt{n})$ with high probability.

4 ERM on random subspaces

As explained in the introduction, though the ERM estimator \hat{w}_{λ} achieves sharp rates, from a computational point of view, it can be very expensive for large datasets. To overcome this issue, we study a variant of ERM based on considering a subspace $\mathcal{B} \subset \mathcal{H}$ and the corresponding regularized ERM problem,

$$\min_{\beta \in \mathcal{B}} \widehat{L}_{\lambda}(\beta), \tag{19}$$

with $\widehat{\beta}_{\lambda}$ as the unique minimizer. As clear from (11), choosing $\mathcal{B} = \mathcal{H}_n = \operatorname{span}\{x_1, \ldots, x_n\}$ is not a restriction and yields the same solution as considering (10). From this observation, a natural choice is to consider for $m \leq n$,

$$\mathcal{B}_m = \operatorname{span}\{\widetilde{x}_1, \dots, \widetilde{x}_m\}$$
(20)

with $\{\tilde{x}_1, \ldots, \tilde{x}_m\} \subset \{x_1, \ldots, x_n\}$ being a subset of the input points, called the Nyström points. We denote by $\mathcal{P}_m = \mathcal{P}_{\mathcal{B}_m}$ the corresponding projection and by $\hat{\beta}_{\lambda,m}$ the unique minimizer of \hat{L}_{λ} on \mathcal{B}_m , i.e.

$$\widehat{\beta}_{\lambda,m} = \operatorname*{argmin}_{\beta \in \mathcal{B}_m} \widehat{L}_{\lambda}(\beta).$$
(21)

In the rest of the paper, all the results are valid when the Nyström points are selected using approximate leverage scores (ALS) sampling. Recall that leverage scores are defined as (Drineas et al., 2012):

$$l_i(\alpha) = \left\langle x_i, (\widehat{X}\widehat{X}^\top x + \alpha In)^{-1} x_i \right\rangle \qquad i = 1, \dots, n$$
(22)

where $\alpha > 0$. Since in practice the leverage scores $l_i(\alpha)$ are expensive to compute, approximations have been considered (Drineas et al., 2012; Cohen et al., 2015; Alaoui and Mahoney, 2015; Rudi et al., 2018). In particular, we consider approximations of the form described in the following definition.

Definition 4 (Approximate leverage scores sampling (ALS)) Let $(l_i(\alpha))_{i=1}^n$ be the leverage scores (22). Given $\alpha_0 > 0$ and $T \ge 1$, we say that a family $(\hat{l}_i(\alpha))_{i=1}^n$ is (T, α_0) -approximate leverage scores with confidence $\delta \in (0, 1)$ if

$$\frac{1}{T}l_i(\alpha) \leqslant \hat{l}_i(\alpha) \leqslant Tl_i(\alpha), \quad \forall i \in \{1, \dots, n\}, \ \alpha \ge \alpha_0,$$
(23)

with probability at least $1-\delta$. Under this condition, the approximate leverage scores (ALS) sampling selects the Nyström points $\{\tilde{x}_1, \ldots, \tilde{x}_m\}$ from the training set $\{x_1, \ldots, x_n\}$ independently with replacement and with probability $Q_{\alpha}(i) = \hat{l}_i(\alpha) / \sum_j \hat{l}_j(\alpha)$.

We now focus on the computational benefits of considering ERM on random subspaces and we analyze the corresponding statistical properties in Section 4.2.

4.1 Computational aspects

The choice of \mathcal{B}_m as in eq. (20) allows for improved computations with respect to eq. (11). Indeed, $\beta \in \mathcal{B}_m$ if and only if $\exists b \in \mathbb{R}^m$ such that. $\beta = \widetilde{X}^\top b$, with $\widetilde{X} : \mathcal{H} \to \mathbb{R}^m$ being the matrix with rows the chosen Nyström points. Then, we can replace the problem in (19) with

$$\min_{b\in\mathbb{R}^m} \frac{1}{n} \sum_{i=1}^n \ell\left(y_i, \left\langle \widetilde{X}^\top b, x_i \right\rangle\right) + \lambda \left\langle b, \widetilde{X}\widetilde{X}^\top b \right\rangle_m,$$
(24)

where $\langle \cdot, \cdot \rangle_m$ is the scalar product in \mathbb{R}^m . Further, since $\widetilde{X}\widetilde{X}^{\top} \in \mathbb{R}^{m \times m}$ is symmetric and positive semi-definite, we can derive a formulation close to that in (10), considering the reparameterization $a = (\widetilde{X}\widetilde{X}^{\top})^{1/2}b$ which leads to,

$$\min_{a \in \mathbb{R}^m} \frac{1}{n} \sum_{i=1}^n \ell\left(y_i, \langle a, \mathbf{x}_i \rangle_m\right) + \lambda \left\|a\right\|_m^2,$$
(25)

where for all i = 1, ..., n, we defined the embedding $x_i \mapsto x_i = ((\widetilde{X}\widetilde{X}^{\top})^{1/2})^{\dagger}\widetilde{X}x_i$ and with $\|\cdot\|_m$ we denote the Euclidean norm in \mathbb{R}^m . Note that the computation of the embedding $x_i \to x_i$ only involves the inner product in \mathcal{H} and can be computed in $O(m^3 + nm^2C_K)$ time. The subgradient method for (25) has a cost of O(nm) per iteration. In summary, we obtained that the cost for ERM on subspaces is $O(nm^2C_K + nm \cdot \# \text{iter})$ and should be compared with the cost of solving (13) which is $O(n^2C_K + n^2 \cdot \# \text{iter})$. The corresponding costs to predict new points are $O(mC_K)$ and $O(nC_K)$, while the memory requirements are O(mn) and $O(n^2)$, respectively. Clearly, memory requirements can be reduced by recomputing things on the fly. As clear from the above discussion, computational savings can be drastic as long as m < n, and the question arises of how this affects the corresponding statistical accuracy. The next section is devoted to this question.

Remark 5 Formulations in eq. (24) and eq. (25) of the reduced problem can be equivalently written as problem (10) using the projector operator \mathcal{P}_m , i.e. $\min_{w \in \mathcal{H}} \hat{L}(\mathcal{P}_m w) + \lambda ||w||^2$. Note that when transitioning to the approximated problem, the Lipschitz constant can only decrease, while the smoothness does not change for sufficient large values of λ . Consequently, solving the approximated problem in (25) through subgradient descent requires a number of iterations which is smaller than or equal to those needed for solving (10). For simplicity, this was not considered when discussing the computational benefits of the approximated method, but it further strengthens our point.

Example 5 (Kernel methods and Nyström approximations) Again, following Example 1 and Example 3, our setting can be easily specialized to kernel methods, where $\beta \in \mathcal{B}_m = \operatorname{span}\{\widetilde{x}_1, \ldots, \widetilde{x}_m\}$ is replaced by $\widetilde{f}(x) = \sum_{i=1}^m K(x, \widetilde{x}_i)\widetilde{c}_i \in \operatorname{span}\{K_{\widetilde{x}_1}, \ldots, K_{\widetilde{x}_m}\}$, while the embedding $x_i \mapsto \varkappa_i = ((\widetilde{X}\widetilde{X}^{\top})^{1/2})^{\dagger}\widetilde{X}x_i$ becomes $x_i \mapsto \varkappa_i = (\widetilde{K}^{1/2})^{\dagger}(K(\widetilde{x}_1, x_i), \ldots, K(\widetilde{x}_m, x_i))^{\top}$, with $\widetilde{K}_{i,j} = K(\widetilde{x}_i, \widetilde{x}_j)$.

4.2 Statistical analysis

In this section, we will show, under a suitable polynomial (or exponential) decay condition on the spectrum of Σ (see (29)), that,

$$L(\widehat{\beta}_{\lambda,m}) - L(w_*) \lesssim \frac{\sqrt{\log(1/\delta)}}{\sqrt{n}},$$

provided that the best in model $w_* \in \mathcal{H}$ exists, see Assumption 3, and, up to log terms,

$$\lambda \asymp \frac{1}{\sqrt{n}}, \qquad m \gtrsim n^p,$$

where the exponent p controls how strong the polynomial decay condition is (see (29)). Compared to the results for exact ERM in (18), we get the same convergence rate up to a log factor, but the computational complexity of the algorithm is dramatically reduced. For example, if p = 1/2 we only need $m \simeq \sqrt{n}$ Nyström points. A similar result is obtained for exponential decay in which case we can take $m \simeq \log^2 n$ Nyström points. We observe that under the above decay conditions on the spectrum of Σ , classical ERM algorithm achieves fast rates. In Section 5, we will show that also randomized ERM can achieve fast rates, but this will require a more refined analysis.

We now state the detailed results. We recall that the Nyström points are sampled according to ALS, see Definition 4.

Theorem 6 Under Assumption 1, 2 and 3, fix $\alpha, \lambda, \delta > 0$. Then, with probability at least $1 - \delta$:

$$L(\widehat{\beta}_{\lambda,m}) - L(w_*) \lesssim \frac{\log(1/\delta)}{\lambda n} + \frac{\|w_*\|\sqrt{\log(1/\delta)}}{\sqrt{n}} + \sqrt{\alpha}\|w_*\| + \lambda\|w_*\|^2 \tag{26}$$

up to $\log(\log(1/\lambda))$ terms and provided that $n \gtrsim d_{\alpha} \vee \log(1/\delta)$ and $m \gtrsim d_{\alpha} \log(\frac{2n}{\delta})$.

The proof of Theorem 6 with explicit constants is given in Appendix B, here we only add some comments. Note that

$$d_{\alpha} = \int \left\langle w, (\Sigma + \alpha I)^{-1} w \right\rangle dP_X(w) \leqslant \int \|w\|^2 \left\| (\Sigma + \alpha I)^{-1} \right\| dP_X(w) \leqslant \alpha^{-1} \mathbb{E}[\|X\|^2] \lesssim \alpha^{-1}, \quad (27)$$

using the fact that the second moment of a sub-gaussian variable is finite. Using the above bound, we get that, up to log terms, with high probability

$$L(\widehat{\beta}_{\lambda,m}) - L(w_*) \lesssim \frac{\log(1/\delta)}{\lambda n} + \frac{\|w_*\|\sqrt{\log(1/\delta)}}{\sqrt{n}} + \sqrt{\alpha}\|w_*\| + \lambda\|w_*\|^2,$$

provided that $m \gtrsim \alpha^{-1}$. With the choice

$$\lambda \asymp \frac{1}{\|w_*\| \sqrt{n}} \;, \qquad \alpha \asymp 1/n$$

we get that with high probability

$$L(\widehat{\beta}_{\lambda_n,m}) - L(w_*) \lesssim \frac{\|w_*\|\sqrt{\log(1/\delta)}}{\sqrt{n}}$$
(28)

up to log factors in n and with $m \gtrsim n$.

Despite of the fact that the rate is optimal (up to the logarithmic term), the required number of subsampled points is $m \gtrsim n$, so that the procedure is not effective. However, the following proposition shows that under a decay conditions on the spectrum of the covariance operator Σ , the ALS method becomes computationally efficient. We assume one of the following two conditions:

a) polynomial decay: there exists $p \in (0, 1)$ such that

$$\sigma_j \lesssim j^{-\frac{1}{p}} \tag{29}$$

b) exponential decay: there exists $\beta > 0$ such that

$$\sigma_j \lesssim e^{-\beta j}.\tag{30}$$

Under the above conditions, we following result holds.

Theorem 7 Under the assumptions of Theorem 6, fix $\delta > 0$, with probability at least $1 - \delta$:

$$L(\widehat{\beta}_{\lambda,m}) - L(w_*) \lesssim \frac{\log(1/\delta)}{\lambda n} + \frac{\|w_*\|\sqrt{\log(1/\delta)}}{\sqrt{n}} + \sqrt{\alpha}\|w_*\| + \lambda\|w_*\|^2$$
(31)

and, with the choice

(a) for the polynomial decay (29)

$$\lambda \asymp \frac{\|w_*\|\sqrt{\log(1/\delta)}}{\sqrt{n}}, \qquad \alpha \asymp \frac{\log(1/\delta)}{n}, \qquad m \gtrsim n^p$$

(b) for the exponential decay (30)

$$\lambda \asymp \frac{\|w_*\|\sqrt{\log(1/\delta)}}{\sqrt{n}}, \qquad \alpha \asymp \frac{\log(1/\delta)}{n}, \qquad m \gtrsim \log^2 n,$$

then, it holds that

$$L(\widehat{\beta}_{\lambda_n,m}) - L(w_*) \lesssim \frac{\|w_*\|\sqrt{\log(1/\delta)}}{\sqrt{n}}.$$
(32)

The proof of the above result is given in Appendix B. Theorem 7 is already known for square loss (Rudi et al., 2015) and for smooth loss functions (Marteau-Ferey et al., 2019) under the assumption that the input X is bounded. However, note that our bound on the number of Nyström points is, in the case of square loss, worse than the bound in (Rudi et al., 2015). In Section 6, by specializing the analysis for smooth losses and exploiting the special structure of the quadratic loss, we obtain the right estimate of Nyström points matching the result in (Rudi et al., 2015).

Theorem 7 shows that for an arbitrary convex, possibly non-smooth, loss function, leverage scores sampling can lead to better results depending on the spectral properties of the covariance operator. Indeed, if there is a fast eigendecay, then using leverage scores and a subspace of dimension m < n, one can achieve the same rates as exact ERM. For fast eigendecay (p small), the subspace dimension can decrease dramatically. For example, considering p = 1/2, then the choice $m \simeq \sqrt{n}$ is enough. These observations are consistent with recent results for random features (Bach, 2017; Li et al., 2019; Sun et al., 2018), while they seem new for ERM on random subspaces. Compared to random features, the proof techniques present similarities but also differences due to the fact that in general random features do not define subspaces. Finding a unifying analysis would be interesting, but it is left for future work. Also, we note that uniform sampling can have the same properties as leverage scores sampling, if $d_{\alpha} \simeq d_{\alpha,\infty}$, where $d_{\alpha,\infty} := \sup_{w \in \text{supp}(P_X)} \langle w, (\Sigma + \alpha I)^{-1} w \rangle$, see (Rudi et al., 2015). This happens under strong assumptions on the eigenvectors of the covariance operator, but can also happen in kernel methods with kernels corresponding to Sobolev spaces (Steinwart et al., 2009). With these comments in mind, next, we focus on random subspaces defined by leverage scores sampling and show that the assumption on the eigendecay not only allows for smaller subspace dimensions, but can also lead to faster learning rates.

Remark 8 Following (Rudi et al., 2015), other choices of $\mathcal{B} \subseteq \mathcal{H}$ are possible. Indeed, for any $q \in \mathbb{N}$ and $z_1, \ldots, z_q \in \mathcal{H}$ we could consider $\mathcal{B} = \operatorname{span}\{z_1, \ldots, z_q\}$ and derive a formulation as in (25) replacing \widetilde{X} with the matrix Z with rows z_1, \ldots, z_q . We leave this discussion for future work. We simply state the following result where

$$\mu_{\mathcal{B}} = \left\| \Sigma^{1/2} (I - \mathcal{P}) \right\|,\tag{33}$$

and \mathcal{P} is the projection onto \mathcal{B} .

Theorem 9 Choose $\mathcal{B} \subseteq \mathcal{H}$. Under Assumptions 1, 2, 3, fix $\lambda > 0$ and $0 < \delta < 1$, with probability at least $1 - \delta$:

$$L(\widehat{\beta}_{\lambda}) - L(w_*) \lesssim \frac{\log(1/\delta)}{\lambda n} + \lambda \|w_*\|^2 + \sqrt{\mu_{\mathcal{B}}} \|w_*\|.$$

Compared to Theorem 2, the above result shows that there is an extra approximation error term due to considering a subspace. The coefficient $\mu_{\mathcal{B}}$ appears in the analysis also for other loss functions, see e.g. (Rudi et al., 2015; Marteau-Ferey et al., 2019). Roughly speaking, it captures how well the subspace \mathcal{B} is adapted to the problem.

5 Fast rates

In this section, we prove that Nyström algorithm achieves fast rates under a Bernstein condition on the loss function, see Assumption 7, which is quite standard in order to have fast rates for regularized ERM (Steinwart and Christmann, 2008; Bartlett et al., 2005). To state the results, we recall some definitions and basic facts, see (Steinwart and Christmann, 2008, Chapter 6).

Given a threshold parameter M > 0, for any $a \in \mathbb{R}$, a^{cl} denotes the clipped value of a at $\pm M$

$$a^{cl} = -M$$
 if $a \leq -M$, $a^{cl} = a$ if $a \in [-M,M]$, $a^{cl} = M$ if $a \geq M$.

We say that the loss function ℓ can be *clipped* at M > 0 if for all $y \in \mathcal{Y}, a \in \mathbb{R}$,

$$\ell(y, a^{cl}) \leqslant \ell(y, a),\tag{34}$$

For convex loss functions, as considered in this paper, the above definition is equivalent to the fact that for all $y \in \mathcal{Y}$, there exists $a_y \in [-M, M]$ such that

$$\ell(y, a_y) = \min_{a \in \mathbb{R}} \ell(y, a),$$

see (Steinwart and Christmann, 2008, Lemma 2.23). Furthermore, Aumann's measurable selection principle (Steinwart and Christmann, 2008, Lemma A.3.18) implies that there exists a measurable map $\varphi : \mathcal{Y} \to \mathbb{R}$ such that

$$\ell(y,\varphi(y)) = \min_{a \in \mathbb{R}} \ell(y,a), \qquad |\varphi(y)| \leqslant M$$

and we can set

$$f_*(x) = \int_{\mathcal{Y}} \ell(y, \varphi(x)) dP(y|x), \tag{35}$$

for P_X -almost all $x \in \mathcal{H}$. The function f_* is the target function since

$$L(f_*) = \inf_f L(f),$$

where the infimum is taken over all the measurable functions $f : \mathcal{H} \to \mathbb{R}$. It easy to check that hinge loss and square loss with bounded outputs can be clipped. Even if the logistic loss can not be clipped, we will show in Section 6.2 how we can easily bypass this issue with an ad hoc fix. We also introduce the following notation, for all $w \in \mathcal{H}$, we set

$$w^{cl}: \mathcal{H} \to \mathbb{R} \qquad w^{cl}(x) = \langle w, x \rangle^{cl}.$$

In the following we assume the conditions below.

Assumption 4 (Clippability) There exists M > 0 such that the loss function can be clipped at M.

Assumption 5 (Universality) One has

$$\inf_{w \in \mathcal{H}} L(w) = L(f_*). \tag{36}$$

Recalling that the target function f_* is the minimizer of the expected error over all possible functions f, condition (36) means that f_* can be arbitrarily well approximated by a linear function $\langle w, x \rangle$ for some $w \in \mathcal{H}$. When considering the square loss, this condition is equivalent to the fact that \mathcal{H} is dense in $L^2(\mathcal{H}, P_X)$ and, in the context of kernel methods, see Example 1 it is satisfied by universal kernels (Steinwart and Christmann, 2008). Condition (36) may be relaxed at the cost of an additional approximation term, but the analysis is just lengthier and it won't be discussed in here. A sufficient stronger condition is provided by assuming the target function to be linear (well-specified model).

Assumption 6 (Well specified model) There exists $w_* \in \mathcal{H}$ such that

$$f_*(x) = \langle w_*, x \rangle$$

for P_X -almost $x \in \mathcal{H}$.

We further assume the following condition.

Assumption 7 (Bernstein condition) There exist constants B > 0, $\theta \in [0, 1]$ and $V \ge B^{2-\theta}$, such that for all $w \in \mathcal{H}$, the following inequalities hold almost surely:

$$\ell(Y, \langle w, X \rangle^{cl}) \leqslant B, \tag{37}$$

$$\mathbb{E}\left[\left\{\ell(Y,\langle w,X\rangle^{cl}) - \ell(Y,f_*(X))\right\}^2\right] \leqslant V(\mathbb{E}[\ell(Y,\langle w,X\rangle^{cl}) - \ell(Y,f_*(X))])^\theta$$
(38)

$$\mathbb{E}\left[\left\{\ell(Y, \langle w, X \rangle) - \ell(Y, f_*(X))\right\}^2\right] \leqslant V(\mathbb{E}[\ell(Y, \langle w, X \rangle) - \ell(Y, f_*(X))])^{\theta}$$
(39)

Condition (37) is called supremum bound (Steinwart and Christmann, 2008) and, thanks to the clipping, it is satisfied by Lipschitz loss functions. Condition (38) is called variance bound (Steinwart and Christmann, 2008) and the optimal exponent corresponds to the choice $\theta = 1$. For the square loss with bounded output, the variance bound always holds true with $\theta = 1$, see (Steinwart and Christmann, 2008, Example 7.3). For other loss functions the above condition is hard to verify for all distributions. For classification, the variance bound is implied by so called margin conditions (see Section 7 and Theorem 8.24 in (Steinwart and Christmann, 2008)), and the parameter θ characterizes how easy or hard the classification problem is (Steinwart and Christmann, 2008). With respect to (Steinwart and Christmann, 2008), condition (39) is a technical one that we need in the proof.

To state our result, we will make use again of the approximation error $\mathcal{A}(\lambda)$ defined in (14). The following theorem provides fast rates for Nyström algorithm, where we recall the Nyström points are sampled according to ALS, see Definition 4.

Theorem 10 Under Assumptions 1, 2, 4, 7, let fix $0 < \delta < 1$, then, with probability at least $1 - 2\delta$:

(a) for the polynomial decay condition (29)

$$L(\widehat{\beta}_{\lambda,m}^{cl}) - L(f_*) \lesssim \left(\frac{1}{\lambda^p n}\right)^{\frac{1}{2-p-\theta+\theta_p}} + \sqrt{\frac{\alpha \mathcal{A}(\lambda)}{\lambda}} + \left(\frac{\log(3/\delta)}{n}\right)^{\frac{1}{2-\theta}} + \frac{\log(3/\delta)}{n}\sqrt{\frac{\mathcal{A}(\lambda)}{\lambda}} + \mathcal{A}(\lambda)$$
(40)

provided that

$$\alpha \gtrsim n^{-1/p}, \qquad n \gtrsim d_{\alpha} \vee \log(1/\delta), \qquad m \gtrsim d_{\alpha} \log(\frac{2n}{\delta}),$$

(b) for the exponential decay condition (30)

$$L(\widehat{\beta}_{\lambda,m}^{cl}) - L(f_*) \lesssim \frac{\log^2(1/\lambda)}{n} + \sqrt{\frac{\alpha \mathcal{A}(\lambda)}{\lambda}} + \left(\frac{\log(3/\delta)}{n}\right)^{\frac{1}{2-\theta}} + \frac{\log(3/\delta)}{n}\sqrt{\frac{\mathcal{A}(\lambda)}{\lambda}} + \mathcal{A}(\lambda)$$

provided that

$$\alpha \gtrsim e^{-n}, \qquad n \gtrsim d_{\alpha} \lor \log(1/\delta), \qquad m \gtrsim d_{\alpha} \log(\frac{2n}{\delta}).$$

The proof of Theorem 10 is given in Appendix C. Notice that a faster decay condition on the spectrum of Σ leads to improvements in both the excess risk bound and the parameters' choices. As regards the learning rate, under exponential decay in (b), first term of (40) improves to 1/n up to logarithmic factors. At the same time, the range of admissible α gets larger while the control on the effective dimension gets tighter. Let us comment these results more precisely in the following.

5.1 Polynomial decay of Σ

In this section we assume the polynomial decay (29) condition on the spectrum of Σ . By omitting numerical constants, logarithmic and higher order terms, Theorem 10 implies that with high probability

$$L(\widehat{\beta}_{\lambda,m}^{cl}) - L(f_*) \lesssim \left(\frac{1}{\lambda^p n}\right)^{\frac{1}{2-p-\theta+\theta_p}} + \sqrt{\frac{\alpha \mathcal{A}(\lambda)}{\lambda}} + \frac{\log(3/\delta)}{n}\sqrt{\frac{\mathcal{A}(\lambda)}{\lambda}} + \mathcal{A}(\lambda).$$

To have an explicit rate, we further assume that there exists $r \in (0, 1]$ such that

$$\mathcal{A}(\lambda) \lesssim \lambda^r$$

Under this condition, with the choice

$$\lambda_n \simeq n^{-\min\{\frac{2}{r+1},\frac{1}{r(2-p-\theta+\theta p)+p}\}}$$
$$\alpha_n \simeq n^{-\min\{2,\frac{r+1}{r(2-p-\theta+\theta p)+p}\}}$$
$$m \gtrsim n^{\min\{2p,\frac{p(r+1)}{r(2-p-\theta+\theta p)+p}\}}\log n$$

then with high probability

$$L(\widehat{\beta}_{\lambda_n,m}^{cl}) - L(f_*) \lesssim n^{-\min\{\frac{2r}{r+1}, \frac{r}{r(2-p-\theta+\theta p)+p}\}}.$$
(41)

The above bound further simplifies when the variance bound (38) holds true with the optimal paratemer $\theta = 1$ and the model is well-specified as in (6) since we can set r = 1. Under these conditions, we get that

$$L(\widehat{\beta}_{\lambda_n,m}^{cl}) - L(w_*) \lesssim n^{-\frac{1}{1+p}}.$$
(42)

with the choice

$$\lambda_n \asymp n^{-\frac{1}{1+p}}, \quad \alpha_n \asymp n^{-\frac{2}{1+p}}, \quad m \gtrsim n^{\frac{2p}{1+p}} \log n.$$
(43)

By comparing bound (42) with (32), the assumption on the spectrum also leads to an improved estimation error bound and hence improved learning rates. In this sense, these are the *correct* error estimates since the decay of the eigenvalues is used both for the subspace approximation error and the estimation error. As it is clear from (42), for fast eigendecay, the obtained rate goes from $O(1/\sqrt{n})$ to O(1/n). Taking again, p = 1/2 leads to a rate $O(1/n^{2/3})$ which is better than the one in (32). In this case, the subspace defined by leverage scores needs to be chosen of dimension at least $O(n^{2/3})$.

For arbitrary θ and r, bound (41) is harder to parse. For $r \to 0$ the bound become vacuous and there are not enough assumptions to derive a bound (Devroye et al., 2013). Note that large values of λ are prevented, indicating a saturation effect (see (De Vito et al., 2005; Mücke et al., 2019)). As discussed before, the bound improves when there is a fast eigendecay. Smaller values of θ and r leads to worse bounds than (42), which is the best rate in this context. Since, given any acceptable choice of p, r and θ , the quantity min $\{2p, \frac{p(r+1)}{r(2-p-\theta+\theta p)+p}\}$ takes values in (0, 1), the best rate, that differently from before can also be slower than $\sqrt{1/n}$, can always be achieved choosing m < n (up to logarithmic terms).

5.2 Exponential decay of Σ

We can further improve the bounds above assuming an exponential decay (29) condition on the spectrum of Σ . By omitting numerical constants, logarithmic and higher order terms, Theorem 10 implies that with high probability

$$L(\widehat{\beta}_{\lambda,m}^{cl}) - L(f_*) \lesssim \frac{\log^2(1/\lambda)}{n} + \sqrt{\frac{\alpha \mathcal{A}(\lambda)}{\lambda}} + \left(\frac{\log(3/\delta)}{n}\right)^{\frac{1}{2-\theta}} + \frac{\log(3/\delta)}{n}\sqrt{\frac{\mathcal{A}(\lambda)}{\lambda}} + \mathcal{A}(\lambda).$$

Under an exponential decay condition, it is reasonable to modify the source condition controlling the behaviour of the approximation error $\mathcal{A}(\lambda)$ from polynomial to logarithmic. We therefore assume that

$$\mathcal{A}(\lambda) \lesssim \log^{-1}(1/\lambda)$$

and, with the choice

$$\lambda_n \asymp \log n/n^2, \quad \alpha_n \asymp 1/n^2, \quad m \gtrsim \log^2 n,$$
(44)

with high probability,

$$L(\widehat{\beta}_{\lambda_n,m}^{cl}) - L(f_*) \lesssim 1/\log n.$$

If the model is well-specified as in (6) and $\theta = 1$, we get

$$L(\widehat{\beta}_{\lambda,m}^{cl}) - L(w_*) \lesssim \frac{\log^2(1/\lambda)}{n} + \lambda \|w_*\|^2 + \sqrt{\alpha} \|w_*\|$$

provided that n and m are large enough, and $\alpha \gtrsim e^{-n}$. With the choice

$$\lambda_n \simeq 1/n, \quad \alpha_n \simeq 1/n^2, \quad m \gtrsim \log^2 n,$$

with high probability

$$L(\widehat{\beta}_{\lambda_n,m}^{cl}) - L(w_*) \lesssim 1/n.$$

Remark 11 Whereas the results of Section 4.2 also hold true for bounded inputs X, to have fast rates we are forced to assume the sub-gaussianity of X. Under this latter condition in fact, Lemma 22 requires only that $\alpha \gtrsim n^{-1/p}$ for polynomial decay and $\alpha \gtrsim e^{-n}$ for exponential decay. These ranges are compatible with the choices (43) and (44), which provide the optimal convergence rates. Under the assumption that X is bounded, Lemma 22 is replaced by Lemma 7 in (Rudi et al., 2015), which requires instead that $\alpha \gtrsim n^{-1}$ both for polynomial and exponential decay, which is not compatible with (43) and (44).

5.3 Comparison with Random Features

We begin by comparing our results with those obtained using random features, as presented in (Sun et al., 2018). Random features is a well-known technique for efficiently approximating the kernel matrix without computing it in full. Introduced in (Rahimi and Recht, 2008), this method maps the data into a finite-dimensional feature space, providing a random approximation of the RBF kernel feature space. By employing explicit finite-dimensional feature vectors, the original kernel support vector machine (KSVM) is converted into a linear support vector machine (LSVM). This conversion facilitates faster training algorithms, as shown in (Shalev-Shwartz et al., 2011) and (Hsieh et al., 2014), and allows for constant-time testing relative to the number of training samples.

Specifically, their Theorem 1 is based on similar assumptions as our result in eq. (42), i.e. the surrogate loss is the hinge loss (Lipschitz, convex, non-differentiable, see our Assumption 2), the Bayes predictor belongs to the RKHS (realizable case, see Assumption 6), Massart's low-noise condition is assumed (which implies our variance condition in Assumption 7 with $\theta = 1$, see Section 7), and the spectrum

of the covariance operator decays polynomially: $\sigma_i \approx i^{-1/p}$, 0 (see eq. 29). Under these $assumptions they obtain a rate of <math>n^{-1/(2p+1)}$ using $n^{2p/(2p+1)}$ random features. We can obtain the same rate with the same number of Nyström points, but our analysis also provides an improved rate of $n^{-1/(p+1)}$ using $n^{2p/(p+1)}$ Nyström points; this improvement is due to our refined analysis, allowing to consider smaller values of α in (43). We do not know whether this improvement comes from a better adaptivity of Nyström sampling, or it is a byproduct of our analysis. Regarding (Li et al., 2019), comparison with their fast rates is more difficult, as they assume that the Bayes predictor belongs to the random space spanned by random features. We do not make this strong assumption, and indeed controlling the approximation error of the random subspace is one of the key challenges in our work.

The following table provides a comparison (up to logarithmic factors) among the various rates for the hinge loss discussed above.

	Assumptions	Eigen-decay	Rate	m
Theorem 2	1,2,3	/	$n^{-1/2}$	/
Eq. (32)	1,2,3	$\sigma_j \lesssim j^{-\frac{1}{p}}$	$n^{-1/2}$	n^p
Eq. (32)	1,2,3	$\sigma_j \lesssim e^{-\beta j}$	$n^{-1/2}$	$\log^2 n$
Eq: (42)	$1,\!2,\!6,\!7^*$	$\sigma_j \lesssim j^{-rac{1}{p}}$	$n^{-\frac{1}{1+p}}$	$n^{\frac{2p}{1+p}}$
Eq: (41)	1,2,7	$\sigma_j \lesssim j^{-\frac{1}{p}}$	$n^{-\min\{\frac{2r}{r+1},\frac{r}{r(2-p-\theta+\theta p)+p}\}}$	$n^{\min\{2p,\frac{p(r+1)}{r(2-p-\theta+\theta p)+p}\}}$
RF^{\dagger} (Sun et al., 2018)	$\cdot^{\ddagger},2,6,7^{*}$	$\sigma_j \lesssim j^{-\frac{1}{p}}$	$n^{-\frac{1}{2p+1}}$	$n^{\frac{2p}{2p+1}}$

Table 2: Comparison among the different regimes using hinge loss.

6 Differentiable loss functions

In this section we specify the above results to differentiable losses and, in particular, to quadratic and logistic losses. In both cases, we will provide for this setting equivalent bounds of the ones presented in Theorem 10.

6.1 Square loss

Next, we specialized the analysis to square loss defined by (9) under the assumption that $\mathcal{Y} \subset [-1, 1]$. The interval [-1, 1] can be replaced by [-M, M], but we take M = 1 since, in the following section, we will consider binary classification. It is easy to see that

$$\ell(y,t) \leqslant 4, \qquad y,t \in [-1,1]$$

and ℓ can be clipped at 1. A well known variance bound for least squares loss gives that

$$\left(\ell(y, f^{cl}(x)) - \ell(y, f^*(x)) \right)^2 = \left(\left(f^{cl}(x) + f^*(x) - 2y \right) \left(f^{cl}(x) - f^*(x) \right) \right)^2 \\ \leqslant 16 \left(f^{cl}(x) - f^*(x) \right)^2,$$

so that variance bound (38) holds for V = 16 and $\theta = 1$.

Finally, the least squares loss restricted to [-1, 1] is Lipschitz continuous, that is

$$|L(y,t) - L(y,t')| \leq 4 |t - t'|$$

for all $y \in [-1, 1]$ and $t, t' \in [-1, 1]$.

 $^{^{*}\}theta = 1$

[†]Here m is number of random features

 $^{^{\}ddagger}X$ bounded

The following theorem specializes to the square loss the previous states, see Appendix D.1 for the proof. As usual the Nyström points are sampled according to ALS, see Definition 4.

Theorem 12 Under Assumption 1 and the polynomial decay condition (29), fix $\lambda > 0$, $\alpha \gtrsim n^{-1/p}$ and $0 < \delta < 1$. then with probability at least $1 - 2\delta$:

$$L(\widehat{\beta}_{\lambda,m}^{cl}) - L(f_*) \lesssim \frac{1}{\lambda^p n} + \frac{\alpha \mathcal{A}(\lambda)}{\lambda} + \frac{\log(3/\delta)}{n} \sqrt{\frac{\mathcal{A}(\lambda)}{\lambda}} + \mathcal{A}(\lambda).$$

Furthermore, if there exists $r \in (0,1]$ such that $\mathcal{A}(\lambda) \leq \lambda^r$, then

$$\lambda_n \asymp n^{-\min\{\frac{2}{r+1}, \frac{1}{r+p}\}}, \qquad \alpha_n \asymp n^{-\min\{\frac{2}{r+1}, \frac{1}{r+p}\}}, \qquad m \gtrsim n^{\min\{\frac{2p}{r+1}, \frac{p}{r+p}\}}\log n$$

with high probability

$$L(\widehat{\beta}_{\lambda_n,m}^{cl}) - L(f_*) \lesssim n^{-\min\{\frac{2r}{r+1},\frac{r}{r+p}\}}.$$

Comparing the above bound and the one in (41) with $\theta = 1$, we get the same convergence rates, but the number *m* of Nyström points reduces from $n^{\min\{2p, \frac{p(r+1)}{r+p}\}} \log n$ to $n^{\min\{\frac{2p}{r+1}, \frac{p}{r+p}\}} \log n$, matching the bound in (Rudi et al., 2015).

As already observed in Remark 11 we are able to prove the above results only under the assumption that X sub-gaussian. However, it is possible to show that in the *well specified case*, see Assumption 6, corresponding to the choice r = 1, the above result holds true also for bounded inputs X. This is due to the additional square we get in the projection term thanks to the quadratic properties of the loss, namely

$$L(\mathcal{P}_m w_*) - L(w_*) = \left\| \Sigma^{1/2} (I - \mathcal{P}_m) w_* \right\|^2$$

so that condition $\alpha \gtrsim n^{-1}$ in Lemma 7 in (Rudi et al., 2015) can still be fulfilled for our choice of the parameter α . We state the result without reporting the proof, which is a variant of the proof of Theorem 12 taking into account the above remark.

Corollary 13 Assume that X is bounded almost surely, under Assumption 6 and polynomial decay of the spectrum (29), fix $\lambda > 0$, $\alpha \gtrsim 1/n$, and $0 < \delta < 1$. Then, with probability at least $1 - 2\delta$:

$$L(\widehat{\beta}_{\lambda,m}^{cl}) - L(w_*) \lesssim \frac{1}{\lambda^p n} + \lambda \|w_*\|^2 + \alpha \|w_*\|^2$$

provided that n and m are large enough. Further, for ALS sampling with the choice

$$\lambda \asymp n^{-\frac{1}{1+p}}, \quad \alpha \asymp n^{-\frac{1}{1+p}}, \quad m \gtrsim n^{\frac{p}{1+p}} \log n, \tag{45}$$

with high probability,

$$L(\widehat{\beta}_{\lambda,m}^{cl}) - L(w_*) \lesssim n^{-\frac{1}{1+p}}.$$
(46)

Table 3: Comparison among the different regimes with square loss

	Assumptions	Eigen-decay	Rate	m
Corollary 13	1,6	$\sigma_j \lesssim j^{-\frac{1}{p}}$	$n^{-\frac{1}{1+p}}$	$n^{\frac{p}{1+p}}$
(Rudi et al., 2015)	X bounded, 6	$\sigma_j \lesssim j^{-\frac{1}{p}}$	$n^{-\frac{1}{1+p}}$	$n^{\frac{p}{1+p}}$
Theorem 12	1	$\sigma_j \lesssim j^{-\frac{1}{p}}$	$n^{-\min\{\frac{2r}{r+1},\frac{r}{r+p}\}}$	$n^{\min\{\frac{2p}{r+1},\frac{p}{r+p}\}}$

Remark 14 (Comparison with (Rudi et al., 2015)) The comparison makes sense only when choosing s = 0 in the source condition $\|\Sigma^{-s}w_*\|_{\mathcal{H}} < R$ in (Rudi et al., 2015). The reason is that while in (Rudi et al., 2015) they study the problem in the well-specified case –improving the result when w_* belongs to subspaces of \mathcal{H} that are the images of the fractional compact operators Σ^s – here instead we go in the opposite direction studying the case where w_* does not exists and the approximation error must be introduced. The only intersection is for s = 0 where it is reasonable to compare their bound with our Theorem 13. As detailed in Table 3 the two works return exactly the same rate and the same requirement for m.

Our analysis can easily be adapted to sketching techniques other than Nyström sampling as shown in Remark 8. For example, in the so-called Gaussian sketching the random subspace \mathcal{B}_m is defined as

$$\mathcal{B}_m = \operatorname{span}\{\sum_{j=1}^n G_{ij}x_j: 1 \leqslant i \leqslant m\},\$$

where $G \in \mathbb{R}^{m \times n}$ is a random matrix with i.i.d. entries drawn from a Gaussian distribution. To extend our results to Gaussian sketching, it is sufficient to bound the projection error term (33) by using Lemma 13 and the proof of Corollary 4 in (Lin and Cevher, 2018), instead of Lemma 7 in (Rudi et al., 2015). However, we note that, when the inputs X are bounded, the results in (Lin and Cevher, 2018) require the condition $\alpha \gtrsim n^{-1}$ on the projection parameter α , which prevents the application of their analysis to extend our bounds in Section 5 to Gaussian sketching. We leave it to future work to explore whether this condition can be relaxed by assuming sub-Gaussian inputs, as we did in Lemma 22 for Nyström sampling.

Here, as done for Nyström sampling, we overcome the problem for bounded inputs by considering the square loss and the well-specified setting, namely Assumption 6 with r = 1 (compare with the discussion preceding Corollary 13). Under these assumptions, it is possible to prove the following corollary for Gaussian sketching, which can be compared with the results in (Lin and Cevher, 2018), where their parameter ζ in their source condition with the square loss is related to our parameter r by means of $2\zeta = r$ (with $0 \leq \zeta \leq 1/2$).

Corollary 15 Let X be bounded almost surely. Suppose that Assumption 6 and the polynomial decay condition (29) on of the spectrum hold true. Fix $\lambda > 0$, $\alpha \gtrsim 1/n$, and $0 < \delta < 1$. Let $\mathcal{B}_m = \operatorname{span}\{\sum_{j=1}^n G_{ij}x_j : 1 \leq i \leq m\}$, where $G \in \mathbb{R}^{m \times n}$ is a randomized matrix with i.i.d. Gaussian entries. Then, with probability at least $1 - 2\delta$:

$$L(\widehat{\beta}_{\lambda,m}^{cl}) - L(w_*) \lesssim \frac{1}{\lambda^p n} + \lambda \left\|w_*\right\|^2 + \alpha \left\|w_*\right\|^2$$

provided that n and m are large enough. Further, if

$$\lambda \simeq n^{-\frac{1}{1+p}}, \quad \alpha \simeq n^{-\frac{1}{1+p}}, \quad m \gtrsim n^{\frac{p}{1+p}} \log n, \tag{47}$$

with high probability,

$$L(\widehat{\beta}_{\lambda,m}^{cl}) - L(w_*) \lesssim n^{-\frac{1}{1+p}}.$$
(48)

The above result provides the same rate as in Corollary 4 in (Lin and Cevher, 2018) and our Corollary 13 for the Nyström setting. However, we note that Gaussian sketching involves multiplying the full $n \times n$ Gram matrix by a random Gaussian matrix, which can be impractical when dealing with large datasets. In contrast, Nyström sampling avoids constructing the full Gram matrix, requiring only a random subsampling of its columns.

6.2 Logistic loss

As already mentioned, logistic loss defined by (8) cannot be clipped according to (34) (Steinwart and Christmann, 2008). Nevertheless, we can still clip our loss $\ell(y, a)$ at $M = \log n$ so that for all $y \in \mathcal{Y}$, $a \in \mathbb{R}$ it is easy to verify that

$$\ell(y, a^{cl}) \leqslant \ell(y, a) + \frac{1}{n},\tag{49}$$

where a^{cl} denotes the clipped value of a at $\pm \log(n)$, that is

$$a^{cl} = -\log(n) \quad \text{if } a \leq -\log(n),$$

$$a^{cl} = y \quad \text{if } a \in [-\log(n), \log(n)],$$

$$a^{cl} = \log(n) \quad \text{if } a \geq \log(n).$$

The key point here is that, even though the loss is not always reduced by clipping, i.e. $\exists y \in \mathcal{Y}, a \in \mathbb{R}$ s.t. $\ell(y, a^{cl}) \nleq \ell(y, a)$, it can only increase at most of 1/n. This is important since it does not affect the resulting bounds on the excess risk. In particular, we recover the same excess risk bounds of the square loss in Theorem 12 and Corollary 13 for the logistic loss. The simple adaptation of proofs is given in Appendix D.2.

7 From surrogates to classification loss

In this section, we consider a classification task, so that $\mathcal{Y} = \{\pm 1\}$ and the natural way of measuring performances is by using the 0-1 loss, i.e. $\ell_{0-1}(y, a) := \mathbb{1}_{(-\infty,0]}(y \operatorname{sign}(a))$. Through out this section, we study how the previous bounds for surrogate losses relate to the 0-1 classification risk. In the following, we will indicate with L_{0-1} , L_{hinge} , L_{square} and $L_{logistic}$ the risks associated respectively with 0-1, hinge, square and logistic losses. Similarly, we define $L_{0-1}^* := \inf_f L_{0-1}(f)$, $L_{hinge}^* := \inf_f L_{hinge}(f)$, $L_{square}^* := \inf_f L_{square}(f)$, $L_{logistic}^* := \inf_f L_{logistic}(f)$, where the infimum is taken over all the measurable functions $f : \mathcal{H} \to \mathbb{R}$.

A key role will be played by the well-known low noise condition (Mammen and Tsybakov, 1999; Tsybakov, 2004; Massart et al., 2006). The following definition is taken from (Tsybakov, 2004):

Definition 16 Distribution P has noise exponent $0 \leq \gamma < 1$ if it satisfies one of the following conditions:

• N_{γ} : for some c > 0 and all measurable $f : \mathcal{H} \to \{\pm 1\},\$

$$\Pr[f(X)(2\eta(X) - 1) < 0] \leqslant c \left(L_{0-1}(f) - L_{0-1}^*\right)^{\gamma};$$
(50)

• $M_{\frac{\gamma}{1-\epsilon}}$: for some c > 0 and all $\epsilon > 0$,

$$\Pr\left[0 < |2\eta(X) - 1| \le \epsilon\right] \le c\epsilon^{\frac{\gamma}{1 - \gamma}};\tag{51}$$

where $\eta(X) = \Pr(Y = 1|X)$ and for $\gamma = 1$ we have that M_{∞} is equivalent to N_1 .

We will assume the following low-noise condition:

Assumption 8 (Low-noise condition) The distribution P has noise exponent $\gamma \in [0, 1]$.

Using Lemma 38 in Appendix F, when dealing with the square loss, there is a standard way of transforming its excess risk bound into the following bound on the classification risk:

Lemma 17 (Square loss) Under Assumption 8, there is a c > 0 such that for any measurable $f : \mathcal{X} \to \mathbb{R}$ we have:

$$L_{0-1}(f) - L_{0-1}^* \lesssim \left(L_{square}(f) - L_{square}^* \right)^{\frac{1}{2-\gamma}}.$$
 (52)

It is not hard to see that an analogous bound can be obtained for logistic loss.

For the hinge loss, the bound given by Lemma 37 in Appendix F cannot be improved even under low noise in Assumption 8. In fact, the low-noise assumption is directly connected with the variance bound (38) through Theorem 8.24 in (Steinwart and Christmann, 2008) (see Lemma 39 in Appendix F). In particular, if we assume a low noise condition with parameter γ , then the variance bound in Assumption 8 is always satisfied for the hinge loss with $\theta = \gamma$.

7.1 From square and logistic losses to classification loss

Starting from Theorem 12, we can now derive an upper bound for the classification risk using the results obtained for the surrogate square loss. We assume low-noise condition and exploit Lemma 17 to obtain the following theorem, where $\mathcal{A}_{square}(\lambda)$ is the approximation error, see (14), with respect the square loss and the Nyström points are sampled, as always, accordingly to ALS, see Definition 4.

Theorem 18 Under Assumptions 1 and 8 and the polynomial decay condition (29), fix $\lambda > 0$, $\alpha \gtrsim n^{-1/p}$ and $0 < \delta < 1$, then with probability at least $1 - 2\delta$:

$$L_{0-1}(\widehat{\beta}_{\lambda,m}^{cl}) - L_{0-1}^* \lesssim \left(\frac{1}{\lambda^p n} + \frac{\alpha \mathcal{A}_{square}(\lambda)}{\lambda} + \frac{\log(3/\delta)}{n} \sqrt{\frac{\mathcal{A}_{square}(\lambda)}{\lambda}} + \mathcal{A}_{square}(\lambda)\right)^{\frac{1}{2-\gamma}}.$$

Furthermore, if there exists $r \in (0,1]$ such that $\mathcal{A}_{square}(\lambda) \lesssim \lambda^r$ and choosing

 $\lambda \asymp n^{-\min\{\frac{2}{r+1},\frac{1}{r+p}\}}, \qquad \alpha \asymp n^{-\min\{\frac{2}{r+1},\frac{1}{r+p}\}}, \qquad m \gtrsim n^{\min\{\frac{2p}{r+1},\frac{p}{r+p}\}}\log n,$

then, with high probability

$$L_{0-1}(\widehat{\beta}_{\lambda,m}^{cl}) - L_{0-1}^* \lesssim n^{-\min\{\frac{2r}{(2-\gamma)(r+1)}, \frac{r}{(2-\gamma)(r+p)}\}}.$$

Once again analogous bounds hold for logistic loss, up to constant or negligible terms.

7.2 From hinge loss to classification loss

Starting from Theorem 10, we can derive another upper bound for the classification risk but using as surrogate the hinge loss. Under the low noise assumption and exploiting Lemma 39 we obtain the following theorem, where $\mathcal{A}_{\text{hinge}}(\lambda)$ is the approximation error, see (14), with respect the hinge loss.

Theorem 19 Under Assumptions 1, 8 and under polynomial decay condition (29), fix $\lambda > 0$, $\alpha \gtrsim n^{-1/p}$ and $0 < \delta < 1$, then with probability at least $1 - 2\delta$:

$$L_{0-1}(\widehat{\beta}_{\lambda,m}^{cl}) - L_{0-1}^* \lesssim \left(\frac{1}{\lambda^p n}\right)^{\frac{1}{2-p-\gamma+\gamma p}} + \sqrt{\frac{\alpha \mathcal{A}_{hinge}(\lambda)}{\lambda}} + \frac{\log(3/\delta)}{n} \sqrt{\frac{\mathcal{A}_{hinge}(\lambda)}{\lambda}} + \mathcal{A}_{hinge}(\lambda).$$

Furthermore, if there exists $r \in (0,1]$ such that $\mathcal{A}_{hinge}(\lambda) \leq \lambda^r$ and choosing

$$\lambda \asymp n^{-\min\{\frac{2}{r+1}, \frac{1}{r(2-p-\gamma+\gamma p)+p}\}}, \qquad \alpha \asymp n^{-\min\{2, \frac{r+1}{r(2-p-\gamma+\gamma p)+p}\}}, \qquad m \gtrsim n^{\min\{2p, \frac{p(r+1)}{r(2-p-\gamma+\gamma p)+p}\}}\log n_{2}$$

then, with high probability

 $L_{0-1}(\hat{\beta}_{\lambda,m}^{cl}) - L_{0-1}^* \lesssim n^{-\min\{\frac{2r}{r+1}, \frac{r}{r(2-p-\gamma+\gamma p)+p}\}}.$

Next, we will discuss the results obtained in Table 4.

	Assump	Eigen-decay	Rate	m
Square: Theorem 18	1,8	$\sigma_j \lesssim j^{-\frac{1}{p}}$	$n^{-\min\{\frac{2r}{(2-\gamma)(r+1)},\frac{r}{(2-\gamma)(r+p)}\}}$	$n^{\min\{\frac{2p}{r+1},\frac{p}{r+p}\}}$
Logistic	1,8	$\sigma_j \lesssim j^{-\frac{1}{p}}$	$n^{-\min\{\frac{2r}{(2-\gamma)(r+1)}, \frac{r}{(2-\gamma)(r+p)}\}}$	$n^{\min\{\frac{2p}{r+1},\frac{p}{r+p}\}}$
Hinge: Theorem 19	1,8	$\sigma_j \lesssim j^{-\frac{1}{p}}$	$n^{-\min\{\frac{2r}{r+1},\frac{r}{r(2-p-\gamma+\gamma p)+p}\}}$	$n^{\min\{2p,\frac{p(r+1)}{r(2-p-\gamma+\gamma p)+p}\}}$

Table 4: Comparison between the 0-1 classification risk derived from square, logistic and hinge loss under low noise condition

7.3 Discussion of the results

We compare now the two upper bounds we obtained in Theorem 18 and Theorem 19. Since

$$\min\left\{\frac{2r}{(2-\gamma)(r+1)}, \frac{r}{(2-\gamma)(r+p)}\right\} \leqslant \min\left\{\frac{2r}{r+1}, \frac{r}{r(2-p-\gamma+\gamma p)+p}\right\}$$

for all the choices of p, γ and r the bound for the classification error derived using the hinge loss can always achieve a better rate than the one derived from the square loss. On the other hand, since $\min\{\frac{2p}{r+1}, \frac{p}{r+p}\} \leq \min\{2p, \frac{p(r+1)}{r(2-p-\gamma+\gamma p)+p}\}\)$, the choice of the hinge loss results, according to our upper bounds, to be more expensive in term of m (while achieving a better rate). Therefore, we can try to compare the two rates while fixing the number of number of Nyström points selected, or, viceversa, we can fix the rate and compare the number of Nyström points needed to achieve it. The results here are less obvious and we do not have a clear winner. What appears from the analysis is that the discriminant is the choice of the low noise condition parameter γ and the r parameter, which controls the approximation error decay.

Let us fix an achievable convergence rate $O(n^{-R})$ for the classification risk. To achieve this rate we need at least $m_s = n^{R(2-\gamma)p/r}$ for square loss and $m_h = n^{R(1+r)p/r}$ for hinge loss. Since when $\gamma + r < 1$ then $m_h \leq m_s$, we have that using hinge is, according to our upper bounds, computationally *cheaper* than using the square loss (see Figure 1). This means that when the problem is hard, hinge loss seems to be also *less expensive* than the square loss (and viceversa) in terms of number of required Nyström points.

Similarly, imagine now to have some budget constraint on m so that we are not allowed to choose its optimal value: which loss will show a faster rate? Again the condition on $\gamma + r$ is the key, with the upper bound for hinge loss achieving a faster rate than the one for square loss, when $\gamma + r < 1$.

In summary, when studying the misclassification error using surrogates, the comparison between our two upper bounds obtained from hinge and square loss does not suggest an univocal better choice between the two losses for all regimes. When the problem is *hard*, i.e. slow decay of the approximation error ($\lambda \ll 1$) and/or strong noise ($\gamma \ll 1$), the upper bound for hinge loss behaves better than the one square loss; the opposite when the problem is *easy*.

8 Experiments

As mentioned in the introduction, a main of motivation for our study is showing that the computational savings can be achieved without incurring in any loss of accuracy. In this section, we complement our theoretical results investigating numerically the statistical and computational trade-offs in a relevant setting. More precisely, we report simple experiments in the context of kernel methods, considering Nyström techniques. In particular, we choose the hinge loss, hence SVM for classification. Keeping in mind Theorem 10 we expect we can match the performances of kernel-SVM using a Nyström approximation with only $m \ll n$ centers. The exact number depends on assumptions, such as the eigen-decay of the covariance operator, that might be hard to know in practice, so here we explore this empirically.

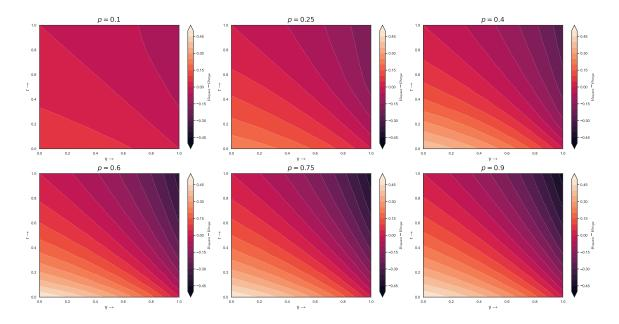


Figure 1: Comparison between the number of Nyström points needed by square and hinge loss to get a fixed common rate: the plots above show $\mu_{\text{square}} - \mu_{\text{hinge}}$, where $0 \leq \mu \leq 1$ is the exponent controlling m, i.e. $m \simeq n^{\mu}$. Light colours represent then the regimes where hinge loss is *cheaper* than square loss.

Nyström-Pegasos. Classic SVM implementations with hinge loss are based on considering a dual formulation and a quadratic programming problem (Joachims, 1998). This is the case for example, for the LibSVM library (Chang and Lin, 2011) available on Scikit-learn (Pedregosa et al., 2011). We use this implementation for comparison, but find it convenient to combine the Nyström method to a primal solver akin to (12) (see (Li et al., 2016; Hsieh et al., 2014) for the dual formulation). More precisely, we use Pegasos (Shalev-Shwartz et al., 2011) which is based on a simple and easy to use stochastic subgradient iteration[§]. We consider a procedure in two steps. First, we compute the embedding discussed in Section 4. With kernels it takes the form $x_i = (K_m^{\dagger})^{1/2}(K(x_i, \tilde{x}_1), \ldots, K(x_i, \tilde{x}_m))^T$, where $K_m \in \mathbb{R}^{m \times m}$ with $(K_m)_{ij} = K(\tilde{x}_i, \tilde{x}_j)$. Second, we use Pegasos on the embedded data. As discussed in Section 4, the total cost is $O(nm^2C_K + nm \cdot \#iter)$ in time (here iter = epoch, i.e. one epoch equals n steps of stochastic subgradient) and $O(m^2)$ in memory (needed to compute the pseudo-inverse and embedding the data in batches of size m).

Datasets & setup (see Appendix G). We consider five datasets[¶] of size $10^4 - 10^6$, challenging for standard SVMs. We use a Gaussian kernel, tuning width and regularization parameter as explained in appendix. We report classification error and for data sets with no fixed test set, we set apart 20% of the data.

Procedure. Given the accuracy achieved by K-SVM algorithm, which is our target, we increase the number of sampled Nyström points m < n as long as also Nyström-Pegasos matches that result.

Results. We compare with linear (used only as baseline) and K-SVM see Table 5. For all the datasets, the Nyström-Pegasos approach achieves comparable performances of K-SVM with much better time requirements (except for the small-size Usps). Moreover, note that K-SVM cannot be run on millions

Python implementation from https://github.com/ejlb/pegasos

[¶]Datasets available from LIBSVM website http://www.csie.ntu.edu.tw/~cjlin/libsvmtools/datasets/ and from (Jose et al., 2013) http://manikvarma.org/code/LDKL/download.html#Jose13

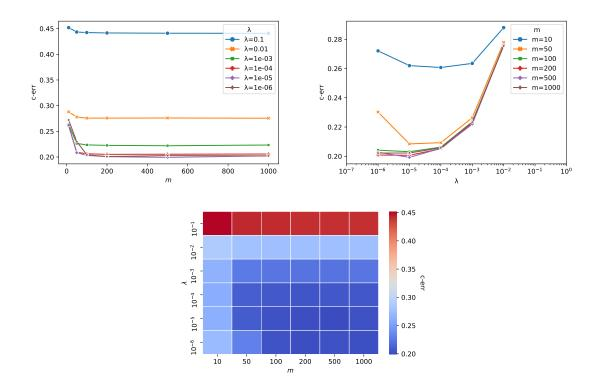


Figure 2: The graphs above are obtained from SUSY dataset: on the top left we show how c-err measure changes for different choices of λ parameter; top right figure focuses on the stability of the algorithm varying λ ; on the bottom the combined behavior is presented with a heatmap.

Table 5: Architecture: single machine with AMD EPYC 7301 16-Core Processor and 256GB of RAM. For Nyström-Pegaos, ALS sampling has been used (see (Rudi et al., 2018)) and the results are presented as mean and standard deviation deriving from 5 independent runs of the algorithm. The columns of the table report classification error, training time and prediction time (in seconds).

	LinSVM		KSVM		Nyström-Pegasos (ALS)			
Datasets	c-err	c-err	t train	t pred	c-err	t train	t pred	m
SUSY	28.1%	-	-	-	$20.0\% \pm 0.1\%$	608 ± 2	134 ± 4	2500
Mnist	12.4%	2.2%	1601	87	$2.2\%\pm0.1\%$	1342 ± 5	491 ± 32	15000
Usps	16.5%	3.1%	4.4	1.0	$3.0\%\pm0.1\%$	19.8 ± 0.1	7.3 ± 0.3	2500
Webspam	8.8%	1.1%	6044	473	$1.3\%\pm0.1\%$	2440 ± 5	376 ± 18	11500
a9a	16.5%	15.0%	114	31	$15.1\% \pm 0.1\%$	29.3 ± 0.2	1.5 ± 0.1	800
CIFAR	31.5%	19.1%	6339	213	$19.2\% \pm 0.1\%$	2408 ± 14	820 ± 47	20500

of points (SUSY), whereas Nyström-Pegasos is still fast and provides much better results than linear SVM. Further comparisons with state-of-art algorithms for SVM are left for a future work. Finally, in Figure 2 we illustrate the interplay between λ and m for the Nyström-Pegasos considering SUSY dataset. In Appendix G we compare also with results obtained using the simpler uniform sampling of the points.

Table 6: Comparison between Nyström-Pegasos (hinge loss) and Nyström-KRR (square loss) when using ALS sampling. We report the respective classification errors fixing the number of Nyström centers.

	Nyström-Pegas	sos (ALS)	Nyström-KRR (ALS)		
Datasets	c-err	m	c-err	m	
SUSY	$20.0\% \pm 0.1\%$	2500	$19.9\% \pm 0.1\%$	2500	
Mnist	$2.2\%\pm0.1\%$	15000	$2.4\%\pm0.1\%$	15000	
Usps	$3.0\%\pm0.1\%$	2500	$2.9\%\pm0.1\%$	2500	
Webspam	$1.3\%\pm0.1\%$	11500	$1.3\% \pm 0.1\%$	11500	
a9a	$15.1\% \pm 0.1\%$	800	$14.9\% \pm 0.1\%$	800	
CIFAR	$19.2\% \pm 0.1\%$	20000	$19.0\% \pm 0.1\%$	20000	

Comparison between Nyström-Pegasos and Nyström KRR We finally want to test the theoretical results discussed in Section 7.3 with real data. We compare the Nyström-Pegasos algorithm (Nyström SVM), i.e. ERM with Nyström projection when using the hinge loss as surrogate, against Nyström KRR, i.e. ERM with Nyström projection when using the square loss as surrogate. Extensive experimental analysis for Nyström KRR in regression problems can be found in Rudi et al. (2015, 2017); Meanti et al. (2020). Following the discussion in Section 7.3, here we are instead interested in comparing the two methods in classification problems. We follow the scenario described in the second part of Section 7.3, where the budget of Nyström centers m is fixed, and we compare the respective classification errors. As theory suggests there is not a clear winner between the two methods for all data distributions, as shown in Table 6. Results are always similar, with Nyström-Pegasos slightly outperforming Nyström-KRR on Mnist, while the outcome is reversed on a9a and CIFAR. Analogous results can be found in Table 7 in Appendix G.

Acknowledgments

L. R. acknowledges the financial support of the European Research Council (grant SLING 819789), the European Commission (Horizon Europe grant ELIAS 101120237), the US Air Force Office of Scientific Research (FA8655-22-1-7034), the Ministry of Education, University and Research (FARE grant ML4IP R205T7J2KP; grant BAC FAIR PE00000013 funded by the EU - NGEU) and the Center for Brains, Minds and Machines (CBMM), funded by NSF STC award CCF-1231216. This work represents only the view of the authors. The European Commission and the other organizations are not responsible for any use that may be made of the information it contains. The research by E.D.V. and L. R. has been supported by the MIUR grant PRIN 202244A7YL. The research by E.D.V. has been supported by the MIUR Excellence Department Project awarded to Dipartimento di Matematica, Universita di Genova, CUP D33C23001110001. E.D.V. is a member of the Gruppo Nazionale per l'Analisi Matematica, la Probabilità e le loro Applicazioni (GNAMPA) of the Istituto Nazionale di Alta Matematica (INdAM). This work represents only the view of the authors. The European Commission and the other organizations are not responsible for any use that may be made of the represents of the Gruppo Nazionale di Alta Matematica (INdAM). This work represents only the view of the authors. The European Commission and the other organizations are not responsible for any use that may be made of the information it contains. J.M. is supported by a grant of the French National Research Agency (ANR), "Investissements d'Avenir" (LabEx Ecodec/ANR-11-LABX-0047).

References

Radoslaw Adamczak. A tail inequality for suprema of unbounded empirical processes with applications to markov chains. Electronic Journal of Probability, 13:1000–1034, 2008.

- Ahmed Alaoui and Michael W Mahoney. Fast randomized kernel ridge regression with statistical guarantees. In Advances in Neural Information Processing Systems, pages 775–783, 2015.
- Pierre Alquier, Vincent Cottet, and Guillaume Lecué. Estimation bounds and sharp oracle inequalities of regularized procedures with lipschitz loss functions. <u>The Annals of Statistics</u>, 47(4):2117–2144, 2019.
- Francis Bach. Self-concordant analysis for logistic regression. 2010.
- Francis Bach. Sharp analysis of low-rank kernel matrix approximations. In <u>Conference on Learning</u> Theory, pages 185–209, 2013.
- Francis Bach. On the equivalence between kernel quadrature rules and random feature expansions. <u>The</u> Journal of Machine Learning Research, 18(1):714–751, 2017.
- Peter L. Bartlett and Shahar Mendelson. Rademacher and Gaussian complexities: Risk bounds and structural results. Journal of Machine Learning Research, 3(Nov):463–482, 2002.
- Peter L Bartlett, Olivier Bousquet, Shahar Mendelson, et al. Local rademacher complexities. <u>The</u> Annals of Statistics, 33(4):1497–1537, 2005.
- Peter L. Bartlett, Michael I. Jordan, and Jon D. McAuliffe. Convexity, classification, and risk bounds. Journal of the American Statistical Association, 101(473):138–156, 2006.
- Léon Bottou and Olivier Bousquet. The tradeoffs of large scale learning. In <u>Advances in neural</u> information processing systems, pages 161–168, 2008.
- Stéphane Boucheron, Gábor Lugosi, and Pascal Massart. <u>Concentration Inequalities: A Nonasymptotic</u> Theory of Independence. Oxford University Press, Oxford, 2013.
- Olivier Bousquet and André Elisseeff. Stability and generalization. Journal of machine learning research, 2(Mar):499–526, 2002.
- Stephen Boyd and Lieven Vandenberghe. Convex Optimization. Cambridge University Press, 2004.
- Daniele Calandriello and Lorenzo Rosasco. Statistical and computational trade-offs in kernel k-means. In Advances in Neural Information Processing Systems, pages 9357–9367, 2018.
- Daniele Calandriello, Alessandro Lazaric, and Michal Valko. Distributed adaptive sampling for kernel matrix approximation. In Artificial Intelligence and Statistics, pages 1421–1429. PMLR, 2017.
- Andrea Caponnetto and Ernesto De Vito. Optimal rates for the regularized least-squares algorithm. Foundations of Computational Mathematics, 7(3):331–368, 2007.
- Bernd Carl and Irmtraud Stephani. <u>Entropy</u>, compactness and the approximation of operators. Number 98. Cambridge University Press, 1990.
- Chih-Chung Chang and Chih-Jen Lin. Libsvm: A library for support vector machines. <u>ACM</u> transactions on intelligent systems and technology (TIST), 2(3):1–27, 2011.
- Michael B Cohen, Yin Tat Lee, Cameron Musco, Christopher Musco, Richard Peng, and Aaron Sidford. Uniform sampling for matrix approximation. In <u>Proceedings of the 2015 Conference on Innovations</u> in Theoretical Computer Science, pages 181–190, 2015.
- Ernesto De Vito, Lorenzo Rosasco, Andrea Caponnetto, Umberto De Giovannini, and Francesca Odone. Learning from examples as an inverse problem. Journal of Machine Learning Research, 6(May):883–904, 2005.

- Andrea Della Vecchia, Jaouad Mourtada, Ernesto De Vito, and Lorenzo Rosasco. Regularized erm on random subspaces. In <u>International Conference on Artificial Intelligence and Statistics</u>, pages 4006–4014. PMLR, 2021.
- Luc Devroye, László Györfi, and Gábor Lugosi. <u>A probabilistic theory of pattern recognition</u>, volume 31. Springer Science & Business Media, 2013.
- Petros Drineas and Michael W Mahoney. On the nyström method for approximating a gram matrix for improved kernel-based learning. journal of machine learning research, 6(Dec):2153–2175, 2005.
- Petros Drineas, Malik Magdon-Ismail, Michael W Mahoney, and David P Woodruff. Fast approximation of matrix coherence and statistical leverage. <u>Journal of Machine Learning Research</u>, 13(Dec):3475– 3506, 2012.
- Cho-Jui Hsieh, Si Si, and Inderjit S Dhillon. Fast prediction for large-scale kernel machines. In <u>Advances</u> in Neural Information Processing Systems, pages 3689–3697, 2014.
- Thorsten Joachims. Making large-scale svm learning practical. Technical report, Technical Report, 1998.
- Rie Johnson and Tong Zhang. Accelerating stochastic gradient descent using predictive variance reduction. In Advances in neural information processing systems, pages 315–323, 2013.
- Cijo Jose, Prasoon Goyal, Parv Aggrwal, and Manik Varma. Local deep kernel learning for efficient non-linear svm prediction. In International conference on machine learning, pages 486–494, 2013.
- Sham M. Kakade, Karthik Sridharan, and Ambuj Tewari. On the complexity of linear prediction: Risk bounds, margin bounds, and regularization. In <u>Advances in Neural Information Processing Systems</u> 21, pages 793–800, 2009.
- Vladimir Koltchinskii and Karim Lounici. Concentration inequalities and moment bounds for sample covariance operators. arXiv preprint arXiv:1405.2468, 2014.
- Vladimir Koltchinskii et al. Local rademacher complexities and oracle inequalities in risk minimization. The Annals of Statistics, 34(6):2593–2656, 2006.
- Samory Kpotufe and Bharath K Sriperumbudur. Kernel sketching yields kernel jl. <u>arXiv preprint</u> arXiv:1908.05818, 2019.
- Zhe Li, Tianbao Yang, Lijun Zhang, and Rong Jin. Fast and accurate refined nyström-based kernel svm. In Thirtieth AAAI Conference on Artificial Intelligence, 2016.
- Zhu Li, Jean-Francois Ton, Dino Oglic, and Dino Sejdinovic. Towards a unified analysis of random fourier features. In International Conference on Machine Learning, pages 3905–3914. PMLR, 2019.
- Junhong Lin and Volkan Cevher. Optimal rates of sketched-regularized algorithms for least-squares regression over hilbert spaces. In <u>International Conference on Machine Learning</u>, pages 3102–3111. PMLR, 2018.
- Michael W Mahoney. Randomized algorithms for matrices and data. <u>Foundations and Trends(R) in</u> Machine Learning, 3(2):123–224, 2011.
- Enno Mammen and Alexandre B. Tsybakov. Smooth discrimination analysis. <u>The Annals of Statistics</u>, 27(6):1808–1829, 1999. ISSN 00905364. URL http://www.jstor.org/stable/2673938.
- Ulysse Marteau-Ferey, Dmitrii Ostrovskii, Francis Bach, and Alessandro Rudi. Beyond least-squares: Fast rates for regularized empirical risk minimization through self-concordance. In <u>Conference on</u> Learning Theory, pages 2294–2340. PMLR, 2019.

- Pascal Massart, Élodie Nédélec, et al. Risk bounds for statistical learning. <u>The Annals of Statistics</u>, 34(5):2326–2366, 2006.
- Giacomo Meanti, Luigi Carratino, Lorenzo Rosasco, and Alessandro Rudi. Kernel methods through the roof: handling billions of points efficiently. <u>Advances in Neural Information Processing Systems</u>, 33:14410–14422, 2020.
- Ron Meir and Tong Zhang. Generalization error bounds for Bayesian mixture algorithms. <u>Journal of</u> Machine Learning Research, 4(Oct):839–860, 2003.
- Nicole Mücke, Gergely Neu, and Lorenzo Rosasco. Beating sgd saturation with tail-averaging and minibatching. In Advances in Neural Information Processing Systems, pages 12568–12577, 2019.
- Fabian Pedregosa, Gaël Varoquaux, Alexandre Gramfort, Vincent Michel, Bertrand Thirion, Olivier Grisel, Mathieu Blondel, Peter Prettenhofer, Ron Weiss, Vincent Dubourg, et al. Scikit-learn: Machine learning in python. the Journal of machine Learning research, 12:2825–2830, 2011.
- Ali Rahimi and Benjamin Recht. Random features for large-scale kernel machines. In <u>Advances in</u> neural information processing systems, pages 1177–1184, 2008.
- R Tyrrell Rockafellar. Convex analysis. Number 28. Princeton university press, 1970.
- Alessandro Rudi and Lorenzo Rosasco. Generalization properties of learning with random features. In Advances in Neural Information Processing Systems 30, pages 3215–3225, 2017.
- Alessandro Rudi, Raffaello Camoriano, and Lorenzo Rosasco. Less is more: Nyström computational regularization. In Advances in Neural Information Processing Systems, pages 1657–1665, 2015.
- Alessandro Rudi, Luigi Carratino, and Lorenzo Rosasco. Falkon: An optimal large scale kernel method. In Advances in Neural Information Processing Systems, pages 3888–3898, 2017.
- Alessandro Rudi, Daniele Calandriello, Luigi Carratino, and Lorenzo Rosasco. On fast leverage score sampling and optimal learning. In <u>Advances in Neural Information Processing Systems</u>, pages 5672– 5682, 2018.
- Mark Schmidt, Nicolas Le Roux, and Francis Bach. Minimizing finite sums with the stochastic average gradient. <u>Mathematical Programming</u>, 162(1-2):83–112, 2017.
- Bernhard Schölkopf, Ralf Herbrich, and Alex J Smola. A generalized representer theorem. In International conference on computational learning theory, pages 416–426. Springer, 2001.
- Shai Shalev-Shwartz, Ohad Shamir, Nathan Srebro, and Karthik Sridharan. Learnability, stability and uniform convergence. Journal of Machine Learning Research, 11(Oct):2635–2670, 2010.
- Shai Shalev-Shwartz, Yoram Singer, Nathan Srebro, and Andrew Cotter. Pegasos: Primal estimated sub-gradient solver for svm. Mathematical programming, 127(1):3–30, 2011.
- Alex J Smola and Bernhard Schölkopf. Sparse greedy matrix approximation for machine learning. 2000.
- Ingo Steinwart and Andreas Christmann. <u>Support vector machines</u>. Springer Science & Business Media, 2008.
- Ingo Steinwart, Don Hush, and Clint Scovel. Optimal rates for regularized least squares regression. In Proceedings of the 22nd Annual Conference on Learning Theory (COLT), pages 79–93, 2009.
- Yitong Sun, Anna Gilbert, and Ambuj Tewari. But how does it work in theory? linear svm with random features. In Advances in Neural Information Processing Systems, pages 3379–3388, 2018.

- Sofiane Tanji, Andrea Della Vecchia, François Glineur, and Silvia Villa. Snacks: a fast large-scale kernel svm solver. In 2023 European Control Conference (ECC), pages 1–6. IEEE, 2023.
- Joel A Tropp. User-friendly tail bounds for sums of random matrices. <u>Foundations of computational</u> mathematics, 12(4):389–434, 2012.
- Alexandre B. Tsybakov. Optimal aggregation of classifiers in statistical learning. <u>The Annals of</u> Statistics, 32(1):135–166, 2004.
- Roman Vershynin. <u>High-dimensional probability: An introduction with applications in data science</u>, volume 47. Cambridge university press, 2018.
- Grace Wahba. Spline models for observational data, volume 59. Siam, 1990.
- Christopher KI Williams and Matthias Seeger. Using the nyström method to speed up kernel machines. In Advances in neural information processing systems, pages 682–688, 2001.
- David P Woodruff. Sketching as a tool for numerical linear algebra. <u>arXiv preprint arXiv:1411.4357</u>, 2014.
- Tong Zhang. Learning bounds for kernel regression using effective data dimensionality. <u>Neural</u> Computation, 17(9):2077–2098, 2005.

Proof of Section 3 Α

This section is devoted to the proof of Theorems 1 and 2. With slight abuse of notation we set

$$\ell(w, z) = \ell(y, \langle w, x \rangle), \qquad z = (x, y) \in \mathcal{H} \times \mathcal{Y}, \ w \in \mathcal{H}.$$

With this notation $L(w) = \int_{\mathcal{H}\times\mathcal{Y}} \ell(w,z) dP(z)$. The following result is known, (Alquier et al., 2019, Lemma 8.1). We provide an alternative proof tailored to the Hilbert setting.

Lemma 20 Under Assumptions 1 and 2, fix R > 0 and $\tau > 0$, with probability at least $1 - \delta$,

$$\sup_{\|w\| \leq R} \left| \widehat{L}(w) - L(w) \right| < \frac{D}{\sqrt{n}} \left(GRC \|\Sigma\|^{\frac{1}{2}} \left(\sqrt{r_{\Sigma}} + \sqrt{\log(4/\delta)} \right) + \ell_0 \sqrt{\log(4/\delta)} \right), \tag{53}$$

where D > 0 is an absolute numerical constant and $r_{\Sigma} = \text{Tr}\Sigma/||\Sigma||$ is the effective rank of Σ . Furthermore, for each $w \in \mathcal{H}$, $\widehat{L}(w) - L(w)$ is a sub-gaussian centered real random variable and

$$\|\widehat{L}(w) - L(w)\|_{\psi_2} \leq \frac{2}{\sqrt{n}} (\ell_0 + CG \| \langle X, w \rangle \|_2).$$
(54)

Proof In the proof D denotes an absolute numerical constant, whose value can change from line to line. Fix $w \in \mathcal{H}$ and define the centered real random variable

$$Z_w = \ell(Y, \langle X, w \rangle) - \mathbb{E}[\ell(Y, \langle X, w \rangle)].$$

We claim that, for any pair $w, w' \in \mathcal{H}$

$$||Z_w - Z_{w'}||_{\psi_2} \leq 2CG ||\langle X, w - w' \rangle||_2,$$
 (55)

where $||Z_w - Z_{w'}||_{\psi_2}$ is defined by (29). Indeed, for all $p \ge 1$, recalling that $||\xi||_p = \mathbb{E}[|\xi|^p]^{\frac{1}{p}}$, then triangular inequality and continuity of expectation give

$$\begin{aligned} \|Z_w - Z_{w'}\|_p &\leq \|\ell(Y, \langle X, w \rangle) - \ell(Y, \langle X, w' \rangle)\|_p + \|\ell(Y, \langle X, w \rangle) - \ell(Y, \langle X, w' \rangle)\|_1 \\ &\leq 2\|\ell(Y, \langle X, w \rangle) - \ell(Y, \langle X, w' \rangle)\|_p \\ &\leq 2G\|\langle X, w - w' \rangle)\|_p \leq 2GC\sqrt{p}\|\langle X, w - w' \rangle)\|_2 \end{aligned}$$

where the last two inequalities are consequence of (6) and (2), respectively. Hence

$$\sup_{p \ge 2} \frac{\|Z_w - Z_{w'}\|_p}{\sqrt{p}} \le 2GC \|\langle X, w - w' \rangle\|_2$$

so that (55) is clear. Furthermore, since

$$\left(\widehat{L}(w) - L(w)\right) - \left(\widehat{L}(w') - L(w')\right) = \frac{1}{n} \sum_{i=1}^{n} \left(\left(\ell(Y_i, \langle X_i, w \rangle) - \mathbb{E}[\ell(Y_i, \langle X_i, w \rangle)]\right) - \left(\ell(Y_i, \langle X_i, w' \rangle) - \mathbb{E}[\ell(Y_i, \langle X_i, w' \rangle)]\right)\right)$$

is a sum of independent sub-gaussian random variables distributed as $(Z_w - Z'_w)/n$, then by rotational invariance theorem (Vershynin, 2018, Proposition 2.6.1)

$$\|(\widehat{L}(w) - L(w)) - (\widehat{L}(w') - L(w'))\|_{\psi_2} \leqslant \frac{D}{\sqrt{n}} \|Z_w - Z_{w'}\|_{\psi_2} \leqslant \frac{D}{\sqrt{n}} CG\|\langle X, w - w' \rangle \|_2,$$
(56)

where the last inequality is a consequence of (55) and D is an absolute constant. Consider \mathcal{H} as a metric space with respect to the metric

$$d(w, w') = \| \langle X, w - w' \rangle \|_2$$

where without loss of generality we assume that Σ is injective, then (56) states that the centered random process $(\hat{L}(w) - L(w))_{w \in \mathcal{H}}$ has sub-gaussian increments and the generic chaining tail bound (Vershynin, 2018, Theorem 8.5.5) implies that, with probability at least $1 - 2e^{-\tau}$,

$$\sup_{\boldsymbol{w},\boldsymbol{w}'\in B_R} \left| (\widehat{L}(\boldsymbol{w}) - L(\boldsymbol{w})) - (\widehat{L}(\boldsymbol{w}') - L(\boldsymbol{w}')) \right| \leq \frac{D}{\sqrt{n}} CG\left(\sqrt{\tau} \operatorname{diam}(B_R) + \gamma_2(B_R)\right),$$
(57)

where $B_R = \{w \in \mathcal{H} : ||w|| \leq R\}$, diam (B_R) and $\gamma_2(B_R)$ are the diamater with respect to the metric d and the Talagrand's γ_2 functional of B_R , (Vershynin, 2018, Definition 8.5.1).

Let G be the Gaussian random vector in \mathcal{H} with covariance Σ , which always exists since Σ is a trace class operator. Talagrand's majorizing measure theorem (Vershynin, 2018, Theorem 8.6.1) implies that

$$\gamma_2(B_R) \leqslant D\mathbb{E}[\sup_{w \in B_R} \langle G, w \rangle] = \mathbb{E}[\sup_{w \in B_R} |\langle G, w \rangle|] = R \mathbb{E}[||G||] \leqslant R \mathbb{E}[||G||^2]^{\frac{1}{2}} = R \operatorname{Tr}(\Sigma)^{\frac{1}{2}},$$

where the first equality is due to the fact that B_R is symmetric, the second inequality is a consequence of Jansen inequality and the last equality by definition of G. Furthermore, the definition of d gives that

$$\operatorname{diam}(B_R) \leqslant 2R \|\Sigma\|^{\frac{1}{2}}.$$

Plugin these last two bounds in (57), it holds that

$$\sup_{w' \in B_R} \left| (\widehat{L}(w) - L(w)) - (\widehat{L}(w') - L(w')) \right| \leq \frac{D}{\sqrt{n}} CGR(\sqrt{\tau} \|\Sigma\|^{\frac{1}{2}} + \operatorname{Tr}(\Sigma)^{\frac{1}{2}}).$$
(58)

with high probability. Finally, observe that

w

$$|\ell(Y,0) - \mathbb{E}[\ell(Y,0)])| \leq 2 \sup_{y \in Y} \ell(y,0) = 2\ell_0,$$

by (6), and

$$\widehat{L}(0) - L(0) = \frac{1}{n} \sum_{i=1}^{n} (\ell(Y_i, 0) - \mathbb{E}[\ell(Y_i, 0)])$$

so that Hoeffding's inequality (Boucheron et al., 2013) implies that, with probability $1 - 2e^{-\tau}$,

$$|\widehat{L}(0) - L(0)| \leq 2\ell_0 \sqrt{\frac{2\tau}{n}}.$$
(59)

Finally, since

$$\sup_{w \in B_R} |\widehat{L}(w) - L(w)| \leq \sup_{w \in B_R} |\widehat{L}(w) - L(w) - (\widehat{L}(0) - L(0))| + |\widehat{L}(0) - L(0)|$$

bounds (58) and (59) give (53) with $4 \exp(-\tau) = \delta$. Bound (56) with w' = 0 implies (54).

This result cannot be readily applied to \hat{w}_{λ} , since its norm $\|\hat{w}_{\lambda}\|$ is itself random. Observe that, by definition and by Assumption 2,

$$\lambda \|\widehat{w}_{\lambda}\|^{2} \leqslant \widehat{L}_{\lambda}(\widehat{w}_{\lambda}) \leqslant \widehat{L}_{\lambda}(0) = \widehat{L}(0) \leqslant \sup_{y \in \mathcal{Y}} \ell(y, 0) = \ell_{0},$$

so that $\|\widehat{w}_{\lambda}\| \leq \sqrt{\ell_0/\lambda}$. One could in principle apply this bound on \widehat{w}_{λ} , but this would yield a suboptimal dependence on λ and thus a suboptimal rate.

The next step in the proof is to make the bound of Lemma 20 valid for all norms R, so that it can be applied to the random quantity $R = \|\widehat{w}_{\lambda}\|$. This is done in Lemma 21 below though a union bound.

Lemma 21 Under Assumptions 1 and 2, $\forall w \in \mathcal{H}$, with probability $1 - \delta$:

$$L(w) - \widehat{L}(w) \leqslant \frac{DGC \|\Sigma\|^{\frac{1}{2}} (1 + \|w\|) \sqrt{r_{\Sigma}}}{\sqrt{n}} + \frac{D}{\sqrt{n}} \Big(GC \|\Sigma\|^{\frac{1}{2}} (1 + \|w\|) + \ell_0 \Big) \sqrt{\log(2 + \log_2(1 + \|w\|)) + \log(1/\delta)}.$$

Proof Fix $\delta \in (0,1)$. For $p \ge 1$, let $R_p := 2^p$ and $\delta_p = \delta/(p(p+1))$. By Lemma 20, one has for every $p \ge 1$,

$$\mathbb{P}\bigg(\sup_{\|w\|\leqslant R_p} \Big[L(w) - \widehat{L}(w)\Big] \geqslant \frac{D}{\sqrt{n}} \Big(GR_p C \|\Sigma\|^{\frac{1}{2}} \big(\sqrt{r_{\Sigma}} + \sqrt{\log(1/\delta_p)}\big) + \ell_0 \sqrt{\log(1/\delta_p)}\Big)\bigg) \leqslant \delta_p.$$

Collecting the terms containing δ_p and taking a union bound over $p \ge 1$ while using that $\sum_{p \ge 1} \delta_p = \delta$ and $\delta_p \ge \delta^2/(p+1)^2$, we get:

$$\mathbb{P}\left(\exists p \ge 1, \sup_{\|w\| \le R_p} \left[L(w) - \widehat{L}(w) \right] \ge \frac{D}{\sqrt{n}} \left(GR_p C \|\Sigma\|^{\frac{1}{2}} \left(\sqrt{r_{\Sigma}} + \sqrt{\log \frac{p+1}{\delta}} \right) + \ell_0 \sqrt{\log \frac{p+1}{\delta}} \right) \right) \le \delta.$$

Now, for $w \in \mathcal{H}$, let $p = \lceil \log_2(1 + ||w||) \rceil$; then, $1 + ||w|| \leq R_p = 2^p \leq 2(1 + ||w||)$, so $||w|| \leq R_p$. Hence, $\forall w \in \mathcal{H}$, with probability $1 - \delta$:

$$\begin{split} L(w) - \widehat{L}(w) &\leqslant \frac{DGC \|\Sigma\|^{\frac{1}{2}} (1 + \|w\|) \sqrt{r_{\Sigma}}}{\sqrt{n}} + \frac{D}{\sqrt{n}} \sqrt{\log \frac{p+1}{\delta}} \Big(GC \|\Sigma\|^{\frac{1}{2}} (1 + \|w\|) + \ell_0 \Big) \\ &\leqslant \frac{DGC \|\Sigma\|^{\frac{1}{2}} (1 + \|w\|) \sqrt{r_{\Sigma}}}{\sqrt{n}} + \\ &+ \frac{D}{\sqrt{n}} \Big(GC \|\Sigma\|^{\frac{1}{2}} (1 + \|w\|) + \ell_0 \Big) \sqrt{\log(2 + \log_2(1 + \|w\|)) + \log(1/\delta)} \\ &\leqslant \delta. \end{split}$$

This is precisely the desired bound.

We are now able to prove the two theorems.

Proof [Proof of Theorem 1] Since the bound of Lemma 21 holds simultaneously for all $w \in \mathcal{H}$, one can apply it to \widehat{w}_{λ} ; using the inequality $\|\widehat{w}_{\lambda}\| \leq \sqrt{\ell_0/\lambda} \leq (1+\ell_0/\lambda)/2$ to bound the log log term, this gives with probability $1-\delta$,

$$L(\widehat{w}_{\lambda}) - \widehat{L}(\widehat{w}_{\lambda}) \leqslant \frac{DGC \|\Sigma\|^{\frac{1}{2}} (1 + \|\widehat{w}_{\lambda}\|) \sqrt{r_{\Sigma}}}{\sqrt{n}} + \frac{D}{\sqrt{n}} \Big(GC \|\Sigma\|^{\frac{1}{2}} (1 + \|\widehat{w}_{\lambda}\|) + \ell_0 \Big) \sqrt{\log(1 + \log_2(3 + \ell_0/\lambda)) + \log(1/\delta)}.$$
(60)

Now, let $K = K_{\lambda,\delta} = \sqrt{\log(1 + \log_2(3 + \ell_0/\lambda)) + \log(1/\delta)}$. Eq (60) writes

$$L(\widehat{w}_{\lambda}) - \widehat{L}(\widehat{w}_{\lambda}) \leqslant \frac{DGC \|\Sigma\|^{\frac{1}{2}} (1 + \|\widehat{w}_{\lambda}\|) \sqrt{r_{\Sigma}}}{\sqrt{n}} + \frac{DK}{\sqrt{n}} \Big(GC \|\Sigma\|^{\frac{1}{2}} (1 + \|\widehat{w}_{\lambda}\|) + \ell_0 \Big)$$
(61)

Using that $ab \leq \lambda a^2 + b^2/(4\lambda)$ for $a, b \geq 0$, one can then write

$$L(\widehat{w}_{\lambda}) \leq \widehat{L}(\widehat{w}_{\lambda}) + \sqrt{r_{\Sigma}} \frac{DGC \|\Sigma\|^{\frac{1}{2}} (1 + \|\widehat{w}_{\lambda}\|)}{\sqrt{n}} + K \frac{DGC \|\Sigma\|^{\frac{1}{2}} (1 + \|\widehat{w}_{\lambda}\|)}{\sqrt{n}} + \frac{DK\ell_{0}}{\sqrt{n}}$$

$$\leq \widehat{L}(\widehat{w}_{\lambda}) + (\sqrt{r_{\Sigma}} + K) \frac{DGC \|\Sigma\|^{\frac{1}{2}} \|\widehat{w}_{\lambda}\|}{\sqrt{n}} + (\sqrt{r_{\Sigma}} + K) \frac{DGC \|\Sigma\|^{\frac{1}{2}}}{\sqrt{n}} + \frac{DK\ell_{0}}{\sqrt{n}}$$

$$\leq \widehat{L}(\widehat{w}_{\lambda}) + \lambda \|\widehat{w}_{\lambda}\|^{2} + \frac{D^{2}G^{2}C^{2}(\sqrt{r_{\Sigma}} + K)^{2}\|\Sigma\|}{4\lambda n} + (\sqrt{r_{\Sigma}} + K) \frac{DGC \|\Sigma\|^{\frac{1}{2}}}{\sqrt{n}} + \frac{DK\ell_{0}}{\sqrt{n}}$$

$$\leq \widehat{L}(w_{\lambda}) + \lambda \|w_{\lambda}\|^{2} + \frac{D^{2}G^{2}C^{2}(\sqrt{r_{\Sigma}} + K)^{2}\|\Sigma\|}{4\lambda n} + (\sqrt{r_{\Sigma}} + K) \frac{DGC \|\Sigma\|^{\frac{1}{2}}}{\sqrt{n}} + \frac{DK\ell_{0}}{\sqrt{n}}$$

$$(62)$$

where (62) holds by definition of \hat{w}_{λ} . Now, using again Lemma 20 for $||w_{\lambda}||$ we have that, with probability $1 - \delta$:

$$\widehat{L}(w_{\lambda}) - L(w_{\lambda}) < \frac{D}{\sqrt{n}} \Big(GC \|\Sigma\|^{\frac{1}{2}} \|w_{\lambda}\| \left(\sqrt{r_{\Sigma}} + \sqrt{\log(4/\delta)}\right) + \ell_0 \sqrt{\log(4/\delta)} \Big).$$

Combining this inequality with (62) with a union bound, with probability $1 - 2\delta$:

$$L(\widehat{w}_{\lambda}) < L(w_{\lambda}) + \lambda \|w_{\lambda}\|^{2} + \frac{D^{2}G^{2}C^{2}(\sqrt{r_{\Sigma}} + K)^{2}\|\Sigma\|}{4\lambda n} + (\sqrt{r_{\Sigma}} + K)\frac{DGC\|\Sigma\|^{\frac{1}{2}}}{\sqrt{n}} + \frac{DK\ell_{0}}{\sqrt{n}} + \frac{DGC\|\Sigma\|^{\frac{1}{2}}\|w_{\lambda}\|\left(\sqrt{r_{\Sigma}} + \sqrt{\log(4/\delta)}\right)}{\sqrt{n}} + \frac{D\ell_{0}\sqrt{\log(4/\delta)}}{\sqrt{n}}.$$
(63)

Since again $ab \leq \lambda a^2 + b^2/(4\lambda)$, then

$$\frac{DGC\|\Sigma\|^{\frac{1}{2}} \|w_{\lambda}\| \left(\sqrt{r_{\Sigma}} + \sqrt{\log(1/\delta)}\right)}{\sqrt{n}} \leq \lambda \|w_{\lambda}\|^{2} + \frac{D^{2}G^{2}C^{2}\|\Sigma\| \left(\sqrt{r_{\Sigma}} + \sqrt{\log(4/\delta)}\right)^{2}}{4\lambda n}$$
$$\leq \mathcal{A}(\lambda) + \frac{D^{2}G^{2}C^{2}\|\Sigma\| \left(\sqrt{r_{\Sigma}} + \sqrt{\log(4/\delta)}\right)^{2}}{4\lambda n}$$

so that (63) implies, with probability $1 - 2\delta$:

$$L(\widehat{w}_{\lambda}) - \inf_{w \in \mathcal{H}} L(w) < 2\mathcal{A}(\lambda) + \frac{D^2 G^2 C^2 \|\Sigma\| ((\sqrt{r_{\Sigma}} + K)^2 + (\sqrt{r_{\Sigma}} + \sqrt{\log(4/\delta)})^2)}{4\lambda n} + \frac{DGC(\sqrt{r_{\Sigma}} + K) \|\Sigma\|^{\frac{1}{2}} +}{\sqrt{n}} + D\ell_0(K + \sqrt{\log(4/\delta)})$$

After replacing δ by $\delta/2$, we get bound (15).

Proof [Proof of Theorem 2] Assume that $w_* = \arg \min_{w \in \mathcal{H}} L(w)$ exists. Then, by definition of w_{λ} ,

$$L(w_{\lambda}) + \lambda \|w_{\lambda}\|^2 \leq L(w_*) + \lambda \|w_*\|^2.$$

In addition, $||w_{\lambda}|| \leq ||w_*||$, since otherwise having $||w_*|| < ||w_{\lambda}||$ and $L(w_*) \leq L(w_{\lambda})$ would imply $L(w_*) + \lambda ||w_*||^2 < L(w_{\lambda}) + \lambda ||w_{\lambda}||^2$, contradicting the above inequality. Since $L(w_*) = \inf_{\mathcal{H}} L$, it follows from (63) that, with probability $1 - 2\delta$,

$$L(\widehat{w}_{\lambda}) < L(w_{*}) + \lambda \|w_{*}\|^{2} + \frac{D^{2}G^{2}C^{2}(\sqrt{r_{\Sigma}} + K)^{2}\|\Sigma\|}{4\lambda n} + \frac{DGC(\sqrt{r_{\Sigma}} + K)\|\Sigma\|^{\frac{1}{2}} + DK\ell_{0}}{\sqrt{n}} + \frac{DGC\|\Sigma\|^{\frac{1}{2}} \|w_{*}\|\left(\sqrt{r_{\Sigma}} + \sqrt{\log(4/\delta)}\right)}{\sqrt{n}} + \frac{D\ell_{0}\sqrt{\log(4/\delta)}}{\sqrt{n}}$$
(64)

The bound (64) precisely corresponds to the desired bound (16) after replacing δ by $\delta/2$. In particular, tuning $\lambda \simeq (DGCK \|\Sigma\|^{1/2} / \|w_*\|) \sqrt{\log(1/\delta)/n}$ yields

$$L(\widehat{w}_{\lambda}) - L(w_{*}) \lesssim \frac{\{DGC \|\Sigma\|^{1/2} \|w_{*}\|\}\{\log \log n + \sqrt{\log(1/\delta)}\}}{\sqrt{n}}$$

Omitting the log log *n* term, this bound essentially scales as $\widetilde{O}(DGC \|\Sigma\|^{1/2} \|w_*\|\sqrt{\log(1/\delta)/n})$.

B Proof of Section 4

In order to prove Theorem 6, we need to previously extend Lemma 7 in (Rudi et al., 2015) to subgaussian random variables.

Lemma 22 Fix $\delta > 0$ and a (T, α_0) -approximate leverage scores $(\tilde{l}_i(\alpha))_{i=1}^n$ with confidence $\delta > 0$. Given $\alpha > \alpha_0$, let $\{\tilde{x}_1, \ldots, \tilde{x}_m\}$ be the Nyström points selected according to Definition 4 and set $\mathcal{B}_m = \operatorname{span}\{\tilde{x}_1, \ldots, \tilde{x}_m\}$. Under Assumption 1, with probability at least $1 - \delta$:

$$\left\| (I - \mathcal{P}_{\mathcal{B}_m}) \Sigma^{1/2} \right\|^2 \leq \left\| (I - \mathcal{P}_{\mathcal{B}_m}) (\Sigma + \alpha \mathbf{I})^{1/2} \right\|^2 \leq 3\alpha,$$
(65)

provided that

$$n \gtrsim d_{\alpha} \vee \log(5/\delta) \tag{66}$$

$$m \gtrsim d_{\alpha} \log(\frac{10n}{\delta}).$$
 (67)

Furthermore, if the spectrum of Σ satisfies the decay conditions (29) (polynomial decay) or (30) (exponential decay), it is enough to assume that

$$n \gtrsim \log(5/\delta)$$
 $\alpha \gtrsim n^{-1/p}$ $m \gtrsim \alpha^{-p} \log(\frac{10n}{\delta})$ polynomial decay (68)

$$n \gtrsim \log(5/\delta)$$
 $\alpha \gtrsim e^{-n}$ $m \gtrsim \log(1/\alpha)\log(\frac{10n}{\delta})$ exponential decay (69)

Proof Exploiting sub-gaussianity, the various terms are bounded differently. In particular, to bound β_1 we refer to Theorem 9 in (Koltchinskii and Lounici, 2014), obtaining with probability at least $1 - \delta$

$$\beta_1(\alpha) \lesssim \max\left\{\sqrt{\frac{d_\alpha}{n}}, \sqrt{\frac{\log(1/\delta)}{n}}\right\}.$$
(70)

As regards β_3 term we apply Proposition 23 below to get with probability greater than $1 - 3\delta$

$$\beta_3(\alpha) \leqslant \frac{2\log\frac{2n}{\delta}}{3m} + \sqrt{\frac{32T^2d_\alpha\log\frac{2n}{\delta}}{m}}$$

for $n \ge 2C^2 \log(1/\delta)$.

Finally, taking a union bound we have with probability at least $1-5\delta$

$$\begin{split} \beta(\alpha) \lesssim \max\left\{ \sqrt{\frac{d_{\alpha}}{n}}, \sqrt{\frac{\log(\frac{1}{\delta})}{n}} \right\} + \\ &+ \left(1 + \max\left\{ \sqrt{\frac{d_{\alpha}}{n}}, \sqrt{\frac{\log(\frac{1}{\delta})}{n}} \right\} \right) \left(\frac{2\log\frac{2n}{\delta}}{3m} + \sqrt{\frac{32T^2d_{\alpha}\log\frac{2n}{\delta}}{m}} \right) \lesssim 1 \end{split}$$

when $n \gtrsim d_{\alpha} \lor \log(1/\delta)$ and $m \gtrsim d_{\alpha} \log \frac{2n}{\delta}$. See (Rudi et al., 2015) to conclude the proof of the first claim. Assume now (29) or (30). The second claim is consequence of Proposition 34 or Proposition 35.

We can proceed now with the proof of Theorem 6: **Proof** [Proof of Theorem 6] We recall the notation.

$$\mathcal{B}_m = \operatorname{span}\{\tilde{x}_1, \dots, \tilde{x}_m\}, \qquad \widehat{\beta}_\lambda = \operatorname*{arg\,min}_{w \in \mathcal{B}_m} \widehat{L}(w), \qquad w_* = \operatorname*{arg\,min}_{w \in \mathcal{H}} L(w)$$

and $\mathcal{P}_m = \mathcal{P}_{\mathcal{B}_m}$ the orthogonal projector operator onto \mathcal{B}_m .

In order to bound the excess risk of $\hat{\beta}_{\lambda}$, we decompose the error as follows:

$$L(\widehat{\beta}_{\lambda}) - L(w_{*}) \leq \left| L(\widehat{\beta}_{\lambda}) - \widehat{L}(\widehat{\beta}_{\lambda}) - \lambda \|\widehat{\beta}_{\lambda}\|_{\mathcal{H}}^{2} \right| + \left| \widehat{L}(\widehat{\beta}_{\lambda}) + \lambda \|\widehat{\beta}_{\lambda}\|_{\mathcal{H}}^{2} - \widehat{L}(\mathcal{P}_{m}w_{*}) - \lambda \|\mathcal{P}_{m}w_{*}\|_{\mathcal{H}}^{2} \right| + \left| \widehat{L}(\mathcal{P}_{m}w_{*}) - L(\mathcal{P}_{m}w_{*}) \right| + \left| L(\mathcal{P}_{m}w_{*}) - L(w_{*}) \right| + \lambda \|\mathcal{P}_{m}w_{*}\|_{\mathcal{H}}^{2}$$
(71)

To bound the first term $\left|L(\widehat{\beta}_{\lambda}) - \widehat{L}(\widehat{\beta}_{\lambda}) - \lambda \|\widehat{\beta}_{\lambda}\|_{\mathcal{H}}^{2}\right|$ we apply Lemma 21 for $\widehat{\beta}_{\lambda}$ and we get

$$L(\widehat{\beta}_{\lambda}) - \widehat{L}(\widehat{\beta}_{\lambda}) \leqslant \frac{DGC(\sqrt{r_{\Sigma}} + K) \|\Sigma\|^{\frac{1}{2}} (1 + \|\widehat{\beta}_{\lambda}\|)}{\sqrt{n}} + \frac{DK\ell_{0}}{\sqrt{n}}$$

with $K = K_{\lambda,\delta} = \sqrt{\log(1 + \log_2(3 + \ell_0/\lambda)) + \log(1/\delta)}$ as in (61). Now since $xy \leq \lambda x^2 + y^2/(4\lambda)$, we can write

$$\frac{DGC(\sqrt{r_{\Sigma}} + K)\|\widehat{\beta}_{\lambda}\|\|\Sigma\|^{\frac{1}{2}}}{\sqrt{n}} \leqslant \lambda \|\widehat{\beta}_{\lambda}\|^{2} + \frac{D^{2}G^{2}C^{2}(\sqrt{r_{\Sigma}} + K)^{2}\|\Sigma\|}{\lambda n}$$
(72)

hence,

$$\left| L(\widehat{\beta}_{\lambda}) - \widehat{L}(\widehat{\beta}_{\lambda}) - \lambda \|\widehat{\beta}_{\lambda}\|^{2} \right| \leq \frac{D^{2}G^{2}C^{2}(\sqrt{r_{\Sigma}} + K)^{2}\|\Sigma\|}{\lambda n} + \frac{DGC(\sqrt{r_{\Sigma}} + K)\|\Sigma\|^{\frac{1}{2}}}{\sqrt{n}} + \frac{DK\ell_{0}}{\sqrt{n}}, \quad (73)$$

Term $\left|\widehat{L}(\widehat{\beta}_{\lambda}) + \lambda \|\widehat{\beta}_{\lambda}\|_{\mathcal{H}}^{2} - \widehat{L}(\mathcal{P}_{m}w_{*}) - \lambda \|\mathcal{P}_{m}w_{*}\|_{\mathcal{H}}^{2}\right|$ is less or equal than 0.

As regards term $\left|\widehat{L}(\mathcal{P}_m w_*) - L(\mathcal{P}_m w_*)\right|$, since \mathcal{P}_m is a projection $\|\mathcal{P}_m w_*\| \leq \|w_*\|$, so that with probability at least $1 - \delta$:

$$\left| \widehat{L}(\mathcal{P}_m w_*) - L(\mathcal{P}_m w_*) \right| \leq \sup_{\|w\| \leq \|w_*\|} \left(\left| \widehat{L}(w) - L(w) \right| \right) \\ < \frac{D}{\sqrt{n}} \left(GC \|w_*\| \|\Sigma\|^{\frac{1}{2}} \left(\sqrt{r_{\Sigma}} + \sqrt{\log(4/\delta)} \right) + \ell_0 \sqrt{\log(4/\delta)} \right).$$
(74)

where in the sup in the left hand side is taken over all possible Nyström points and the second inequality is the content of Lemma 20 where the role of L and \overline{L} is interchanged.

Finally, term $|L(\mathcal{P}_m w_*) - L(w_*)|$ can be rewritten as

$$|L(\mathcal{P}_{m}w_{*}) - L(w_{*})| \leq G \int |\langle w, \mathcal{P}_{m}w_{*} \rangle - \langle w, w_{*} \rangle |dP_{X}(w)$$

$$\leq G \left(\int |\langle w, (I - \mathcal{P}_{m})w_{*} \rangle |^{2} dP_{X}(w) \right)^{\frac{1}{2}}$$

$$= G \langle \Sigma(I - \mathcal{P}_{m})w_{*}, (I - \mathcal{P}_{m})w_{*} \rangle^{\frac{1}{2}}$$

$$= G ||\Sigma^{1/2}(I - \mathcal{P}_{m})w_{*}||_{\mathcal{H}}$$

$$\leq G ||\Sigma^{1/2}(I - \mathcal{P}_{m})|||w_{*}||_{\mathcal{H}}$$

$$= G ||(I - \mathcal{P}_{m})\Sigma^{1/2}|||w_{*}||_{\mathcal{H}} \leq G\sqrt{3\alpha}||w_{*}||, \qquad (76)$$

where the last bound is a consequence of Lemma 22 and it holds true with probability at least $1 - \delta$. Putting the pieces together we finally get the result in Theorem 6 by replacing δ with $\delta/3$.

Proof [Proof of Theorem. 7] Under polynomial decay assumption (29), the claim is a consequence of Theorem 6 with Proposition 34 with $\beta = 1/p$ so that

$$m \gtrsim d_{\alpha} \log n, \qquad d_{\alpha} \lesssim \alpha^{-p}, \qquad m \asymp n^p (\log n)^{1-p}$$

$$\tag{77}$$

Under exponential decay assumption (30), the claim is a consequence of Theorem 6 with Proposition 35 so that

$$m \gtrsim d_{\alpha} \log n, \qquad d_{\alpha} \lesssim \log(1/\alpha), \qquad m \asymp \log^2 n$$
(78)

Proof [Proof of Theorem 9] The proof is given by decomposing the excess risk as in (71) where \mathcal{P}_m is replaced by $\mathcal{P}_{\mathcal{B}}$, (73) bounds term A, (74) bounds term B and (75) and 33 bound term C.

C Proofs of Section 5

The following proposition provides a bound on the empirical effective dimension $d_{\alpha}(\widehat{\Sigma}) = \operatorname{Tr}(\widehat{\Sigma}_{\alpha}^{-1}\widehat{\Sigma})$ in terms of the correspondent population quantity $d_{\alpha} = \operatorname{Tr}((\Sigma_{\alpha} + \alpha I)^{-1}\Sigma)$.

Proposition 23 Let X, X_1, \ldots, X_n be iid C-sub-gaussian random variables in \mathcal{H} . For any $\delta > 0$ and $n \ge 2C^2 \log(1/\delta)$, then the following hold with probability $1 - \delta$

$$d_{\alpha}(\widehat{\Sigma}) \leqslant 16d_{\alpha} \tag{79}$$

Proof Let V_{α} be the space spanned by eigenvectors of Σ with corresponding eigenvalues $\alpha_j \ge \alpha$, and call D_{α} its dimension. Notice that $D_{\alpha} \le 2d_{\alpha}$ since $d_{\alpha} = \text{Tr}((\Sigma_{\alpha} + \alpha I)^{-1}\Sigma) = \sum \frac{\alpha_i}{\alpha_i + \alpha}$, where in the sum we have D_{α} terms greater or equal than 1/2.

Let $X = X_1 + X_2$, where X_1 is the orthogonal projection of X on the space V_{α} , we have

$$\widehat{\Sigma} = \widehat{\Sigma}_1 + \widehat{\Sigma}_2 + \frac{1}{n} \sum_{i=1}^n (X_{1,i} X_{2,i}^\top + X_{2,i} X_{1,i}^\top) \preccurlyeq 2(\widehat{\Sigma}_1 + \widehat{\Sigma}_2)$$
(80)

Now, since the function $g: t \mapsto \frac{t}{t+\alpha}$ is sub-additive (meaning that $g(t+t') \leq g(t) + g(t')$), denoting $d_{\alpha}(\Sigma) = \operatorname{Tr} g(\Sigma) = \operatorname{Tr}((\Sigma_{\alpha} + \alpha \operatorname{I})^{-1}\Sigma)$,

$$d_{\alpha}(\widehat{\Sigma}) \leq 2(d_{\alpha}(\widehat{\Sigma}_{1}) + d_{\alpha}(\widehat{\Sigma}_{2}))$$
(81)

and, since $(\widehat{\Sigma}_1 + \alpha)^{-1} \widehat{\Sigma}_1 \preccurlyeq I_{V_{\alpha}}$,

$$\operatorname{Tr}((\widehat{\Sigma}_{\alpha} + \alpha \operatorname{I})^{-1}\widehat{\Sigma}) \leqslant 2D_{\alpha} + \frac{2\operatorname{Tr}(\widehat{\Sigma}_{2})}{\alpha} = 4d_{\alpha} + \frac{2\operatorname{Tr}(\widehat{\Sigma}_{2})}{\alpha}$$
(82)

Now,

$$\operatorname{Tr}(\widehat{\Sigma}_2) = \frac{1}{n} \sum_{i=1}^n \|X_{2,i}\|^2$$

It thus suffices establish concentration for averages of the random variable $||X_2||^2$.

Since X is sub-gaussian then $||X_2||^2$ is sub-exponential. In fact, since X is C-sub-gaussian then

$$\|\langle v, X \rangle\|_{\psi_2} \leqslant C \|\langle v, X \rangle\|_{L_2} \qquad \forall v \in \mathcal{H}$$
(83)

and given that $\langle v, \mathcal{P}X \rangle = \langle \mathcal{P}v, X \rangle$ with \mathcal{P} an orthogonal projection, then also X_2 is C-sub-gaussian. Now take e_i the orthonormal basis of V composed by the eigenvectors of $\Sigma_2 = \mathbb{E}[X_2 X_2^T]$, then

$$\left\| \|X_2\|^2 \right\|_{\psi_1} = \left\| \sum_i \langle X_2, e_i \rangle^2 \right\|_{\psi_1} \leqslant \sum_i \left\| \langle X_2, e_i \rangle^2 \right\|_{\psi_1}$$
(84)

$$= \sum_{i} \|\langle X_2, e_i \rangle\|_{\psi_2}^2 \leqslant C^2 \|\langle X_2, e_i \rangle\|_{L_2}^2$$
(85)

$$= C^{2} \sum_{i} \alpha_{i} = C^{2} \operatorname{Tr} [\Sigma_{2}] = C^{2} \mathbb{E} \left[\|X_{2}\|^{2} \right]$$
(86)

so $||X_2||^2$ is $C^2 \mathbb{E} \left[||X_2||^2 \right]$ -sub-exponential. Note that $\mathbb{E} ||X_2||^2 = \mathbb{E} [\operatorname{Tr}(X_2 X_2^{\top})] = \operatorname{Tr}(\Sigma_2) \leq 2\alpha d_{\alpha}(\Sigma)$, in fact

$$d_{\alpha} = \sum_{i=1}^{\infty} \frac{\alpha_i}{\alpha_i + \alpha} \geqslant \sum_{i:\alpha_i < \alpha} \frac{\alpha_i}{\alpha_i + \alpha} \geqslant \sum_{i:\alpha_i < \alpha} \frac{\alpha_i}{2\alpha} = \frac{\operatorname{Tr}(\Sigma_2)}{2\alpha}$$
(87)

Hence, we can apply then Bernstein inequality for sub-exponential scalar variables (see Theorem 2.10 in (Boucheron et al., 2013)), with parameters ν and c given by

$$n\mathbb{E}\left[\|X_2\|^4\right] \leqslant \underbrace{4nC^2\alpha^2 d_\alpha^2(\Sigma)}_{\nu} \tag{88}$$

$$= C\alpha d_{\alpha} \tag{89}$$

where we used the bound on the moments of a sub-exponential variable (see (Vershynin, 2018)). With high probability (82) becomes

c

$$d_{\alpha}(\widehat{\Sigma}) \leqslant 8d_{\alpha} + \frac{4Cd_{\alpha}\sqrt{2\log(1/\delta)}}{\sqrt{n}} + \frac{2Cd_{\alpha}\log(1/\delta)}{n} \leqslant 16d_{\alpha}$$

$$\tag{90}$$

for $n \ge 2C^2 \log(1/\delta)$.

From (Adamczak, 2008) Theorem 4 we write a concentration inequality we will use in the following, corresponding to the simplified Talagrand's inequality in Theorem 7.5 of (Steinwart and Christmann, 2008) but for sub-exponential random variables:

Theorem 24 (Theorem 4 in (Adamczak, 2008)) Let X, X_1, \ldots, X_n be *i.i.d.* random variables with values in a measurable space (S, \mathcal{B}) and let \mathcal{F} be a countable class of measurable functions $f: S \to \mathbb{R}$. Assume that $\mathbb{E}f(X) = 0$ and $\|\sup_f |f(X)|\|_{\psi_1} < \infty$ for every $f \in \mathcal{F}$. Let

$$Z = \sup_{f \in \mathcal{F}} \left| \frac{1}{n} \sum_{i=1}^{n} f(X_i) \right|$$

 $and \ define$

$$\sigma^{2} = \sup_{f \in \mathcal{F}} \mathbb{E}f\left(X\right)^{2}.$$

Then, for all $\tau > 0$ and $\eta > 0$, we have

$$\mathbb{P}\left(Z \ge (1+\eta)\mathbb{E}Z + \frac{K_1 \left\|\sup_{f \in \mathcal{F}} |f(X)|\right\|_{\psi_1} (2+\tau)}{n} + \sqrt{\frac{3(1+\tau)\sigma^2}{n}}\right) \leqslant e^{-\tau}$$
(91)

where $K_1 = K_1(\delta, \eta)$.

Similarly to (Steinwart and Christmann, 2008), we define the quantity

$$g_{w,r} := \frac{h_w - \mathbb{E}h_w}{\lambda \|w\|^2 + \mathbb{E}h_w + r}, \quad w \in \mathcal{H}, \quad r > 0$$

$$\tag{92}$$

(Note that in (Steinwart and Christmann, 2008) they define $-g_{w,r}$). Our plan is to apply Theorem 24 to $g_{\widehat{w}_0,r}$, with $\widehat{w}_0 \in \mathcal{B}_m \subseteq \mathcal{H}$ and $\|\widehat{w}_0\| \leq \|w_*\|$.

Corollary 25 Under the hypothesis of Theorem 24, for all $\tau > 0$ we have

$$\sup_{w \in \mathcal{H}, \|w\| \leq \|w_*\|} \frac{\widehat{\mathbb{E}}h_w - \mathbb{E}h_w}{\lambda \|w\|^2 + \mathbb{E}h_w + r} < 2\mathbb{E}_{D \sim \mathbb{P}^n} \sup_{w \in \mathcal{H}, \|w\| \leq \|w_*\|} \frac{\widehat{\mathbb{E}}h_w - \mathbb{E}h_w}{\lambda \|w\|^2 + \mathbb{E}h_w + r} + \sqrt{\frac{3V(1+\tau)}{nr^{2-\theta}}} + 2GK_1 \|w_*\| \frac{(C\sqrt{2\mathrm{Tr}\Sigma} + \mathbb{E} \|X\|)(2+\tau)}{nr}$$
(93)

Proof In Theorem 24, we take

$$Z = \sup_{w \in \mathcal{H}, \|w\| \leqslant R} \left| \frac{1}{n} \sum_{i=1}^{n} g_{w,r} \left(X_i \right) \right|.$$
(94)

We have also that, using the second inequality of Lemma 7.1 in (Steinwart and Christmann, 2008) and taking $\theta > 0$, $q := \frac{2}{2-\theta}$, $q' := \frac{2}{\theta}$, a := r, and $b := \mathbb{E}h_w \neq 0$:

$$\mathbb{E}g_{w,r}^{2} \leqslant \frac{\mathbb{E}h_{w}^{2}}{\left(\lambda \left\|w\right\|^{2} + \mathbb{E}h_{w} + r\right)^{2}} \leqslant \frac{(2-\theta)^{2-\theta}\theta^{\theta}\mathbb{E}h_{w}^{2}}{4r^{2-\theta}\left(\mathbb{E}h_{w}\right)^{\theta}} \leqslant Vr^{\theta-2} = \sigma^{2}$$

Moreover,

$$\begin{split} \left\| \sup_{w \in \mathcal{H}, \|w\| \leq \|w_*\|} |g_{w,r} \left(X \right)| \right\|_{\psi_1} &= \left\| \sup_{w \in \mathcal{H}, \|w\| \leq \|w_*\|} \left| \frac{h_w \left(X \right) - \mathbb{E}h_w}{\lambda \|w\|^2 + \mathbb{E}h_w + r} \right| \right\|_{\psi_1} \\ &\leq \frac{1}{r} \left\| \sup_{w \in \mathcal{H}, \|w\| \leq \|w_*\|} |h_w - \mathbb{E}h_w \left(X \right)| \right\|_{\psi_1} \\ &= \frac{1}{r} \left\| \sup_{w \in \mathcal{H}, \|w\| \leq \|w_*\|} |\ell(\langle w, X \rangle, Y) - \ell(\langle w_*, X \rangle, Y) - \mathbb{E}[\ell(\langle w, X \rangle, Y) - \ell(\langle w_*, X \rangle, Y)] \right\|_{\psi_1} \\ &\leq \frac{1}{r} \left\| \sup_{w \in \mathcal{H}, \|w\| \leq \|w_*\|} |\ell(\langle w, X \rangle, Y) - \ell(\langle w_*, X \rangle, Y)| + \sup_{w \in \mathcal{H}, \|w\| \leq \|w_*\|} |\mathbb{E}[\ell(\langle w, X \rangle, Y) - \ell(\langle w_*, X \rangle, Y)] \right\|_{\psi_1} \\ &\leq \frac{1}{r} \left\| G \sup_{w \in \mathcal{H}, \|w\| \leq \|w_*\|} |\langle w - w_*, X \rangle| + G \sup_{w \in \mathcal{H}, \|w\| \leq \|w_*\|} \mathbb{E}\left| \langle w - w_*, X \rangle \right| \right\|_{\psi_1} \\ &\leq \frac{1}{r} \left\| 2G \|w_*\| \|X\| + 2G \|w_*\| \mathbb{E}\|X\| \right\|_{\psi_1} = \frac{2G \|w_*\|}{r} \left\| \|X\| + \mathbb{E}\|X\| \right\|_{\psi_1} \\ &\leq \frac{2G \|w_*\|}{r} \left\| \|X\| + \mathbb{E}\|X\| \right\|_{\psi_2} \leq \frac{2G \|w_*\| \left(C\sqrt{2\operatorname{Tr}\Sigma} + \mathbb{E}\|X\|\right)}{r} \end{split}$$

where last inequality derives from the fact that ||X|| is sub-gaussian since, given an orthonormal basis e_i ,

$$\begin{split} \left| \left\| X \right\| \right\|_{\psi_{2}}^{2} \leqslant \left\| \left\| X \right\|^{2} \right\|_{\psi_{1}} &= \left\| \sum_{i} \left\langle X, e_{i} \right\rangle^{2} \right\|_{\psi_{1}} \leqslant \sum_{i} \left\| \left\langle X, e_{i} \right\rangle^{2} \right\|_{\psi_{1}} \\ &\leqslant 2 \sum_{i} \left\| \left\langle X, e_{i} \right\rangle \right\|_{\psi_{2}}^{2} \leqslant 2C^{2} \left\| \left\langle X, e_{i} \right\rangle \right\|_{L_{2}}^{2} = 2C^{2} \operatorname{Tr} \left[\Sigma \right] \end{split}$$

Applying Theorem 24 with $\eta = 1$ we get the result.

We now adapt Theorem 7.23 in (Steinwart and Christmann, 2008) to our setting:

Theorem 26 Under assumptions 1, 2, 4 and 3, the covariance matrix satisfies the polynomial decay condition (29), and the Bernstein conditions (37)–(38) hold true. Fix a closed subspace $\widehat{\mathcal{F}}$ of \mathcal{H} and set

$$w_{\widehat{\mathcal{F}},\lambda} = \operatorname*{argmin}_{w\in\widehat{\mathcal{F}}} \left(\widehat{L}(w) + \lambda \|w\|^2 \right) \qquad \lambda > 0.$$
(95)

Choose $\widehat{w}_0 \in \widehat{\mathcal{F}}$, fix $\delta > 0$, then with probability at least $1 - \delta$

$$\lambda \|\widehat{w}_{\mathcal{F},\lambda}\|^2 + L(\widehat{w}_{\mathcal{F},\lambda}^{cl}) - L(f_*) \leqslant 7 \left(\lambda \|\widehat{w}_0\|^2 + L(\widehat{w}_0) - L(f_*)\right) + K_3 \left(\frac{a^{2p}}{\lambda^p n}\right)^{\frac{1}{2-p-\vartheta+\vartheta_p}} + 2\left(\frac{72V\log(3/\delta)}{n}\right)^{\frac{1}{2-\vartheta}} + 16GK_1 \|w_*\| \frac{(C\sqrt{2\operatorname{Tr}\Sigma} + \mathbb{E} \|X\|)(2+\log(3/\delta))}{n}$$
(96)

where the constant a only depends on (29) and $K_3 \ge 1$ only depends on p, M, B, ϑ , and V.

Proof The proof mimics the one of Theorem 7.23 (Steinwart and Christmann, 2008), with some major differences.

We start recalling that Theorem 15 in (Steinwart et al., 2009) shows that that the decay condition (29) is equivalent to condition (7.48) of Theorem 7.23, which is given in terms of entropy numbers e_j , see Lemma 36. Note that the constant a is defined by the bound (7.48). Using this remark, the above assumptions let us upper bound the empirical Rademacher complexity of \mathcal{H}_r in term of a function $\varphi_n(r)$ defined as in (Steinwart and Christmann, 2008) (see pag. 267). Thus, the result comes from the application of Steinwart's Theorem 7.20, with the key difference that our X is not bounded but sub-gaussian and that \hat{w}_0 here is not deterministic but depends on the data.

As a consequence, in order to control the quantity $\mathbb{E}h_{\widehat{w}_0} - \mathbb{E}h_{\widehat{w}_0}$ we cannot simply apply a Bernstein's inequality for sub-gaussian but we need to use the more refined Corollary 25. In particular, we mimic the reasoning to derive (Steinwart and Christmann, 2008, eq. (7.44)), but where Talagrand's inequality for bounded random variables is replaced by our Theorem 24 for sub-exponential ones and in the specific case of Corollary 25.

We split the error as in (Steinwart and Christmann, 2008, eq. (7.39)),

$$\lambda \left\|\widehat{w}_{\lambda}\right\|^{2} + \mathbb{E}h_{\widehat{w}_{\lambda}^{cl}} \leqslant (\lambda \left\|\widehat{w}_{0}\right\|^{2} + \mathbb{E}h_{\widehat{w}_{0}}) + (\widehat{\mathbb{E}}h_{\widehat{w}_{0}} - \mathbb{E}h_{\widehat{w}_{0}}) + (\mathbb{E}h_{\widehat{w}_{\lambda}^{cl}} - \widehat{\mathbb{E}}h_{\widehat{w}_{\lambda}^{cl}})$$
(97)

and we start with controlling the term $\mathbb{E}h_{\widehat{w}_0} - \mathbb{E}h_{\widehat{w}_0}$.

Exploiting the definition of $g_{w,r}$ in (92), we know that for all the $w \in \mathcal{H}$ with $||w|| \leq ||w_*||$ and r > 0we can apply Corollary 25. In particular, since $\widehat{w}_0 \in \mathcal{B}_m \subseteq \mathcal{H}$, the bound in the Corollary is valid also for \widehat{w}_0 , i.e

$$\frac{\widehat{\mathbb{E}}h_{\widehat{w}_{0}} - \mathbb{E}h_{\widehat{w}_{0}}}{\lambda \|\widehat{w}_{0}\|^{2} + \mathbb{E}h_{\widehat{w}_{0}} + r} < 2\mathbb{E}_{D\sim\mathbb{P}^{n}} \frac{\widehat{\mathbb{E}}h_{\widehat{w}_{0}} - \mathbb{E}h_{\widehat{w}_{0}}}{\lambda \|\widehat{w}_{0}\|^{2} + \mathbb{E}h_{\widehat{w}_{0}} + r} + \sqrt{\frac{3V(1+\tau)}{nr^{2-\theta}}} + 2GK_{1} \|w_{*}\| \frac{(C\sqrt{2\mathrm{Tr}\Sigma} + \mathbb{E}\|X\|)(2+\tau)}{nr}.$$
(98)

Using symmetrization (see Prop. 7.10 in (Steinwart and Christmann, 2008)) we have

$$\mathbb{E}_{D\sim\mathbb{P}^{n}} \sup_{w\in\mathcal{B}_{m,r}, \|w\|\leq\|w_{*}\|} \left|\widehat{\mathbb{E}}h_{w} - \mathbb{E}h_{w}\right| \leq \mathbb{E}_{D\sim\mathbb{P}^{n}} \sup_{w\in\mathcal{H}_{r}, \|w\|\leq\|w_{*}\|} \left|\widehat{\mathbb{E}}h_{w} - \mathbb{E}h_{w}\right| \leq 2\mathbb{E}_{D\sim\mathbb{P}^{n}} \widehat{\mathrm{Rad}}(\mathcal{H}_{r}, n) \leq 2\varphi_{n}(r).$$
(99)

Peeling by Steinwart's Theorem 7.7 together with $\mathcal{H}_r = \{ w \in \mathcal{H} : \lambda \|w\|^2 + \mathbb{E}h_w \leq r \}$ hence gives

$$\mathbb{E}_{D\sim\mathbb{P}^n} \sup_{w\in\mathcal{B}_m, \|w\|\leqslant\|w_*\|} \left|\widehat{\mathbb{E}}g_{w,r}\right| \leqslant \mathbb{E}_{D\sim\mathbb{P}^n} \sup_{w\in\mathcal{H}, \|w\|\leqslant\|w_*\|} \left|\widehat{\mathbb{E}}g_{w,r}\right| \leqslant \frac{8\varphi_n(r)}{r}$$
(100)

Putting all together we get w.h.p.

$$\widehat{\mathbb{E}}h_{\widehat{w}_{0}} - \mathbb{E}h_{\widehat{w}_{0}} < (\lambda \|\widehat{w}_{0}\|^{2} + \mathbb{E}h_{\widehat{w}_{0}}) \left(\frac{10\varphi_{n}(r)}{r} + \sqrt{\frac{3V(1+\tau)}{nr^{2-\theta}}} + 2GK_{1} \|w_{*}\| \frac{(C\sqrt{2\mathrm{Tr}\Sigma} + \mathbb{E} \|X\|)(2+\tau)}{nr}\right) + 10\varphi_{n}(r) + \sqrt{\frac{3V(1+\tau)r^{\theta}}{n}} + 2GK_{1} \|w_{*}\| \frac{(C\sqrt{2\mathrm{Tr}\Sigma} + \mathbb{E} \|X\|)(2+\tau)}{n}$$
(101)

As regards the term $\mathbb{E}h_{w_{\lambda}^{cl}} - \widehat{\mathbb{E}}h_{w_{\lambda}^{cl}}$ we proceed as in (Steinwart and Christmann, 2008). We finally obtain, for $\widehat{w}_0 \in \mathcal{B}_m$ with $\|\widehat{w}_0\| \leq \|w_*\|$ and with $r \geq r_{\mathcal{B}_m}^* \geq r_{\mathcal{H}}^*$, w.h.p.

$$\begin{split} \lambda \|\widehat{w}_{\lambda}\|^{2} + \mathbb{E}h_{\widehat{w}_{\lambda}^{cl}} &< \left(\lambda \|\widehat{w}_{0}\|^{2} + \mathbb{E}h_{\widehat{w}_{0}}\right) + \\ &+ \left(\lambda \|\widehat{w}_{0}\|^{2} + \mathbb{E}h_{\widehat{w}_{0}}\right) \left(\frac{10\varphi_{n}(r)}{r} + \sqrt{\frac{3V(1+\tau)}{nr^{2-\theta}}} + 2GK_{1} \|w_{*}\| \frac{(C\sqrt{2\mathrm{Tr}\Sigma} + \mathbb{E} \|X\|)(2+\tau)}{nr}\right) + \\ &+ 10\varphi_{n}(r) + \sqrt{\frac{3V(1+\tau)r^{\theta}}{n}} + 2GK_{1} \|w_{*}\| \frac{(C\sqrt{2\mathrm{Tr}\Sigma} + \mathbb{E} \|X\|)(2+\tau)}{n} + \\ &+ \left(\lambda \|\widehat{w}_{\lambda}\|^{2} + \mathbb{E}h_{\widehat{w}_{\lambda}^{cl}}\right) \left(\frac{10\varphi_{n}(r)}{r} + \sqrt{\frac{2V\tau}{nr^{2-\theta}}} + \frac{28B\tau}{3nr}\right) \\ &+ 10\varphi_{n}(r) + \sqrt{\frac{2V\tau r^{\theta}}{n}} + \frac{28B\tau}{3n} \end{split}$$
(102)

which replaces (7.44) in (Steinwart and Christmann, 2008). Observe now that $r \ge 30\varphi_n(r)$ implies $10\varphi_n(r)r^{-1} \le 1/3$ and $10\varphi_n(r) \le r/3$. Moreover, $r \ge 1/3$ $\left(\frac{72V(1+\tau)}{n}\right)^{1/(2-\theta)}$ yields

$$\left(\frac{2V\tau}{nr^{2-\theta}}\right)^{1/2} \leqslant \frac{1}{6}$$
 and $\left(\frac{2V\tau r^{\theta}}{n}\right)^{1/2} \leqslant \frac{r}{6}$

and

$$\left(\frac{3V(1+\tau)}{nr^{2-\theta}}\right)^{1/2} \leqslant \frac{1}{4} \quad \text{and} \quad \left(\frac{2V(1+\tau)r^{\theta}}{n}\right)^{1/2} \leqslant \frac{r}{4}$$

In addition $n \ge 72(1+\tau), V \ge B^{2-\theta}$, and $r \ge \left(\frac{72V(1+\tau)}{n}\right)^2$ imply

$$\frac{28B\tau}{3nr} = \frac{7}{54} \cdot \frac{72\tau}{n} \cdot \frac{B}{r} \leqslant \frac{7}{54} \cdot \left(\frac{72\tau}{n}\right)^{\frac{1}{2-\theta}} \cdot \frac{V^{\frac{1}{2-\theta}}}{r} \leqslant \frac{7}{54}$$

and $\frac{28B\tau}{3n} \leqslant \frac{7r}{54}$. Finally $r \ge 8GK_1 \|w_*\| \frac{(C\sqrt{2\text{Tr}\Sigma} + \mathbb{E}\|X\|)(2+\tau)}{n}$ gives

$$2GK_1 \|w_*\| \frac{(C\sqrt{2}\mathrm{Tr}\Sigma + \mathbb{E} \|X\|)(2+\tau)}{nr} \leqslant \frac{1}{4}$$

and

$$2GK_1 \|w_*\| \frac{(C\sqrt{2\operatorname{Tr}\Sigma} + \mathbb{E} \|X\|)(2+\tau)}{n} \leqslant \frac{r}{4}$$

We finally obtain

$$\lambda \|\widehat{w}_{\lambda}\|^{2} + \mathbb{E}h_{\widehat{w}_{\lambda}^{cl}} < \frac{11}{6} \left(\lambda \|\widehat{w}_{0}\|^{2} + \mathbb{E}h_{\widehat{w}_{0}}\right) + \frac{79}{54}r + \epsilon + \frac{17}{27} \left(\lambda \|\widehat{w}_{\lambda}\|^{2} + \mathbb{E}h_{\widehat{w}_{\lambda}^{cl}}\right)$$

$$\leq 5 \left(\lambda \|\widehat{w}_{0}\|^{2} + \mathbb{E}h_{\widehat{w}_{0}}\right) + 2r$$
(103)

with

$$r > \max\left\{30\varphi_n(r), \left(\frac{72V\tau}{n}\right)^{\frac{1}{2-\vartheta}}, 8GK_1 \|w_*\| \frac{(C\sqrt{2\mathrm{Tr}\Sigma} + \mathbb{E} \|X\|)(2+\tau)}{n}, r_{\mathcal{H}}^*\right\}$$

Remark 27 Notice that the same reasoning can be applied in Section 5 in the more general framework where w_* does not exist. In that case w_* will be replaced by $w_{\lambda} := \arg \min_{w \in \mathcal{H}} L(w) + \lambda \|w\|^2$, with $||w_{\lambda}|| \leq \sqrt{\frac{\mathcal{A}(\lambda)}{\lambda}}.$

We are now ready to prove our main result:

Proof [Proof of Theorem 10, polynomial decay] Applying Theorem 26 in the general case of Remark 27, with the choice $\widehat{\mathcal{F}} = \mathcal{B}_m$ and $\widehat{w}_0 = \mathcal{P}_{\mathcal{B}_m} w_{\lambda}$, we rewrite (96) as:

$$\begin{split} \lambda \|\widehat{\beta}_{\lambda,m}\|^{2} + L(\widehat{\beta}_{\lambda,m}^{cl}) - L(f_{*}) &\leq 7(\lambda \|\mathcal{P}_{\mathcal{B}_{m}}w_{\lambda}\|^{2} + L(\mathcal{P}_{\mathcal{B}_{m}}w_{\lambda}) - L(f_{*})) + K_{3}\left(\frac{a^{2p}}{\lambda^{p}n}\right)^{\frac{1}{2-p-\theta+\theta_{p}}} + \\ &+ 2\left(\frac{72V\log(3/\delta)}{n}\right)^{\frac{1}{2-\theta}} + 16GK_{1} \|w_{\lambda}\| \frac{(C\sqrt{2\operatorname{Tr}\Sigma} + \mathbb{E} \|X\|)(2+\log(3/\delta))}{n} \\ &\leq 7(\lambda \|\mathcal{P}_{\mathcal{B}_{m}}w_{\lambda}\|^{2} + L(\mathcal{P}_{\mathcal{B}_{m}}w_{\lambda}) - L(w_{\lambda}) + L(w_{\lambda}) - L(f_{*})) + K_{3}\left(\frac{a^{2p}}{\lambda^{p}n}\right)^{\frac{1}{2-p-\theta+\theta_{p}}} + \\ &+ 2\left(\frac{72V\log(3/\delta)}{n}\right)^{\frac{1}{2-\theta}} + 16GK_{1}\frac{(C\sqrt{2\operatorname{Tr}\Sigma} + \mathbb{E} \|X\|)(2+\log(3/\delta))}{n}\sqrt{\frac{\mathcal{A}(\lambda)}{\lambda}} \\ &\leq 7(L(\mathcal{P}_{\mathcal{B}_{m}}w_{\lambda}) - L(w_{\lambda}) + \lambda \|w_{\lambda}\|^{2} + L(w_{\lambda}) - L(f_{*})) + K_{3}\left(\frac{a^{2p}}{\lambda^{p}n}\right)^{\frac{1}{2-p-\theta+\theta_{p}}} + \\ &+ 2\left(\frac{72V\log(3/\delta)}{n}\right)^{\frac{1}{2-\theta}} + 16GK_{1}\frac{(C\sqrt{2\operatorname{Tr}\Sigma} + \mathbb{E} \|X\|)(2+\log(3/\delta))}{n}\sqrt{\frac{\mathcal{A}(\lambda)}{\lambda}} \\ &= 7\mathcal{A}(\lambda) + 7(L(\mathcal{P}_{\mathcal{B}_{m}}w_{\lambda}) - L(w_{\lambda})) + K_{3}\left(\frac{a^{2p}}{\lambda^{p}n}\right)^{\frac{1}{2-p-\theta+\theta_{p}}} + 2\left(\frac{72V\log(3/\delta)}{n}\right)^{\frac{1}{2-\theta}} + \\ &+ 16GK_{1}\frac{(C\sqrt{2\operatorname{Tr}\Sigma} + \mathbb{E} \|X\|)(2+\log(3/\delta))}{n}\sqrt{\frac{\mathcal{A}(\lambda)}{\lambda}} \end{split}$$
(104)

where we used the fact that $||w_{\lambda}|| \leq \sqrt{\mathcal{A}(\lambda)/\lambda}$. We can deal with the term $L(\mathcal{P}_{\mathcal{B}_m}w_{\lambda}) - L(w_{\lambda})$ as in (75) (but where we use Lemma 22 instead of Lemma 7 in (Rudi et al., 2015) to exploit sub-gaussianity), so that for $\alpha \gtrsim n^{-1/p}$ with probability greater than $1 - \delta$

$$L(\mathcal{P}_{\mathcal{B}_m}w_{\lambda}) - L(w_{\lambda}) \leqslant K_2 G \sqrt{\alpha} \|w_{\lambda}\| \leqslant K_2 G \sqrt{\alpha} \sqrt{\frac{\mathcal{A}(\lambda)}{\lambda}}$$
(105)

for some universal constant $K_2 > 0$. We finally obtain with probability greater than $1 - 2\delta$:

$$\lambda \|\widehat{\beta}_{\lambda,m}\|_{\mathcal{H}}^{2} + L(\widehat{\beta}_{\lambda,m}^{cl}) - L(f_{*}) \leq 7\mathcal{A}(\lambda) + 7K_{2}G\sqrt{\frac{\alpha\mathcal{A}(\lambda)}{\lambda}} + K_{3}\left(\frac{a^{2p}}{\lambda^{p}n}\right)^{\frac{1}{2-p-\theta+\theta_{p}}} + 2\left(\frac{72V\log(3/\delta)}{n}\right)^{\frac{1}{2-\theta}} + 16GK_{1}\frac{(C\sqrt{2\mathrm{Tr}\Sigma} + \mathbb{E}\,\|X\|)(2+\log(3/\delta))}{n}\sqrt{\frac{\mathcal{A}(\lambda)}{\lambda}} \qquad (106)$$

which proves the first claim.

The following corollary provides the optimal rates.

Corollary 28 Fix $\delta > 0$. Under the Theorem 10 and the source condition

$$\mathcal{A}(\lambda) \leqslant A_0 \lambda^r$$

for some $r \in (0, 1]$, set

$$\lambda \simeq n^{-\min\{\frac{2}{r+1}, \frac{1}{r(2-p-\theta+\theta_p)+p}\}}$$
(107)

$$\alpha \asymp n^{-\min\{2, \frac{r+1}{r(2-p-\theta+\theta p)+p}\}} \tag{108}$$

$$m \gtrsim n^{\min\{2p, \frac{p(r+1)}{r(2-p-\theta+\theta_p)+p}\}}$$
 (109)

with probability at least $1-2\delta$:

$$\lambda \|\widehat{\beta}_{\lambda,m}\|^2 + L(\widehat{\beta}_{\lambda,m}^{cl}) - L(f_*) \lesssim n^{-\min\{\frac{2r}{r+1}, \frac{r}{r(2-p-\theta+\theta_p)+p}\}}$$
(110)

Proof Lemma 22 with Proposition 34 gives

$$m \gtrsim d_{\alpha} \log(n/\delta), \qquad d_{\alpha} \lesssim \alpha^{-p} \qquad \alpha \asymp \frac{\log^{1/p}(n/\delta)}{m^{1/p}}$$
 (111)

Lemma A.1.7 in (Steinwart and Christmann, 2008) with r = 2, $1/\gamma = (2 - p - \theta + \theta p)$, $\alpha = p$, $\beta = r$ shows that the choice of λ , α and m given by (107)–(109) provides the optimal rate.

Notice that $\alpha \simeq n^{-\min\{2, \frac{r+1}{r(2-p-\theta+\theta p)+p}\}}$ is compatible with condition $\alpha \gtrsim d_{\alpha} \simeq n^{-1/p}$ in Lemma 22. When we are in the well-specified case, i.e. w_* exists, we have the following results (see Section 5.1).

Corollary 29 Fix $\lambda > 0$, $\alpha \gtrsim n^{-1/p}$ and $0 < \delta < 1$. Under Assumptions 1, 2, 6, 7 (with $\theta = 1$) and polynomial decay condition (29), then, with probability at least $1 - 2\delta$:

$$L(\widehat{\beta}_{\lambda,m}^{cl}) - L(w_*) \lesssim \frac{1}{\lambda^p n} + \lambda \|w_*\|^2 + \sqrt{\alpha} \|w_*\|$$
(112)

provided that n and m are large enough.

Proof The proof mimics the proof of Theorem 10 (a) where in (96) we choose $\widehat{w}_0 = \mathcal{P}_{\mathcal{B}_m} w_*$ Hence (96) with $\theta = 1$ reads

$$\lambda \|\widehat{\beta}_{\lambda,m}\|^{2} + L(\widehat{\beta}_{\lambda,m}^{cl}) - L(w_{*}) \leq 7(\lambda \|\mathcal{P}_{\mathcal{B}_{m}}w_{*}\|^{2} + L(\mathcal{P}_{\mathcal{B}_{m}}w_{*}) - L(w_{*})) + K_{3}\frac{a^{2p}}{\lambda^{p}n} + \\ + 144V\frac{\log(3/\delta)}{n} + 16GK_{1} \|w_{*}\| \frac{(C\sqrt{2\operatorname{Tr}\Sigma} + \mathbb{E} \|X\|)(2 + \log(3/\delta))}{n} \\ \leq 7\lambda \|w_{*}\|^{2} + 7(L(\mathcal{P}_{\mathcal{B}_{m}}w_{*}) - L(w_{*})) + K_{3}\frac{a^{2p}}{\lambda^{p}n} + 144V\frac{\log(3/\delta)}{n} + \\ + 16GK_{1} \|w_{*}\| \frac{(C\sqrt{2\operatorname{Tr}\Sigma} + \mathbb{E} \|X\|)(2 + \log(3/\delta))}{n}$$
(113)

We can deal with the term $L(\mathcal{P}_{\mathcal{B}_m}w_*) - L(w_*)$ as in (75), so that for $\alpha \gtrsim n^{-1/p}$ with probability greater than $1 - \delta$

$$L(\mathcal{P}_{\mathcal{B}_m}w_*) - L(w_*) \leqslant K_2 G \sqrt{\alpha} \|w_*\|$$

for some $K_2 > 0$. Hence, with probability at least $1 - 2\delta$:

$$\lambda \|\widehat{\beta}_{\lambda,m}\|^{2} + L(\widehat{\beta}_{\lambda,m}^{cl}) - L(w_{*}) \leqslant 7\lambda \|w_{*}\|^{2} + 7K_{2}G\sqrt{\alpha}\|w_{*}\| + K_{3}\frac{a^{2p}}{\lambda^{p}n} + 144V\frac{\log(3/\delta)}{n} + 16GK_{1}\|w_{*}\|\frac{(C\sqrt{2\mathrm{Tr}\Sigma} + \mathbb{E}\|X\|)(2 + \log(3/\delta))}{n}$$
(114)

which proves the claim.

And, similarly to Corollary 28, we obtain the optimal rate presented in Eq. 42.

Corollary 30 Fix $\delta > 0$. Under the assumptions of Theorem 10 (a), when the variance bound (38) holds true with the optimal paratemer $\theta = 1$ and the model is well-specified, i.e. r = 1, set

$$\lambda \asymp n^{-\frac{1}{1+p}} \tag{115}$$

$$\alpha \asymp n^{-\frac{2}{1+p}} \tag{116}$$

$$m \gtrsim n^{\frac{2p}{1+p}} \log n \tag{117}$$

then, for ALS sampling, with probability at least $1-2\delta$:

$$\lambda \|\widehat{\beta}_{\lambda,m}\|_{\mathcal{H}}^2 + L(\widehat{\beta}_{\lambda,m}^{cl}) - L(w_*) \lesssim \|w_*\| \left(\frac{1}{n}\right)^{\frac{1}{1+p}}.$$
(118)

Notice that $\alpha \simeq n^{-\frac{2}{1+p}}$ is compatible with condition $\alpha \gtrsim d_{\alpha} \simeq n^{-1/p}$ in Lemma 22.

C.1 Excess risk under exponential decay

As regards exponential decay, given the discussion in Appendix E, we have a different bound on the empirical Rademacher complexity of \mathcal{H}_r . In particular, we obtain $\varphi_n(r) := C_1 \sqrt{\frac{V}{n}} \log_2\left(\frac{1}{\lambda}\right) \sqrt{r} + C_2 \frac{\log_2^2(1/\lambda)}{n}$ and we modify Theorem 26 in the case of exponential decay using the following Lemma:

Lemma 31 When

$$r = C_3 \frac{\log_2^2(1/\lambda)}{n} + \left(\frac{72V\tau}{n}\right)^{\frac{1}{2-\vartheta}} + 8GK_1 \|w_*\| \frac{(C\sqrt{2\mathrm{Tr}\Sigma} + \mathbb{E} \|X\|)(2+\tau)}{n}$$

 $we\ have$

$$r \ge \max\left\{30\varphi_n(r), \left(\frac{72V\tau}{n}\right)^{\frac{1}{2-\vartheta}}, 8GK_1 \|w_*\| \frac{(C\sqrt{2\mathrm{Tr}\Sigma} + \mathbb{E} \|X\|)(2+\tau)}{n}\right\}$$

We can finally prove the second part of Theorem 10 under exponential decay: **Proof** [Proof of Theorem 10, exponential decay] We follow exactly the proof of Theorem 26 for poly-

nomial decay presented above in the previous subsection, but using the estimate in Lemma 31 for r:

$$L(\widehat{\beta}_{\lambda,m}^{cl}) - L(f_*) \lesssim \frac{\log^2(1/\lambda)}{n} + \sqrt{\frac{\alpha \mathcal{A}(\lambda)}{\lambda}} + \left(\frac{\log(3/\delta)}{n}\right)^{\frac{1}{2-\theta}} + \frac{\log(3/\delta)}{n}\sqrt{\frac{\mathcal{A}(\lambda)}{\lambda}} + \mathcal{A}(\lambda).$$

D Proofs of Section 6

D.1 Square loss

We report in this section the proofs of Theorem 12. As mentioned above, in the case where w_* does not exists, the assumption of sub-gaussianity is necessary to get fast rates:

Proof [Proof of Theorem 12] The proof follows the one of Theorem 10 in Appendix C with some differences coming from the fact that we are working now with the square loss. Since Theorem 26 works also with locally Lipschitz loss functions we have:

$$\begin{split} \lambda \|\widehat{\beta}_{\lambda,m}\|^{2} + L(\widehat{\beta}_{\lambda,m}^{cl}) - L(f_{*}) &\leq 7(\lambda \|\mathcal{P}_{\mathcal{B}_{m}}w_{\lambda}\|^{2} + L(\mathcal{P}_{\mathcal{B}_{m}}w_{\lambda}) - L(f_{*})) + K_{3}\frac{a^{2p}}{\lambda^{p}n} + 2\frac{72V\log(3/\delta)}{n} + \\ &+ 16GK_{1} \|w_{\lambda}\| \frac{(C\sqrt{2\mathrm{Tr}\Sigma} + \mathbb{E} \|X\|)(2 + \log(3/\delta))}{n} \\ &= 7(L_{\lambda}(\mathcal{P}_{\mathcal{B}_{m}}w_{\lambda}) - L_{\lambda}(w_{\lambda}) + L_{\lambda}(w_{\lambda}) - L(f_{*})) + K_{3}\frac{a^{2p}}{\lambda^{p}n} + \\ &+ 2\frac{72V\log(3/\delta)}{n} + 16GK_{1}\frac{(C\sqrt{2\mathrm{Tr}\Sigma} + \mathbb{E} \|X\|)(2 + \log(3/\delta))}{n}\sqrt{\frac{\mathcal{A}(\lambda)}{\lambda}} \\ &= 7\mathcal{A}(\lambda) + 7(L_{\lambda}(\mathcal{P}_{\mathcal{B}_{m}}w_{\lambda}) - L_{\lambda}(w_{\lambda})) + K_{3}\frac{a^{2p}}{\lambda^{p}n} + 2\frac{72V\log(3/\delta)}{n} + \\ &+ 16GK_{1}\frac{(C\sqrt{2\mathrm{Tr}\Sigma} + \mathbb{E} \|X\|)(2 + \log(3/\delta))}{n}\sqrt{\frac{\mathcal{A}(\lambda)}{\lambda}} \end{split}$$
(119)

Using the fact that L_{λ} is quadratic and expanding around the the minimum w_{λ} we have

$$L_{\lambda}(\mathcal{P}_m w_{\lambda}) - L_{\lambda}(w_{\lambda}) = \|(\Sigma + \alpha)^{1/2} (I - \mathcal{P}_m) w_{\lambda}\|^2$$
(120)

Using Lemma 22 we get the result

$$\lambda \|\widehat{\beta}_{\lambda,m}\|^{2} + L(\widehat{\beta}_{\lambda,m}^{cl}) - L(f_{*}) \leq 7\mathcal{A}(\lambda) + 7\|(\Sigma + \alpha)^{1/2}(I - \mathcal{P}_{m})w_{\lambda}\|^{2} + K_{3}\frac{a^{2p}}{\lambda^{p}n} + 2\frac{72V\log(3/\delta)}{n} + \\ + 16GK_{1}\frac{(C\sqrt{2\mathrm{Tr}\Sigma} + \mathbb{E} \|X\|)(2 + \log(3/\delta))}{n}\sqrt{\frac{\mathcal{A}(\lambda)}{\lambda}} \\ \lesssim 7\mathcal{A}(\lambda) + 7\alpha\frac{\mathcal{A}(\lambda)}{\lambda} + K_{3}\frac{a^{2p}}{\lambda^{p}n} + 2\frac{72V\log(3/\delta)}{n} + \\ + 16GK_{1}\frac{(C\sqrt{2\mathrm{Tr}\Sigma} + \mathbb{E} \|X\|)(2 + \log(3/\delta))}{n}\sqrt{\frac{\mathcal{A}(\lambda)}{\lambda}}$$
(121)

Furthermore, if there exists $r \in (0, 1]$ such that $\mathcal{A}(\lambda) \leq \lambda^r$, then with the choice for ALS sampling

$$\begin{split} \lambda &\asymp n^{-\min\{\frac{2}{r+1},\frac{1}{r+p}\}}\\ \alpha &\asymp n^{-\min\{\frac{2}{r+1},\frac{1}{r+p}\}}\\ m &\gtrsim n^{\min\{\frac{2p}{r+1},\frac{p}{r+p}\}}\log n \end{split}$$

with high probability

$$L(\widehat{\beta}_{\lambda,m}^{cl}) - L(f_*) \lesssim n^{-\min\{\frac{2r}{r+1}, \frac{r}{r+p}\}}.$$

D.2 Logistic Loss

Since logistic loss is not clippable, we prove how the modification of the definition of the clipping in (49) and the similar treatment of the projection term, up to constants, between square and logistic losses asymptotically lead to the same excess risk bounds. We start adjusting the proof of Theorem 26.

As explained in subsection 6.2, one has $h_f(X) - h_f^{cl}(X) + \frac{1}{n} \ge 0$. Therefore we can simply rewrite the splitting of the error (97) as

$$\lambda \|\widehat{w}_{\lambda}\|^{2} + \mathbb{E}h_{\widehat{w}_{\lambda}^{cl}} \leq (\lambda \|\widehat{w}_{0}\|^{2} + \mathbb{E}h_{\widehat{w}_{0}}) + (\widehat{\mathbb{E}}h_{\widehat{w}_{0}} - \mathbb{E}h_{\widehat{w}_{0}}) + (\mathbb{E}h_{\widehat{w}_{\lambda}^{cl}} - \widehat{\mathbb{E}}h_{\widehat{w}_{\lambda}^{cl}}) + \frac{1}{n}.$$
 (122)

Clearly last term 1/n does not spoil the rate and we can proceed as for square loss:

$$\begin{split} \lambda \|\widehat{\beta}_{\lambda,m}\|^{2} + L(\widehat{\beta}_{\lambda,m}^{cl}) - L(f_{*}) &\leq 7(\lambda \|\mathcal{P}_{\mathcal{B}_{m}}w_{\lambda}\|^{2} + L(\mathcal{P}_{\mathcal{B}_{m}}w_{\lambda}) - L(f_{*})) + K_{3}\frac{a^{2p}}{\lambda^{p}n} + \frac{144V\log(3/\delta)}{n} + \\ &+ 16GK_{1} \|w_{\lambda}\| \frac{(C\sqrt{2\operatorname{Tr}\Sigma} + \mathbb{E} \|X\|)(2 + \log(3/\delta))}{n} + \frac{1}{n} \\ &= 7(L_{\lambda}(\mathcal{P}_{\mathcal{B}_{m}}w_{\lambda}) - L_{\lambda}(w_{\lambda}) + L_{\lambda}(w_{\lambda}) - L(f_{*})) + K_{3}\frac{a^{2p}}{\lambda^{p}n} + \frac{144V\log(3/\delta)}{n} + \\ &+ 16GK_{1}\frac{(C\sqrt{2\operatorname{Tr}\Sigma} + \mathbb{E} \|X\|)(2 + \log(3/\delta))}{n}\sqrt{\frac{\mathcal{A}(\lambda)}{\lambda}} + \frac{1}{n} \\ &= 7\mathcal{A}(\lambda) + 7(L_{\lambda}(\mathcal{P}_{\mathcal{B}_{m}}w_{\lambda}) - L_{\lambda}(w_{\lambda})) + K_{3}\frac{a^{2p}}{\lambda^{p}n} + \frac{144V\log(3/\delta)}{n} + \\ &+ 16GK_{1}\frac{(C\sqrt{2\operatorname{Tr}\Sigma} + \mathbb{E} \|X\|)(2 + \log(3/\delta))}{n}\sqrt{\frac{\mathcal{A}(\lambda)}{\lambda}} + \frac{1}{n} \end{split}$$
(123)

To deal with the projection term $L_{\lambda}(\mathcal{P}_{\mathcal{B}_m}w_{\lambda}) - L_{\lambda}(w_{\lambda})$ we do a Taylor expansion

$$L_{\lambda}(\mathcal{P}_{\mathcal{B}_{m}}w_{\lambda}) - L_{\lambda}(w_{\lambda}) = \frac{1}{2} \langle (HL)(w')(\mathcal{P}_{\mathcal{B}_{m}}w_{\lambda} - w_{\lambda}), (\mathcal{P}_{\mathcal{B}_{m}}w_{\lambda} - w_{\lambda}) \rangle$$
(124)

where $w' = w_{\lambda} + t(\mathcal{P}_{\mathcal{B}_m} w_{\lambda} - w_{\lambda})$ with $t \in [0, 1]$ and using the fact that $\nabla L_{\lambda}(w_{\lambda}) = 0$. We can find the expression of the Hessian H of L in $w \in \mathcal{H}$ exploiting its definition

$$\langle (HL)(w)v,v\rangle = \frac{d^2}{dt^2}L(w+tv)|_{t=0} = \frac{d}{dt}\mathbb{E}\left[\ell'(\langle w+tv,X\rangle,Y)\langle v,X\rangle\right]|_{t=0}$$
$$= \mathbb{E}\left[\ell''(\langle w+tv,X\rangle,Y)(\langle v,X\rangle)^2\right]|_{t=0} \leqslant M\mathbb{E}\left[\langle v,X\rangle^2\right]$$
(125)

where $M = \sup_{\tau \in \mathbb{R}, y \in \mathcal{Y}} \ell''(\tau, y)$ and $v \in \mathcal{H}$. For the logistic loss we have

$$\ell''(\tau, y) = \sigma(y\tau)(1 - \sigma(y\tau)) \leqslant \frac{1}{4}, \qquad \forall \tau \in \mathbb{R}, y \in \mathcal{Y}$$

where $\sigma(\cdot)$ is the sigmoid which is upper bounded by 1. So combining this result with (125) and considering $L_{\lambda}(\cdot) = L(\cdot) + \lambda \|\cdot\|^2$ we get

$$(HL_{\lambda})(w) \leqslant \Sigma_{\lambda}.$$

Finally we can rewrite (124) as

$$L_{\lambda}(\mathcal{P}_{\mathcal{B}_{m}}w_{\lambda}) - L_{\lambda}(w_{\lambda}) \leqslant \frac{1}{2} \left\| \Sigma_{\lambda}^{1/2} (\mathcal{P}_{\mathcal{B}_{m}}w_{\lambda} - w_{\lambda}) \right\|^{2}$$
(126)

and proceed exactly as in the case of the square loss (see appendix D.1).

E Entropy Numbers and Exponential Decay

We analyze here the main steps needed to obtain the results for exponential decay in Theorem 6 and Theorem 10.

E.1 Entropy numbers in Hilbert spaces

Let \mathcal{H} and \mathcal{K} be real Hilbert spaces. For all $n \in \mathbb{N}, n \ge 1$

$$\sup_{1 \le k < \infty} \left(n^{-1/k} \left(\Pi_{\ell=1}^k a_\ell(T) \right)^{1/k} \right) \le \varepsilon_n(T) \le 14 \sup_{1 \le k < \infty} \left(n^{-1/k} \left(\Pi_{\ell=1}^k a_\ell(T) \right)^{1/k} \right)$$
(127)

where $\varepsilon_n(T)$ are the entropy numbers, see (3.4.15) of (Carl and Stephani, 1990).

Let X be a random variable on a probability space $(\Omega, \mathcal{F}, \mathbb{P})$ taking value in a real Hilbert space \mathcal{H} such that $\mathbb{E}\left[|\langle X, v \rangle|^2\right]$ is finite for all $v \in \mathcal{H}$. Define

$$T: \mathcal{H} \to L_2(\Omega, \mathbb{P}) \quad T(v)(\omega) = \langle X(\omega), v \rangle$$

so that $\Sigma = T^*T$ is (non-centered) covariance matrix. We assume that Σ is a trace-class operator and the corresponding eigenvalues have an exponential decay

$$\Sigma = \sum_{n=1}^{+\infty} \lambda_n(\Sigma) v_n \otimes v_n \quad \lambda_n(\Sigma) \simeq 2^{-2an}$$

where $(v_n)_n$ is a base of \mathcal{H} . Since Σ is trace-class, S is compact, so that by (127)

$$e_n(T) \simeq \sup_{1 \le k < \infty} 2^{-(n-1)/k} \left(\prod_{\ell=1}^k a_n(T) \right)^{1/k}$$

with $e_n(T) = \varepsilon_{2^{n-1}}(T)$ the (dyadic) entropy numbers and where by (Carl and Stephani, 1990)

$$a_n(T) = a_n(|T|) = \lambda_n(|T|) = \lambda_n(\Sigma)^{1/2} \simeq 2^{-an}$$

We have

$$2^{-(n-1)/k} \left(\prod_{\ell=1}^{k} 2^{-a\ell} \right)^{1/k} = 2^{-\left(\frac{n-1}{k} + \frac{a(k+1)}{2}\right)}.$$

Observe that the minimum on $(0, +\infty)$ of the function

$$f(x) = \left(\frac{n-1}{x} + \frac{ax}{2}\right)$$

is $f(\sqrt{2(n-1)/a}) = \sqrt{2a(n-1)}$, then

$$e_n(T) \simeq 2^{-\sqrt{an}}.$$

E.2 Entropy numbers of \mathcal{F}_r

Given the above calculation we want to upper bound the entropy number of \mathcal{F}_r , we recall here some definitions:

$$\begin{aligned} \mathcal{H}_r &:= \left\{ f \in \mathcal{H} : \Upsilon(f) + L(f^{ct}) - L(f_*) \leqslant r \right\} \qquad r > r^* \\ \mathcal{F}_r &:= \left\{ \ell \circ f^{cl} - \ell \circ f_* : f \in \mathcal{H}_r \right\} \qquad r > r^* \end{aligned}$$

Using the above discussion we obtain

$$e_i(\mathcal{F}_r) \leqslant Ge_i(\mathcal{H}_r) \leqslant G\sqrt{\frac{r}{\lambda}}e_i(\mathcal{B}_{\mathcal{H}}) = G\sqrt{\frac{r}{\lambda}}2^{-c\sqrt{i}}$$

E.3 Bound the Rademacher Complexity of \mathcal{F}_r

Now we are ready to upper bound the empirical Rademacher Complexity $\widehat{\mathfrak{R}}$ of \mathcal{F}_r :

Lemma 32

$$\widehat{\mathfrak{R}}\left(\mathcal{F}_{r}\right) \leqslant \sqrt{\frac{\log 16}{n}} \log\left(\frac{1}{\lambda}\right) \left(3\rho + 2c_{3}\sqrt{r}\right)$$
(128)

where $\rho = \sup_{f \in \mathcal{F}_r} \|f\|_{L_2(D)}$ and $\|f\|_{L_2(D)} := \left(\frac{1}{m}\sum_i f^2(x_i)\right)^{1/2}$. **Proof** Using Theorem 7.13 in (Steinwart and Christmann, 2008), we have

$$\widehat{\mathfrak{R}}\left(\mathcal{F}_{r}\right) \leqslant \sqrt{\frac{\log 16}{n}} \left(\sum_{i=1}^{\infty} 2^{i/2} e_{2^{i}}\left(\mathcal{F}_{r} \cup \{0\}, \|\cdot\|_{L_{2}(D)}\right) + \sup_{f \in \mathcal{F}_{r}} \|f\|_{L_{2}(D)}\right)$$

It is easy to see that $e_i(\mathcal{F}_r \cup \{0\}) \leq e_{i-1}(\mathcal{F}_r)$ and $e_0(\mathcal{F}_r) \leq \sup_{f \in \mathcal{F}_r} ||f||_{L_2(D)}$. Since $e_i(\mathcal{F}_r)$ is a decreasing sequence with respect to i, together with the lemma above, we know that

$$e_i(\mathcal{F}_r) \leq \min\left\{\sup_{f \in \mathcal{F}_r} \|f\|_{L_2(D)}, \sqrt{\frac{2r}{\lambda}} 2^{-c\sqrt{i}}\right\}$$

Even though the second one decays exponentially, it may be much greater than the first term when $2r/\lambda$ is huge for small i s. To achieve the balance between these two bounds, we use the first one for first T terms in the sum and the second one for the tail. So

$$\widehat{\Re}(\mathcal{F}_{r}) \leqslant \sqrt{\frac{\log 16}{n}} \left(\sup_{f \in \mathcal{F}_{r}} \|f\|_{L_{2}(D)} \sum_{i=0}^{T-1} 2^{i/2} + \sqrt{\frac{2r}{\lambda}} \sum_{i=T}^{\infty} 2^{i/2} 2^{-c\sqrt{2^{i}-1}} \right)$$

The first sum is $\frac{\sqrt{2}^T - 1}{\sqrt{2} - 1}$. When T is large enough, the second sum is upper bounded by the integral

$$\int_{T}^{\infty} 2^{x/2} 2^{-c\sqrt{2^{i}-1}} \, \mathrm{d}x \leqslant \int_{T}^{\infty} 2^{x/2} 2^{-c_2\sqrt{2^{i}}} \, \mathrm{d}x \leqslant \frac{2^{-c_2\sqrt{2^{T}}+1}}{c_2 \log^2(2)} \tag{129}$$

$$\leqslant c_3 2^{-c_2 \sqrt{2^T}} \tag{130}$$

To make the form simpler, we bound $\frac{\sqrt{2}^T - 1}{\sqrt{2} - 1}$ by $3 \cdot 2^{T/2}$, and denote $\sup_{h \in \mathcal{F}_r} \|h\|_{L_2(D)}$ by ρ . Taking T to be

$$\log_2\left(c_4^2\log_2^2\left(\frac{1}{\lambda}\right)\right),$$

with c_4 such that $c_2c_4 > 1/2$, we get the upper bound of the form

$$\widehat{\Re}\left(\mathcal{F}_{r}\right) \leqslant \sqrt{\frac{\log 16}{n}} \left(3\rho \log \left(\frac{1}{\lambda}\right) + c_{3}\sqrt{\frac{2r}{\lambda}}\lambda^{c_{2}c_{4}}\right) \leqslant \sqrt{\frac{\log 16}{n}} \log \left(\frac{1}{\lambda}\right) \left(3\rho + 2c_{3}\sqrt{r}\right)$$

Now we can directly compute the upper bound for the population Rademacher Complexity $\Re(\mathcal{F}_r)$ by taking expectation over $D \sim P^m$:

Lemma 33

$$\Re(\mathcal{F}_r) \leqslant C_1 \sqrt{\frac{V}{n}} \log_2\left(\frac{1}{\lambda}\right) \sqrt{r} + C_2 \frac{\log_2^2(1/\lambda)}{n}$$
(131)

where C_1 and C_2 are two absolute constants. **Proof**

$$\Re\left(\mathcal{F}_r\right) = \mathbb{E}[\widehat{\Re}\left(\mathcal{F}_r\right)] \leqslant \sqrt{\frac{(\log 16)}{n}} \log_2\left(\frac{1}{\lambda}\right) \left(3\mathbb{E}\sup_{f \in \mathcal{F}_r} \|f\|_{L_2(D)} + 2c_3\sqrt{r}\right)$$
(132)

By Jensen's inequality and Corollary A.8.5 in (Steinwart and Christmann, 2008), we have

$$\mathbb{E} \sup_{f \in \mathcal{F}_r} \|f\|_{L_2(D)} \leqslant \left(\mathbb{E} \sup_{f \in \mathcal{F}_r} \|f\|_{L_2(D)}^2 \right)^{1/2} \leqslant \left(\mathbb{E} \sup_{f \in \mathcal{F}_r} \frac{1}{m} \sum_{i=1}^m f^2(x_i, y_i) \right)^{1/2}$$
$$\leqslant \left(\sigma^2 + 8\Re\left(\mathcal{F}_r\right) \right)^{1/2}$$

where $\sigma^{2} := \mathbb{E}f^{2}$. When $\sigma^{2} > \Re(\mathcal{F}_{r})$, we have

$$\Re\left(\mathcal{F}_{r}\right) \leqslant \sqrt{\frac{\log 16}{n}} \log_{2}\left(\frac{1}{\lambda}\right) \left(9\sigma + 2c_{3}\sqrt{r}\right) \tag{133}$$

$$\leq \sqrt{\frac{\log 16}{n} \log_2\left(\frac{1}{\lambda}\right) \left(9\sqrt{Vr^{\theta}} + 2c_3\sqrt{r}\right)} \tag{134}$$

$$\leq c_5 \sqrt{\frac{V}{n}} \log_2\left(\frac{1}{\lambda}\right) \sqrt{r}$$
 (135)

The second inequality is because $\mathbb{E}f^2 \leq V(\mathbb{E}f)^{\theta}$ and $\mathbb{E}f \leq r$ for $f \in \mathcal{F}_r$. When $\sigma^2 \leq \Re(\mathcal{F}_r)$, we have

$$\Re\left(\mathcal{F}_{r}\right) \leqslant \sqrt{\frac{\log 16}{n}} \log_{2}\left(\frac{1}{\lambda}\right) \left(9\sqrt{\Re\left(\mathcal{F}_{r}\right)} + 2c_{3}\sqrt{r}\right)$$
$$\leqslant (9 + 2c_{3})c_{3}\sqrt{\frac{\log 16}{n}} \log_{2}\left(\frac{1}{\lambda}\right)\sqrt{r} + (9 + 2c_{3})^{2}\frac{(\log 16)\log_{2}^{2}(1/\lambda)}{n}$$

The last inequality can be obtained by dividing the formula into two cases, either $\Re(\mathcal{F}_r) < r \text{ or } \Re(\mathcal{F}_r) \ge r$ r and then take the sum of the upper bounds of two cases. Combining all these inequalities, we finally obtain an upper bound

$$\mathfrak{R}(\mathcal{F}_r) \leqslant C_1 \sqrt{\frac{V}{n}} \log_2\left(\frac{1}{\lambda}\right) \sqrt{r} + C_2 \frac{\log_2^2(1/\lambda)}{n}$$

where C_1 and C_2 are two absolute constants.

F Known results

For sake of completeness we recall the following known results, we freely use in the paper.

The following two results provide a tight bound on the effectice dimension under the assumption of a polynomial decay or an exponential decay of the eigenvalues σ_j of Σ from (Caponnetto and De Vito, 2007). We report the proofs for sake of completeness.

Proposition 34 (Proposition 3 in (Caponnetto and De Vito, 2007)) If for some $\gamma \in \mathbb{R}^+$ and $1 < \beta < +\infty$ $\sigma_i \leq \gamma i^{-\beta}$

then

$$d_{\alpha} \leqslant \gamma \frac{\beta}{\beta - 1} \alpha^{-1/\beta} \tag{136}$$

Proof Since the function $\sigma/(\sigma + \alpha)$ is increasing in σ and using the spectral theorem $\Sigma = UDU^*$ combined with the fact that $\operatorname{Tr}(UDU^*) = \operatorname{Tr}(U(U^*D)) = \operatorname{Tr}D$

$$d_{\alpha} = \operatorname{Tr}(\Sigma(\Sigma + \alpha I)^{-1}) = \sum_{i=1}^{\infty} \frac{\sigma_i}{\sigma_i + \alpha} \leqslant \sum_{i=1}^{\infty} \frac{\gamma}{\gamma + i^{\beta}\alpha}$$
(137)

The function $\gamma/(\gamma + x^{\beta}\alpha)$ is positive and decreasing, so

$$d_{\alpha} \leqslant \int_{0}^{\infty} \frac{\gamma}{\gamma + x^{\beta} \alpha} dx$$

= $\alpha^{-1/\beta} \int_{0}^{\infty} \frac{\gamma}{\gamma + \tau^{\beta}} d\tau$
 $\leqslant \gamma \frac{\beta}{\beta - 1} \alpha^{-1/\beta}$ (138)

since $\int_0^\infty (\gamma + \tau^\beta)^{-1} \leqslant \beta/(\beta - 1)$.

Proposition 35 (Exponential eigenvalues decay) If for some $\gamma, \beta \in \mathbb{R}^+ \sigma_i \leq \gamma e^{-\beta i}$ then

$$d_{\alpha} \leqslant \frac{\log(1+\gamma/\alpha)}{\beta} \tag{139}$$

Proof

$$d_{\alpha} = \sum_{i=1}^{\infty} \frac{\sigma_i}{\sigma_i + \alpha} = \sum_{i=1}^{\infty} \frac{1}{1 + \alpha/\sigma_i} \leqslant \sum_{i=1}^{\infty} \frac{1}{1 + \alpha' e^{\beta i}} \leqslant \int_0^{+\infty} \frac{1}{1 + \alpha' e^{\beta x}} dx \tag{140}$$

where $\alpha' = \alpha/\gamma$. Using the change of variables $t = e^{\beta x}$ we get

$$(140) = \frac{1}{\beta} \int_{1}^{+\infty} \frac{1}{1+\alpha' t} \frac{1}{t} dt = \frac{1}{\beta} \int_{1}^{+\infty} \left[\frac{1}{t} - \frac{\alpha'}{1+\alpha' t} \right] dt = \frac{1}{\beta} \left[\log t - \log(1+\alpha' t) \right]_{1}^{+\infty}$$
$$= \frac{1}{\beta} \left[\log \left(\frac{t}{1+\alpha' t} \right) \right]_{1}^{+\infty} = \frac{1}{\beta} \left[\log(1/\alpha') + \log(1+\alpha') \right]$$
(141)

So we finally obtain

$$d_{\alpha} \leqslant \frac{1}{\beta} \Big[\log(\gamma/\alpha) + \log(1 + \alpha/\gamma) \Big] = \frac{\log(1 + \gamma/\alpha)}{\beta}$$
(142)

The following result provides a bound on the entropy number and it is the content of Theorem 15 in (Steinwart et al., 2009). We recall that, given a bounded operator A between two Hilbert spaces \mathcal{H}_1 and H_2 , we denote by $e_j(A)$ the (dyadic) entropy numbers of A and by $\hat{P}_{\mathcal{H}} = \frac{1}{n} \sum_{i=1}^n \delta_{x_i}$ the empirical (marginal) measure associated with the input data x_i, \ldots, x_n . Regard the data matrix \hat{X} as the inclusion operator id : $\mathcal{H} \to L_2(\hat{P})$

$$(\operatorname{id} w)(x_i) = \langle w, x_i \rangle \qquad i = 1, \dots, n$$

Lemma 36 Let $p \in (0, 1)$. Then

$$\mathbb{E}_{\widehat{P}}[e_j(\mathrm{id}:\mathcal{H}\to L_2(\widehat{P}))] \sim j^{-\frac{1}{2p}}$$
(143)

if and only if

$$\sigma_j \sim j^{-\frac{1}{p}} \tag{144}$$

As regard results in Section 7, from (Bartlett et al., 2006) we report the following lemma:

Lemma 37 For any nonnegative loss function ϕ , any measurable $f : \mathcal{H} \to \mathbb{R}$, and any probability distribution on $\mathcal{H} \times \{\pm 1\}$

$$\psi \left(L_{0-1}(f) - L_{0-1}^* \right) \leq L_{\phi}(f) - L_{\phi}^*.$$

In particular, for square, hinge and logistic losses we can write

- square loss: $L_{0-1}(f) L_{0-1}^* \leqslant \sqrt{L_{square}(f) L_{square}^*}$,
- hinge loss: $L_{0-1}(f) L_{0-1}^* \leq L_{hinge}(f) L_{hinge}^*$,
- logistic loss: $L_{0-1}(f) L_{0-1}^* \leq 2\sqrt{L_{logistic}(f) L_{logistic}^*}$.

Under the assumption of low noise we can improve the above bounds in Lemma 37:

Lemma 38 (Theorem 3 in (Bartlett et al., 2006)) Suppose that P has noise exponent $0 \le \gamma \le 1$, and that ϕ is classification-calibrated (which is the case for square, hinge and logistic losses). Then there is a c > 0 such that for any $f : \mathcal{X} \to \mathbb{R}$

$$c\left(L_{0-1}(f) - L_{0-1}^*\right)^{\gamma}\psi\left(\frac{\left(L_{0-1}(f) - L_{0-1}^*\right)^{1-\gamma}}{2c}\right) \leqslant L_{\phi}(f) - L_{\phi}^*$$

where $\psi(x) = x^2$ when ϕ is the square loss, $\psi(x) = x$ when ϕ is the hinge loss and $\psi(x) \ge \frac{x}{2}$ when ϕ is the logistic loss.

We copy also this results from (Steinwart and Christmann, 2008), linking the variance bound in Assumption 7 with low noise condition in Assumption 8 for hinge loss:

Lemma 39 [Theorem 8.24 (Steinwart and Christmann, 2008)] (Variance bound for the hinge loss). Let P be a distribution on $X \times Y$ that has noise exponent $\gamma \in [0, 1]$. Moreover, let $f_* : X \to [-1, 1]$ be a fixed Bayes decision function for the hinge loss ℓ . Then, for all measurable $f : X \to \mathbb{R}$, we have

$$\mathbb{E}\left(\ell \circ f^{cl} - \ell \circ f_*\right)^2 \leqslant 6c \left(\mathbb{E}\left(\ell \circ f^{cl} - \ell \circ f_*\right)\right)^{\gamma}$$

where c is the constant appearing in (50).

G Experiments: datasets and tuning

Here we report further information on the used datasets and the set up used for parameter tuning, plus some additional tables of results.

For Nyström SVM with Pegaos we tuned the kernel parameter σ and λ regularizer with a simple grid search ($\sigma \in [0.1, 20]$, $\lambda \in [10^{-8}, 10^{-1}]$, initially with a coarse grid and then more refined around the best candidates). An analogous procedure has been used for K-SVM with its parameters C and γ . The details of the considered data sets and the chosen parameters for our algorithm in Table 5 and 7 are the following:

SUSY (Table 5 and 7, $n = 5 \times 10^6$, d = 18): we used a Gaussian kernel with $\sigma = 4$, $\lambda = 3 \times 10^{-6}$ and $m_{ALS} = 2500$, $m_{uniform} = 2500$.

Mnist binary (Table 5 and 7, $n = 7 \times 10^4$, d = 784): we used a Gaussian kernel with $\sigma = 10$, $\lambda = 3 \times 10^{-6}$ and $m_{ALS} = 15000$, $m_{uniform} = 20000$.

Usps (Table 5 and 7, n = 9298, d = 256): we used a Gaussian kernel with $\sigma = 10$, $\lambda = 5 \times 10^{-6}$ and $m_{ALS} = 2500$, $m_{uniform} = 4000$.

Webspam (Table 5 and 7, $n = 3.5 \times 10^5$, d = 254): we used a Gaussian kernel with $\sigma = 0.25$, $\lambda = 8 \times 10^{-7}$ and $m_{ALS} = 11500$, $m_{uniform} = 20000$.

Table 7: Comparison between ALS and uniform sampling. To achieve similar accuracy, uniform sampling usually requires larger m than ALS sampling. Therefore, even if it does not need leverage scores computations, Nyström-Pegasos with uniform sampling can be more expensive both in terms of memory and time (in seconds).

	Nyström-Pegasos (ALS)			Nyström-Pegasos (Uniform)		
Datasets	c-err	t train	t pred	c-err	t train	t pred
SUSY	$20.0\% \pm 0.2\%$	608 ± 2	134 ± 4	$20.1\% \pm 0.2\%$	592 ± 2	129 ± 1
Mnist bin	$2.2\%\pm0.1\%$	1342 ± 5	491 ± 32	$2.3\%\pm0.1\%$	1814 ± 8	954 ± 21
Usps	$3.0\%\pm0.1\%$	19.8 ± 0.1	7.3 ± 0.3	$3.0\%\pm0.2\%$	66.1 ± 0.1	48 ± 8
Webspam	$1.3\%\pm0.1\%$	2440 ± 5	376 ± 18	$1.3\%\pm0.1\%$	4198 ± 40	1455 ± 180
a9a	$15.1\% \pm 0.2\%$	29.3 ± 0.2	1.5 ± 0.1	$15.1\% \pm 0.2\%$	30.9 ± 0.2	3.2 ± 0.1
CIFAR	$19.2\% \pm 0.1\%$	2408 ± 14	820 ± 47	$19.0\% \pm 0.1\%$	2168 ± 19	709 ± 13

a9a (Table 5 and 7, n = 48842, d = 123): we used a Gaussian kernel with $\sigma = 10$, $\lambda = 1 \times 10^{-5}$ and $m_{ALS} = 800$, $m_{uniform} = 1500$.

CIFAR (Table 5 and 7, $n = 6 \times 10^4$, d = 400): we used a Gaussian kernel with $\sigma = 10$, $\lambda = 2 \times 10^{-6}$ and $m_{ALS} = 20000$, $m_{uniform} = 20000$.

In figure 3 we visualize the eigenvalues decay of the empirical covariance matrix for some of the datasets considered.

Table 8: Comparison between Nyström-Pegasos (hinge loss) and Nyström-KRR (square loss) when using uniform sampling. We report the respective classification errors fixing the number of Nyström centers.

	Nyström-Pegas	sos (Uniform)	Nyström-KRR (Uniform)		
Datasets	c-err	m	c-err	m	
SUSY	$20.1\% \pm 0.2\%$	2500	$19.8\% \pm 0.2\%$	2500	
Mnist bin	$2.3\%\pm0.1\%$	20000	$2.5\%\pm0.1\%$	20000	
Usps	$3.0\%\pm0.2\%$	4000	$3.1\%\pm0.1\%$	4000	
Webspam	$1.3\%\pm0.1\%$	20000	$1.4\%\pm0.1\%$	20000	
a9a	$15.1\% \pm 0.2\%$	1500	$14.9\% \pm 0.1\%$	1500	
CIFAR	$19.0\% \pm 0.1\%$	20000	$19.2\% \pm 0.1\%$	20000	

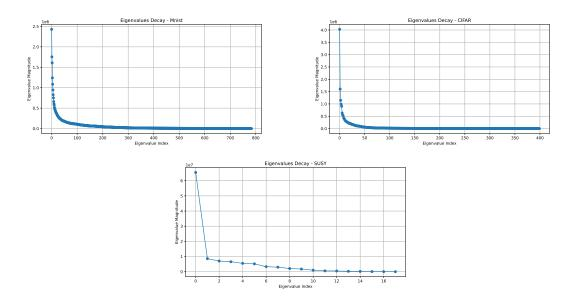


Figure 3: Eigenvalues decay of the empirical covariance matrix for Mnist binary, CIFAR and SUSY datasets.