DeeperGCN: All You Need to Train Deeper GCNs

https://www.deepgcns.org

Guohao Li* Chenxin Xiong * Ali Thabet Bernard Ghanem Visual Computing Center, KAUST Thuwal, Saudi Arabia {guohao.li, chenxin.xiong, ali.thabet, bernard.ghanem}@kaust.edu.sa

Abstract

Graph Convolutional Networks (GCNs) have been drawing significant attention with the power of representation learning on graphs. Unlike Convolutional Neural Networks (CNNs), which are able to take advantage of stacking very deep layers, GCNs suffer from vanishing gradient, over-smoothing and over-fitting issues when going deeper. These challenges limit the representation power of GCNs on largescale graphs. This paper proposes DeeperGCN that is capable of successfully and reliably training very deep GCNs. We define differentiable generalized aggregation functions to unify different message aggregation operations (*e.g.* mean, max). We also propose a novel normalization layer namely MsgNorm and a pre-activation version of residual connections for GCNs. Extensive experiments on Open Graph Benchmark (OGB) show DeeperGCN significantly boosts performance over the state-of-the-art on the large scale graph learning tasks of node property prediction and graph property prediction.

1 Introduction

The rise of availability of non-Euclidean data has recently shed interest into the topic of Graph Convolutional Networks (GCNs). GCNs provide powerful deep learning architectures for unstructured data, like point clouds and graphs. GCNs have already proven to be valuable in several applications including predicting individual relations in social networks [Tang and Liu, 2009], modelling proteins for drug discovery [Zitnik and Leskovec, 2017, Wale et al., 2008], enhancing predictions of recommendation engines [Monti et al., 2017b, Ying et al., 2018], and efficiently segmenting large point clouds [Wang et al., 2018, Li et al., 2019b]. Recent works have looked at frameworks to train deeper GCN architectures [Li et al., 2019b,a]. These works demonstrate how increased depth leads to state-of-the-art performances on tasks like point cloud classification and segmentation, and protein interaction prediction. The power of these deep models will become more evident with the introduction of large scale graph datasets. Recently, the introduction of the Open Graph Benchmark (OGB) [Hu et al., 2020] made available an abundant number of large scale graph datasets. OGB provides graph datasets for tasks like *node classification, link prediction*, and *graph classification*.

Graph convolutions in GCNs are based on the notion of message passing [Gilmer et al., 2017]. At each GCN layer, node features are updated by passing information from its connected (neighbor) nodes. To compute a new node feature in message passing, we first combine information from the node and its neighbors through an aggregation function. We then update the node feature by passing the aggregated value through a differentiable function. Given the nature of graphs, aggregation functions must be permutation invariant. This invariance property guarantees the invariance/equivariance to isomorphic graphs [Battaglia et al., 2018, Xu et al., 2019b]. Popular choices for aggregation functions include *mean* [Kipf and Welling, 2016], *max* [Hamilton et al., 2017], and *sum* [Xu et al., 2019b]. Recent works suggest that different aggregations have different impact depending on the task. For

^{*}equal contribution

example, *mean* and *sum* seem suitable choices for tasks like node classification [Kipf and Welling, 2016], while *max* is favorable for dealing with 3D point clouds [Qi et al., 2017, Wang et al., 2019]. Currently, the mechanisms to choose a suitable aggregation function are unclear, and all works rely on empirical analysis.

To complement the efficacy of aggregation functions in GCNs, recent work in Li et al. [2019b] borrowed concepts from 2D CNNs to train very deep GCNs. Specifically, the authors adapt residual connections, dense connections, and dilated convolutions to GCN pipelines. These modules both solve the vanishing gradient problem, as well as increase the receptive field of GCNs. These new modules are integrated with common ReLU and batch normalization modules. Equipped with these new models, GCNs can train with more than 100 layers. With the introduction of large scale graph datasets in OGB, it is unclear how modules like skip connections and commonly used aggregation functions behave in such large graphs. Despite their potential [Kipf and Welling, 2016, Hamilton et al., 2017, Veličković et al., 2018, Xu et al., 2019a], it is unclear whether these modules are the ideal choices for handling large scale graph datasets.

In this work, we analyze the performance of GCNs on large scale graphs. To enhance the effect of aggregation functions, we propose a novel *Generalized Aggregation Function* suited for graph convolutions. We show how our function covers all commonly used aggregations. Moreover, we can tune the parameters of our general aggregations to come up with customized functions for different tasks. Our generalized aggregation function is fully differentiable and can also be learned in an end-to-end fashion. Additionally, we also look at the effect of skip connections in various large scale graph datasets. We show how by modifying current GCN skip connections and introducing a novel graph normalization layer, we can enhance the performance in several benchmarks. All in all, our proposed work presents a suite of techniques to train GCNs on diverse large scale datasets. We show how combining our generalized aggregations, modified skip connection, and graph normalization, can achieve state-of-the-art (SOTA) performance in most OGB benchmarks. We summarize our contributions as follows:

- 1. We propose a novel *Generalized Aggregation Function*. This new function is suitable for GCNs, as it enjoys a permutation invariant property. We show how our generalized aggregation covers commonly used functions such as *mean* and *max* in graph convolutions. Additionally, we show how its parameters can be tuned to improve the performance of diverse GCN tasks. Finally, and since our new function is fully differentiable, we show how its parameters can be learned in an end-to-end fashion.
- 2. We further enhance the power of GCNs by exploring a modified graph skip connections as well as a novel graph normalization layer. We show in our experiments how each of these new additions enhances the performance of GCNs for large scale graphs.
- 3. We run extensive experiments on four datasets in the Open Graph Benchmark (OGB), where our new tools achieve impressive results in all tasks. In particular, we improve current state-of-the-art performance by 7.8%, 0.2%, 6.7% and 0.9% on ogbn-proteins, ogbn-arxiv, ogbg-ppa and ogbg-molhiv, respectively.

2 Related Work

Graph Convolutional Networks (GCNs). Current GCN algorithms can be divided into two categories: spectral-based and spatial-based. Based on spectral graph theory, Bruna et al. [2013] firstly developed graph convolutions using the Fourier basis of a given graph in the spectral domain. Later, many methods are proposed to apply improvements, extensions, and approximations on spectral-based GCNs [Kipf and Welling, 2016, Defferrard et al., 2016, Henaff et al., 2015, Levie et al., 2018, Li et al., 2018]. On the other hand, spatial-based GCNs [Hamilton et al., 2017, Monti et al., 2017a, Niepert et al., 2016, Gao et al., 2018, Xu et al., 2019b, Veličković et al., 2018] define graph convolution operations directly on the graph, by aggregating the information from neighbor nodes. To address the scalability issue of GCNs on large-scale graphs, there are mainly two categories of scalable GCN training algorithms: sampling-based [Hamilton et al., 2017, Chen et al., 2018a, Li et al., 2018, Chen et al., 2018b, Zeng et al., 2020] and clustering-based [Chiang et al., 2019].

Aggregation Functions for GCNs. GCNs update a node's feature vector through aggregating feature information from its neighbors in the graph. Many different neighborhood aggregation functions that possess a permutation invariant property have been proposed [Hamilton et al., 2017, Veličković

et al., 2018, Xu et al., 2019b]. Specifically, Hamilton et al. [2017] examine mean, max, and LSTM aggregators, and they empirically find that max and LSTM achieve the best performance. Graph attention networks (GATs) [Veličković et al., 2018] employ the attention mechanism [Bahdanau et al., 2015] to obtain different and trainable weights for neighbor nodes by learning the attention between their feature vectors and that of the central node. Thus, the aggregator in GATs operates like a learnable weighted mean. Furthermore, Xu et al. [2019b] propose a GCN architecture, denoted Graph Isomorphism Network (GIN), with a sum aggregation that is able to have as large discriminative power as the Weisfeiler-Lehman (WL) graph isomorphism test [Weisfeiler and Lehman, 1968].

Training Deep GCNs. Despite the rapid and fruitful progress of GCNs, most previous art employ shallow GCNs. Several works attempt different ways of training deeper GCNs [Hamilton et al., 2017, Armeni et al., 2017, Rahimi et al., 2018, Xu et al., 2018]. All these works are however limited to 10 layers of depth before GCN performance would degrade. Inspired by the benefit of training deep CNN-based networks [He et al., 2016a, Huang et al., 2017, Yu and Koltun, 2016], DeepGCNs [Li et al., 2019b] propose to train very deep GCNs (56 layers) by adapting residual/dense connections (ResGCN/DenseGCN) and dilated convolutions to GCNs. DeepGCN variants achieve state-of-the art results on S3DIS point cloud semantic segmentation [Armeni et al., 2017] and the PPI dataset. A further obstacle to train deeper GCNs is over-smoothing, first pointed out by Li et al. [2018]. Recent works focus on addressing this phenomenon [Klicpera et al., 2019, Rong et al., 2020, Zhao and Akoglu, 2020]. Klicpera et al. [2019] proposes a PageRank-based message passing mechanism, involving the root node in the loop. Alternatively, DropEdge [Rong et al., 2020] proposes randomly removing edges from the graph, and PairNorm [Zhao and Akoglu, 2020] develops a normalization layer. Their works are however still limited to small scale datasets.

3 Representation Learning on Graphs

Graph Representation. A graph \mathcal{G} is usually defined as a tuple of two sets $\mathcal{G} = (\mathcal{V}, \mathcal{E})$, where $\mathcal{V} = \{v_1, v_2, ..., v_N\}$ and $\mathcal{E} \subseteq \mathcal{V} \times \mathcal{V}$ are the sets of vertices and edges, respectively. If an edge $e_{ij} = (v_i, v_j) \in \mathcal{E}$, for an undirected graph, e_{ij} is an edge connecting vertices v_i and v_j ; for a directed graph, e_{ij} is an edge directed from v_i to v_j . Usually, a vertex v and an edge e in the graph are associated with vertex features $\mathbf{h}_v \in \mathbb{R}^D$ and edge features $\mathbf{h}_e \in \mathbb{R}^C$ respectively.²

GCNs for Learning Graph Representation. We define a general graph representation learning operator as \mathcal{F} , which takes as input a graph \mathcal{G} and outputs a transformed graph \mathcal{G}' , *i.e.* $\mathcal{G}' = \mathcal{F}(\mathcal{G})$. The features or even the topology of the graph can be learned or updated after the transformation \mathcal{F} . Typical graph representation learning operators usually learn latent features or representations for graphs such as DeepWalk [Perozzi et al., 2014], Planetoid [Yang et al., 2016], Node2Vec [Grover and Leskovec, 2016], Chebyshev graph CNN [Defferrard et al., 2016], GCN [Kipf and Welling, 2016], MPNN [Gilmer et al., 2017], GraphSage [Hamilton et al., 2017], GAT [Veličković et al., 2018] and GIN [Xu et al., 2019b]. In this work, we focus on the GCN family and its message passing framework [Gilmer et al., 2017, Battaglia et al., 2018]. To be specific, message passing based on GCN operator \mathcal{F} operating on vertex $v \in \mathcal{V}$ at the *l*-th layer is defined as follows:

$$\mathbf{m}_{vu}^{(l)} = \boldsymbol{\rho}^{(l)}(\mathbf{h}_v^{(l)}, \mathbf{h}_u^{(l)}, \mathbf{h}_{e_{vu}}^{(l)}), \ u \in \mathcal{N}(v)$$
(1)

$$\mathbf{m}_{v}^{(l)} = \boldsymbol{\zeta}^{(l)}(\{\mathbf{m}_{vu}^{(l)} \mid u \in \mathcal{N}(v)\})$$

$$\tag{2}$$

$$\mathbf{h}_{v}^{(l+1)} = \boldsymbol{\phi}^{(l)}(\mathbf{h}_{v}^{(l)}, \mathbf{m}_{v}^{(l)}),$$
(3)

where $\rho^{(l)}, \zeta^{(l)}$, and $\phi^{(l)}$ are all learnable or differentiable functions for *message construction*, *message aggregation*, and *vertex update* at the *l*-th layer, respectively. For simplicity, we only consider the case where vertex features are updated at each layer. It is straightforward to extend it to edge features. Message construction function $\rho^{(l)}$ is applied to vertex features $\mathbf{h}_{v}^{(l)}$ of v, its neighbor's features $\mathbf{h}_{u}^{(l)}$, and the corresponding edge features \mathbf{h}_{evu} to construct an individual message $\mathbf{m}_{vu}^{(l)}$ for each neighbor $u \in \mathcal{N}(v)$. Message aggregation function $\zeta^{(l)}$ is commonly a permutation invariant set function that takes as input a countable unordered message set { $\mathbf{m}_{vu}^{(l)} \mid u \in \mathcal{N}(v)$ }, where $\mathbf{m}_{vu}^{(l)} \in \mathbb{R}^{D}$; and outputs a reduced or aggregated message $\mathbf{m}_{v}^{(l)} \in \mathbb{R}^{D}$. The permutation

²In some cases, vertex features or edge features are absent.

invariance of $\zeta^{(l)}$ guarantees the invariance/equivariance to isomorphic graphs [Battaglia et al., 2018]. $\zeta^{(l)}$ can be a simply symmetric function such as *mean* [Kipf and Welling, 2016], *max* [Hamilton et al., 2017], or sum [Xu et al., 2019b]. Vertex update function $\phi^{(l)}$ combines the original vertex features $\mathbf{h}_v^{(l)}$ and the aggregated message $\mathbf{m}_v^{(l)}$ to obtain transformed vertex features $\mathbf{h}_v^{(l+1)}$.

Aggregation functions for GCNs 4

Property 1 (Graph Isomorphic Equivariance). If a message aggregation function ζ is permutation invariant to the message set $\{\mathbf{m}_{vu} \mid u \in \mathcal{N}(v)\}$, then the message passing based GCN operator \mathcal{F} is equivariant to graph isomorphism, i.e. for any isomorphic graphs \mathcal{G}_1 and $\mathcal{G}_2 = \sigma \star \mathcal{G}_1$, $\mathcal{F}(\mathcal{G}_2) = \sigma \star \mathcal{F}(\mathcal{G}_1)$, where \star denotes a permutation operator on graphs.

The invariance and equivariance properties on sets or GCNs/GNNs have been discussed in many recent works. Zaheer et al. [2017] propose DeepSets based on permutation invariance and equivariance to deal with sets as inputs. Maron et al. [2019b] show the universality of invariant GNNs to any continuous invariant function. Keriven and Peyré [2019] further extend it to the equivariant case. Maron et al. [2019a] compose networks by proposed invariant or equivariant linear layers and show their models are as powerful as any MPNN [Gilmer et al., 2017]. In this work, we study permutation invariant functions of GCNs, which enjoy these proven properties.

4.1 Generalized Message Aggregation Functions

To embrace the nice properties of invariance and equivariance (Property 1), many works in the graph learning field tend to use simple permutation invariant functions like mean [Kipf and Welling, 2016], max [Hamilton et al., 2017] and sum [Xu et al., 2019b]. Inspired by the Weisfeiler-Lehman (WL) graph isomorphism test [Weisfeiler and Lehman, 1968], Xu et al. [2019b] propose a theoretical framework and analyze the representational power of GCNs with mean, max and sum aggregators. Although mean and max aggregators are proven to be less powerful than the WL test in [Xu et al., 2019b], they are found to be effective on the tasks of node classification [Kipf and Welling, 2016, Hamilton et al., 2017] and 3D point cloud processing [Qi et al., 2017, Wang et al., 2019]. To further go beyond these simple aggregation functions and study their characteristics, we define generalized aggregation functions in the following.

Definition 2 (Generalized Message Aggregation Functions). We define a generalized message aggregation function $\zeta_x(\cdot)$ as a function that is parameterized by a continuous variable x to produce a family of permutation invariant set functions, *i.e.* $\forall x, \zeta_x(\cdot)$ is permutation invariant to the order of messages in the set { $\mathbf{m}_{vu} \mid u \in \mathcal{N}(v)$ }.

In order to cover the popular *mean* and *max* aggregations into the generalized space, we further define generalized mean-max aggregation for message aggregation. It is easy to include sum aggregation. For simplicity, we focus on mean and max.

Definition 3 (Generalized Mean-Max Aggregation). If there exists a pair of x, say x_1 , x_2 , such that for any message set $\lim_{x\to x_1} \zeta_x(\cdot) = \text{Mean}(\cdot)^3$ and $\lim_{x\to x_2} \zeta_x(\cdot) = \text{Max}(\cdot)$, then $\zeta_x(\cdot)$ is a generalized mean-max aggregation function.

The nice properties of generalized mean-max aggregation functions can be summarized as follows: (1) they provide a large family of permutation invariant aggregation functions; (2) they are continuous and differentiable on x and are potentially learnable; (3) it is possible to interpolate between x_1 and x_2 to find a better aggregator than *mean* and *max* for a given task. To empirically validate these properties, we propose two families of generalized mean-max aggregation functions based on Definition 3, namely SoftMax aggregation and PowerMean aggregation.

Proposition 4 (SoftMax Aggregation). *Given any message set* { $\mathbf{m}_{vu} | u \in \mathcal{N}(v)$ }, $\mathbf{m}_{vu} \in \mathbb{R}^D$, SoftMax_Agg_{β}(·) is a generalized mean-max aggregation function, where SoftMax_Agg_{β}(·) = $\sum_{u \in \mathcal{N}(v)} \frac{exp(\beta \mathbf{m}_{vu})}{\sum_{i \in \mathcal{N}(v)} exp(\beta \mathbf{m}_{vi})} \cdot \mathbf{m}_{vu}$. *Here* β *is a continuous variable called an inverse temperature.*

The SoftMax function with a temperature has been studied in many machine learning areas, e.g. Energy-Based Learning [LeCun et al., 2006], Knowledge Distillation [Hinton et al., 2015] and Reinforcement Learning [Gao and Pavel, 2017]. Here, for low inverse temperatures β , SoftMax_Agg_{β}(·)

³Mean(\cdot) denotes the arithmetic mean.

behaves like a mean aggregation. For high inverse temperatures, it becomes close to a max aggregation. Formally, $\lim_{\beta\to 0}$ SoftMax_Agg_{β}(·) = Mean(·) and $\lim_{\beta\to\infty}$ SoftMax_Agg_{β}(·) = Max(·). It can be regarded as a weighted summation that depends on the inverse temperature β and the values of the elements themselves. The full proof of Proposition 4 is in the Appendix.

Proposition 5 (PowerMean Aggregation). Given any message set { $\mathbf{m}_{vu} \mid u \in \mathcal{N}(v)$ }, $\mathbf{m}_{vu} \in \mathbb{R}^D_+$, PowerMean_Agg_p(·) is a generalized mean-max aggregation function, where PowerMean_Agg_p(·) = $(\frac{1}{|\mathcal{N}(v)|} \sum_{u \in \mathcal{N}(v)} \mathbf{m}_{vu}^p)^{1/p}$. Here, p is a non-zero, continuous variable denoting the q-th power.

Quasi-arithmetic mean [Kolmogorov and Castelnuovo, 1930] was proposed to unify the family of mean functions. Power mean is one member of Quasi-arithmetic mean. It is a generalized mean function that includes harmonic mean, geometric mean, arithmetic mean, and quadratic mean. The main difference between Proposition 4 and 5 is that Proposition 5 only holds when message features are all positive, *i.e.* $\mathbf{m}_{vu} \in \mathbb{R}^D_+$. PowerMean_Agg_{p=1}(·) = Mean(·) and $\lim_{p\to\infty}$ PowerMean_Agg_p(·) = Max(·). PowerMean_Agg_p(·) becomes the harmonic or the geometric mean aggregation when p = -1 or $p \to 0$ respectively. See the Appendix for the proof.

4.2 GENeralized Aggregation Networks (GEN)

Generalized Message Aggregator. Based on the Propositions above, we construct a simple message passing based GCN network that satisfies the conditions in Proposition 4 and 5. The key idea is to keep all the message features to be positive, so that generalized mean-max aggregation functions (SoftMax_Agg_β(·) and PowerMean_Agg_p(·)) can be applied. We define the message construction function $\rho^{(l)}$ as follows:

$$\mathbf{m}_{vu}^{(l)} = \boldsymbol{\rho}^{(l)}(\mathbf{h}_{v}^{(l)}, \mathbf{h}_{u}^{(l)}, \mathbf{h}_{e_{vu}}^{(l)}) = \operatorname{ReLU}(\mathbf{h}_{u}^{(l)} + \mathbb{1}(\mathbf{h}_{e_{vu}}^{(l)}) \cdot \mathbf{h}_{e_{vu}}^{(l)}) + \epsilon, \ u \in \mathcal{N}(v)$$
(4)

where the ReLU(·) function is a rectified linear unit [Nair and Hinton, 2010] that outputs values to be greater or equal to zero, $\mathbb{1}(\cdot)$ is an indicator function being 1 when edge features exist otherwise 0, ϵ is a small positive constant chosen as 10^{-7} . As the conditions are satisfied, we can choose the message aggregation function $\zeta^{(l)}(\cdot)$ to be either SoftMax_Agg_{\beta}(·) or PowerMean_Agg_{\beta}(·).

Better Residual Connections. DeepGCNs [Li et al., 2019b] show residual connections [He et al., 2016a] to be quite helpful in training very deep GCN architectures. They simply build the residual GCN block with components following the ordering: GraphConv \rightarrow Normalization \rightarrow ReLU \rightarrow Addition. However, one important aspect that has not been studied adequately is the effect of the ordering of components, which has been shown to be quite important by He et al. [2016b]. As suggested by He et al. [2016b], the output range of the residual function should to be $(-\infty, +\infty)$. Activation functions such as ReLU before addition may impede the representational power of deep models. Therefore, we propose a pre-activation variant of residual connections for GCNs, which follows the ordering: Normalization \rightarrow ReLU \rightarrow GraphConv \rightarrow Addition. Empirically, we find that the pre-activation version performs better.

Message Normalization. In our experiments, we find normalization techniques play a crucial role in training deep GCNs. We apply normalization methods such as BatchNorm [Ioffe and Szegedy, 2015] or LayerNorm [Ba et al., 2016] to normalize vertex features. In addition to this, we also propose a *message normalization* (MsgNorm) layer, which can significantly boost the performance of networks with under-performing aggregation functions. The main idea of *MsgNorm* is to normalize the features of the aggregated message $\mathbf{m}_v^{(l)} \in \mathbb{R}^D$ by combining them with other features during the vertex update phase. Suppose we apply the MsgNorm to a simple vertex update function $MLP(\mathbf{h}_v^{(l)} + \mathbf{m}_v^{(l)})$. The vertex update function becomes as follows:

$$\mathbf{h}_{v}^{(l+1)} = \boldsymbol{\phi}^{(l)}(\mathbf{h}_{v}^{(l)}, \mathbf{m}_{v}^{(l)}) = \mathrm{MLP}(\mathbf{h}_{v}^{(l)} + s \cdot \|\mathbf{h}_{v}^{(l)}\|_{2} \cdot \frac{\mathbf{m}_{v}^{(l)}}{\|\mathbf{m}_{v}^{(l)}\|_{2}})$$
(5)

(1)

where MLP(·) is a multi-layer perceptron and s is a learnable scaling factor. The aggregated message $\mathbf{m}_v^{(l)}$ is first normalized by its ℓ_2 norm and then scaled by the ℓ_2 norm of $\mathbf{h}_v^{(l)}$ by a factor of s. In practice, we set the scaling factor s to be a learnable scalar with an initialized value of 1. Note that when $s = \|\mathbf{m}_v^{(l)}\|_2 / \|\mathbf{h}_v^{(l)}\|_2$, the vertex update function reduces to the original form.

5 Experiments

We propose *GENeralized Aggregation Networks* (GEN), which are comprised of generalized message aggregators, pre-activation residual connections, and message normalization layers. To evaluate the effectiveness of different components, we perform extensive experiments on the *Open Graph Benchmark* (OGB), which includes a diverse set of challenging and large-scale datasets. We first conduct a comprehensive ablation study on the task of node property prediction on the *ogbn-proteins* dataset. Then, we apply our GEN framework on another node property prediction dataset (*ogbn-arxiv*) and two graph property prediction datasets (*ogbg-molhiv* and *ogbg-ppa*).

5.1 Experimental Setup

PlainGCN. This baseline model stacks GCN layers with $\{3, 7, 14, 28, 56, 112\}$ depth and without skip connections. Each GCN layer shares the same message passing operator as GEN except the aggregation function is replaced by Sum(·), Mean(·) or Max(·) aggregation. Layer normalization [Ba et al., 2016] is used in every layer before the activation function ReLU.

ResGCN. Similar to Li et al. [2019b], we construct ResGCN by adding residual connections to PlainGCN following the ordering: GraphGonv \rightarrow Normalization \rightarrow ReLU \rightarrow Addition.

ResGCN+. We get the pre-activation version of ResGCN by changing the order of residual connections to Normalization \rightarrow ReLU \rightarrow GraphGonv \rightarrow Addition. We denote it as ResGCN+ to differentiate it from ResGCN.

ResGEN. The ResGEN models are designed using the message passing functions described in Section 4.2. The only difference between ResGEN and ResGCN+ is that generalized message aggregators (*i.e.* SoftMax_Agg_{β}(·) or PowerMean_Agg_p(·)) are used instead of Sum(·), Mean(·), or Max(·). Here we freeze the values of β to 10^n , where $n \in \{-3, -2, -1, 0, 1, 2, 3, 4\}$ and p to $\{-1, 10^{-3}, 1, 2, 3, 4, 5\}$.

DyResGEN. In contrast to ResGEN, DyResGEN learns parameters β and p dynamically for every layer at every gradient descent step. By learning β and p, we avoid the need to painstakingly searching for the best hyper-parameters. More importantly, DyResGEN can learn aggregation functions to be adaptive to the training process and the dataset. We also study DyResGEN with MsgNorm layers that learn the norm scaling factor s of aggregated messages.

Datasets. Traditional graph datasets have been shown to be limited and unable to provide a reliable evaluation and rigorous comparison among methods [Hu et al., 2020] due to several reason including their small scale nature, non-negligible duplication or leakage rates, unrealistic data splits, *etc.* Consequently, we conduct our experiments on the recently released datasets of *Open Graph Benchmark* (OGB) [Hu et al., 2020], which overcome the main drawbacks of commonly used datasets and thus are much more realistic and challenging. OGB datasets cover a variety of real-world applications and span several important domains ranging from social and information networks to biological networks, molecular graphs, and knowledge graphs. They also span a variety of predictions tasks at the level of nodes, graphs, and links/edges. In this work, experiments are performed on two OGB datasets for node property prediction and two OGB datasets for graph property prediction. We introduce these four datasets briefly. More detailed information about OGB datasets can be found in [Hu et al., 2020].

Node Property Prediction. The two chosen datasets deal with protein-protein association networks (ogbn-proteins) and paper citation networks (ogbn-arxiv). *ogbn-proteins* is an undirected, weighted, and typed (according to species) graph containing 132, 534 nodes and 39, 561, 252 edges. All edges come with 8-dimensional features and each node has an 8-dimensional one-hot feature indicating which species the corresponding protein comes from. *ogbn-arxiv* consists of 169, 343 nodes and 1, 166, 243 directed edges. Each node is an arxiv paper represented by a 128-dimensional features and each directed edge indicates the citation direction. For ogbn-proteins, the prediction task is multi-label and ROC-AUC is used as the evaluation metric. For ogbn-arxiv, it is multi-class and evaluated using accuracy.

Graph Property Prediction. Here, we consider two datasets, one of which deals with molecular graphs (ogbg-molhiv) and the other is biological subgraphs (ogbg-ppa). *ogbg-molhiv* has 41, 127 subgraphs, while *ogbg-ppa* consists of 158, 100 subgraphs and it is much denser than ogbg-molhiv. The task of ogbg-molhiv is binary classification and that of ogbg-ppa is multi-class classification. The former is evaluated by the ROC-AUC metric and the latter is assessed by accuracy.

Implementation Details. We first ablate each proposed component on the ogbn-proteins dataset. We then evaluate our model on the other datasets and compare the performances with state-of-the-art (SOTA) methods. Since the ogbn-proteins dataset is very dense and comparably large, full-batch training is infeasible when considering very deep GCNs. We simply apply a random partition to generate batches for both mini-batch training and test. We set the number of partitions to be 10 for training and 5 for test, and we set the batch size to 1 subgraph. A hidden channel size of 64 is used for all the ablated models. An Adam optimizer with a learning rate of 0.01 is used to train models for 1000 epochs. We implement all our models based on PyTorch Geometric [Fey and Lenssen, 2019] and run all our experiments on a single NVIDIA V100 32GB.

5.2 Results

Effect of Residual Connections. Experiments in Table 1 show that residual connections significantly improve the performance of deep GCN models. PlainGCN without skip connections does not gain any improvement from increasing depth. Prominent performance gains can be observed in ResGCN and ResGCN+, as models go deeper. Notably, ResGCN+ reaches 0.858 ROC-AUC with 112 layers, which is 0.7% higher than the counterpart in ResGCN. The average results show a consistent improvement of ResGCN+ for the three aggregators (Sum, Mean and Max). This validates the effectiveness of pre-activation residual connections. We also find that the Max aggregator performs best.

Table 1: Ablation study on residual connections, model depth and aggregators on ogbn-proteins.

	PlainGCN				ResGCN	[ResGCN+		
#layers	Sum	Mean	Max	Sum	Mean	Max	Sum	Mean	Max
3	0.824	0.793	0.834	0.824	0.786	0.824	0.830	0.792	0.829
7	0.811	0.796	0.823	0.831	0.803	0.843	0.841	0.813	0.845
14	0.821	0.802	0.824	0.843	0.808	0.850	0.840	0.813	0.848
28	0.819	0.794	0.825	0.837	0.807	0.847	0.845	0.819	0.855
56	0.824	0.808	0.825	0.841	0.813	0.851	0.843	0.810	0.853
112	0.823	0.810	0.824	0.840	0.805	0.851	0.853	0.820	0.858
avg.	0.820	0.801	0.826	0.836	0.804	0.844	0.842	0.811	0.848

Effect of Generalized Message Aggregators. In Table 2 and Table 3, we examine SoftMax_Agg_{β}(·) and PowerMean_Agg_p(·) aggregators, respectively. As both of them are *generalized mean-max aggregations*, they can theoretically achieve a performance that is at least as good as Mean and Max aggregations through interpolation. For SoftMax_Agg, when $\beta = 10^{-3}$, it performs similarly to Mean aggregation (0.814 *vs*. 0.811). As β increases to 10^2 , it achieves almost the same performance as Max aggregation. 112-layer ResGEN with SoftMax_Agg reaches the best ROC-AUC at 0.860 when $\beta = 10^4$. For PowerMean_Agg, we find that PowerMean_Agg reaches almost the same ROC-AUC as Mean when p = 1 (arithmetic mean). We also observe that all other orders of mean except $p = 10^{-3}$ (akin to geometric mean) achieve better performance than the arithmetic mean. PowerMean_Agg with p = 5 reaches the best result. However, due to the numerical issues in PyTorch, we are not able to use larger p. These results empirically validate the discussion in Section 4.1 regarding Proposition 4 and 5.

Table 2: Ablation study on ResGEN-SoftMax_Agg with different β values on ogbn-proteins.

#layers	mean	10^{-3}	10^{-2}	10^{-1}	1	10	10^{2}	10^{3}	10^{4}	max
3	0.792	0.793	0.785	0.802	0.821	0.820	0.832	0.832	0.831	0.829
7	0.813	0.809	0.802	0.806	0.835	0.840	0.843	0.842	0.846	0.845
14	0.813	0.810	0.814	0.816	0.833	0.845	0.847	0.850	0.845	0.848
28	0.819	0.818	0.809	0.814	0.845	0.847	0.855	0.853	0.855	0.855
56	0.810	0.823	0.823	0.828	0.849	0.851	0.851	0.856	0.855	0.853
112	0.820	0.829	0.824	0.824	0.844	0.857	0.855	0.859	0.860	0.858
avg.	0.811	0.814	0.809	0.815	0.838	0.843	0.847	0.849	0.849	0.848

Learning Dynamic Aggregators. Many previous works have found that different aggregation functions perform very differently on various datasets [Hamilton et al., 2017, Xu et al., 2019b].

#layers	-1	10^{-3}	1	2	3	4	5
3	0.809	0.779	0.802	0.806	0.817	0.813	0.825
7	0.827	0.792	0.797	0.821	0.835	0.839	0.844
14	0.828	0.783	0.814	0.839	0.835	0.845	0.844
28	0.826	0.793	0.816	0.835	0.844	0.856	0.852
56	0.826	0.782	0.818	0.834	0.846	0.854	0.842
112	0.825	0.788	0.824	0.840	0.842	0.852	0.857
avg.	0.823	0.786	0.812	0.829	0.838	0.843	0.845

Table 3: Ablation study on ResGEN-PowerMean_Agg with different p values on ogbn-proteins.

Trying out every possible aggregator or searching hyper-parameters is computationally expensive. Therefore, we propose DyResGEN to explore the potential of learning dynamic aggregators by learning the parameters β , p, and even s within GEN. In Table 4, we find that learning β or $\beta \& s$ of SoftMax_Agg boosts the average performance from 0.838 to 0.850. Specifically, DyResGEN achieves 0.860 when β is learned. We also see a significant improvement in PowerMean_Agg. The dash in the table denotes missing values due to numerical issues. By default, the values of β , p, and s are initialized to 1 at the beginning of training.

Table 4: Ablation study on DyResGEN on ogbn-proteins. β , p and s denote the learned parameters.

	So	ftMax_A	gg	Pow	erMean_	Agg
#layers	Fixed	β	eta&s	Fixed	p	p&s
3	0.821	0.832	0.837	0.802	0.818	0.838
7	0.835	0.846	0.848	0.797	0.841	0.851
14	0.833	0.849	0.851	0.814	0.840	0.849
28	0.845	0.852	0.853	0.816	0.847	0.854
56	0.849	0.860	0.854	0.818	0.846	-
112	0.844	0.858	0.858	0.824	-	-
avg.	0.838	0.850	0.850	0.812	0.838	0.848

Comparison with SOTA. We apply our GCN models to three other OGB datasets and compare all results with SOTA posted on OGB Learderboard at the time of this submission. The methods include GCN [Kipf and Welling, 2016], GraphSAGE [Hamilton et al., 2017], GIN [Xu et al., 2019b], GIN with virtual nodes, GaAN [Zhang et al., 2018], and GatedGCN [Bresson and Laurent, 2018]. The provided results on each dataset are obtained by averaging the results from 10 independent runs. It is clear that our proposed GCN models outperform SOTA in all four datasets. In two of these datasets (ogbn-proteins and ogbg-ppa), the improvement is substantial. The implementation details and more intermediate experimental results can be found in the Appendix.

Table 5: Comparisons with SOTA. * denotes that virtual nodes are used.

	GCN	GraphSAGE	GIN	GIN*	GaAN	GatedGCN	Ours
0 1	0.651 0.717	0.777 0.715	_	_	0.780 -	-	0.858 0.719
ogbg-ppa ogbg-molhiv	0.684 0.761		0.689 0.756	0.704 0.771	_	_ 0.777	0.771 0.786

6 Conclusion

To enable training deeper GCNs, we first propose a differentiable generalized message aggregation function, which defines a family of permutation invariant functions. We believe the definition of such a generalized aggregation function provides a new view to the design of aggregation functions in GCNs. We further introduce a new variant of residual connections and message normalization layers. Empirically, we show the effectiveness of training our proposed deep GCN models, whereby we set a new SOTA on four datasets of the challenging Open Graph Benchmark.

Broader Impact. The proposed DeeperGCN models significantly outperform all the SOTA on the biological and chemical graph datasets of OGB. We believe that our models are able to benefit other scientific research to make contributions to accelerating the progress of discovering new drugs, improving the knowledge of the functions and 3D structures of proteins. Despite the good performance of our models, making GCNs go such deep does require more GPUs memory resources and consume more time. Training such deep models will potentially increase the energy consumption. In the future, we will focus on optimizing the efficiency of DeeperGCN models.

Acknowledgments and Disclosure of Funding

This work was supported by the King Abdullah University of Science and Technology (KAUST) Office of Sponsored Research through the Visual Computing Center (VCC) funding.

References

- I. Armeni, A. Sax, A. R. Zamir, and S. Savarese. Joint 2D-3D-Semantic Data for Indoor Scene Understanding. *ArXiv e-prints*, Feb. 2017.
- J. L. Ba, J. R. Kiros, and G. E. Hinton. Layer normalization. arXiv preprint arXiv:1607.06450, 2016.
- D. Bahdanau, K. Cho, and Y. Bengio. Neural machine translation by jointly learning to align and translate. In Y. Bengio and Y. LeCun, editors, *3rd International Conference on Learning Representations*, 2015.
- P. W. Battaglia, J. B. Hamrick, V. Bapst, A. Sanchez-Gonzalez, V. Zambaldi, M. Malinowski, A. Tacchetti, D. Raposo, A. Santoro, R. Faulkner, et al. Relational inductive biases, deep learning, and graph networks. *arXiv preprint arXiv:1806.01261*, 2018.
- X. Bresson and T. Laurent. An experimental study of neural networks for variable graphs. In *International Conference on Learning Representations Workshop*, 2018.
- J. Bruna, W. Zaremba, A. Szlam, and Y. LeCun. Spectral networks and locally connected networks on graphs. *arXiv preprint arXiv:1312.6203*, 2013.
- J. Chen, T. Ma, and C. Xiao. Fastgen: fast learning with graph convolutional networks via importance sampling. *arXiv preprint arXiv:1801.10247*, 2018a.
- J. Chen, J. Zhu, and L. Song. Stochastic training of graph convolutional networks with variance reduction. In *International Conference on Machine Learning*, pages 941–949, 2018b.
- W.-L. Chiang, X. Liu, S. Si, Y. Li, S. Bengio, and C.-J. Hsieh. Cluster-gcn: An efficient algorithm for training deep and large graph convolutional networks. In *Proceedings of the 25th ACM SIGKDD International Conference on Knowledge Discovery & Data Mining*, pages 257–266, 2019.
- M. Defferrard, X. Bresson, and P. Vandergheynst. Convolutional neural networks on graphs with fast localized spectral filtering. In *Advances in neural information processing systems*, pages 3844–3852, 2016.
- M. Fey and J. E. Lenssen. Fast graph representation learning with PyTorch Geometric. In *ICLR Workshop on Representation Learning on Graphs and Manifolds*, 2019.
- B. Gao and L. Pavel. On the properties of the softmax function with application in game theory and reinforcement learning. *arXiv preprint arXiv:1704.00805*, 2017.
- H. Gao, Z. Wang, and S. Ji. Large-scale learnable graph convolutional networks. In Proceedings of the 24th ACM SIGKDD International Conference on Knowledge Discovery & Data Mining, pages 1416–1424, 2018.
- J. Gilmer, S. S. Schoenholz, P. F. Riley, O. Vinyals, and G. E. Dahl. Neural message passing for quantum chemistry. In *Proceedings of the 34th International Conference on Machine Learning*, 2017.

- A. Grover and J. Leskovec. node2vec: Scalable feature learning for networks. In Proceedings of the 22nd ACM SIGKDD international conference on Knowledge discovery and data mining, pages 855–864, 2016.
- W. Hamilton, Z. Ying, and J. Leskovec. Inductive representation learning on large graphs. In *Advances in neural information processing systems*, pages 1024–1034, 2017.
- K. He, X. Zhang, S. Ren, and J. Sun. Deep residual learning for image recognition. In *Proceedings* of the IEEE conference on computer vision and pattern recognition, pages 770–778, 2016a.
- K. He, X. Zhang, S. Ren, and J. Sun. Identity mappings in deep residual networks. In *European conference on computer vision*, pages 630–645. Springer, 2016b.
- M. Henaff, J. Bruna, and Y. LeCun. Deep convolutional networks on graph-structured data. *arXiv* preprint arXiv:1506.05163, 2015.
- G. Hinton, O. Vinyals, and J. Dean. Distilling the knowledge in a neural network. *arXiv preprint arXiv:1503.02531*, 2015.
- W. Hu, M. Fey, M. Zitnik, Y. Dong, H. Ren, B. Liu, M. Catasta, and J. Leskovec. Open graph benchmark: Datasets for machine learning on graphs. arXiv preprint arXiv:2005.00687, 2020.
- G. Huang, Z. Liu, L. Van Der Maaten, and K. Q. Weinberger. Densely connected convolutional networks. In *Proceedings of the IEEE conference on computer vision and pattern recognition*, pages 4700–4708, 2017.
- S. Ioffe and C. Szegedy. Batch normalization: Accelerating deep network training by reducing internal covariate shift. *arXiv preprint arXiv:1502.03167*, 2015.
- N. Keriven and G. Peyré. Universal invariant and equivariant graph neural networks. In Advances in Neural Information Processing Systems, pages 7090–7099, 2019.
- T. N. Kipf and M. Welling. Semi-supervised classification with graph convolutional networks. *arXiv* preprint arXiv:1609.02907, 2016.
- J. Klicpera, A. Bojchevski, and S. Günnemann. Predict then propagate: Graph neural networks meet personalized pagerank. In *International Conference on Learning Representations (ICLR)*, 2019.
- A. N. Kolmogorov and G. Castelnuovo. *Sur la notion de la moyenne*. G. Bardi, tip. della R. Accad. dei Lincei, 1930.
- Y. LeCun, S. Chopra, R. Hadsell, M. Ranzato, and F. Huang. A tutorial on energy-based learning. *Predicting structured data*, 1(0), 2006.
- R. Levie, F. Monti, X. Bresson, and M. M. Bronstein. Cayleynets: Graph convolutional neural networks with complex rational spectral filters. *IEEE Transactions on Signal Processing*, 67(1): 97–109, 2018.
- G. Li, M. Müller, G. Qian, I. C. Delgadillo, A. Abualshour, A. K. Thabet, and B. Ghanem. Deepgcns: Making gcns go as deep as cnns. *CoRR*, abs/1910.06849, 2019a.
- G. Li, M. Müller, A. Thabet, and B. Ghanem. Deepgcns: Can gcns go as deep as cnns? In *The IEEE International Conference on Computer Vision (ICCV)*, 2019b.
- Q. Li, Z. Han, and X.-M. Wu. Deeper Insights into Graph Convolutional Networks for Semi-Supervised Learning. In *The Thirty-Second AAAI Conference on Artificial Intelligence*. AAAI, 2018.
- R. Li, S. Wang, F. Zhu, and J. Huang. Adaptive graph convolutional neural networks. In *Thirty-second* AAAI conference on artificial intelligence, 2018.
- H. Maron, H. Ben-Hamu, N. Shamir, and Y. Lipman. Invariant and equivariant graph networks. In *International Conference on Learning Representations*, 2019a.
- H. Maron, E. Fetaya, N. Segol, and Y. Lipman. On the universality of invariant networks. *arXiv* preprint arXiv:1901.09342, 2019b.

- F. Monti, D. Boscaini, J. Masci, E. Rodola, J. Svoboda, and M. M. Bronstein. Geometric deep learning on graphs and manifolds using mixture model cnns. In *Proceedings of the IEEE Conference on Computer Vision and Pattern Recognition*, pages 5115–5124, 2017a.
- F. Monti, M. Bronstein, and X. Bresson. Geometric matrix completion with recurrent multi-graph neural networks. In Advances in Neural Information Processing Systems, pages 3697–3707, 2017b.
- V. Nair and G. E. Hinton. Rectified linear units improve restricted boltzmann machines. In *Proceedings of the 27th international conference on machine learning (ICML-10)*, pages 807–814, 2010.
- M. Niepert, M. Ahmed, and K. Kutzkov. Learning convolutional neural networks for graphs. In International conference on machine learning, pages 2014–2023, 2016.
- B. Perozzi, R. Al-Rfou, and S. Skiena. Deepwalk: Online learning of social representations. In Proceedings of the 20th ACM SIGKDD international conference on Knowledge discovery and data mining, pages 701–710, 2014.
- C. R. Qi, H. Su, K. Mo, and L. J. Guibas. Pointnet: Deep learning on point sets for 3d classification and segmentation. In *Proceedings of the IEEE conference on computer vision and pattern recognition*, pages 652–660, 2017.
- A. Rahimi, T. Cohn, and T. Baldwin. Semi-supervised user geolocation via graph convolutional networks. 04 2018.
- Y. Rong, W. Huang, T. Xu, and J. Huang. Dropedge: Towards deep graph convolutional networks on node classification. In *International Conference on Learning Representations*, 2020.
- L. Tang and H. Liu. Relational learning via latent social dimensions. In *Proceedings of the 15th ACM SIGKDD international conference on Knowledge discovery and data mining*, pages 817–826. ACM, 2009.
- P. Veličković, G. Cucurull, A. Casanova, A. Romero, P. Liò, and Y. Bengio. Graph attention networks. In *International Conference on Learning Representations*, 2018.
- N. Wale, I. A. Watson, and G. Karypis. Comparison of descriptor spaces for chemical compound retrieval and classification. *Knowledge and Information Systems*, 14(3):347–375, 2008.
- Y. Wang, Y. Sun, Z. Liu, S. E. Sarma, M. M. Bronstein, and J. M. Solomon. Dynamic graph cnn for learning on point clouds. arXiv preprint arXiv:1801.07829, 2018.
- Y. Wang, Y. Sun, Z. Liu, S. E. Sarma, M. M. Bronstein, and J. M. Solomon. Dynamic graph cnn for learning on point clouds. ACM Transactions on Graphics (TOG), 38(5):1–12, 2019.
- B. Weisfeiler and A. A. Lehman. A reduction of a graph to a canonical form and an algebra arising during this reduction. *Nauchno-Technicheskaya Informatsia*, 2(9):12–16, 1968.
- B. Xu, H. Shen, Q. Cao, Y. Qiu, and X. Cheng. Graph wavelet neural network. In *International Conference on Learning Representations*, 2019a.
- K. Xu, C. Li, Y. Tian, T. Sonobe, K. Kawarabayashi, and S. Jegelka. Representation learning on graphs with jumping knowledge networks. In *Proceedings of the 35th International Conference on Machine Learning*, 2018.
- K. Xu, W. Hu, J. Leskovec, and S. Jegelka. How powerful are graph neural networks? In *International Conference on Learning Representations*, 2019b.
- Z. Yang, W. W. Cohen, and R. Salakhutdinov. Revisiting semi-supervised learning with graph embeddings. In *Proceedings of the 33rd International Conference on International Conference on Machine Learning-Volume 48*, pages 40–48, 2016.
- R. Ying, R. He, K. Chen, P. Eksombatchai, W. L. Hamilton, and J. Leskovec. Graph convolutional neural networks for web-scale recommender systems. In *Proceedings of the 24th ACM SIGKDD International Conference on Knowledge Discovery & Data Mining*, pages 974–983. ACM, 2018.

- F. Yu and V. Koltun. Multi-scale context aggregation by dilated convolutions. In ICLR, 2016.
- M. Zaheer, S. Kottur, S. Ravanbakhsh, B. Poczos, R. R. Salakhutdinov, and A. J. Smola. Deep sets. In *Advances in neural information processing systems*, pages 3391–3401, 2017.
- H. Zeng, H. Zhou, A. Srivastava, R. Kannan, and V. Prasanna. GraphSAINT: Graph sampling based inductive learning method. In *International Conference on Learning Representations*, 2020.
- J. Zhang, X. Shi, J. Xie, H. Ma, I. King, and D. Yeung. Gaan: Gated attention networks for learning on large and spatiotemporal graphs. In *Proceedings of the Thirty-Fourth Conference on Uncertainty in Artificial Intelligence*, pages 339–349, 2018.
- L. Zhao and L. Akoglu. Pairnorm: Tackling oversmoothing in gnns. *International Conference on Learning Representations*, 2020.
- M. Zitnik and J. Leskovec. Predicting multicellular function through multi-layer tissue networks. *Bioinformatics*, 33(14):i190–i198, 2017.

A Discussion on Generalized Message Aggregation Functions

The definition of generalized message aggregation functions help us to find a family of differentiable permutation invariant aggregators. In order to cover the Mean and Max aggregations into the function space, we propose two variants of generalized mean-max aggregation functions, *i.e.* SoftMax_Agg_{β}(·) and PowerMean_Agg_p(·). They can also be instantiated as a Min aggregator as β or p goes to $-\infty$. We show an illustration of the proposed aggregation functions in Figure 1. Although we do not generalize the proposed functions to the Sum aggregation in this work. It could be easily realized by introducing another control variable on the degree of vertices. For instance, we define the form of the function as $|\mathcal{N}(v)|^y \cdot \zeta_x(\cdot)$ by introducing a variable y. We can observe that the function becomes a Sum aggregation when $\zeta_x(\cdot)$ is a Mean aggregation and y = 1. We leave it for our future work.

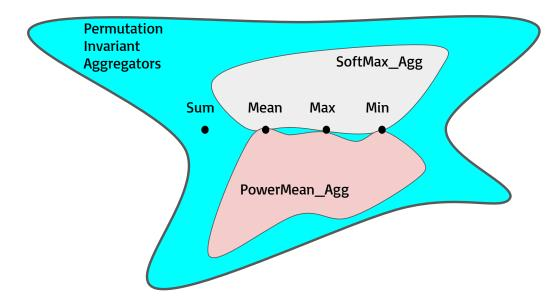


Figure 1: Illustration of Generalized Message Aggregation Functions

B Proof for Proposition 4

Proof. Suppose we have $N = |\mathcal{N}(v)|$. We denote the message set as $\mathbf{M} = \{\mathbf{m}_1, ..., \mathbf{m}_N\}$, $\mathbf{m}_i \in \mathbb{R}^D$. We first show for any message set, SoftMax_Agg_{β}(\mathbf{M}) = $\sum_{j=1}^{N} \frac{\exp(\beta \mathbf{m}_j)}{\sum_{i=1}^{N} \exp(\beta \mathbf{m}_i)} \cdot \mathbf{m}_j$ satisfies Definition 2. Let ρ denotes a permutation on the message set \mathbf{M} . $\forall \beta \in \mathbb{R}$, for any $\rho \star \mathbf{M} = \{\mathbf{m}_{\rho(1)}, ..., \mathbf{m}_{\rho(N)}\}$, it is obvious that $\sum_{i=\rho(1)}^{\rho(N)} \exp(\beta \mathbf{m}_i) = \sum_{i=1}^{N} \exp(\beta \mathbf{m}_i)$ and $\sum_{j=\rho(1)}^{\rho(N)} \exp(\beta \mathbf{m}_j) \cdot \mathbf{m}_j = \sum_{j=1}^{N} \exp(\beta \mathbf{m}_j) \cdot \mathbf{m}_j$ since the Sum function is a permutation invariant function. Thus, we have SoftMax_Agg_{β}(\mathbf{M}) = SoftMax_Agg_{β}($\rho \star \mathbf{M}$). SoftMax_Agg_{β}(\cdot) satisfies Definition 2.

We now prove SoftMax_Agg_β(·) satisfies Definition 3, *i.e.* $\lim_{\beta \to 0}$ SoftMax_Agg_β(·) = Mean(·) and $\lim_{\beta \to \infty}$ SoftMax_Agg_β(·) = Max(·). For the k-th dimension, we have input message features as $\{m_1^{(k)}, ..., m_N^{(k)}\}$. $\lim_{\beta \to 0}$ SoftMax_Agg_β($\{m_1^{(k)}, ..., m_N^{(k)}\}$) = $\sum_{j=1}^N \frac{\exp(\beta m_j^{(k)})}{\sum_{i=1}^N \exp(\beta m_i^{(k)})} \cdot m_j^{(k)} =$ $\sum_{j=1}^N \frac{1}{N} \cdot m_j^{(k)} = \frac{1}{N} \sum_{j=1}^N \cdot m_j^{(k)} = Mean(\{m_1^{(k)}, ..., m_N^{(k)}\})$. Suppose we have c elements that are equal to the maximum value m^* . When $\beta \to \infty$, we have:

$$\frac{\exp(\beta m_j^{(k)})}{\sum_{i=1}^N \exp(\beta m_i^{(k)})} = \frac{1}{\sum_{i=1}^N \exp(\beta (m_i^{(k)} - m_j^{(k)}))} = \begin{cases} 1/c & \text{for } m_j^{(k)} = m^*\\ 0 & \text{for } m_j^{(k)} < m^* \end{cases}$$
(6)

We obtain $\lim_{\beta\to\infty}$ SoftMax_Agg_{β}({ $m_1^{(k)}, ..., m_N^{(k)}$ }) = $c \cdot \frac{1}{c} \cdot m^* = m^* = Max({<math>m_1^{(k)}, ..., m_N^{(k)}$ }). It is obvious that the conclusions above generalize to all the dimensions. Therefore, SoftMax_Agg_{β}(·) is a generalized mean-max aggregation function.

C Proof for Proposition 5

Proof. Suppose we have $N = |\mathcal{N}(v)|$. We denote the message set as $\mathbf{M} = \{\mathbf{m}_1, ..., \mathbf{m}_N\}$, $\mathbf{m}_i \in \mathbb{R}^D_+$. We have PowerMean_Agg_p(\mathbf{M}) = $(\frac{1}{N}\sum_{i=1}^N \mathbf{m}_i^p)^{1/p}$, $p \neq 0$. Clearly, for any permutation $\rho \star \mathbf{M} = \{\mathbf{m}_{\rho(1)}, ..., \mathbf{m}_{\rho(N)}\}$, PowerMean_Agg_p($\rho \star \mathbf{M}$) = PowerMean_Agg_p(\mathbf{M}). Hence, PowerMean_Agg_p(\cdot) satisfies Definition 2. Then we prove PowerMean_Agg_p(\cdot) satisfies Definition 3 *i.e.* PowerMean_Agg_{p=1}(\cdot) = Mean(\cdot) and $\lim_{p\to\infty}$ PowerMean_Agg_p(\cdot) = Max(\cdot). For the k-th dimension, we have input message features as $\{m_1^{(k)}, ..., m_N^{(k)}\}$. PowerMean_Agg_{p=1}($\{m_1^{(k)}, ..., m_N^{(k)}\}$) = $\frac{1}{N}\sum_{i=1}^N \cdot m_i^{(k)}$ = Mean($\{m_1^{(k)}, ..., m_N^{(k)}\}$). Assume we have c elements that are equal to the maximum value m^* . When $p \to \infty$, we have:

$$\lim_{p \to \infty} \text{PowerMean}_{Agg_p}(\{m_1^{(k)}, ..., m_N^{(k)}\}) = (\frac{1}{N} \sum_{i=1}^N (m_i^{(k)})^p)^{1/p} = (\frac{1}{N} (m^*)^p \sum_{i=1}^N (\frac{m_i^{(k)}}{m^*})^p)^{1/p}$$
(7)

$$= \left(\frac{c}{N}(m^*)^p\right)^{1/p} \stackrel{m^*>0}{=} m^*$$
(8)

We have $\lim_{p\to\infty} \operatorname{PowerMean}_{\operatorname{Agg}_p}(\{m_1^{(k)},...,m_N^{(k)}\}) = m^* = \operatorname{Max}(\{m_1^{(k)},...,m_N^{(k)}\})$. The conclusions above hold for all the dimensions. Thus, $\operatorname{PowerMean}_{\operatorname{Agg}_p}(\cdot)$ is a generalized meanmax aggregation function.

D Analysis of DyResGEN

We provide more analysis and some interesting findings of DyResGEN in this section. The experimental results of DyResGEN in this section are obtained on ogbn-proteins dataset. We visualize the learning curves of learnable parameters β , p and s of 7-layer DyResGEN with SoftMax_Agg_{β}(·) aggregator and PowerMean_Agg_n(\cdot) aggregator respectively. Note that MsgNorm layers with the norm scaling factor s are used. All learnable parameters are initialized as 1. Dropout with a rate of 0.1 is used for each layer to prevent over-fitting. The learning curves of learnable parameters of SoftMax_Agg_{β}(·) are shown in Figure 2. We observe that both β and s change dynamically during the training. The β parameters of some layers tend to be stable after 200 training epochs. Specially, the 6-th layer learns a β to be approximately 0 which behaves like a Mean aggregation. For the norm scaling factor s, we find that the s of the first layer converges to 0. It indicates that the network learns to aggregation less information from the neighborhood at the first GCN layer, which means a MLP layer could be sufficient for the first layer. Furthermore, we observe that the values of s at deeper layers (4, 5, 6, 7) are generally larger than the values at shallow layers (1, 2, 3). It illustrates that the network learns to scale the aggregated messages of the deeper layers with higher scaling factors. Similar phenomena of PowerMean_Agg_n(\cdot) aggregator are demonstrated in Figure 3. The change of p shows a larger fluctuation than β . For the norm scaling factor s, the value at the first layer is also learned to be small.

E More Details on the Experiments

In this section, we provide more experimental details on the OGB datasets (ogbn-proteins, ogbnarxiv, ogbg-ppa and ogbg-molhiv). For a fair comparison with SOTA methods, we provide results on each dataset by averaging the results from 10 independent runs. We provide the details of the model configuration on each dataset. The evaluation results of those 10 independent runs and the corresponding mean and standard deviation are reported in Table 6. The mean and standard deviation are calculated from the raw results. We keep 3 and 4 decimal places for the mean and standard deviation respectively. All models are implemented based on PyTorch Geometric and all experiments are performed on a single NVIDIA V100 32GB.

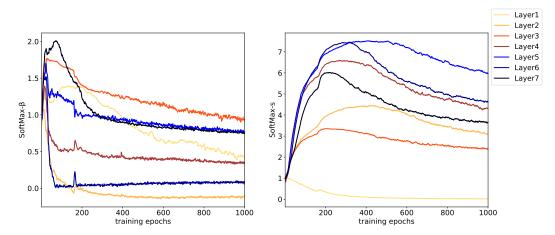


Figure 2: Learning curves of 7-layer DyResGEN with SoftMax_Agg $_{\beta}(\cdot)$ and MsgNorm.

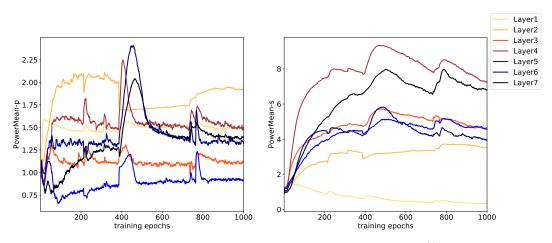


Figure 3: Learning curves of 7-layer DyResGEN with PowerMean_Agg $_p(\cdot)$ and MsgNorm.

ogbn-proteins	ogbn-arxiv	ogbg-ppa	ogbg-molhiv
0.858	0.721	0.768	0.774
0.858	0.719	0.775	0.805
0.857	0.719	0.760	0.789
0.855	0.718	0.779	0.768
0.855	0.718	0.773	0.774
0.860	0.721	0.767	0.788
0.858	0.721	0.769	0.794
0.859	0.718	0.785	0.783
0.859	0.717	0.765	0.786
0.860	0.720	0.772	0.798
0.858 ± 0.0017	0.719 ± 0.0016	0.771 ± 0.0071	0.786 ± 0.0117

Table 6: Results of 10 independent runs on each dataset. The best result among 10 runs is highlighted.

ogbn-proteins. For both ogbn-proteins and ogbg-ppa, there is no node feature provided. We initialize the features of nodes through aggregating the features of their connected edges by a Sum aggregation, *i.e.* $\mathbf{x_i} = \sum_{j \in \mathcal{N}(i)} \mathbf{e}_{i,j}$, where $\mathbf{x_i}$ denotes the initialized node features and $\mathbf{e}_{i,j}$ denotes the input edge features. We train a 112-layer DyResGEN with SoftMax_Agg_β(·) aggregator. A hidden channel size of 64 is used. A layer normalization and a dropout with a rate of 0.1 are used for each layer. We train the model for 1000 epochs with an Adam optimizer with a learning rate of 0.01.

ogbn-arxiv. We train a 28-layer ResGEN model with SoftMax_Agg_{β}(·) aggregator where β is fixed as 0.1. Full batch training and test are applied. A batch normalization is used for each layer. The hidden channel size is 128. We apply a dropout with a rate of 0.5 for each layer. An Adam optimizer with a learning rate of 0.01 is used to train the model for 500 epochs.

ogbg-ppa. As mentioned, we initialize the node features via a Sum aggregation. We train a 28-layer ResGEN model with SoftMax_Agg_{β}(·) aggregator where β is fixed as 0.01. We apply a layer normalization for each layer. The hidden channel size is set as 128. A dropout with a rate of 0.5 is used for each layer. We use an Adam optimizer with a learning rate of 0.01 to train the model for 200 epochs.

ogbg-molhiv. We train a 7-layer DyResGEN model with SoftMax_Agg_{β}(·) aggregator where β is learnable. A batch normalization is used for each layer. We set the hidden channel size as 256. A dropout with a rate of 0.5 is used for each layer. An Adam optimizer with a learning rate of 0.01 are used to train the model for 300 epochs.