# **HRDNet: High-resolution Detection Network for Small Objects**

Ziming Liu<sup>1</sup>, Guangyu Gao<sup>1</sup>, Lin Sun<sup>2</sup> and Zhiyuan Fang<sup>1</sup>

<sup>1</sup>Beijing Institute of Technology <sup>2</sup>SAMSUNG SEMICONDUCTOR INC.

### Abstract

Small object detection is challenging because small objects do not contain detailed information and may even disappear in the deep network. Usually, feeding high-resolution images into a network can alleviate this issue. However, simply enlarging the resolution will cause more problems, such as that, it aggravates the large variant of object scale and introduces unbearable computation cost. To keep the benefits of high-resolution images without bringing up new problems, we proposed the High-Resolution Detection Network (HRDNet). HRD-Net takes multiple resolution inputs using multidepth backbones. To fully take advantage of multiple features, we proposed Multi-Depth Image Pyramid Network (MD-IPN) and Multi-Scale Feature Pyramid Network (MS-FPN) in HRDNet. MD-IPN maintains multiple position information using multiple depth backbones. Specifically, highresolution input will be fed into a shallow network to reserve more positional information and reducing the computational cost while low-resolution input will be fed into a deep network to extract more semantics. By extracting various features from high to low resolutions, the MD-IPN is able to improve the performance of small object detection as well as maintaining the performance of middle and large objects. MS-FPN is proposed to align and fuse multi-scale feature groups generated by MD-IPN to reduce the information imbalance between these multi-scale multi-level features. Extensive experiments and ablation studies are conducted on the standard benchmark dataset MS COCO2017, Pascal VOC2007/2012 and a typical small object dataset, VisDrone 2019. Notably, our proposed HRDNet achieves the state-of-the-art on these datasets and it performs better on small objects.

## 1 Introduction

Object detection is challenging while it has widespread applications. With the advances of deep learning, object detection achieves the remarkable progress. According to whether the proposals are generated by an independent learning stage or directly and densely sample possible locations, object detection can be classified into two-stage or one-stage models. Compared to two-stage detectors [Cai and Vasconcelos, 2018; Ren *et al.*, 2017] one stage methods [Lin *et al.*, 2017b; Liu *et al.*, 2016] are less complex, therefore, it can run faster with some precision loss. While most existed successful methods are based on anchor mechanism, the recent state-ofthe-art methods focus on anchor-free detection mostly, e.g. CornerNet [Law and Deng, 2018], FCOS [Tian *et al.*, 2019], FSAF [Zhu *et al.*, 2019a]. These CNN based detection methods are very powerful because it can create some low-level abstractions of the images like lines, circles and then 'iteratively combine' them into some objects, but this is also the reason that they struggle with detecting small objects.

Generally, the object detection algorithms mentioned above can achieve good performance, as long as the features extracted from the backbone network are strong enough. Usually, a huge and deep CNN backbone extracts multi-level features and then refine them with feature pyramid network (FPN). Most time, these detection models benefit from deeper backbone, while the deeper backbone also introduces more computation cost and memory usage.

Commonly, the detection performance is extremely sensitive to the resolution of input. High-resolution images are more suitable for small object detection, which reserves more details and position information. But high-resolution also introduces new problems, such as, (i) it's easy to damage the detection of large objects, as shown in Table 1; (ii) Detection always needs a deeper network for more powerful semantics, resulting in an unaffordable computing cost. Actually, it's essential to use the high-resolution image for small object detection, and also the deeper backbone for small scale images. But we should deal with the trade-offs between large and small object detection, as well as high performance and low computational complexity.

To solve these problems, we propose a new architecture, High-resolution Detection Network (HRDNet). As shown in Figure 1, it includes two parts: Multi-Depth Image Pyramid Network (MD-IPN) and Multi-Scale Feature Pyramid Network (MS-FPN). The main idea of the HRDNet is to use a deep backbone to process low-resolution images while using a shallow backbone to process high-resolution images. The advantage of extracting features from high-resolution images

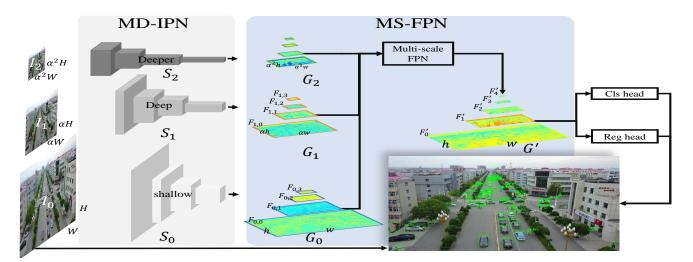


Figure 1: The overall structure of HRDNet, composed by MD-IPN and MS-FPN. The input of HRDNet is an image pyramid with N images, N = 3 in this figure, the decreasing ratio is  $\alpha$ . The outputs of MD-IPN are N groups feature pyramids, the decreasing ratio of each feature pyramid is 2. MS-FPN fuses these features into single one feature pyramid  $\{F'_0, F'_1, F'_2, F'_3, F'_4\}$ , which is used for object detection. The exemplar comes from VisDrone2019 validation set.

with the shallow and tiny network has been demonstrated in [Pang *et al.*, 2019a]. With HRDNet, we can not only get more details for a small object in high-resolution, but also guarantee the efficiency and effectiveness by integrating multi-depth and multi-scale deep networks.

MD-IPN can be regarded as a variant of the image pyramid network with multiple streams, as shown in Figure 1. MD-IPN is dealing with the trade-offs between large and small object detection, as well as high performance and low computational complexity. We extract features from the high-resolution image using a shallow backbone network. Because of the weak semantic representation power of the shallow backbone network, we also need deep backbones to obtain semantically strong features by feeding low-resolution images in. Thus, the inputs of the MD-IPN form an image pyramid with a fixed decreasing ratio of  $\alpha \in [0, 1]$ . The output of MD-IPN is a series of multi-scale feature groups, and each group contains multi-level feature maps.

The multi-scale feature groups extend the standard feature pyramid by adding multi-scale streams. Therefore, traditional FPN can't be directly applied here. To fuse these multi-scale feature groups properly, we proposed the Multi-Scale Feature Pyramid Network (MS-FPN). As shown in Figure 2, the information of images not only propagates from high-level features to low-level features inside the multi-level feature pyramid but also between streams of different scales in MD-IPN.

Before going through the details, we summarize our contributions as follows:

- We comprehensively analyzed the factors that small object detection depends on and the trade-off between performance and efficiency, as well as proposed a novel high-resolution detection network, HRDNet, considering both image pyramid and feature pyramid.
- In HRDNet, we designed the multi-depth and multistream module, MD-IPN to balance the performance be-

tween small, middle and large objects. We proposed another new module, MS-FPN to combine different semantic representations from these multi-scale feature groups.

• Extensive ablation studies validate the effectiveness and efficiency of the proposed approach. The performance of bench-marking on several datasets show that our approach achieves the state-of-the-art performance on object detection, particularly on small object detection. Meanwhile, we hope such practice of small object detection could shed the light for other researches.

## 2 Related Work

Object detection is a basic task for many downstream tasks in computer vision. The state-of-the-art detection networks include one stage model, e.g., RetinaNet [Lin *et al.*, 2017b], Yolo-v3 [Farhadi and Redmon, 2018], Center net [Duan *et al.*, 2019], FSAF [Zhu *et al.*, 2019a], Corner net [Law and Deng, 2018] and two-stage model, e.g., Faster R-CNN [Ren *et al.*, 2017], Cascade R-CNN [Cai and Vasconcelos, 2018] etc.). Nevertheless, the proposed HRDNet is a more fundamental framework that could be the backbone network for most of the detection models, as mentioned above, such as RetinaNet and Cascade R-CNN.

**Small object detection** The detection performance is largely restricted by small object detection in most datasets. Therefore, there are many researches specializing in small object detection. For example, [Kisantal *et al.*, 2019] proposed oversampling and copy-pasting small objects to solve such a problem. Perceptual GAN [Li *et al.*, 2017] generated super-resolved features and stacked them into feature maps of small objects to enhance the representations. DetNet [Li *et al.*, 2018] maintained the spatial resolution and has a large receptive field to improve small object detection. SNIP [Singh and Davis, 2018] resized images to different resolutions and

only train samples which is close to ground truth. SNIPER [Singh *et al.*, 2018] is proposed to use regions around the bounding box to remove the influence of background. Unlike these methods, we combine both image pyramid and feature pyramid together, with which it not only effectively improves the detection performance of small targets, but also ensure the detection performance of other objects.

**High-resolution detection** Some studies already explored to do object detection on high-resolution images. [Pang *et al.*, 2019a] proposed a fast tiny detection network for high-resolution remote sensing images. [Růžička and Franchetti, 2018] proposed an attention pipeline to achieve fast detection on 4K or 8K videos using YOLO v2 [Redmon and Farhadi, 2017]. However, these works did not fully explore the effect of high-resolution images for small object detection, which is what we concentrate on.

Feature-level imbalance To capture the semantic information of objects from different scales, multi-level features are commonly used for object detection. However, they have serious feature-level imbalance because they convey different semantic information. Feature Pyramid Network (FPN) [Lin et al., 2017a] introduced a top-down pathway to transmit semantic information, alleviating the feature imbalance problem in some degree. Based on FPN, PANet [Liu et al., 2018a] involved a bottom-up path to enrich the location information of deep layers. The authors of Libra R-CNN [Pang and Chen, 2019] revealed and tried to deal with the sample level, feature level, and objective level imbalance issues. Pang et al. [Pang et al., 2019b] proposed a light weighted module to produce featured image pyramid features to augment the output feature pyramid. While these methods only focus on multi-level features. Here, We solve the feature-level imbalance from a new angle, we proposed a new module called Multi-scale FPN to solve the imbalance not only from multi-level features but also from multi-scale feature groups.

## **3** High-Resolution Detection Network

Obviously, high-resolution images are important for small object detection. Unfortunately, high-resolution images will introduce unaffordable computation costs to deep networks. At the same time, high-resolution images aggravate the variance of object scales, worsening the performance of large objects, as shown in Table 1. To balance computation costs and variance of objects scales while keeping the performance of all the classes, we proposed the High-Resolution Detection Network (HRDNet). The HRDNet is a general concept that is compatible with any alternative detection method.

More specifically, HRDNet is designed with two novel modules, Multi-Depth Image Pyramid Network (MD-IPN) and Multi-Scale Feature Pyramid Network (MS-FPN). In MD-IPN, an image pyramid is processed by backbones with different depth, i.e., using deep CNNs for the low-resolution images while using shallow CNNs for the high-resolution images, as shown in Figure 1. After that, to fuse the multi-scale groups of multi-level features from MD-IPN, MS-FPN is proposed as a more reasonable feature pyramid architecture (Figure 2).

## 3.1 MD-IPN

The MD-IPN is composed of N independent backbones with various depth to process the image pyramid. We term each backbone as a *stream*. HRDNet can be generalized to more streams, but to better illustrate the main idea, we mainly discuss the two-stream HRDNet and three-stream HRDNet. Figure 1 presents an example of three-stream HRDNet. Given an image I with resolution R, the high-resolution image (I<sub>0</sub> with R) is processed by a stream of shallow CNN (S<sub>0</sub>), the lower-resolution images (I<sub>1</sub> and I<sub>2</sub> with  $\alpha R$  and  $\alpha^2 R$ , and  $\alpha = 0.5$ .) is processed by streams of deeper CNN (S<sub>1</sub> and S<sub>2</sub>). Generally, we can build an image pyramid network with N independent parallel streams,  $S_i, i = \{0, 1, 2, ..., N - 1\}$ . We use  $\{I_i\}_{i=0}^{N-1}$  to represent the input images with differ-

We use  $\{I_i\}_{i=0}^{N-1}$  to represent the input images with different resolutions given the *original image*  $I_0$  with the highest resolution. The outputs of the multi scale image pyramid are N feature groups  $\{\mathcal{G}_i\}_{i=0}^{N-1}$ . Each group  $\mathcal{G}_i$  contains a set of multi-level features  $\{F_{i,j}\}$ , where  $i \in \{0, 1, 2, ..., N-1\}$  is the multi-scale index and  $j \in \{0, 1, 2, ..., M-1\}$  is the multi-level index. For example, in Figure 1, the value of N and M are 3, 4, respectively, and the relation can be formulated as

$$\mathcal{G}_i = \mathcal{S}_i(I_i) = \{F_{i,0}, F_{i,1}, F_{i,2}, F_{i,3}\},\tag{1}$$

where  $i \in \{0, 1, 2, \cdots, N-1\}$ .

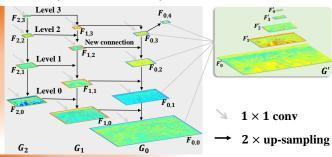


Figure 2: The details of MS-FPN, in which there is a feature pyramid with three streams and four levels. The horizontal orange bar indicates the depth of  $S_i$ , the vertical orange bar indicates the depth of a single backbone. Better to be viewed in color and zoom in.

### 3.2 MS-FPN

Feature pyramid network (FPN) is one of the key components for most object detection algorithms. It combines lowresolution, semantically strong features with high-resolution, semantically weak features via a top-down pathway and lateral connections.

In our proposed HRDNet, the MD-IPN generates multiscale (different resolution) and multi-level (different hierarchy of features) features. To deal with the multi-scale hierarchy features, we also proposed the Multi-Scale FPN (MS-FPN). Different from FPN, semantic information propagates not only from high-level features to low-level features but also from deep stream (low-resolution) to shallow stream (high-resolution). Therefore, there are two directions for the computation of the multi-scale FPN. The basic operation in multi-scale FPN is same as traditional FPN, i.e.,  $1 \times 1$ Convolution,  $2 \times$  up-sampling and sum-up.

model	resolution	pedestrian	people	bicycle	car	van	truck	tricycle	awning-tri	bus	motor	mAP
Cascade R-CNN	$1333 \times 800$	37.9	27.7	13.3	74.3	44.6	34.7	24.6	13.2	52.4	38.3	36.1
Cascade R-CNN	$2666 \times 1600$	51.5	38.0	20.2	80.0	48.0	32.4	28.2	12.1	44.8	47.5	40.3
HRDNet	$2000 \times 1200$	49.6	37.2	17.4	79.8	47.9	36.9	30.4	15.3	56.0	48.7	41.9
HRDNet	$2666 \times 1600$	55.8	42.4	23.1	82.4	51.2	42.1	34.3	16.3	59.7	53.8	46.1
HRDNet †	$2666 \times 1600$	56.7	45.1	27.7	82.6	51.3	43.0	37.6	18.8	58.9	56.4	47.8

Table 1: **Performance Comparison of Cascade R-CNN and HRDNet with different resolution's input.** The HRDNet here is a two streams version, and † means that it is trained on patch images as mentioned in Subsection 4.1 experiment details.

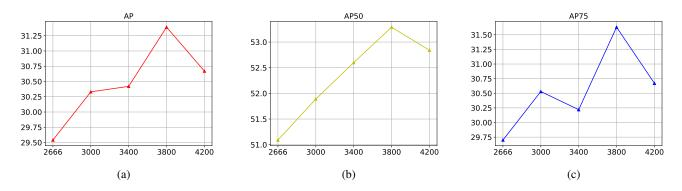


Figure 3: The change of AP, AP50, AP75 over different input's resolution. The HRDNet used here is a two-stream version with ResNet18+101 backbone. The training details follow the subsection 4.1.

In this way, the highest resolution feature, i.e.,  $F_{0,0}$ , not only maintain the high-resolution for small object detection but also combine semantically strong features from multiscale streams. Our novel MS-FPN can be formulated as

$$F_{i,j} = \begin{cases} Conv(F_{i,j}) + Up(F_{i,j-1}) & i = N-1 \\ \\ Conv(F_{i,j}) + Up(F_{i,j-1}) + Up(F_{i+1,j}) & i \neq N-1 \end{cases}$$
(2)

The  $F_{i,j}$  is the feature in level j and stream i in Figure 2. The Up(.) operation is  $2\times$  up-sampling. The Conv(.) is  $1\times 1$  convolution. Finally, MS-FPN outputs the final feature group  $G^{'}=\{F_{0}^{'},F_{1}^{'},...\}$ .  $F_{i}^{'}$  is calculated by

$$F_i' = Conv(F_{0,i}) \tag{3}$$

where  $F_{0,i}$  is the features in Group  $G_0$ , i.e., the outputs of the highest resolution stream.

### **4** Experiments

## 4.1 Experiment details

**Datasets** We conduct experiments on both the typical small object detection data set, VisDrone2019 [Zhu *et al.*, 2019b] and traditional datasets of MS COCO2017 [Lin *et al.*, 2014] and Pascal VOC2007/2012 [Everingham *et al.*, 2010] as well.

The VisDrone2019 dataset is collected by the AISKYEYE team, which consists of 288 video clips formed by 261,908 frames and 10,209 static images, covering a wide range location, environment, objects, and density. The resolution of Vis-Drone2019 is higher than COCO as we mentioned in Section 1, ranging from 960 to 1360. MS COCO and Pascal VOC are the most common benchmark for object detection. Following



Image from COCO2017 validation Image from VisDrone2019 validation

Figure 4: The exemplar from COCO2017 and VisDrone2019.

common practice, we trained our model on the COCO training set and tested it on the COCO validation set. For Pascal VOC, we trained our model with all the training and validation datasets from both Pascal VOC 2007 and 2012, tested the model on the Pascal VOC 2007 test set.

In COCO or Pascal VOC dataset, most images' resolution is 500-800 px, which is resized to  $1333 \times 800$  or  $1000 \times 600$ in the training stage, but 960-1360 px in VisDrone2019 [Du *et al.*, 2019] dataset. As shown in Figure 4, compared to MS-COCO, there are more objects and nearly all of them are very small in VisDrone2019, which is more challenging.

**Training** We followed the common practice in mmdetection [Chen *et al.*, 2019]. We trained the models on Vis-Drone2019 with four Nvidia 2080*Ti* GPUs and COCO with eight Nvidia *P*100 GPUs. We use SGD optimizer with a mini-batch 2 for each GPU. The learning rate starts from 0.02 and decreases by 10 at epoch 7 and 11. The weight decay is  $1 \times 10^{-4}$ . The linear warm-up strategy is used with warm-up iterations of 500, and the warm-up ratio of 1.0/3. The image pyramid is obtained by the linear interpolation. The resolution decreasing ratio  $\alpha$  is 0.5.

In order to fit the high-resolution images from Vis-Drone2019 into GPU memory, we equally cropped each original image in VisDrone2019 training set into four patch im-

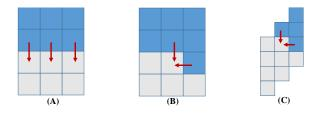


Figure 5: Comparison of the simple FPN, multi-scale FPN aligned with depth and resolution. Each column is one stream in MD-IPN, each row is corresponding to the depth of backbone. The blue blocks represent those features have been fused while gray blocks are those waiting to be fused. The red arrows represent a basic fusing operation described in subsection 3.2.

ages which are not overlapped. In this way, we obtained a new training set with such cropped images.

**Inference** Same resolution as training is used for inference. The IOU threshold of NMS is 0.5, and the threshold of confidence score is 0.05. Without especially emphasizing, for the multi-scale test in our experiments, we use three scales.

#### 4.2 Ablation Studies

style	AP	AP50	AP	75
ResNet10+18				
simple FPN	28.8	49.5	28.	8
aligned by resolution	28.7	49.6	28.	7
aligned by depth	28.9	49.9	28.	7
ResNet18+101				
aligned by resolution	31.8	54.0	32.	3
aligned by depth	32.0	54.3	32.	5

Table 2: The comparison of three different styles of MS-FPN.

model	backbone	resolution	params	speed	AP50
Cascade	ResNet18	1333	56.11M	9.9	36.1
Cascade	ResNet18	2666	56.11M	5.4	40.3
Cascade	ResNet18	3800	56.11M	2.9	42.6
HRDNet	ResNet10+18	3800	62.44M	3.7	49.2
HRDNet	ResNet18+101	3800	100.78M	2.8	53.3
HRDNet	ResNeXt50+101	3800	152.22M	1.5	55.2

Table 3: The speed (items/second) and the number of parameters (M) are obtained on a same machine with one *Nvidia GTX 2080Ti GPU* and *Intel(R) Xeon(R) Silver 4210 CPU @ 2.20GHz*. The HRD-Net here is a two stream version, using MS-FPN aligned with depth.

#### The effect of image resolution for small object detection

Extensive ablation studies on the VisDrone2019 dataset are conducted to illustrate the effect of input image resolution for detection performance. Table 1 shows that detection performance has a significant improvement with the increase of image resolution. Higher resolution leads to better performance under the same experimental settings. The performance of small objects presents more significant improvement from HRDNet. What is more, HRDNet performs much better than the state-of-the-art Cascade R-CNN with the same resolution as the input.

Interestingly, when the resolution of input increases, single backbone model, i.e. Cascade R-CNN, suffers dramatically decrease (1.1-7.6%) for categories with relatively large size,

model	backbone	resolution	AP	AP50	AP75
Single Backbone	ResNeXt50	3800	32.7	54.6	33.6
Single Backbone	ResNeXt101	1900	30.4	51.0	31.1
Model Ensemble	ResNeXt50+101	3800+1900	32.9	55.1	33.5
HRDNet	ResNeXt50+101	3800+1900	<b>33.5</b>	<b>56.3</b>	<b>34.0</b>

Table 4: **The comparison of HRDNet and Model Ensemble.** The models here follow the design of Cascade R-CNN.

i.e. *truck, awning-tricycle* and *bus.* On the contrary, significant performance increase (1-5.2%) can be observed from HRDNet. Simply increasing the image resolution without considering the severe variant of object scale is not the ideal solution for object detection, let alone small object detection.

### Explore the optimal image resolution

We have stated and showed some experiments that the image resolution is important for small object detection; however, is it true higher resolution leads to better performance. Does it have the optimal resolution for detection? In this part, we will present the effect of image resolution for object detection. Figure 3 shows the change of the Average Precise (AP[0.05:0.95], AP50, AP75) with different resolutions. The resolution starts from 2666 (long edge) with 400 as the stride. Finally, HRDNet achieves the best performance when the resolution is  $3800 \times 2800$  px.

#### How to design the multi-scale FPN

As mentioned above, MS-FPN is designed to fuse multi-scale feature groups. Here, we compared three different styles, including *simple FPN, multi-scale FPN aligned by depth, multi-scale FPN aligned by resolution*, as shown in Figure 5, to demonstrate MS-FPN's advantage. A simple FPN is to apply standard FPN to each multi-scale group of HRD-Net and finally fuse the results of each FPN. For multi-scale FPN, there are new connections between multi-streams, as shown in Figure 2. We conducted two groups experiments with ResNet10+18 backbone and ResNet18+101 backbone. The first experiment in Table 2 shows that the multi-scale FPN is better than the simple FPN. Both experiments demonstrate that MS-FPN aligned with depth performs better than those aligned with resolution. Therefore, we adopt MS-FPN aligned with depth in our architecture.

### **Efficient and Effective HRDNet**

HRDNet is a multi-streams network, and there may be some concerns about the model size and running speed. Here, we illustrate the number of parameters and running speed of our HRDNet, comparing with the state-of-the-art single backbone baseline. The results are shown in Table 3 demonstrate that our HRDNet can achieve much better performance with a similar number of parameters and even faster running speed.

#### The comparison with single backbone model ensemble

To further demonstrate that the performance improvement of HRDNet *is not because of more parameters*, we compared two-stream HRDNet with the ensemble of two single backbone models under the same experimental setting (Table 4). The ensemble models fuse the predicted bounding boxes and scores before NMS (Non-Maximum Suppression) and then perform NMS together. We found that the single backbone models with high-resolution input always perform better than those with low-resolution even it is processed by

model	backbone	AP	AP50	AP75	$ $ $AP_S$	$AP_M$	$ $ $AP_L$
R-FCN [Dai et al., 2016]	ResNet-101	29.9	51.9	-	10.8	32.8	45.0
Faster R-CNN w FPN [Lin et al., 2017a]	ResNet-101	36.2	59.1	39.0	18.2	39.0	48.2
DeNet-101(wide) [Ghodrati et al., 2015]	ResNet-101	33.8	53.4	36.1	12.3	36.1	50.8
CoupleNet [Zhu et al., 2017]	ResNet-101	34.4	54.8	37.2	13.4	38.1	50.8
Mask-RCNN [He et al., 2017]	ResNeXt-101	39.8	62.3	43.4	22.1	43.2	51.2
Cascade RCNN [Cai and Vasconcelos, 2018]	ResNet-101	42.8	62.1	46.3	23.7	45.5	55.2
SNIP++ [Singh and Davis, 2018]	ResNet-101	43.4	65.5	48.4	27.2	46.5	54.9
SNIPER(2scale) [Singh et al., 2018]	ResNet-101	43.3	63.7	48.6	27.1	44.7	56.1
Grid-RCNN [Lu et al., 2019]	ResNeXt-101	43.2	63.0	46.6	25.1	46.5	55.2
SSD512 [Liu et al., 2016]	VGG-16	28.8	48.5	30.3	10.9	31.8	43.5
RetinaNet80++ [Lin et al., 2017b]	ResNet-101	39.1	59.1	42.3	21.8	42.7	50.2
RefineDet512 [Zhang et al., 2018]	ResNet-101	36.4	57.5	39.5	16.6	39.9	51.4
M2Det800	VGG-16	41.0	59.7	45.0	22.1	46.5	53.8
CornetNet511 [Law and Deng, 2018]	Hourglass-104	40.5	56.5	43.1	19.4	42.7	53.9
FCOS [Tian et al., 2019]	ResNeXt-101	42.1	62.1	45.2	25.6	44.9	52.0
FSAF [Zhu et al., 2019a]	ResNeXt-101	42.9	63.8	46.3	26.6	46.2	52.7
CenterNet511 [Duan et al., 2019]	Hourglass-104	44.9	62.4	48.1	25.6	47.4	57.4
HRDNet++	ResNet101+152	47.4	66.9	51.8	32.1	50.5	55.8

Table 5: The state of the art of the performance on the MS COCO *test-dev*, the input resolution of HRDNet ResNet101 stream is same as other models above, i.e.  $1333 \times 800$ , while the input of ResNet 152 stream is a  $2 \times$  smaller image. '++' denotes that the inference is performed with multi-scales etc.

model	backbone	resolution	AP	AP50	AP75	AR1	AR10	AR100	AR500
*Cascade R-CNN [Cai and Vasconcelos, 2018]	ResNet50	2666	24.10	42.90	23.60	0.40	2.30	21.00	35.20
†Faster R-CNN [Ren et al., 2017]	ResNet50	2666	23.50	43.70	22.20	0.34	2.20	18.30	35.70
†RetinaNet [Lin et al., 2017b]	ResNet50	2666	15.10	27.70	14.30	0.17	1.30	24.60	25.80
†FCOS [Tian et al., 2019]	ResNet50	2666	16.60	28.80	16.70	0.38	2.20	24.40	24.40
HFEA [Zhang et al., 2019a]	ResNeXt101	-	27.10	-	-				
HFEA [Zhang et al., 2019a]	ResNeXt152	-	30.30	-	-				
DSOD [Zhang et al., 2019b]	ResNet50	-	28.80	47.10	29.30				
†HRDNet	ResNet10+18	3800	28.68	49.15	28.90	0.48	3.42	37.47	37.47
†HRDNet	ResNet18+101	2666	28.33	49.25	28.16	0.47	3.34	36.91	36.91
†HRDNet	ResNet18+101	3800	31.39	53.29	31.63	0.49	3.55	40.45	40.45
†HRDNet++	ResNet50+101+152	3800	34.35	56.65	35.51	0.53	4.00	43.24	43.25
+HRDNet++	ResNeXt50+101	3800	35.51	62.00	35.13	0.39	3.38	30.91	46.62

Table 6: **The comparison with the state-of-the-art object detection models on visdrone2019 DET validation set.** For DSOD results, we only show their true results without model ensemble. We only listed those results trained on VisDrone2019 train set. Those results with † are trained and tested with the same environment and base code. '++' denotes that the inference is performed with multi-scales.

model	backbone	input size	mAP
Faster R-CNN [He et al., 2016]	ResNet-101	$1000 \times 600$	76.4
R-FCN [Dai et al., 2016]	ResNet-101	$1000 \times 600$	80.5
OHEM [Shrivastava et al., 2016]	VGG-16	$1000 \times 600$	74.6
HyperNet [Kong et al., 2016]	VGG-16	$1000 \times 600$	76.3
R-FCN w DCN [Dai et al., 2017]	ResNet-101	$1000 \times 600$	82.6
CoupleNe [Zhu et al., 2017]t	ResNet-101	$1000 \times 600$	82.7
DeNet512(wide) [Ghodrati et al., 2015]	ResNet-101	$512 \times 512$	77.1
FPN-Reconfig [Kong et al., 2018]	ResNet-101	$1000 \times 600$	82.4
SSD512 [Liu et al., 2016]	VGG-16	$512 \times 512$	79.8
RefineDet512 [Zhang et al., 2018]	VGG-16	$512 \times 512$	81.8
RFBNet512 [Liu et al., 2018b]	VGG-16	$512 \times 512$	82.2
CenterNet [Zhou et al., 2019]	ResNet-101	$512 \times 512$	78.7
CenterNet [Zhou et al., 2019]	DLA [Zhou et al., 2019]	$512 \times 512$	80.7
HRDNet	ResNeXt50+101	$2000 \times 1200$	82.4
HRDNet++	ResNeXt50+101	$2000 \times 1200$	83.4

Table 7: The state of the art performance on Pascal VOC 2007 test.

a stronger backbone. HRDNet performs better than the ensemble model, thanks to the novel multi-scale and multi-level fusion method. These results further prove that our designed MS-FPN is essential for HRDNet.

### **4.3** Comparison with the state-of-the-art methods

**VisDrone2019** To demonstrate the advantage of our model and technical criterion, we also compare HRDNet with the most popular and state-of-the-art methods. Table 6 shows that our proposed HRDNet achieves the best performance on VisDrone2019 DET validation set. Notably, our model obtains more than 3.0% AP improvement with ResNeXt50+101 compared to HFEA using ResNet152 as their backbone.

**COCO2017** Besides the experiments on VisDrone2019, we also conduct experiments on the COCO2017 test set to prove our method works well on a larger scale, complicated and standard detection dataset. Table 5 shows that HRD-Net achieves state-of-the-art results, and  $> 4.9\% AP_{small}$  improvement compared with most recent models.

**Pascal VOC2007/2012** There are not too many small objects in Pascal VOC. We conducted experiments on this data set to demonstrate HRDNet not only improves small object detection but also keeps the performance for large objects.

## 5 Conclusion

Merely increasing the image resolution without modifications will relatively damage the performance of large objects. Moreover, the server variance of object scales further limits the performance from high-resolution images. Motivated by this, we propose a new detection network for small objects, HRDNet. In order to handle the issues well, we further design MD-IPN and MS-FPN. HRDNet achieves the state-of-the-art on small object detection data set, VisDrone2019, at the same time, we outperform on other benchmarks, i.e., MS COCO, Pascal VOC.

## References

- [Cai and Vasconcelos, 2018] Zhaowei Cai and Nuno Vasconcelos. Cascade r-cnn: Delving into high quality object detection. In *CVPR*, pages 6154–6162, 2018.
- [Chen *et al.*, 2019] Kai Chen, Jiaqi Wang, Jiangmiao Pang, and ... MMDetection: Open mmlab detection toolbox and benchmark. *arXiv:1906.07155*, 2019.
- [Dai et al., 2016] Jifeng Dai, Yi Li, Kaiming He, and Jian Sun. R-FCN: object detection via region-based fully convolutional networks. In *NIPS*, pages 379–387, 2016.
- [Dai et al., 2017] Jifeng Dai, Haozhi Qi, Yuwen Xiong, Yi Li, Guodong Zhang, Han Hu, and Yichen Wei. Deformable convolutional networks. *ICCV*, 2017.
- [Du *et al.*, 2019] Dawei Du, Pengfei Zhu, and et al. Visdrone-det2019: The vision meets drone object detection in image challenge results. In *ICCV*, 2019.
- [Duan *et al.*, 2019] Kaiwen Duan, Song Bai, Lingxi Xie, Honggang Qi, Qingming Huang, and Qi Tian. Centernet: Keypoint triplets for object detection. In *ICCV*, pages 6569–6578, 2019.
- [Everingham et al., 2010] M. Everingham, L. Van Gool, C. K. I. Williams, J. Winn, and A. Zisserman. The pascal visual object classes (voc) challenge. *IJCV*, 88(2):303– 338, 2010.
- [Farhadi and Redmon, 2018] Joseph Redmon Ali Farhadi and Joseph Redmon. Yolov3: An incremental improvement. *Retrieved September*, 2018.
- [Ghodrati *et al.*, 2015] Amir Ghodrati, Ali Diba, Marco Pedersoli, Tinne Tuytelaars, and Luc Van Gool. Deepproposal: Hunting objects by cascading deep convolutional layers. *ICCV*, 2015.
- [He *et al.*, 2016] Kaiming He, Xiangyu Zhang, and et al. Deep residual learning for image recognition. *CVPR*, 2016.
- [He *et al.*, 2017] Kaiming He, Georgia Gkioxari, Piotr Dollar, and Ross Girshick. Mask r-cnn. *ICCV*, 2017.
- [Kisantal *et al.*, 2019] Mate Kisantal, Zbigniew Wojna, Jakub Murawski, Jacek Naruniec, and Kyunghyun Cho. Augmentation for small object detection. *arXiv preprint arXiv:1902.07296*, 2019.
- [Kong *et al.*, 2016] Tao Kong, Anbang Yao, Yurong Chen, and Fuchun Sun. Hypernet: Towards accurate region proposal generation and joint object detection. *CVPR*, 2016.
- [Kong *et al.*, 2018] Tao Kong, Fuchun Sun, Wenbing Huang, and Huaping Liu. Deep feature pyramid reconfiguration for object detection. *Lecture Notes in Computer Science*, 2018.
- [Law and Deng, 2018] Hei Law and Jia Deng. Cornernet: Detecting objects as paired keypoints. In *ECCV*, pages 765–781, 2018.
- [Li *et al.*, 2017] Jianan Li, Xiaodan Liang, Yunchao Wei, Tingfa Xu, Jiashi Feng, and Shuicheng Yan. Perceptual generative adversarial networks for small object detection. In *CVPR*, 2017.

- [Li *et al.*, 2018] Zeming Li, Chao Peng, Gang Yu, Xiangyu Zhang, Yangdong Deng, and Jian Sun. Detnet: A backbone network for object detection. *arXiv preprint arXiv:1804.06215*, 2018.
- [Lin *et al.*, 2014] Tsung-Yi Lin, Michael Maire, Serge J. Belongie, and et al. Microsoft COCO: common objects in context. In *ECCV*, pages 740–755, 2014.
- [Lin et al., 2017a] Tsung-Yi Lin, Piotr Dollár, Ross B. Girshick, Kaiming He, Bharath Hariharan, and Serge J. Belongie. Feature pyramid networks for object detection. In *CVPR*, 2017.
- [Lin *et al.*, 2017b] Tsung-Yi Lin, Priya Goyal, Ross Girshick, Kaiming He, and Piotr Dollar. Focal loss for dense object detection. *ICCV*, 2017.
- [Liu et al., 2016] Wei Liu, Dragomir Anguelov, Dumitru Erhan, Christian Szegedy, Scott E. Reed, Cheng-Yang Fu, and Alexander C. Berg. SSD: single shot multibox detector. In ECCV, 2016.
- [Liu *et al.*, 2018a] Shu Liu, Lu Qi, Haifang Qin, Jianping Shi, and Jiaya Jia. Path aggregation network for instance segmentation. In *CVPR*, pages 8759–8768, 2018.
- [Liu *et al.*, 2018b] Songtao Liu, Di Huang, and Yunhong Wang. Receptive field block net for accurate and fast object detection. *Lecture Notes in Computer Science*, page 404–419, 2018.
- [Lu *et al.*, 2019] Xin Lu, Buyu Li, Yuxin Yue, Quanquan Li, and Junjie Yan. Grid r-cnn. In *CVPR*, pages 7363–7372, 2019.
- [Pang and Chen, 2019] Jiangmiao Pang and Kai Chen. Libra R-CNN: towards balanced learning for object detection. In *CVPR*, pages 821–830, 2019.
- [Pang et al., 2019a] J. Pang, C. Li, J. Shi, Z. Xu, and H. Feng.  $\mathcal{R}^2$ -cnn: Fast tiny object detection in large-scale remote sensing images. *IEEE Transactions on Geoscience* and Remote Sensing, 57(8):5512–5524, Aug 2019.
- [Pang et al., 2019b] Yanwei Pang, Tiancai Wang, Rao Muhammad Anwer, Fahad Shahbaz Khan, and Ling Shao. Efficient featurized image pyramid network for single shot detector. In CVPR, 2019.
- [Redmon and Farhadi, 2017] Joseph Redmon and Ali Farhadi. Yolo9000: Better, faster, stronger. *CVPR*, 2017.
- [Ren et al., 2017] Shaoqing Ren, Kaiming He, Ross Girshick, and Jian Sun. Faster r-cnn: Towards real-time object detection with region proposal networks. *IEEE TPAMI*, 39(6):1137–1149, 2017.
- [Růžička and Franchetti, 2018] V. Růžička and F. Franchetti. Fast and accurate object detection in high resolution 4k and 8k video using gpus. In 2018 IEEE HPEC, Sep. 2018.
- [Shrivastava *et al.*, 2016] Abhinav Shrivastava, Abhinav Gupta, and Ross Girshick. Training region-based object detectors with online hard example mining. *CVPR*, 2016.
- [Singh and Davis, 2018] Bharat Singh and Larry S. Davis. An analysis of scale invariance in object detection - snip. *CVPR*, 2018.

- [Singh et al., 2018] Bharat Singh, Mahyar Najibi, and et al. SNIPER: efficient multi-scale training. In *NeurIPS*, 2018.
- [Tian *et al.*, 2019] Zhi Tian, Chunhua Shen, and et al. FCOS: Fully convolutional one-stage object detection. In *ICCV*, 2019.
- [Zhang et al., 2018] Shifeng Zhang, Longyin Wen, Xiao Bian, Zhen Lei, and Stan Z. Li. Single-shot refinement neural network for object detection. CVPR, 2018.
- [Zhang *et al.*, 2019a] Junyi Zhang, Junying Huang, Xuankun Chen, and Dongyu Zhang. How to fully exploit the abilities of aerial image detectors. In *ICCV*, 2019.
- [Zhang *et al.*, 2019b] Xindi Zhang, Ebroul Izquierdo, and Krishna Chandramouli. Dense and small object detection in uav vision based on cascade network. In *ICCV*, 2019.
- [Zhou *et al.*, 2019] Xingyi Zhou, Dequan Wang, and Philipp Krähenbühl. Objects as points. *arXiv preprint arXiv:1904.07850*, 2019.
- [Zhu *et al.*, 2017] Yousong Zhu, Chaoyang Zhao, Jinqiao Wang, Xu Zhao, Yi Wu, and Hanqing Lu. Couplenet: Coupling global structure with local parts for object detection. *ICCV*, 2017.
- [Zhu et al., 2019a] Chenchen Zhu, Yihui He, and Marios Savvides. Feature selective anchor-free module for singleshot object detection. In CVPR, pages 840–849, 2019.
- [Zhu *et al.*, 2019b] Pengfei Zhu, Dawei Du, and et al. Visdrone-vid2019: The vision meets drone object detection in video challenge results. In *ICCV*, 2019.