# New sensitivity of current LHC measurements to vector-like quarks

A. Buckley<sup>1</sup> J. M. Butterworth<sup>2</sup>, L. Corpe<sup>2</sup>, D. Huang<sup>2</sup>, P. Sun<sup>1</sup>

 School of Physics & Astronomy, University of Glasgow, University Place, G12 8QQ, Glasgow, UK
 Department of Physics & Astronomy, University College London, Gower St., WC1E 6BT, London, UK

May 4, 2022

#### Abstract

Quark partners with non-chiral couplings appear in several extensions of the Standard Model. They may have non-trivial generational structure to their couplings, and may be produced either in pairs via the strong and EM interactions, or singly via the new couplings of the model. Their decays often produce heavy quarks and gauge bosons, which will contribute to a variety of already-measured "Standard Model" cross-sections at the LHC. We present a study of the sensitivity of such published LHC measurements to vector-like quarks, first comparing to limits already obtained from dedicated searches, and then broadening to some so-far unstudied parameter regions.

#### Contents

1	Introduction	2
2	Overview of VLQ phenomenology	2
3	Comparison to LHC $B$ and $T$ searches	8
4	Four VLQ flavours	9
5	All quark generations, and coupling strength 5.1 First quark generation 5.2 Second quark generation 5.3 Third quark generation	10 10 13 15
6	Discussion and conclusions	15
A	$\mathrm{CL_s}$ maps in $\kappa$ vs $M_Q$	19
В	Uncorrelated 3rd generation dominant-analyses maps	22
References		23

#### 1 Introduction

Quark partners with vector-like couplings to the weak sector (VLQs) may exist with masses close enough to the electroweak scale that they can help solve the hierarchy problem, and yet they evade many experimental constraints since their mass is not necessarily acquired via the Brout-Englert-Higgs mechanism [1]. VLQs can be motivated by a variety of higher-energy extensions to the Standard Model (SM), and a model-independent framework for studying their phenomenology was presented in Ref. [2]. The allowed parameter space is nevertheless quite tightly constrained by theory, and searches at the LHC have set lower limits of 1 TeV to 1.3 TeV on their masses, for various scenarios within this framework [3–7].

Typically, searches at the LHC have assumed the VLQs couple only to the third generation of SM quarks, since this is the scenario least constrained by previous measurements [2]. For example, as discussed by Buchkremer *et al*, the absence of flavour-changing neutral currents (FCNC) implies strong constraints on the VLQ coupling to the SM when more than one generation couples, but these constraints are eased when the coupling is only to the third generation. Such studies also tend to focus on the production of one flavour of VLQ at a time.

In this paper we examine the sensitivity of available particle-level measurements (as opposed to dedicated searches) to VLQs, using the CONTUR framework [8]  $^1$  to inject signal into results of LHC analyses present in the RIVET library [10,11], and derive constraints using the CL<sub>s</sub> technique [12]. We use Herwig [13,14] to inclusively generate all  $2 \rightarrow 2$  processes involving one or more VLQs. This inclusive signal generation implies that a wide array of signatures is covered, allowing us to move away from some of the above simplifying assumptions to provide more general limits<sup>2</sup>. For each parameter point, 30,000 BSM events are generated for each beam condition, corresponding to a luminosity significantly greater than that of the data over the relevant parameter space.

We first give an overview of the phenomenology of VLQ models, and how they might be expected to be produced and decay at the LHC in Section 2. We then benchmark CONTUR against the LHC searches in Section 3, using B and T production only and assuming the X and Y VLQs to be decoupled. In Section 4, we extend beyond this simplest model, and study the sensitivity for all four VLQs active, with degenerate masses, again for the case of coupling to only the third generation of SM quarks. In Section 5 we look at single- versus pair-production as a function of the overall coupling  $\kappa$ , where single production is of particular interest when allowing non-zero coupling to the first and second generations of SM quarks.

A selection of non-standard VLQ and leptoquark signatures in different models was also studied in contribution 5 of Ref. [9], also showing some interesting sensitivity to these models.

## 2 Overview of VLQ phenomenology

Four types of vector-like quark Q are allowed — B, T, X, and Y — which may be arranged in various weak  $SU(2)_L$  multiplets. The B and T are present in all theoretically-allowed scenarios [1,15] and have EM charges  $-\frac{1}{3}$  and  $\frac{2}{3}$ , like the SM b and t, while the X and Y (with charges  $\frac{5}{3}$  and  $-\frac{4}{3}$  respectively) may be elided in some models. All VLQs have quark-like

<sup>&</sup>lt;sup>1</sup>Making use, where possible, of the updated treatment of correlated experimental uncertainties described in Ref. [9].

<sup>&</sup>lt;sup>2</sup>Since the data are known to agree with the SM, we do expect limits rather than a discovery at this stage!

triplet colour charges. In addition to their quark-like QCD and EM couplings via the usual covariant derivative recipe, the VLQs additionally couple to SM quarks q and weak bosons  $V \in \{W, Z, H\}$ , via new QqV vertices. These interactions are parametrised by overall couplings  $\kappa$ ,  $\xi^V$  parameters controlling the relative strengths of the V couplings to each VLQ, and  $\zeta_i$  parameters governing the mix of SM quark generations i in each coupling. The relevant parts of the Lagrangian are, following the notation of Ref. [2],

$$\mathcal{L} = \kappa_{T} \left[ \sqrt{\frac{\zeta_{i}\xi_{W}^{T}}{\Gamma_{W}^{0}}} \frac{g}{\sqrt{2}} [\bar{T}_{L/R}W_{\mu}^{+}\gamma^{\mu}d_{L/R}^{i}] + \sqrt{\frac{\zeta_{i}\xi_{Z}^{T}}{\Gamma_{Q}^{0}}} \frac{g}{2c_{W}} [\bar{T}_{L/R}Z_{\mu}\gamma^{\mu}u_{L/R}^{i}] - \sqrt{\frac{\zeta_{i}\xi_{H}^{T}}{\Gamma_{H}^{0}}} \frac{M_{T}}{v} [\bar{T}_{R/L}Hu_{L/R}^{i}] \right]$$

$$+ \kappa_{B} \left[ \sqrt{\frac{\zeta_{i}\xi_{W}^{B}}{\Gamma_{W}^{0}}} \frac{g}{\sqrt{2}} [\bar{B}_{L/R}W_{\mu}^{-}\gamma^{\mu}u_{L/R}^{i}] + \sqrt{\frac{\zeta_{i}\xi_{Z}^{B}}{\Gamma_{Q}^{0}}} \frac{g}{2c_{W}} [\bar{B}_{L/R}Z_{\mu}\gamma^{\mu}d_{L/R}^{i}] - \sqrt{\frac{\zeta_{i}\xi_{H}^{B}}{\Gamma_{H}^{0}}} \frac{M_{B}}{v} [\bar{B}_{R/L}Hd_{L/R}^{i}] \right]$$

$$+ \kappa_{X} \left[ \sqrt{\frac{\zeta_{i}}{\Gamma_{W}^{0}}} \frac{g}{\sqrt{2}} [\bar{X}_{L/R}W_{\mu}^{+}\gamma^{\mu}u_{L/R}^{i}] \right] + \kappa_{Y} \left[ \sqrt{\frac{\zeta_{i}}{\Gamma_{W}^{0}}} \frac{g}{\sqrt{2}} [\bar{Y}_{L/R}W_{\mu}^{-}\gamma^{\mu}d_{L/R}^{i}] \right] + \text{h.c.} ,$$

$$(1)$$

where  $M_Q$  is the mass of Q,  $c_W$  is the usual cosine of the weak mixing angle, v is the Higgs-field vacuum expectation value, and  $\Gamma_V^0$  are functions of  $m_V/M_Q$  only. The  $\kappa$ ,  $\xi$  and  $\zeta$  are defined for each Q such that  $\sum_V \xi^V = 1$  and  $\sum_i \zeta_i = 1$ , meaning  $\zeta_i \xi^V = \text{BR}(Q \to V q_i)$ . Significantly, EM charge conservation implies that the T and B VLQs couple to all three SM weak bosons, while the X and Y couple only to  $W^{\pm}$ .

From eq (1) it can be seen that the couplings of B and X to W bosons are the same up to the  $\xi^V$  factor: any W:Z:H mixture other than 1:0:0 will result in a smaller BWq coupling than the XWq one. The same argument applies to the T and Y. If we ignore the  $\Gamma^0$  components, the B and T couplings to Z and H respectively contain additional factors of  $1/\sqrt{2}c_W$  and  $M_Q/gv = M_Q/\sqrt{2}m_W$ : the former a mild suppression relative to the W-Q coupling, the latter a significant enhancement for  $M_Q \sim \mathcal{O}(1\,\text{TeV})$ . While the  $\Gamma^0$  factors act to ensure that the  $\sum_V \xi^V = 1$  relationships are preserved regardless of  $m_V$  and  $M_Q$ , this underlying enhancement might be seen as motivating larger values of  $\xi_H^Q$  with increasing  $M_Q$ .

This combination of couplings means that the VLQs may be pair-produced from SM initial states via the strong and EM interactions, singly produced via the weak interaction, and weakly pair-produced by t-channel exchange of an SM weak boson. They only decay via their weak interaction, into the mixtures of SM weak bosons and quarks governed by the  $\xi$  and  $\zeta$  parameters. Examples of leading-order Feynman diagrams for VLQ production are shown in Figure 1.

In pp collisions at the LHC, the phenomenology of VLQ production depends strongly on which generations of SM quarks they couple to. In the rest of this section, all four VLQs are assumed to have the same mass and  $\kappa$  values, and the  $\xi$  parameters are chosen such that the B and T couple uniformly to all three weak bosons, denoted as  $W:Z:H=\frac{1}{3}:\frac{1}{3}:\frac{1}{3}$ .

Pair-production of VLQs typically occurs via SM-like interactions, as shown in Figures 1(a–c). These vertices do not depend on  $\kappa$ ,  $\xi$  or  $\zeta$ , and this feature has been exploited in several LHC analyses to reduce the model-dependence of searches for VLQs [16]. For a VLQ of mass  $\sim 1.3 \,\text{TeV}$  at the LHC, the cross-section is of the order of 10 fb. It is not, however, strictly accurate that VLQ pair-production is independent of  $\kappa$ : the diagram in Figure 1e shows that VLQs may be pair-produced in diagrams which involve two QqV vertices, and which therefore have a strong dependence on  $\kappa$ . Furthermore, it is not even guaranteed that this QqV-mediated

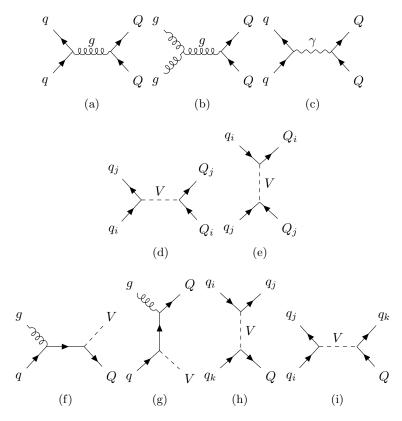


Figure 1: Leading-order Feynman diagrams for production of VLQs Q. The top row (a–c) shows VLQ pair-production diagrams via strong and EM interactions, which do not depend on  $\kappa$ . The second row (d–e) shows pair-production of VLQs via a weak boson  $V \in \{W, Z, H\}$ , which may lead to different-flavoured VLQs in the final state. The third row (f–i) shows single-production of Q in association with a weak boson or SM quark q.

pair-production be negligible: indeed, it is the only pair-production diagram which can involve two valence quarks in pp collisions. If VLQs couple to first-generation quarks, then Figure 1e can be the dominant production diagram at the LHC, in particular for high  $M_Q$ , since all others require at least one antiquark or gluon from the proton sea. This advantage disappears if the VLQs only couple to second- or third-generation SM quarks. This is illustrated in Figure 2, which shows how the pair-production of T gains a dependence on  $\kappa$  if VLQs are allowed to couple to first-generation SM quarks. The effect is analogous for B, but differs for X and Y since they can only be produced via Figure 1e if V is a W-boson, meaning XY pairs are the only option, and like-flavour valence pairs uu or dd do not contribute. Another interesting feature of the diagrams in Figures 1(d–e) is that the VLQs will be produced with different flavours if V is the W-boson, something which is not possible in the other pair-production diagrams.

Single-production of VLQs also has a rich phenomenology. In this case, the production cross-section always has a dependence on  $\kappa$  since the QqV vertex must always be involved. Let us consider first the case of VLQ production in association with a weak boson V, as shown in Figures 1(f–g). In both diagrams, the process is initiated by a quark and a gluon, and the vector boson is radiated from the quark. The QqV vertex differs depending on the flavour

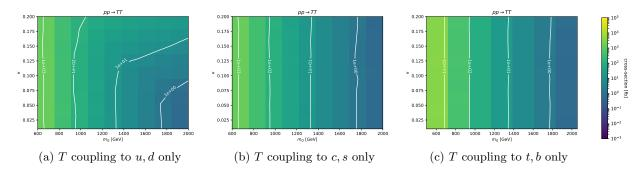


Figure 2: Cross-sections extracted from Herwig for production of a TT pair as a function of  $M_Q$  and  $\kappa$ , for 13 TeV pp collisions, in the  $W:Z:H=\frac{1}{3}:\frac{1}{3}:\frac{1}{3}$  scenario, assuming couplings to individual generations of quarks. The white lines indicate the contours for production cross-sections in multiples of 10. The first-generation cross-sections acquire a dependence on  $\kappa$  since pair-production initiated by proton valence quarks becomes possible. The situation is analogous for other VLQ flavours, although somewhat attenuated for X and Y since they still require at least one antiquark from the sea to be produced via W exchange in the t-channel.

of the VLQ, as described above. The cross-section is also dependent on  $\zeta$  however, since the cross-section of Figures 1(f-g) depend strongly on the incoming quark. If the VLQ couples to first-generation quarks, then diagrams where u is incoming will dominate over diagrams with d by a factor of about two. Assuming  $W:Z:H=\frac{1}{3}:\frac{1}{3}:\frac{1}{3}$ , then for example T+H/Z production will be roughly twice as frequent as B + H/Z production, but the situation is reversed for T+W, which will be roughly half as frequent as B+W production. The same argument goes for X + W production, which will occur at roughly half the rate of Y + W production. Overall, in a  $W:Z:H = \frac{1}{3}:\frac{1}{3}:\frac{1}{3}$  scenario with only first-generation quark couplings X+V would be the dominant process, with T+V, B+V and Y+V occurring  $\sim 15\%$ ,  $\sim 33\%$ , and  $\sim 50\%$ less frequently respectively, driven simply by the valence quark populations in the proton. If the VLQs only couple to second-generation quarks, this dependence on the valence quarks disappears, as the diagram can only occur with an incoming c or s from the proton sea. As a result, production of any flavour of VLQ in association with a V becomes suppressed with respect to pair-production, with the relative cross-sections depending chiefly on the quark PDFs and the  $\zeta$  parameters for B and T. Finally, for third-generation couplings, Q+Vproduction is further suppressed, and t-induced diagrams disappear almost entirely. As a result, X+V production is largely impossible, while T+V may only occur with a W. These effects are illustrated in Figure 3, which shows the production cross-sections for T+V and Y+V depending on whether the coupling is to first-, second- or third-generation quarks.

Finally, let us consider production of VLQs in association with quarks. The diagrams for such processes are shown in Figures 1(h-i), and are mediated by a weak boson, either in the s-channel or the t-channel. Once again, the importance of this production mechanism at the LHC will depend on the flavours of the incoming quarks, since diagrams involving one or more valence quarks will dominate. The only diagram where both quarks can be valence quarks is the t-channel diagram in the scenario where VLQs may couple to first-generation quarks. In this case diagrams involving uu or ud will have the highest cross-sections, while dd-induced processes will acquire a suppression factor of about four compared to uu or ud, in addition to other considerations such as couplings of the exchanged weak bosons. Therefore, assuming

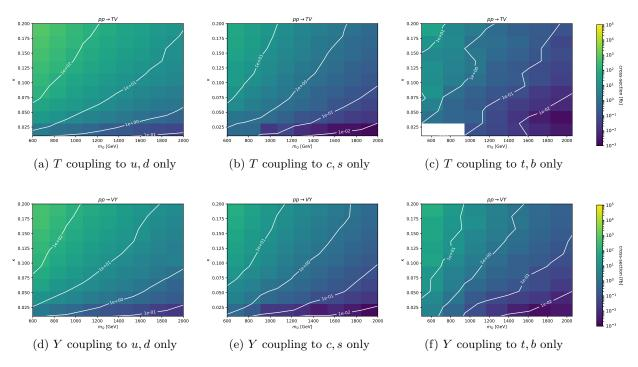


Figure 3: Cross-sections extracted from Herwig for production of a T and Y with a weak boson as a function of  $M_Q$  and  $\kappa$ , for 13 TeV pp collisions, in the  $W:Z:H=\frac{1}{3}:\frac{1}{3}:\frac{1}{3}$  scenario, assuming couplings to individual generations of quarks. The white lines indicate the contours for production cross-sections in multiples of 10. First-generation couplings lead to higher production cross-sections, as a result of valence-quark-induced diagrams, while second and third-generation couplings lead to suppressed production rates, according to the relevant quark PDFs. White cells indicate corners of phase-space where the process in question is highly subdominant, and therefore where the cross-section was not sampled during the Herwig run.

again the  $W:Z:H=\frac{1}{3}:\frac{1}{3}$  scenario, the dominant process will be X+q production which is induced by uu, and which will occur roughly four times more frequently than Y+q, which is induced by dd. T+q and B+q production cross-sections are also suppressed by two factors: the fact that the H-mediated diagram is suppressed from the SM coupling to u or d, while the remaining vertices are weakened by the  $\xi$  parameters. If the VLQs only couple to second- or third-generation quarks, then the valence-quark-induced processes cease to be available, and Q+q becomes dependent on the quark PDFs, with some production modes becoming almost entirely inaccessible if an initial t quark is involved. This effect is illustrated in Figure 4, where the production cross-sections for T and X in association with a quark are compared.

The overall dominant production processes are unsurprisingly also extremely dependent on the generation(s) which the VLQs are allowed to couple to. If VLQs can couple to first-generation quarks, then by far the dominant process, assuming  $W:Z:H=\frac{1}{3}:\frac{1}{3}:\frac{1}{3}$ , is X+q production, reaching up to  $\sim 400\,\mathrm{fb}$  for  $M_Q\sim 1\,\mathrm{TeV}$  and  $\kappa\sim 0.07$ . This is followed by production of other VLQs with quarks, which are about a factor three to four lower in cross-section due to the relative proportion of valence quarks. Gluon-induced or quark-induced VLQ pair-production is typically the next most common process, at  $\sim 40\,\mathrm{fb}$  for the same parameter choices, roughly twice the rate of VLQ production in association with a weak

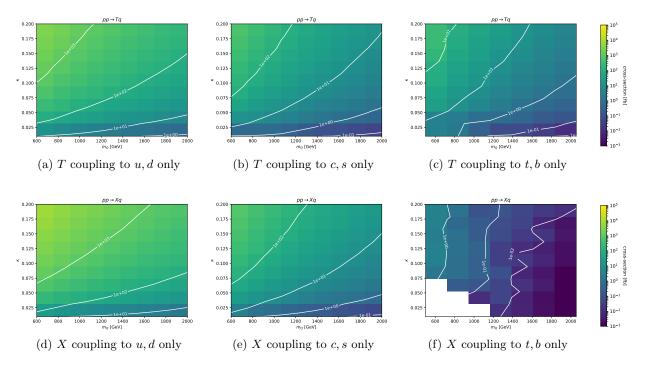


Figure 4: Cross-sections extracted from Herwig for production of a T and X with a SM quark as a function of  $M_Q$  and  $\kappa$ , for 13 TeV pp collisions, in the  $W:Z:H=\frac{1}{3}:\frac{1}{3}:\frac{1}{3}$  scenario, assuming couplings to individual generations of quarks. The white lines indicate the contours for production cross-sections in multiples of 10. First-generation couplings lead to higher production cross-sections, as a result of valence-quark-induced diagrams, while second and third-generation couplings lead to suppressed production rates, according to the relevant quark PDFs. X+q production goes from being the dominant production process at the LHC if X couples to first-generation quarks only, to vanishing if X couples to third-generation quarks only. White cells indicate corners of phase-space where the process in question is highly subdominant, and therefore where the cross-section was not sampled during the Herwig run.

boson. Since pair-production does not depend too strongly on  $\kappa$  at low  $M_Q$ , there are regions of parameter space, particularly at low  $\kappa$ , where pair-production may dominate over Qq production. For higher  $M_Q$ , pair-production from valence quarks involving the QqV vertex may be dominant. If first-generation couplings are forbidden, then pair-production becomes the dominant production process, still at  $\sim 40\,\mathrm{fb}$  for the parameter values chosen above. Single-production of VLQs with V or q may still occur, but roughly an order of magnitude less frequently than for first-generation couplings.

The most common experimental signature for VLQ decays is likely to be large numbers of jets: this is unsurprising, given that VLQs decay to quarks and weak bosons (which have their largest branching fractions to quarks). However, such signatures would be swamped by the large QCD background from LHC pp collisions. In many decay chains of the VLQs, W-bosons are involved, either directly from the VLQ decay or as a result of the decay of a t quark. This is particularly the case since X and Y VLQs, which are often produced with the highest cross-section, can only decay via W. A large fraction of VLQ decays would therefore be expected to produce large missing transverse energy ( $E_{\rm T}^{\rm miss}$ ) and one lepton, in addition to multiple jets, some of which may originate from b-quarks. In some cases, two leptons may be expected with the missing energy, which can originate from the decay of pair-produced VLQs, with two W bosons decaying leptonically. This signature would exhibit less dependence on  $\kappa$  as a result. Based on this analysis, one can expect LHC analyses targeting V+jets or WW final states to be most sensitive to VLQ models.

## 3 Comparison to LHC B and T searches

Assuming all other VLQs decouple from the SM, and that VLQs couple only to the third generation of SM quarks, a B quark with a mass of a few 100 GeV or more may decay to Z+b, H+b or W+t, depending upon the relative couplings to these bosons. Similarly a T may decay to Z+t, H+t or W+b. Several dedicated searches have been made for these signatures by ATLAS and CMS, giving exclusions up to masses of around a TeV. The ATLAS results in particular are combined and summarised in Ref. [16] and made available in HEPData [17]. We use these as exemplars for comparison.

Given the subsequent decays of the SM particles produced by the VLQ decays above, BSM events may enter the fiducial phase space of a wide variety of differential cross-sections measured at the LHC, with b-jets, Z, W+jets, dibosons and multileptons expected to be important, as discussed in the previous section. Many of these measurements are available in RIVET, and are thus accessible to Conturnal All have been shown to agree with SM calculations, and thus the uncertainties on this agreement provide constraints on the presence of a significant VLQ production cross-section.

Figure 5a shows the CONTUR exclusion region, in the half-plane of different branching ratios, for  $M_B = 1200 \,\text{GeV}$ . This mass places it in middle of the exclusion from ATLAS, which ranges from 1040 GeV to 1350 GeV over the half-plane. The mauve region shows the exclusion limit at 95% confidence level (CL) by ATLAS. There are four main searches contributing to this limit, one each targeting the Z and H decay channels [18, 19], and the remaining two target B-decay to Wt [20,21]. This results in a high sensitivity in the bottom-right corner of the triangle, where  $BR(B \to tW)$  is high. The sensitivity in the measurements is somewhat complementary to the searches, and comes primarily from Z+jet measurements [22–25].

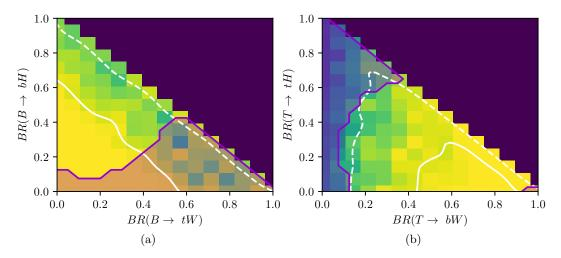


Figure 5: Sensitivity of LHC measurements to (a) B-production for  $M_B = 1200 \,\text{GeV}$  and (b) T-production for  $M_T = 1350 \,\text{GeV}$ . The Contur exclusion is shown in the bins in which it is evaluated, graduated from yellow through green to black on a linear scale, with the 95% CL (solid white) and 68% CL (dashed white) exclusion contours superimposed. The mauve region is excluded at 95% CL by the ATLAS combination [16].

Figure 5b shows the CONTUR exclusion region for  $M_T = 1350\,\text{GeV}$ . The ATLAS search exclusion for this mass value is also shown; in this case, the ATLAS exclusion ranges from 1310 GeV to 1420 GeV over the branching ratio half-plane. Here the difference in sensitivity between the ATLAS searches and CONTUR is nicely seen. From CONTUR, the exclusion comes primarily from measurements involving top quarks and W bosons [26–30]. The ATLAS combination limit in mauve on the other hand, has three contributions from searches sensitive to T-decay to Ht [19, 21, 31], two that target T-decay to Zt [18, 32], and only one sensitive in the W channel [33]. Again, the measurement sensitivity is quite complementary to the searches.

## 4 Four VLQ flavours

There is no particular reason, other than the desire to take simple benchmarks, why one VLQ should have lower mass than all the others. An equally, and perhaps more, natural scenario is that they all have similar masses. Setting the branching fractions to each gauge boson to be the same for B and T (with X and Y always decaying to W as discussed in Section 2), we have studied the branching fraction half plane for various values of a generic VLQ mass  $M_Q$ . As might be expected, for a given mass the sensitivity of the measurements is greater than for a single VLQ, with the entire half-plane in the branching fraction space being disfavoured up to about 1800 GeV. In Figure 6a we show the sensitivity for  $M_Q = 2000$  GeV. Of the three possible Q decays, the decay to qH is least sensitive, so to explore the highest mass reach, in Figure 6b we set this to zero and scan in the other two branching fractions and  $M_Q$ . It can be seen that the qZ decay is most sensitive, with a reach up to around 2.6 TeV at 95% CL, with the qW decay reaching about 2.1 TeV.

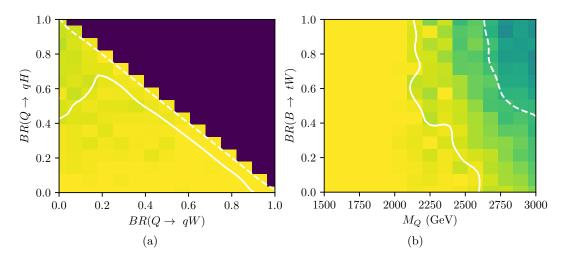


Figure 6: Sensitivity of LHC measurements to VLQ production when B, T, X, Y are degenerate in mass. The Contur exclusion is shown in the bins in which it is evaluated, graduated from yellow through green to black on a linear scale, with the 95% CL (solid white) and 68% CL (dashed white) exclusion contours superimposed. (a) Limit in the the branching fraction plane for  $M_Q = 2000 \,\text{GeV}$ . (b) Limit in the plane of  $M_Q$  and  $BF(Q \to Wq) = 1 - BF(Q \to Zq)$ , for  $BF(Q \to Hq) = 0$ 

## 5 All quark generations, and coupling strength

The results discussed in the previous sections apply to scenarios where the VLQs only couple directly to third generation SM quarks and heavy bosons. As discussed in Section 2, the dominant production process is therefore expected to be pair production via the strong interaction, which does not depend on the VLQ-quark coupling,  $\kappa$ . Despite small values of this coupling suppressing the single-production channels, production of a single VLQ is less kinematically penalised than pair-production and so single-production can dominate at high masses. This is particularly of interest for couplings to first-generation quarks, where amplitudes involving VLQ couplings direct to initial-state quarks become significant due to large high-x valence-quark densities. The t-channel weak VLQ-pair production process of Figure 1e is a double-recipient of this PDF enhancement for first-generation couplings. On the other hand, the existing, non-collider limits on the coupling between the VLQ and SM quarks are more stringent for the first- and second-generations than for the third. In this section we study the relative impacts of these considerations on constraints from LHC measurements. For the single-light-VLQ representative scenarios considered in Ref. [2], the existing limits on the couplings are estimated as being  $\kappa \leq 0.07$  for coupling to the first generation only,  $\kappa \leq 0.2$ for the second only, and an order of magnitude smaller when more than one generation is coupled. (For third generation only,  $\kappa = 1$  is allowed, as used in the previous section.)

#### 5.1 First quark generation

In Figure 7, we show the current LHC measurement sensitivity in the plane of the coupling  $\kappa$  to the first generation SM quarks and the VLQ mass  $M_Q$ , overlaid on a map of the experimental analyses dominating each  $(\kappa, M_Q)$  point's CL<sub>s</sub> value. These maps are shown for the three

extreme VLQ-boson branching-fraction configurations (W:Z:H=0:0:1,0:1:0,1:0:0), and an example admixture of all three bosons ( $W:Z:H=\frac{1}{3}:\frac{1}{3}:\frac{1}{3}$ ). In the following sections we will use this same set of  $\xi$  configurations to exemplify the LHC  $\kappa$ - $M_Q$  sensitivities for couplings to the second and third quark generations. The detailed CL<sub>s</sub> maps in  $\kappa$ - $M_Q$ , from which these limit contours are constructed, are presented in Appendix A for couplings to each quark generation.

First, we note from the white contour lines that the majority of the first-generation  $\kappa$ - $M_Q$  plane is excluded at 95% CL, meaning that — despite the lack of dedicated searches — LHC measurements set stringent limits on first-generation VLQs. The tightest limits are set for the Z-only  $\xi$  configuration in Figure 7b, and the least stringent for the Higgs-only in Figure 7a. At low VLQ masses, below 1 TeV for VLQ decay via a Higgs and below  $\sim 1.3$  TeV for decay via a Z, QCD and EM pair-production dominates and the exclusion is insensitive to  $\kappa$ . Above this threshold, a strong  $\kappa$  dependence enters via weak Qq production, with the allowed regions of all W:Z:H configurations extending to the same maximum  $\kappa \sim 0.07$  at high mass. This value is similar to the non-collider limits conservatively estimated by Ref. [2] for a mass scale of the order of a TeV from atomic parity violation measurements [34,35].

The sets of independent measurement analyses which provide the dominant contributions to each  $\kappa$ - $M_Q$  point in the scans are identified by the background colouring in the plot. This is highly sensitive to the  $\xi$  configuration governing VLQ-boson couplings, with the most striking feature being the difference between the Z corner of the  $\xi$  triangle (shown in Figure 7b) as compared to the W and H corners (Figures 7c and 7a respectively). The former is unsurprisingly dominated by dilepton (+ jet) analyses, which also make a significant appearance in the excluded  $\kappa$ -independent region and the un-excluded high-mass region of the  $\frac{1}{3}$ : $\frac{1}{3}$ : $\frac{1}{3}$  mixture (Figure 7d).

Exclusions in the low-mass regions of the H and W corners of the  $\xi^V$  triangle (Figures 7a and 7c) are dominated by WW measurements (either direct or via Higgs decays). Interestingly, the dominant contribution to the exclusion power from the WW analysis pool is the measurement of detector-corrected distributions in the control regions of the 13 TeV ATLAS leptoquark search [25], an addition to that search study made to enable testing of MC generator models as well as BSM re-interpretation studies. This analysis has exclusion power across the whole mass range, but in the  $M_Q = 1$  TeV to 2 TeV region it becomes subdominant to lepton+ $E_{\rm T}^{\rm miss}$  (+ jet) analyses sensitive to single-VLQ production, which drive the exclusion contour downward to enclose lower  $\kappa$  values in that mass range. These analyses also dominate the 1 TeV to 2 TeV model exclusions in the mixed  $W:Z:H=\frac{1}{3}:\frac{1}{3}:\frac{1}{3}$  configuration, and make an appearance at  $\kappa \sim 0.05$  to 0.10 in the  $\xi^Z=1$  configuration. Further investigation of this intrusion of lepton+ $E_{\rm T}^{\rm miss}$ +jet analyses into the sea of WW-based sensitivity reveals interesting phenomenology: it is dominated by measurements of leading jet  $p_{\rm T}$  in the detector-corrected control regions of the 8 TeV ATLAS vector-boson fusion (VBF) W:j:j analysis [26].

Figure 8 shows the Wjj leading-jet  $p_T$  distribution for three W:Z:H=1:0:0 points near the 95% exclusion contour respectively below, in, and above the single-VLQ-dominated exclusion region. The highest bins of the  $p_T$  distribution are seen to be significantly enhanced for non-Z-coupling VLQs with masses in the 1 TeV to 2 TeV range, leading to the increased exclusion sensitivity in that region, but for higher masses this excess subsides, due to both the falling cross-section and the excess localising to out-of-range bins.

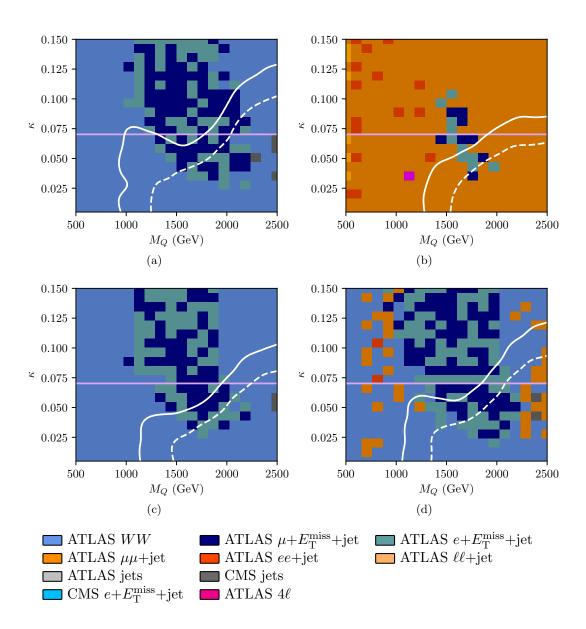


Figure 7: Dominant LHC analysis pools contributing to VLQ limit-setting in the  $\kappa$  vs VLQ mass plane, where  $\kappa$  is the coupling to first-generation SM quarks. All VLQ (X,Y,T,B) masses are set to be degenerate. The disfavoured regions are located above and to the left of the dashed (68% CL) and solid (95% CL) white contours respectively. The lower bounds in  $\kappa$  from non-LHC flavour physics are indicated with the pink horizontal contour. The VLQ branching fractions to W:Z:H are (a) 0:0:1 (b) 0:1:0 (c) 1:0:0 and (d)  $\frac{1}{3}:\frac{1}{3}:\frac{1}{3}$ .

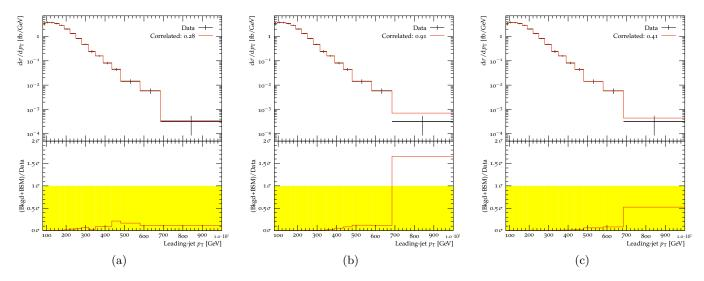


Figure 8: ATLAS 8 TeV Wjj forward-lepton control region leading-jet  $p_T$  distributions at three points on the 95% exclusion contour for W:Z:H=1:0:0, respectively at  $M_Q$  values of (a) 1000 GeV, (b) 1750 GeV, and (c) 2250 GeV. The rise and subsidence of a 90% CL<sub>s</sub> exclusion from a single Wjj bin is seen as the contour passes from below 1 TeV to above 2 TeV. The black points are data, the red histogram is the VLQ contribution stacked on top of the data. In the lower insets, the ratio is shown and the yellow band indicates the significance, taking into account the statistical and systematic uncertainties on the data. The legend gives the exclusion (i.e. one minus the p-value) for that histogram after fitting nuisance parameters for the correlated systematic uncertainties.

#### 5.2 Second quark generation

In Figure 9, we perform the equivalent scan and analysis for weak VLQ couplings only to the second quark generation. Again, at low VLQ masses, pair production dominates and the exclusion is insensitive to  $\kappa$ . The same pattern of mass thresholds as a function of  $\xi$  configuration is seen as for the first-generation scan. However, the  $\kappa$ -dependent exclusion which dominated the parameter space for the first generation is here absent, with only a hint of  $\kappa$ -dependence in the Z-only coupling configuration (Figure 9b). This is in keeping with the expectation summarised in Section 2, since the weak pair-production and single production processes are highly suppressed if the VLQs cannot couple to the proton's valence quarks (nor the first-generation sea). In this case, the estimated limit ( $\kappa$  < 0.2) from non-LHC measurements comes from measurements of the  $Z \to q\bar{q}$  couplings at LEP [2,36]

The WW analysis group dominates for the second generation H and W  $\xi$  corners (Figures 9a and 9c) and for most of the mixed-boson configuration, at least for all  $\kappa$  values allowed by the flavour constraints. At higher  $\kappa$  values, weak VLQ-boson production mechanisms again contribute, giving some weak dependence on the coupling. The Z-compatible dilepton+jets analyses dominate all of the Z-only configuration in Figure 9b. Thus for the most interesting  $\kappa < 0.2$  region, second-generation limits are driven by VLQ pair production, with decays into the permitted bosons and SM quarks. This is consistent with the discussion in Section 2: production of VLQs in association to quarks is suppressed by an order of magnitude compared

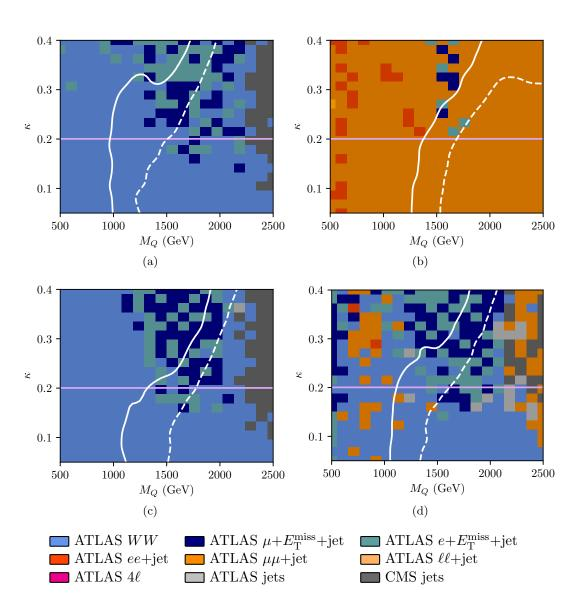


Figure 9: Dominant LHC analysis pools contributing to VLQ limit-setting in the  $\kappa$  vs VLQ mass plane, where  $\kappa$  is the coupling to second-generation SM quarks. All VLQ (X,Y,T,B) masses are set to be degenerate. The disfavoured regions are located above and to the left of the dashed (68% CL) and solid (95% CL) white contours respectively. The lower bounds in  $\kappa$  from non-LHC flavour physics are indicated with the pink horizontal contour. The VLQ branching fractions to W:Z:H are (a) 0:0:1 (b) 0:1:0 (c) 1:0:0 and (d)  $\frac{1}{3}:\frac{1}{3}:\frac{1}{3}$ .

to the case where VLQs can couple to first-generation quarks, while pair-production via EM/QCD processes occurs at roughly the same rate. This explains the weaker dependence on  $\kappa$  of the exclusion reported above.

We again see the intrusion of single-VLQ exclusion by the ATLAS VBF Wjj analysis for second-generation VLQs between 1 TeV to 2 TeV, explained by the same mechanism. Compared to the first generation, however, the impact of QCD jet analyses is also seen at the highest masses, for all but the pure-Z configuration of Figure 9b. This is primarily driven by the CMS 13 TeV jet mass analysis [37], and to a lesser extent the ATLAS 13 TeV dijet & inclusive jet analysis [38].

#### 5.3 Third quark generation

In Figure 10, we show the sensitivity in the plane of the coupling  $\kappa$  to the third-generation SM quarks and VLQ mass. Again, as discussed in Section 2, at low VLQ masses, pair production dominates and the exclusion is insensitive to  $\kappa$ . Since there is no top parton density, and the b content of the proton is suppressed relative to light quarks, single production cross-sections are lower than for the lighter generations. Single production does still bring some additional sensitivity to higher masses (around 2 TeV) when W+q decays dominate, which is consistent with the fact that in this region Contur does better than the searches (which focus on pair production) in Figure 5a (for B VLQs).

Comparing Figure 10b with the equivalent figures for the first- and second-generation interactions (Figures 7b and 9b respectively), it is interesting to note that the type of measurement which provides the best sensitivity changes for the Z-corner in third-generation couplings. In the first- and second-generation cases, the sensitivity is dominated by dilepton+jets measurements, while the third-generation case becomes dominated by measurements involving leptons and missing energy with jets, or WW-like measurements — only a few points in the scan are dominated by the ATLAS 13 TeV dilepton [24,25] or four-lepton [39,40] measurements.

This change is due to the fact that when third-generation couplings are the only ones allowed, X + q and T + q processes are suppressed due to the lack of top quarks in the proton sea. Y + q dominates the high-mass region, with pair-production dominant for lower VLQ masses. The T and Y VLQs, produced singly or in pairs, will decay to top quarks, resulting in the production of at least one W-boson. This in turn leads to the missing energy signatures which were not present for first- or second-generation couplings.

The WW dominance across all  $\xi$  configurations also reflects the impact of published bin-correlation data: without this information, permitting simultaneous use of multiple bins in the WW analysis pool, the 13 TeV CMS  $\ell + E_{\rm T}^{\rm miss}$ +jet analyses [28–30,41–43] would dominate at low mass in the non-Z configurations, and the statistically limited ATLAS four-lepton analyses would dominate a larger region of the  $\xi^Z = 1 \ \kappa - M_Q$  plane. Bin correlations are also essential to the appearance of a region of exclusion driven by excesses in the 13 TeV ATLAS jet substructure measurement [44] in the  $\xi^H$ 0 configurations.

#### 6 Discussion and conclusions

We have presented studies of a generic class of Vector-Like Quark models, comparing the predictions from all  $2 \to 2$  production diagrams for VLQs to a large bank of LHC differential cross-section measurements. Despite the measurements not being explicitly designed for this

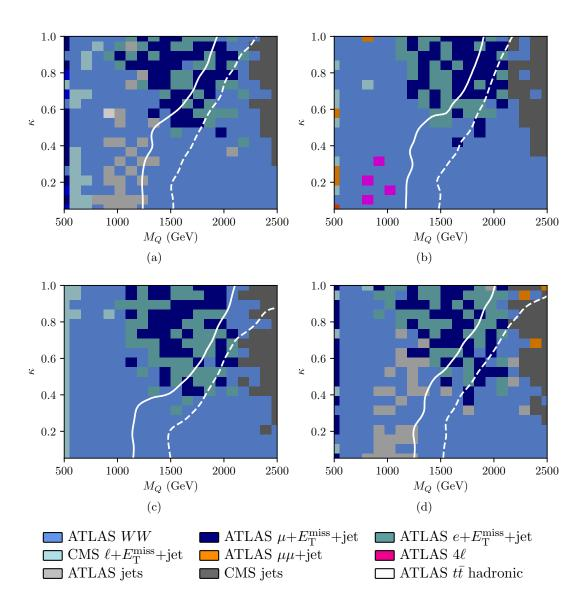


Figure 10: Dominant LHC analysis pools contributing to VLQ limit-setting in the  $\kappa$  vs VLQ mass plane, where  $\kappa$  is the coupling to third-generation SM quarks. All VLQ (X,Y,T,B) masses are set to be degenerate. The disfavoured regions are located above and to the left of the dashed (68% CL) and solid (95% CL) white contours respectively. The VLQ branching fractions to W:Z:H are (a) 0:0:1 (b) 0:1:0 (c) 1:0:0 and (d)  $\frac{1}{3}:\frac{1}{3}:\frac{1}{3}$ .

purpose, we find that they can exclude significant regions of VLQ parameter space, in a wider range of model parameters than those typically considered in dedicated searches.

This approach, using inclusive event generation and model-independent measurements to study BSM signals, is hence not only competitive with dedicated searches, but indeed can outperform them in generic model spaces for which specific searches have not been optimised. This is due to the fact that searches often make simplifying assumptions, or focus their efforts on detecting the most spectacular signature from a model. But studying all the implications of a given model simultaneously may instead reveal moderate changes to many SM distributions, an effect most evident through combination of multiple precision measurements. This is very much the case in VLQ models. Firstly, LHC searches for such particles have often focused on pair-produced VLQs as a  $\kappa$ -dependence is technically challenging for interpretations made using detector-level physics objects. Secondly, it is typical at the LHC for only VLQs coupling to third-generation quarks to be considered, as they give the most striking experimental signatures and are most weakly constrained by previous measurements.

Reviewing the phenomenology of VLQ models at the LHC, we see that the way in which VLQs are produced in proton–proton collisions depends intimately on interplays between the composition of the proton, and the strengths of the coupling of VLQs to different SM bosons and the different generations of SM quarks. For example, VLQs coupled to first-generation quarks are more likely to be singly-produced than if coupled to second- or third-generation quarks, where pair production is typically more likely. Furthermore, production mechanisms such as X+W become almost forbidden if only third-generation couplings are allowed, leading to an asymmetry between X and Y production which is not present for second-generation couplings. Finally, the phenomenology of VLQ decays when B,T only couple to Z bosons changes drastically if VLQs are allowed to couple to third-generation quarks: lepton-plus-missing-energy signatures then dominate over the expected dilepton-plus-jet signatures, due to the production of top quarks and subsequent decays involving missing energy.

These effects are neither small nor trivial, and suggest that the richly intertwined phenomenology of VLQ production and decay at the LHC could lead to novel analysis strategies and potentially new routes to discovery at hadron colliders. Indeed, if a discovery were made, one could use these considerations, along with the latest understanding of proton PDFs, to constrain both the overall scale of weak VLQ interactions and their relative couplings to different SM quark generations. These insights from our inclusive approach herald a very interesting era for VLQ searches at the LHC.

Given that a dedicated search can take a large team several years to prepare and publish, while running a Contur scan takes less than a day, it is arguable that checking compatibility of the search targets with the current canon of model-independent measurements constitutes an important "due diligence" step in analysis design. The increased volume of data, and pressures on computing resources in future LHC runs, make this argument ever more compelling in our view. Conversely, actively considering the contributions of inclusive-production studies when designing future analyses enables analysis teams to focus on those model regions which are not already covered.

This would naturally focus search attention on more exotic signatures, for example of long-lived particles or other anomalous, intrinsically non-SM-like features. In the precision era of the LHC there is an increasing motivation to make detailed measurements, rather than searches, in regions of phase-space with a significant SM cross-section. Search analyses can also contribute to the resource of model-independent results by making unfolded measurements in

their control regions<sup>3</sup>: as discussed in this paper, a prototype of control-region measurements in a leptoquark search has proven to have significant exclusion power in regions of VLQ parameter space. One search's control region can be anothers signal region: model-independent measurements may help avoid the danger of accidentally fitting away a signal.

Finally, this approach relies on careful preservation of measurements in HEPData and RIVET. Although RIVET was designed as a way to compare MC generators, it turns out to be perfectly suited to re-interpretation, especially if the reference data are published with a full breakdown of uncertainties and state-of-the-art background predictions to aid rigorous statistical interpretation. Most LHC measurements do provide RIVET routines, but unfortunately some very powerful measurements are still missing from the RIVET database, or only come out many years after the associated publication. Furthermore, CMS has historically published fewer routines than ATLAS, a fact manifest in the dominance by ATLAS measurements of the CL<sub>s</sub> limits shown in this paper. We hope that our results add further encouragement for all collider physics experiments to make public re-interpretation routines and bin-correlation data a core feature of their publication and data-preservation processes [45].

### Acknowledgements

We thank Jack Burton, Khadeeja Bepari, Ben Waugh and David Yallup for helpful discussions, and Peter Richardson for improvements and enhancements of the Herwig UFO interface. Our thanks to the many contributors to the RIVET analysis collection.

Funding information AB, JMB, LC and DH have received funding from the European Union's Horizon 2020 research and innovation programme as part of the Marie Skłodowska-Curie Innovative Training Network MCnetITN3 (grant agreement no. 722104). AB and PS acknowledge Royal Society funding under grants UF160548 and RGF\EA\180252. AB, JMB and LC have received funding from the UKRI Science and Technology Facilities Council (STFC) consolidated grants for experimental particle physics.

 $<sup>^{3}</sup>$ And in signal regions if no excess is observed, both adding re-interpretation value and enhancing the impact of an otherwise null-result paper.

## A CL<sub>s</sub> maps in $\kappa$ vs $M_Q$

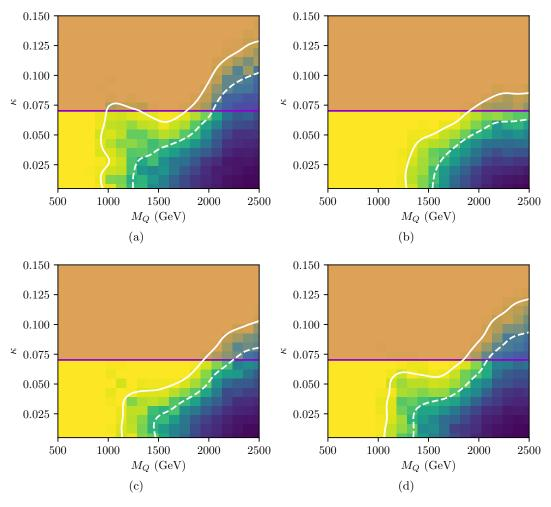


Figure 11: Sensitivity of LHC measurements to VLQ production in the  $\kappa$  vs VLQ mass plane, where  $\kappa$  is the coupling to first-generation SM quarks. All VLQ (X,Y,T,B) masses are set to be degenerate. The green and yellow regions are disfavoured at 68% CL and 95% CL respectively, with the dashed and solid white contours delineating the boundaries. The VLQ branching fractions to W:Z:H are (a) 0:0:1 (b) 0:1:0 (c) 1:0:0 and (d)  $\frac{1}{3}:\frac{1}{3}:\frac{1}{3}$ .

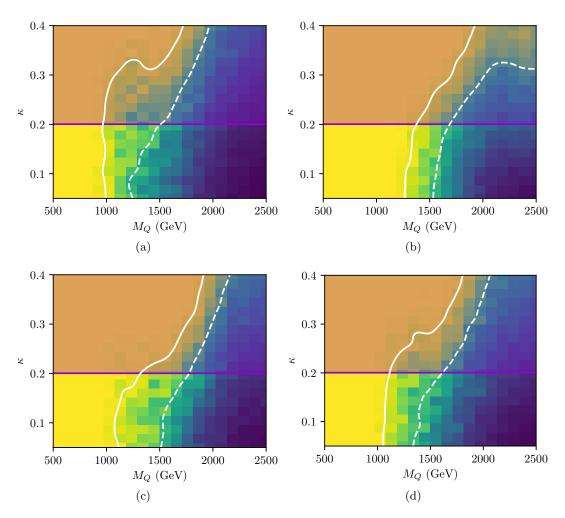


Figure 12: Sensitivity of LHC measurements to VLQ production in the  $\kappa$  vs VLQ mass plane, where  $\kappa$  is the coupling to second-generation SM quarks. All VLQ (X,Y,T,B) masses are set to be degenerate. The green and yellow regions are disfavoured at 68% CL and 95% CL respectively, with the dashed and solid white contours delineating the boundaries. The VLQ branching fractions to W:Z:H are (a) 0:0:1 (b) 0:1:0 (c) 1:0:0 and (d)  $\frac{1}{3}:\frac{1}{3}:\frac{1}{3}$ .

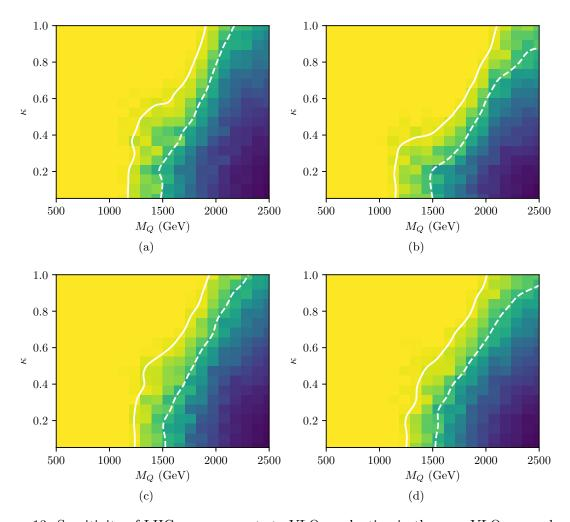


Figure 13: Sensitivity of LHC measurements to VLQ production in the  $\kappa$  vs VLQ mass plane, where  $\kappa$  is the coupling to third-generation SM quarks. All VLQ (X,Y,T,B) masses are set to be degenerate. The green to yellow regions are disfavoured at 68% CL to 95% CL respectively, with the dashed and solid white contours delineating the boundaries. The VLQ branching fractions to W:Z:H are (a) 0:0:1 (b) 0:1:0 (c) 1:0:0 and (d)  $\frac{1}{3}:\frac{1}{3}:\frac{1}{3}$ .

## B Uncorrelated 3rd generation dominant-analyses maps

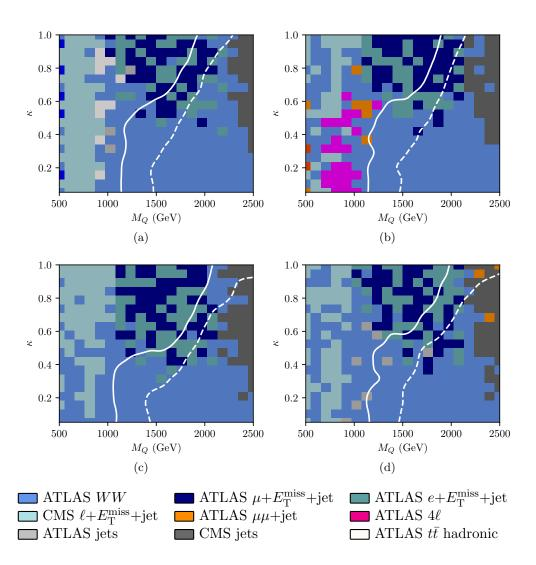


Figure 14: Dominant LHC analysis pools contributing to VLQ limit-setting in the  $\kappa$  vs VLQ mass plane, where  $\kappa$  is the coupling to third-generation SM quarks, without bin-to-bin correlations included in the CL<sub>s</sub> calculations. All VLQ (X,Y,T,B) masses are set to be degenerate. The disfavoured regions are located above and to the left of the dashed (68% CL) and solid (95% CL) white contours respectively. The VLQ branching fractions to W:Z:H are (a) 0:0:1 (b) 0:1:0 (c) 1:0:0 and (d)  $\frac{1}{3}:\frac{1}{3}:\frac{1}{3}$ .

#### References

[1] J. Aguilar-Saavedra, R. Benbrik, S. Heinemeyer and M. Pérez-Victoria, *Handbook of vectorlike quarks: Mixing and single production*, Phys. Rev. D **88**(9), 094010 (2013), doi:10.1103/PhysRevD.88.094010, 1306.0572.

- [2] M. Buchkremer, G. Cacciapaglia, A. Deandrea and L. Panizzi, *Model Independent Framework for Searches of Top Partners*, Nucl. Phys. **B876**, 376 (2013), doi:10.1016/j.nuclphysb.2013.08.010, 1305.4172.
- [3] ATLAS Collaboration, Search for new phenomena in events with same-charge leptons and b-jets in pp collisions at  $\sqrt{s} = 13$  TeV with the ATLAS detector, JHEP 12, 039 (2018), doi:10.1007/JHEP12(2018)039, 1807.11883.
- [4] ATLAS Collaboration, Search for pair- and single-production of vector-like quarks in final states with at least one Z boson decaying into a pair of electrons or muons in pp collision data collected with the ATLAS detector at √s = 13 TeV, Phys. Rev. D98(11), 112010 (2018), doi:10.1103/PhysRevD.98.112010, 1806.10555.
- [5] CMS Collaboration, Search for vector-like quarks in events with two oppositely charged leptons and jets in proton-proton collisions at  $\sqrt{s} = 13$  TeV, Submitted to: Eur. Phys. J. (2018), 1812.09768.
- [6] CMS Collaboration, Search for single production of vector-like quarks decaying to a b quark and a Higgs boson, JHEP **06**, 031 (2018), doi:10.1007/JHEP06(2018)031, 1802.01486.
- [7] CMS Collaboration, Search for vector-like T and B quark pairs in final states with leptons at  $\sqrt{s} = 13$  TeV, JHEP **08**, 177 (2018), doi:10.1007/JHEP08(2018)177, 1805.04758.
- [8] J. M. Butterworth, D. Grellscheid, M. Krämer, B. Sarrazin and D. Yallup, Constraining new physics with collider measurements of Standard Model signatures, JHEP 03, 078 (2017), doi:10.1007/JHEP03(2017)078, 1606.05296.
- [9] G. Brooijmans et al., Les Houches 2019 Physics at TeV Colliders: New Physics Working Group Report (2020), 2002.12220.
- [10] A. Buckley, J. Butterworth, L. Lonnblad, D. Grellscheid, H. Hoeth et al., Rivet user manual, Comput.Phys.Commun. 184, 2803 (2013), doi:10.1016/j.cpc.2013.05.021, 1003. 0694.
- [11] C. Bierlich et al., Robust Independent Validation of Experiment and Theory: Rivet version 3, SciPost Phys. 8, 026 (2020), doi:10.21468/SciPostPhys.8.2.026, 1912.05451.
- [12] A. L. Read, Presentation of search results: The CL(s) technique, J. Phys. G28, 2693 (2002), doi:10.1088/0954-3899/28/10/313, [,11(2002)].
- [13] M. Bahr et al., Herwig++ Physics and Manual, Eur. Phys. J. C58, 639 (2008), doi:10.1140/epjc/s10052-008-0798-9, 0803.0883.
- [14] J. Bellm et al., Herwig 7.2 Release Note (2019), 1912.06509.

[15] F. del Aguila, M. Perez-Victoria and J. Santiago, Effective description of quark mixing, Phys. Lett. B 492, 98 (2000), doi:10.1016/S0370-2693(00)01071-6, hep-ph/0007160.

- [16] ATLAS Collaboration, Combination of the searches for pair-produced vector-like partners of the third-generation quarks at  $\sqrt{s}=13$  TeV with the ATLAS detector, Phys. Rev. Lett. **121**(21), 211801 (2018), doi:10.1103/PhysRevLett.121.211801, https://doi.org/10.17182/hepdata.83541, 1808.02343.
- [17] E. Maguire, L. Heinrich and G. Watt, HEPData: a repository for high energy physics data, J. Phys. Conf. Ser. 898(10), 102006 (2017), doi:10.1088/1742-6596/898/10/102006, 1704.05473.
- [18] ATLAS Collaboration, Search for pair production of vector-like quarks in final states with at least one Z boson decaying into a pair of electrons or muons in pp-collision data collected with the ATLAS detector at  $\sqrt{s} = 13$  TeV, Physical Review D 98(11) (2018), doi:10.1103/physrevd.98.112010.
- [19] ATLAS Collaboration, Search for pair production of heavy vector-like quarks decaying into hadronic final states in pp collisions at  $\sqrt{s} = 13$  TeV with the ATLAS detector, Physical Review D **98**(9) (2018), doi:10.1103/physrevd.98.092005.
- [20] ATLAS Collaboration, Search for pair production of heavy vector-like quarks decaying into high- $p_T$  W bosons and top quarks in the lepton-plus-jets final state in pp collisions at  $\sqrt{s} = 13$  TeV with the ATLAS detector, Journal of High Energy Physics **2018**(8) (2018), doi:10.1007/jhep08(2018)048.
- [21] M. Aaboud, G. Aad, B. Abbott, O. Abdinov, B. Abeloos, D. K. Abhayasinghe, S. H. Abidi, O. S. AbouZeid, N. L. Abraham and et al., Search for new phenomena in events with same-charge leptons and b-jets in pp collisions at  $\sqrt{s} = 13$  TeV with the ATLAS detector, Journal of High Energy Physics **2018**(12) (2018), doi:10.1007/jhep12(2018)039.
- [22] ATLAS Collaboration, Measurement of the transverse momentum and  $\phi_{\eta}^{*}$  distributions of Drell-Yan lepton pairs in proton-proton collisions at  $\sqrt{s}=8$  TeV with the ATLAS detector, Eur. Phys. J. C76(5), 291 (2016), doi:10.1140/epjc/s10052-016-4070-4, 1512.02192.
- [23] ATLAS Collaboration, Measurement of the  $k_t$  splitting scales in  $Z \to \ell\ell$  events in pp collisions at  $\sqrt{s}=8$  TeV with the ATLAS detector, JHEP **08**, 026 (2017), doi:10.1007/JHEP08(2017)026, 1704.01530.
- [24] ATLAS Collaboration, Measurements of the production cross section of a Z boson in association with jets in pp collisions at  $\sqrt{s} = 13$  TeV with the ATLAS detector, Eur. Phys. J. C77(6), 361 (2017), doi:10.1140/epjc/s10052-017-4900-z, 1702.05725.
- [25] ATLAS Collaboration, Searches for scalar leptoquarks and differential cross-section measurements in dilepton-dijet events in proton-proton collisions at a centre-of-mass energy of √s = 13 TeV with the ATLAS experiment, Eur. Phys. J. C79(9), 733 (2019), doi:10.1140/epjc/s10052-019-7181-x, 1902.00377.
- [26] ATLAS Collaboration, Measurements of electroweak Wjj production and constraints on anomalous gauge couplings with the ATLAS detector, Eur. Phys. J. C77(7), 474 (2017), doi:10.1140/epjc/s10052-017-5007-2, 1703.04362.

[27] ATLAS Collaboration, Measurements of  $t\bar{t}$  differential cross-sections of highly boosted top quarks decaying to all-hadronic final states in pp collisions at  $\sqrt{s}=13\,$  TeV using the ATLAS detector, Phys. Rev. **D98**(1), 012003 (2018), doi:10.1103/PhysRevD.98.012003, 1801.02052.

- [28] CMS Collaboration, Measurement of differential cross sections for the production of top quark pairs and of additional jets in lepton+jets events from pp collisions at  $\sqrt{s} = 13$  TeV, Phys. Rev. **D97**(11), 112003 (2018), doi:10.1103/PhysRevD.97.112003, 1803.08856.
- [29] CMS Collaboration, Measurement of differential cross sections for top quark pair production using the lepton+jets final state in proton-proton collisions at 13 TeV, Phys. Rev. **D95**(9), 092001 (2017), doi:10.1103/PhysRevD.95.092001, 1610.04191.
- [30] CMS Collaboration, Measurements of differential cross sections of top quark pair production as a function of kinematic event variables in proton-proton collisions at  $\sqrt{s} = 13$  TeV, JHEP **06**, 002 (2018), doi:10.1007/JHEP06(2018)002, 1803.03991.
- [31] ATLAS Collaboration, Search for pair production of up-type vector-like quarks and for four-top-quark events in final states with multiple b-jets with the ATLAS detector, Journal of High Energy Physics **2018**(7) (2018), doi:10.1007/jhep07(2018)089.
- [32] ATLAS Collaboration, Search for pair production of vector-like top quarks in events with one lepton, jets, and missing transverse momentum in  $\sqrt{s} = 13$  TeV TeV pp collisions with the ATLAS detector, Journal of High Energy Physics **2017**(8) (2017), doi:10.1007/jhep08(2017)052.
- [33] ATLAS Collaboration, Search for pair production of heavy vector-like quarks decaying to high- $p_T$  W bosons and b quarks in the lepton-plus-jets final state in pp collisions at  $\sqrt{s}$  = 13 TeV with the ATLAS detector, Journal of High Energy Physics 2017(10) (2017), doi:10.1007/jhep10(2017)141.
- [34] A. Deandrea, Atomic parity violation in cesium and implications for new physics, Phys. Lett. B **409**, 277 (1997), doi:10.1016/S0370-2693(97)00843-5, hep-ph/9705435.
- [35] C. Wood, S. Bennett, D. Cho, B. Masterson, J. Roberts, C. Tanner and C. E. Wieman, Measurement of parity nonconservation and an anapole moment in cesium, Science 275, 1759 (1997), doi:10.1126/science.275.5307.1759.
- [36] S. Schael et al., Precision electroweak measurements on the Z resonance, Phys. Rept. 427, 257 (2006), doi:10.1016/j.physrep.2005.12.006, hep-ex/0509008.
- [37] A. M. Sirunyan et al., Measurements of the differential jet cross section as a function of the jet mass in dijet events from proton-proton collisions at  $\sqrt{s} = 13$  TeV, JHEP 11, 113 (2018), doi:10.1007/JHEP11(2018)113, 1807.05974.
- [38] M. Aaboud et al., Measurement of inclusive jet and dijet cross-sections in proton-proton collisions at  $\sqrt{s} = 13$  TeV with the ATLAS detector, JHEP **05**, 195 (2018), doi:10.1007/JHEP05(2018)195, 1711.02692.
- [39] M. Aaboud et al., Measurement of the four-lepton invariant mass spectrum in 13 TeV proton-proton collisions with the ATLAS detector, Tech. rep., CERN (2019), 1902.05892.

[40] M. Aaboud et al.,  $ZZ \to \ell^+\ell^-\ell'^+\ell'^-$  cross-section measurements and search for anomalous triple gauge couplings in 13 TeV pp collisions with the ATLAS detector, Phys. Rev. **D97**(3), 032005 (2018), doi:10.1103/PhysRevD.97.032005, 1709.07703.

- [41] M. Aaboud et al., Measurements of differential cross sections of top quark pair production in association with jets in pp collisions at  $\sqrt{s} = 13$  TeV using the ATLAS detector, JHEP 10, 159 (2018), doi:10.1007/JHEP10(2018)159, 1802.06572.
- [42] M. Aaboud et al., Measurements of top-quark pair differential cross-sections in the lepton+jets channel in pp collisions at  $\sqrt{s} = 13$  TeV using the ATLAS detector, JHEP 11, 191 (2017), doi:10.1007/JHEP11(2017)191, 1708.00727.
- [43] M. Aaboud et al., Measurements of inclusive and differential fiducial cross-sections of  $t\bar{t}$  production with additional heavy-flavour jets in proton-proton collisions at  $\sqrt{s}=13$  TeV with the ATLAS detector, JHEP **04**, 046 (2019), doi:10.1007/JHEP04(2019)046, 1811.12113.
- [44] M. Aaboud et al., Measurement of jet-substructure observables in top quark, W boson and light jet production in proton-proton collisions at  $\sqrt{s} = 13$  TeV with the ATLAS detector, JHEP **08**, 033 (2019), doi:10.1007/JHEP08(2019)033, 1903.02942.
- [45] W. Abdallah et al., Reinterpretation of LHC Results for New Physics: Status and Recommendations after Run 2 (2020), 2003.07868.