Zeroth-Order Supervised Policy Improvement

Hao Sun¹*, Ziping Xu², Yuhang Song³, Meng Fang⁴, Jiechao Xiong⁴, Bo Dai⁵, Bolei Zhou¹

¹The Chinese University of Hong Kong, ²University of Michigan,

³University of Oxford, ⁴Tencent, ⁵Nanyang Technological University

Abstract

Policy gradient (PG) algorithms have been widely used in reinforcement learning (RL). However, PG algorithms rely on exploiting the value function being learned with the first-order update locally, which results in limited sample efficiency. In this work, we propose an alternative method called Zeroth-Order Supervised Policy Improvement (ZOSPI). ZOSPI exploits the estimated value function Q globally while preserving the local exploitation of the PG methods based on zeroth-order policy optimization. This learning paradigm follows Q-learning but overcomes the difficulty of efficiently operating argmax in continuous action space. It finds max-valued action within a small number of samples. The policy learning of ZOSPI has two steps: First, it samples actions and evaluates those actions with a learned value estimator, and then it learns to perform the action with the highest value through supervised learning. We further demonstrate such a supervised learning framework can learn multi-modal policies. Experiments show that ZOSPI achieves competitive results on the continuous control benchmarks with a remarkable sample efficiency.²

1 Introduction

Model-free Reinforcement Learning achieves great successes in many challenging tasks [1–3], however one hurdle for its applicability to real-world control problems is the low sample efficiency. To improve the sample efficiency, off-policy methods [4–8] reuse the experiences generated by previous policies to optimize the current policy, therefore can obtain a much higher sample efficiency than the on-policy methods [9, 10]. Alternatively, SAC [11] improves sample efficiency by conducting more active exploration with maximum entropy regularizer [12] to the off-policy actor critic [4, 13].OAC [14] further improves SAC by combining it with the Upper Confidence Bound heuristics [15] to incentivize more informed exploration. However, these previous methods all rely on Gaussian-parameterized policies and local exploration strategies that simply add noises at the action space, thus they might still converge to poor sub-optimal solutions, which has been shown in the work of [16].

In this work we aim to explore an alternative approach to policy gradient paradigm based on supervised learning. Our method carries out non-local exploration through global value-function exploitation to achieve higher sample efficiency for continuous control tasks. Specifically, to better exploit the learned value function Q, we propose to search the action space globally for a better target action. This is in contrast to previous policy gradient methods that only utilize the local information of the learned value functions (e.g. the Jacobian matrix [17]). The idea behind our work is related to the value-based policy gradient methods [7, 8], where the policy gradient optimization step takes the role of finding a well-performing action given a learned state-action value function. In previous work, the policy gradient step tackles the curse of dimensionality for deep Q-learning since it is intractable to directly search for the maximal value in the continuous action space [1]. Differently,

^{*}sh018@ie.cuhk.edu.hk

²Code is included in the supplemental materials.

we circumvent searching for the action with the maximal value in the continuous action space by finding the max-valued action within a small set of sampled actions.

To perform a global exploitation of the learned value function Q, we propose to apply a zeroth-order optimization scheme and update the target policy through supervised learning, which is inspired by works of evolution strategies [18–20] that adopt zeroth-order optimizations in the parameter space. Different from the standard policy gradient, combining the zeroth-order optimization with supervised learning forms a new way of policy update. Such an update avoids the local improvement of policy gradient: when policy gradient is applied, the target policy uses policy gradient to adjust its predictions according to the deterministic policy gradient theorem [17], but such adjustments can only lead to local improvements and may induce sub-optimal policies due to the non-convexity of the policy function [16]; on the contrary, our integrated approach of zeroth-order optimization and supervised learning can greatly improve the non-convex policy optimization and more likely escape the potential local minimum.

To summarize, in this work we introduce a simple yet effective policy optimization method called Zeroth-Order Supervised Policy Improvement (ZOSPI), as an alternative to the policy gradient approaches for continuous control. The policy from ZOSPI exploits global information of the learned value function Q and updates itself through sample-based supervised learning. Besides, we demonstrate learning multi-modal policy based on ZOSPI to show the flexibility of the proposed supervised learning paradigm. The experiments show the improved empirical performance of ZOSPI over several popular policy gradient methods on the continuous control benchmarks, in terms of both higher sample efficiency and asymptotic performance.

2 Related Work

2.1 Policy Gradient Methods

The policy gradient methods solve an MDP by directly optimizing the policy to maximize the cumulative reward [21, 22]. While the prominent on-policy policy gradient methods like TRPO [9] and PPO [10] improve the learning stability of vanilla policy gradient [21] via trust region updates, the off-policy methods such as [4, 7, 6] employ an experience replay mechanism to achieve higher sample efficiency. The work of TD3 [8] further addresses the function approximation error and boosts the stability of DDPG with several improvements. Another line of works is the combination of policy gradient methods and the max-entropy regularizer, which leads to better exploration and stable asymptotic performances [12, 11]. All of these approaches adopt function approximators [23] for state or state-action value estimation and take directionally-uninformed Gaussian as the policy parameterization, which lead to a local exploration behavior [14, 16].

2.2 RL by Supervised Learning

Iterative supervised learning and self-imitate learning are becoming an alternative approach for model-free RL. Instead of applying policy gradient for policy improvement, methods based on supervised methods update policies by minimizing the mean square error between target actions and current actions predicted by a policy network [24], or alternatively by maximizing the likelihood for a stochastic policy class [25]. While those previous works focus on the Goal-Conditioned tasks in RL, in this work we aim to tackle more general RL tasks. Some other works use supervised learning to optimize the policy towards manually selected policies to achieve better training stability under both offline [26] and online settings [27–29]. Differently, in our work the policy learning is based on a much simpler formulation than the previous attempts [28, 30, 31], and it does not rely on any expert data to achieve competitive performance.

2.3 Zeroth-Order Methods

Zeroth-order optimization methods, also called gradient-free methods, are widely used when it is difficult to compute the gradients. They approximate the local gradient with random samples around the current estimate. The works in [32, 33] show that a local zeroth-order optimization method has a convergence rate that depends logarithmically on the ambient dimension of the problem under some sparsity assumptions. It can also efficiently escape saddle points in non-convex optimizations [34, 35]. In RL, many studies have verified an improved sample efficiency of zeroth-order optimization

[36, 20, 18]. In this work we provide a novel way of combining the local sampling and the global sampling to ensure that our algorithm can approximate the gradient descent locally and also find a better global region.

3 Preliminaries

3.1 Markov Decision Processes

We consider the deterministic Markov Decision Process (MDP) with continuous state and action spaces in the discounted infinite-horizon setting. Such MDPs can be denoted as $\mathcal{M} = (\mathcal{S}, \mathcal{A}, \mathcal{T}, r, \gamma)$, where the state space \mathcal{S} and the action space \mathcal{A} are continuous, and the unknown state transition probability representing the transition dynamics is denoted by $\mathcal{T}: \mathcal{S} \times \mathcal{A} \mapsto \mathcal{S}. \ r: \mathcal{S} \times \mathcal{A} \mapsto [0,1]$ is the reward function and $\gamma \in [0,1]$ is the discount factor. An MDP \mathcal{M} and a learning algorithm operating on \mathcal{M} with an arbitrary initial state $s_0 \in \mathcal{S}$ constitute a stochastic process described sequentially by the state s_t visited at time step t, the action a_t chosen by the algorithm at step t, the reward $t_t = t(s_t, a_t)$ and the next state $t_t = t(s_t, a_t)$ for any $t_t = t(s_t, a_t)$ and the next state $t_t = t(s_t, a_t)$ for any $t_t = t(s_t, a_t)$ be the trajectory up to time $t_t = t(s_t, a_t)$ for any $t_t = t(s_t, a_t)$ has maximizes the discounted cumulative rewards $t_t = t(s_t, a_t)$ for work follows the general Actor-Critic framework [37, 38, 4, 6], which learns in an unknown environment using a value network denoted by $t_t = t(s_t, a_t)$ and $t_t = t(s_t, a_t)$ are the parameters of these two networks at step t_t , respectively.

3.2 Mixture Density Networks

The optimal policies in many environments tend to have multi-modal property. Mixture Density Networks (MDN), previously proposed in [39] to solve the stochastic prediction problem, is a potential multi-modal policy function to be introduced in this work. One challenge here is that previous policy gradient methods are not compatible with multi-modal policies based on MDN. While in normal regression tasks, the learning objective is to maximize the log-likelihood of observed data given the current parameters of a predictive model, MDN uses the mixture of Gaussian with multiple parameters as $\mathcal{D} = \{X_i, Y_i\}_{\mathbb{N}}$. Then the likelihood is given by

$$\mathcal{L} = \sum_{i=1}^{i=\mathbb{N}} \mathcal{L}(Y_i|X_i,\theta) = \sum_{i=1}^{i=\mathbb{N}} \sum_{k=1}^K w_k(X_i,\theta) \phi(Y_i|\mu_k(X_i,\theta),\sigma_k(X_i,\theta)), \tag{1}$$

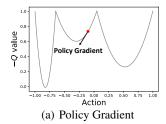
where θ denotes the parameters of neural networks with three branches of outputs $\{w_i, \mu_i, \sigma_i\}_K$, ϕ is the probability density function of normal distribution and $\sum_{i=1}^K w_i = 1$.

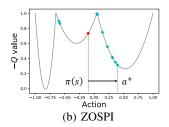
4 Zeroth-Order Supervised Continuous Control

Q-learning in the tabular setting finds the best discrete action given the current state, which can be difficult in the continuous action space due to the non-convexity of Q. A policy network is thus trained to approximate the optimal action. However, gradient-based algorithm may be trapped by local minima or saddle point depending on the initialization. In this section, we introduce a hybrid method with a global policy and a perturbation policy. The global policy predicts a coarse action by supervised learning on uniformly sampled actions and the perturbation network iterates based on the coarse prediction. In the following section, we give a motivating example to demonstrate the benefits of the hybrid framework.

4.1 A Motivating Example

Figure 1 shows a motivating example to demonstrate the benefits of applying zeroth-order optimization to policy updates. Consider we have a learned Q function with multiple local optima. Here we assume the conventional estimation of Q function is sufficient for a global exploitation [8, 11] and we will discuss an improved estimation method in the Appendix. Our deterministic policy selects a certain action at this state, denoted as the red dot in Figure 1(a). In deterministic policy gradient methods [17, 7], the policy gradient is conducted according to the chain rule to update the policy





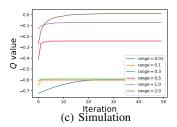


Figure 1: (a) Landscape of Q value for a 1-dim continuous control task. Policy gradient methods optimize the policy according to the local information of Q. (b) For the same task, ZOSPI directly updates the predicted actions to the sampled action with the largest Q value. (c) Simulation results, where in each optimization iteration 10 actions are uniformly sampled under different ranges. The reported results are averaged over 100 random seeds. It can be seen that a larger random sample range improves the chance of finding global optima. Similar phenomenon also exist in practice as shown in Appendix A.

parameter θ with regard to Q-value by timing up the Jacobian matrix $\nabla_{\theta}\pi_{\theta}(s)$ and the derivative of Q, i.e., $\nabla_{a}Q(s,a)$. Consequently, the policy gradient can only guarantee to find a local minima, and similar local improvement behaviors are also observed in stochastic policy gradient methods like PPO and SAC [10, 11, 16, 14]. Instead, if we can sample sufficient random actions in a broader range of the action space, denoted as blue dots in Figure 1(b), and then evaluate their values respectively through the learned Q estimator, it is possible to find a better initialization, from which the policy gradient can more likely find the global minima. Figure 1(c) shows the simulation result using different sample ranges for the sample-based optimization starting from the red point. It is clear that a larger sample range improves the chance of finding the global optima. Utilizing such a global exploitation on the learned value function is the key insight of this work.

4.2 Zeroth-Order Supervised Policy Improvement

Based on the above motivation, we propose a framework called ZOSPI (Zeroth-Order Supervised Policy Improvement). ZOSPI consists of two policy networks: the global policy network that gives us a coarse estimate on the optimal action and a perturbation network that iterates based on the output of the global policy network using policy gradient.

Supervised learning for global policy network. We denote the global policy network by π_{θ} . At any step t, we sample a set of actions uniformly over the entire action space as well as a set of actions sampled from Gaussian distribution centered at current prediction π_{θ_t} . We denote by a_t^+ , the action that gives the highest Q value with respect to current state s_t . Then we apply the supervised policy improvement that minimizes the L_2 distance between a_t^+ and $\pi_{\theta_t}(s_t)$, which gives the descent direction:

$$\nabla_{\theta} \frac{1}{2} (a_t^+ - \pi_{\theta_t}(s_t))^2 = (a_t^+ - \pi_{\theta_t}(s_t)) \nabla_{\theta} \pi_{\theta_t}(s_t). \tag{2}$$

The global samples can help finding the regions that are better in the whole space. The local samples from Gaussian distribution accelerate later-stage training when the prediction is accurate enough and most global samples are not as good as the current prediction. The implementation detail is shown in Algorithm 1.

Policy gradient for perturbation network. We introduce another perturbation network, denoted by π_{ϕ_t} , as [40]. Such a perturbation network is parameterized by ϕ_t that performs fine-grained control on top of the global policy network π_{θ_t} . Different from the π_{θ_t} , the perturbation network π_{ϕ_t} takes both the current state s_t and the predicted action $\pi_{\theta_t}(s_t)$ as inputs, thus the final executed action is as follows:

$$a_t = \pi_{\theta_t}(s_t) + \pi_{\phi_t}(s_t, \pi_{\theta_t}(s_t)).$$
 (3)

The range of the outputs for the perturbation network is limited to 0.05 times the value of maximal action. Therefore, it is only able to *perturb* the action provided by the policy network π_{θ_t} .

Algorithm 1 Policy Update with Zeroth-Order and First-Order Optimization

- 1: Require
- 2: Objective function Q_s , domain A, current policy network π_{θ} , perturbation network π_{ϕ} current point $a_0 = \pi_{\theta}(s)$, number of global samples n_1 , number of local samples n_2
- 3: Global sampling
- 4: Sample n_1 points uniformly in the entire space by

$$a_i \sim \mathcal{U}_{\mathcal{A}}$$
, for $i = 1, \dots, n_1$, where $\mathcal{U}_{\mathcal{A}}$ is the uniform distribution over \mathcal{A} .

- 5: Local sampling
- 6: Sample n_2 points locally from a Gaussian centered at a_0 with a covariance matrix $\sigma^2 I$:

$$a_{i+n_1} \sim \mathcal{N}(a_0, \sigma^2 I), i = 1, \dots, n_2.$$

- 7: Set $a^+ = \arg\max_{a \in \{a_0, \dots, a_{n_1 + n_2}\}} Q_s(a)$.
- 8: Update policy π_{θ} according to Eq.(2)
- 9: Local perturbation
- 10: Update perturbation network according to Eq. (4).

The perturbation network π_{ϕ_t} is trained with the policy gradient:

$$\nabla_{\phi} J = \mathbb{E}[\nabla_{a'} Q_w(s_t, a')|_{a' = \pi_{\theta_t}(s_t) + \pi_{\phi_t}(s_t)} \nabla_{\phi} \pi_{\phi_t}(s_t)]. \tag{4}$$

The intuition behind such an empirical design can be drawn from the example of Figure 1: although the global sampling step as well as the zeroth-order method helps policy optimization escape suboptimal regions of the non-convex value function, the first order method can help to optimize the decision afterwards inside the locally convex region more efficiently. Eq. (4) shows that the updates are accessed only through the gradient, $\nabla_a Q_w$.

4.3 Analyses on the Benefits of Global Sampling

In this section, we give some analyses on the benefits of global sampling in terms of the sampling efficiency. Our analyses does not consider the improvement from the local sampling set, with which the quality of supervised learning can only be even better.

Error rate of the a_t^+ . The performance of the supervised policy improvement heavily depends on the goodness of a_t^+ , the best action in the sampling set. By assuming the continuity of the estimated Q function, we give an upper bound on the error rate $\|a_t^+ - a^*(s)\|$, where $a^*(s)$ is the true optimal action given the current state s.

Lemma 1. Assume the estimated Q function $Q_w(s_t,\cdot)$ given any s_t is L-Lipschitz with respect to action inputs. Let the action space $\mathcal{A} \subset \mathbb{R}^d$ for some positive integer d and assume that any action $a \in \mathcal{A}$, $||a||_2 \le k$ for k > 0. Then with a probability at least $1 - \delta$, we have

$$||a_t^+ - a^*(s)||_2 \le 2k\sqrt{d}L \left(\frac{\log^2(n/\delta)}{n}\right)^{1/d}.$$

Though the dependence of n is $1/n^{1/d}$, the estimation of a_t^+ is sufficient for a coarse prediction, because our prediction prediction π_{θ} aggregates all the historical information, which further reduces the error and we only need π_{θ} in a local convex region of the global optima. This rate can be much lower when we have a fairly better prediction and the best actions are given by the local sampling set instead.

Quality of π_{θ} . It is hard to directly evaluate the error rate of $\pi_{\theta}(s_t)$ because of the online stochastic gradient descent applied on a non-stationary distribution of states and a Q-function that is continuously being updated. Thus we take a step back and consider a simpler scenario. We assume a fixed Q function and a fixed state distribution. We assume that the policy network is a linear model with $\theta \in \mathbb{R}^p$. We consider a global empirical risk minimizer, so called ERM, since it is easy to achieve for

linear models. Let our dataset with T samples be $\{(s_t, a_t^+)\}_{t=1}^T$. Our ERM estimate is defined by

$$\hat{\theta} = \operatorname*{arg\,min}_{\theta \in \Theta} \sum_{t=1}^{T} (a_t^+ - \pi_{\theta}(s_t))^2.$$

Theorem 1. If assumptions in Lemma 1 hold, with a high probability we have

$$\mathbb{E} \|\pi_{\hat{\theta}}(s) - a^*(s)\|_2^2 = \tilde{\mathcal{O}}\left(\frac{k\sqrt{dpL}}{n^{1/d}T} + \min_{\theta} \mathbb{E} \|\pi_{\theta}(s) - a^*(s)\|_2\right),$$

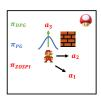
where $\tilde{\mathcal{O}}$ hides all the constant and logarithmic terms.

Theorem 1 implies that though the error of a_t^* at one step can be high, the error of our policy network can be further reduced by aggregating information from multiple steps. However, when π_{θ} is nonlinear functions, the quality may be worse than the case in our analyses. That is why we need some local perturbation through policy gradient to further improve our policy. Missing proofs in this section are given by Appendix C.

4.4 Multi-Modal Continuous Control with ZOSPI

Different from standard policy gradient methods, the policy optimization step in ZOSPI can be considered as sampling-based supervised learning. Such a design enables many extensions of the proposed learning paradigm. In this section, we introduce the combination of ZOSPI and first-order method for stabilized training and the combination of ZOSPI and MDN for multi-modal policy learning.

4.4.1 Learning Multi-Modal Policies with Mixture Density Networks



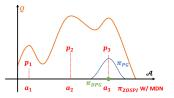


Figure 2: Illustration of how ZOSPI with MDN works when multiple optimal actions exist for a certain state: (left) Supermario is going to collect the mushroom, both a_2 and a_3 are the optimal actions for the current location. While deterministic policy gradient methods (green color) are only able to learn one of those optimal actions, ZOSPI with MDN is able to learn both. Policy gradient methods normally learn a Gaussian policy class.

In the context of RL, there might be multiple optimal actions for some certain states, e.g., stepping up-ward and then right-ward may lead to the same state as stepping right and then upward, therefore both choices result in identical return in Figure 2. However, normal deterministic policy gradient methods can not capture such multi-modality due to the limitation that the DPG theorem is not applicable to a stochastic policy class.

In this section, we further integrate ZOSPI with the Mixture Density Networks (MDNs) [39], which was introduced for multi-modal regression. Applying MDNs to ZOSPI leads to a more flexible and interpretable multi-modal policy class [16]: different from normal Dirac policy parameterization used in TD3, ZOSPI with MDN predicts a mixture of Dirac policies, *i.e.*,

MDN predicts a mixture of Dirac policies, *i.e.*, the policy $\pi_{\text{MDN}}(s)$ predicts K choices for action $\vec{a} = \{a_1, ..., a_K\} \in \mathcal{A}^K$, with their corresponding probability $\vec{p} = \{p_1, ..., p_K\} \in \mathbb{R}^K$, and $\sum_i^K p_i = 1$. Then the action is sampled by

$$\pi_{\text{MDN}}(s) = a_i, \text{ w.p. } p_i, \text{ for } i = 1, ..., K$$
 (5)

Thereby, instead of learning the mean value of multiple optimal actions, ZOSPI with MDN is able to learn multiple optimal actions. Different from previous stochastic multi-modal policies discussed in [11], the learning of multi-modal policy does not aim to fit the entire Q function distribution. Rather, ZOSPI with MDN focuses on learning the multi-modality in the best choices of actions, thus addresses the difficulty in generating multi-modal policies [12, 16]. Figure 2 illustrates the difference between ZOSPI with MDN and the previous policy gradient methods.

Algorithm 2 Zeroth-Order Supervised Policy Improvement (ZOSPI)

```
1: Require
        Number of epochs M, size of mini-batch N, momentum \tau > 0.
       Random initialized policy network \pi_{\theta}, target policy network \pi_{\theta'}, \theta' \leftarrow \theta.
        Two random initialized Q networks, and corresponding target networks, parameterized by
     w_1, w_2, w_1', w_2', w_i' \leftarrow w_i.
       Empty experience replay buffer \mathcal{D} = \{\}.
 6: for iteration = 1, 2, \dots do
        for t = 1, 2, ..., T do
 8:
            # Interaction
 9:
            Run policy \pi_{\theta} in environment, store transition tuples (s_t, a_t, s_{t+1}, r_t) into \mathcal{D}.
            for epoch = 1, 2, ..., M do
10:
               Sample a mini-batch of transition tuples \mathcal{D}' = \{(s_{t_i}, a_{t_i}, s_{t_i+1}, r_{t_i})\}_{i=1}^N.
11:
                \# Update Q
12:
               Calculate target Q value y_j = r_{t_j} + \min_{i=1,2} Q_{w_i'}(s_{t_j+1}, \pi_{\theta'}(s_{t_j})).
Update w_i with one step gradient descent on the loss \sum_j (y_j - Q_{w_i'}(s_{t_j}, a_{t_j}))^2, i = 1, 2.
13:
14:
               # Update \pi
15:
               Call Algorithm 1 for policy optimization to update \theta.
16:
17:
            \theta' \leftarrow \tau\theta + (1-\tau)\theta'; w_i' \leftarrow \tau w_i + (1-\tau)w_i'
18:
19:
        end for
20: end for
```

Table 1: Quantitative results on asymptotic performance. Our proposed method achieved comparable performance with only half the number of interactions with the environment, and achieves superior performance for 1M interactions.

METHOD/TASK	Hopper-v2	WALKER2D-V2	HALFCHEETAH-V2	Ant-v2	Humanoid-v2
TD3	2843 ± 197	3842 ± 239	10314 ± 93	4868 ± 388	4855 ± 263
SAC	2158 ± 388	4154 ± 333	8735 ± 170	3051 ± 469	$\textbf{5012} \pm \textbf{478}$
OAC	2983 ± 317	3075 ± 183	4497 ± 296	4497 ± 297	4624 ± 351
Ours-0.5M	3048 ± 307	3932 ± 125	10290 ± 129	4304 ± 260	4175 ± 302
OURS	3268 ± 234	$\textbf{4027} \pm \textbf{28}$	10992 ± 126	$\boldsymbol{5006 \pm 135}$	4881 ± 164
IMPROV. OVER TD3/SAC	$\uparrow 15\% / \uparrow 51\%$	$\uparrow 5\%/\downarrow 3\%$	$\uparrow 7\%/\uparrow 26\%$	$\uparrow 3\% / \uparrow 64\%$	$\uparrow 1\%/\downarrow 3\%$

5 Experiments

In this section, we conduct experiments on five MuJoCo locomotion benchmarks to demonstrate the effectiveness of the proposed method. Specifically, we validate the following statements:

- 1. If we use ZOSPI with locally sampled actions, the performance of ZOSPI should be the same as its policy gradient counterpart like TD3; if we increase the sampling range, ZOSPI can better exploit the Q function thus find better solution than the policy gradient methods.
- 2. If we continuously increase the sampling range, it will result in an uniform sampling, and the *Q* function can be maximally exploited.
- 3. The perturbation network can help to improve the sample efficiency of the primal ZOSPI frame work purely based on zeroth-order optimization.
- 4. The supervised learning policy update paradigm of ZOSPI permits it to be flexibly work with multi-modal policy class.

5.1 ZOSPI on the MuJoCo Locomotion Tasks.

We evaluate ZOSPI on the Gym locomotion tasks based on the MuJoCo engine [41, 42]. The five locomotion tasks are Hopper-v2, Walker2d-v2, HalfCheetah-v2, Ant-v2, and Humanoid-v2. We compare our method with TD3 and SAC, the deterministic and the stochastic SOTA policy gradient methods. We also include PPO and OAC [14] to better show the learning efficiency of ZOSPI. We compare different methods within 0.5M environment interactions in the two easy tasks to demonstrate

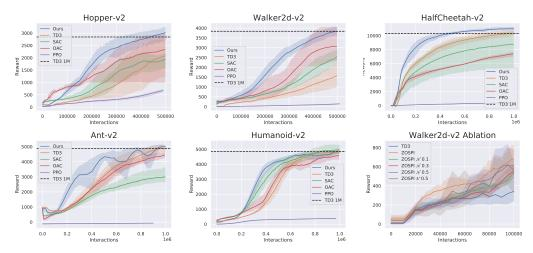


Figure 3: Experimental results on the MuJoCo locomotion tasks. The shaded region represents half a standard deviation. The dashed lines indicate asymptotic performance of TD3 after 1M interactions. ZOSPI is able to reach on-par performance within much less interactions. In all main experiments the results reported are collected from 10 random seeds and in ablations studies we use 5 random seeds. Curves are smoothed uniformly for visual clarity.

the high learning efficiency of ZOSPI, and present results during 1M interactions for the other tasks. The results of TD3 and OAC are obtained by running the code released by the authors, the results of PPO are obtained through the high quality open-source implementation [43], and the results of SAC are extracted from the training logs of [11].

The learning curves of those tasks are shown in Figure 3. It is worth noting that in all of the results we reported, only 50 actions are sampled and it is sufficient to learn well-performing policies. With a high sampling efficiency, ZOSPI works well in the challenging environments that have high-dimensional action spaces such as Ant-v2 and Humanoid-v2. In all the tasks the sample efficiency is consistently improved over TD3, which is the DPG counterpart of ZOSPI. While a total of 50 sampled actions should be very sparse in the high dimensional space, we attribute the success of ZOSPI to the generality of the policy network as well as the sparsity of meaningful actions. For example, even in the tasks that have high dimensional action spaces, only limited dimensions of the action are crucial.

We provide quantitative comparison in Table 1. We report both the averaged score and the standard deviation of different methods after 1M step of interactions with the environment. Moreover, we provide the quantitative results of ZOSPI with 0.5M interactions during training to emphasize on its high sample efficiency. In 4 out of the 5 environments (except Humanoid), ZOSPI is able to achieve on-par performance compared to TD3 and SAC, with only half number of interactions. The last line of Table 1 reports the improvement of ZOSPI over TD3 and SAC respectively. All results are collected by experimenting with 10 random seeds.

The last plot in Figure 3 shows the ablation study on the sampling range in ZOSPI, where a sampling method based on a zero-mean Gaussian is applied and we gradually increase its variance from 0.1 to 0.5. We also evaluate the uniform sampling method with radius of 0.5, which is denoted as \mathcal{U} 0.5 in the Figure. The results suggest that zeroth-order optimization with local sampling performs similarly to the policy gradient method, and increasing the sampling range can effectively improve the performance.

5.2 Ablation Study

In this section, we conduct a series of experiments as the ablation study to evaluate different components of ZOSPI. Specifically, we investigate the performance of ZOSPI under different number of samples, with or without perturbation networks, and Number of Diracs (NoD) used in the policy network.

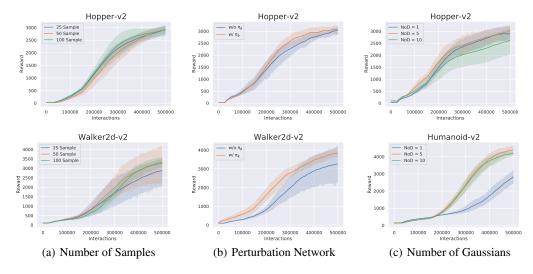


Figure 4: Ablation study. The first column (a) shows the performance of our proposed method with different number of samples; the second column (b) shows the performance difference when ZOSPI is work with or without the perturbation network; the last column (c) shows the performance difference between using different number of Diracs when combining MDNs with ZOSPI.

Number of Samples Used in ZOSPI The first column of Figure 4 shows the performance of ZOSPI when using different number of samples. In both environments, more samples lead to better performance, but in the easier task of Hopper, there are only tiny differences, while in the task of Walker2d, using more than 50 samples noticeably improves the performance. Trading off the improvements and the computational costs when using more samples, we choose to use 50 samples for the experiments we reported in the previous section.

Perturbation Network The second column of Figure 4 shows the ablation studies on the perturbation network. While in the simpler control task of Hopper, the perturbation network helps improve the learning efficiency only a little bit, in more complex task the perturbation network is crucial for efficient learning. This result demonstrate the effectiveness of the combination of global and local information in exploiting of the learned value function. In all of our main experiments, we use a perturbation network with a perturbation range of 0.05.

The Application of MDNs Our ablation studies on the usage of MDNs are shown in the last column of Figure 4. In the easier task of Hopper, using a larger number of NoD in ZOSPI with MDN only improves a little but introduce several times of extra computation expense. However, such multi-modal policies clearly improves the performance in the complex tasks like Humanoid. In our experiments, we find larger NoD benefits the learning for the Walker2d and Humanoid tasks, and do not improve performance in the other three environments. More implementation details of ZOSPI with MDN can be found in Appendix D.

6 Conclusion

In this work, we propose the method of Zeroth-Order Supervised Policy Improvement (ZOSPI) as an alternative approach of policy gradient algorithms for continuous control. ZOSPI improves the learning efficiency of previous policy gradient learning by exploiting the learned Q functions globally and locally through sampling the action space. Different from previous policy gradient methods, the policy optimization of ZOSPI is based on supervised learning so that the learning of actor can be implemented with regression. Such a property enables the potential extensions such as multi-modal policies, which can be seamlessly cooperated with ZOSPI. We evaluate ZOSPI on five locomotion tasks, where the proposed method remarkably improves the performance in terms of both sample efficiency and asymptotic performance compared to previous policy gradient methods.

References

- [1] V. Mnih, K. Kavukcuoglu, D. Silver, A. A. Rusu, J. Veness, M. G. Bellemare, A. Graves, M. Riedmiller, A. K. Fidjeland, G. Ostrovski, *et al.*, "Human-level control through deep reinforcement learning," *Nature*, vol. 518, no. 7540, pp. 529–533, 2015.
- [2] O. Vinyals, I. Babuschkin, W. M. Czarnecki, M. Mathieu, A. Dudzik, J. Chung, D. H. Choi, R. Powell, T. Ewalds, P. Georgiev, et al., "Grandmaster level in starcraft ii using multi-agent reinforcement learning," *Nature*, vol. 575, no. 7782, pp. 350–354, 2019.
- [3] J. Pachocki, G. Brockman, J. Raiman, S. Zhang, H. Pondé, J. Tang, F. Wolski, C. Dennison, R. Jozefowicz, P. Debiak, et al., "Openai five, 2018," *URL https://blog. openai. com/openai-five*.
- [4] T. Degris, M. White, and R. S. Sutton, "Off-policy actor-critic," arXiv preprint arXiv:1205.4839, 2012.
- [5] S. Gu, T. Lillicrap, Z. Ghahramani, R. E. Turner, and S. Levine, "Q-prop: Sample-efficient policy gradient with an off-policy critic," *arXiv preprint arXiv:1611.02247*, 2016.
- [6] Z. Wang, V. Bapst, N. Heess, V. Mnih, R. Munos, K. Kavukcuoglu, and N. de Freitas, "Sample efficient actor-critic with experience replay," *arXiv preprint arXiv:1611.01224*, 2016.
- [7] T. P. Lillicrap, J. J. Hunt, A. Pritzel, N. Heess, T. Erez, Y. Tassa, D. Silver, and D. Wierstra, "Continuous control with deep reinforcement learning," *arXiv preprint arXiv:1509.02971*, 2015.
- [8] S. Fujimoto, H. Van Hoof, and D. Meger, "Addressing function approximation error in actorcritic methods," *arXiv preprint arXiv:1802.09477*, 2018.
- [9] J. Schulman, S. Levine, P. Abbeel, M. Jordan, and P. Moritz, "Trust region policy optimization," in *International conference on machine learning*, pp. 1889–1897, 2015.
- [10] J. Schulman, F. Wolski, P. Dhariwal, A. Radford, and O. Klimov, "Proximal policy optimization algorithms," *arXiv preprint arXiv:1707.06347*, 2017.
- [11] T. Haarnoja, A. Zhou, P. Abbeel, and S. Levine, "Soft actor-critic: Off-policy maximum entropy deep reinforcement learning with a stochastic actor," *arXiv preprint arXiv:1801.01290*, 2018.
- [12] T. Haarnoja, H. Tang, P. Abbeel, and S. Levine, "Reinforcement learning with deep energy-based policies," in *Proceedings of the 34th International Conference on Machine Learning-Volume 70*, pp. 1352–1361, JMLR. org, 2017.
- [13] S. Zhang, W. Boehmer, and S. Whiteson, "Generalized off-policy actor-critic," *arXiv preprint arXiv:1903.11329*, 2019.
- [14] K. Ciosek, Q. Vuong, R. Loftin, and K. Hofmann, "Better exploration with optimistic actor critic," in *Advances in Neural Information Processing Systems*, pp. 1785–1796, 2019.
- [15] R. I. Brafman and M. Tennenholtz, "R-max-a general polynomial time algorithm for near-optimal reinforcement learning," *Journal of Machine Learning Research*, vol. 3, no. Oct, pp. 213–231, 2002.
- [16] C. Tessler, G. Tennenholtz, and S. Mannor, "Distributional policy optimization: An alternative approach for continuous control," *arXiv preprint arXiv:1905.09855*, 2019.
- [17] D. Silver, G. Lever, N. Heess, T. Degris, D. Wierstra, and M. Riedmiller, "Deterministic policy gradient algorithms," in *ICML*, 2014.
- [18] T. Salimans, J. Ho, X. Chen, S. Sidor, and I. Sutskever, "Evolution strategies as a scalable alternative to reinforcement learning," *arXiv preprint arXiv:1703.03864*, 2017.
- [19] E. Conti, V. Madhavan, F. P. Such, J. Lehman, K. Stanley, and J. Clune, "Improving exploration in evolution strategies for deep reinforcement learning via a population of novelty-seeking agents," in *Advances in Neural Information Processing Systems*, pp. 5027–5038, 2018.
- [20] H. Mania, A. Guy, and B. Recht, "Simple random search provides a competitive approach to reinforcement learning," *arXiv preprint arXiv:1803.07055*, 2018.

- [21] R. J. Williams, "Simple statistical gradient-following algorithms for connectionist reinforcement learning," *Machine learning*, vol. 8, no. 3-4, pp. 229–256, 1992.
- [22] R. S. Sutton and A. G. Barto, "Reinforcement learning: An introduction," 1998.
- [23] R. S. Sutton, D. A. McAllester, S. P. Singh, and Y. Mansour, "Policy gradient methods for reinforcement learning with function approximation," in *Advances in neural information processing systems*, pp. 1057–1063, 2000.
- [24] H. Sun, Z. Li, X. Liu, B. Zhou, and D. Lin, "Policy continuation with hindsight inverse dynamics," in Advances in Neural Information Processing Systems, pp. 10265–10275, 2019.
- [25] D. Ghosh, A. Gupta, J. Fu, A. Reddy, C. Devine, B. Eysenbach, and S. Levine, "Learning to reach goals without reinforcement learning," arXiv preprint arXiv:1912.06088, 2019.
- [26] Q. Wang, J. Xiong, L. Han, H. Liu, T. Zhang, et al., "Exponentially weighted imitation learning for batched historical data," in Advances in Neural Information Processing Systems, pp. 6288– 6297, 2018.
- [27] C. Zhang, Y. Li, and J. Li, "Policy search by target distribution learning for continuous control," arXiv preprint arXiv:1905.11041, 2019.
- [28] A. Abdolmaleki, J. T. Springenberg, J. Degrave, S. Bohez, Y. Tassa, D. Belov, N. Heess, and M. Riedmiller, "Relative entropy regularized policy iteration," arXiv preprint arXiv:1812.02256, 2018.
- [29] H. F. Song, A. Abdolmaleki, J. T. Springenberg, A. Clark, H. Soyer, J. W. Rae, S. Noury, A. Ahuja, S. Liu, D. Tirumala, et al., "V-mpo: On-policy maximum a posteriori policy optimization for discrete and continuous control," arXiv preprint arXiv:1909.12238, 2019.
- [30] S. Lim, A. Joseph, L. Le, Y. Pan, and M. White, "Actor-expert: A framework for using q-learning in continuous action spaces," arXiv preprint arXiv:1810.09103, 2018.
- [31] R. Simmons-Edler, B. Eisner, E. Mitchell, S. Seung, and D. Lee, "Q-learning for continuous actions with cross-entropy guided policies," *arXiv preprint arXiv:1903.10605*, 2019.
- [32] Y. Wang, S. Du, S. Balakrishnan, and A. Singh, "Stochastic zeroth-order optimization in high dimensions," *arXiv preprint arXiv:1710.10551*, 2017.
- [33] D. Golovin, J. Karro, G. Kochanski, C. Lee, X. Song, *et al.*, "Gradientless descent: High-dimensional zeroth-order optimization," *arXiv preprint arXiv:1911.06317*, 2019.
- [34] E.-V. Vlatakis-Gkaragkounis, L. Flokas, and G. Piliouras, "Efficiently avoiding saddle points with zero order methods: No gradients required," in *Advances in Neural Information Processing Systems*, pp. 10066–10077, 2019.
- [35] Q. Bai, M. Agarwal, and V. Aggarwal, "Escaping saddle points for zeroth-order non-convex optimization using estimated gradient descent," in 2020 54th Annual Conference on Information Sciences and Systems (CISS), pp. 1–6, IEEE, 2020.
- [36] N. Usunier, G. Synnaeve, Z. Lin, and S. Chintala, "Episodic exploration for deep deterministic policies for starcraft micromanagement," 2016.
- [37] V. R. Konda and J. N. Tsitsiklis, "Actor-critic algorithms," in Advances in neural information processing systems, pp. 1008–1014, 2000.
- [38] J. Peters and S. Schaal, "Natural actor-critic," Neurocomputing, vol. 71, no. 7-9, pp. 1180–1190, 2008.
- [39] C. M. Bishop, "Mixture density networks," 1994.
- [40] S. Fujimoto, D. Meger, and D. Precup, "Off-policy deep reinforcement learning without exploration," *arXiv preprint arXiv:1812.02900*, 2018.

- [41] G. Brockman, V. Cheung, L. Pettersson, J. Schneider, J. Schulman, J. Tang, and W. Zaremba, "Openai gym," 2016.
- [42] E. Todorov, T. Erez, and Y. Tassa, "Mujoco: A physics engine for model-based control.," in *IROS*, pp. 5026–5033, IEEE, 2012.
- [43] P. Dhariwal, C. Hesse, O. Klimov, A. Nichol, M. Plappert, A. Radford, J. Schulman, S. Sidor, Y. Wu, and P. Zhokhov, "Openai baselines." https://github.com/openai/baselines, 2017.
- [44] T. Jaksch, R. Ortner, and P. Auer, "Near-optimal regret bounds for reinforcement learning," Journal of Machine Learning Research, vol. 11, no. Apr, pp. 1563–1600, 2010.
- [45] M. G. Azar, I. Osband, and R. Munos, "Minimax regret bounds for reinforcement learning," in *Proceedings of the 34th International Conference on Machine Learning-Volume 70*, pp. 263–272, JMLR. org, 2017.
- [46] C. Jin, Z. Allen-Zhu, S. Bubeck, and M. I. Jordan, "Is q-learning provably efficient?," in *Advances in Neural Information Processing Systems*, pp. 4863–4873, 2018.
- [47] I. Osband, C. Blundell, A. Pritzel, and B. Van Roy, "Deep exploration via bootstrapped dqn," in *Advances in neural information processing systems*, pp. 4026–4034, 2016.
- [48] I. Osband, J. Aslanides, and A. Cassirer, "Randomized prior functions for deep reinforcement learning," in *Advances in Neural Information Processing Systems*, pp. 8617–8629, 2018.
- [49] R. Agarwal, D. Schuurmans, and M. Norouzi, "Striving for simplicity in off-policy deep reinforcement learning," *arXiv preprint arXiv:1907.04543*, 2019.
- [50] A. Kumar, J. Fu, M. Soh, G. Tucker, and S. Levine, "Stabilizing off-policy q-learning via boot-strapping error reduction," in *Advances in Neural Information Processing Systems*, pp. 11761–11771, 2019.
- [51] M. Kuss and C. E. Rasmussen, "Gaussian processes in reinforcement learning," in Advances in neural information processing systems, pp. 751–758, 2004.
- [52] Y. Engel, S. Mannor, and R. Meir, "Reinforcement learning with gaussian processes," in *Proceedings of the 22nd international conference on Machine learning*, pp. 201–208, 2005.
- [53] M. Kuss, Gaussian process models for robust regression, classification, and reinforcement learning. PhD thesis, echnische Universität Darmstadt, Germany, 2006.
- [54] S. Levine, Z. Popovic, and V. Koltun, "Nonlinear inverse reinforcement learning with gaussian processes," in Advances in Neural Information Processing Systems, pp. 19–27, 2011.
- [55] R. Grande, T. Walsh, and J. How, "Sample efficient reinforcement learning with gaussian processes," in *International Conference on Machine Learning*, pp. 1332–1340, 2014.
- [56] Y. Fan, L. Chen, and Y. Wang, "Efficient model-free reinforcement learning using gaussian process," *arXiv preprint arXiv:1812.04359*, 2018.

A Visualization of Q-Landscape

Figure 5 shows the visualization of learned policies (actions given different states) and Q values in TD3 during training in the Pendulum-v0 environment, where the state space is 3-dim and action space is 1-dim. The red lines indicates the selected action by the current policy. The learned Q function are always **non-convex** and **locally convex**. As a consequence, in many states the TD3 is not able to find globally optimal solution and local gradient information may be misleading in finding actions with the highest Q values.

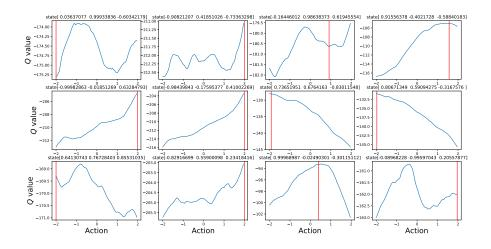


Figure 5: Landscape of learned value function in the Pendulum-v0 environment

B One-step Zeroth-Order Optimization with Consistent Iteration

```
Algorithm 3 One-step Zeroth-Order Optimization with Consistent Iteration
   Require
   Objective function Q, domain A, current point a_0, number of local samples n_1, number of global
   samples n_2, local scale \eta > 0 and step size h, number of steps m.
   for t = 1, ..., n_2 do
      Globally sampling
      Sample a point uniformly in the entire space by
                                                        a_{t0} \sim \mathcal{U}_{\mathcal{A}}
      where \mathcal{U}_{\mathcal{A}} is the uniform distribution over \mathcal{A}.
      for i = 1, \ldots, m do
         Locally sampling
         Sample n_1 points around a_{t,i-1} by
                              \tilde{a}_j = a_{t,i-1} + \mu e_j \text{ for } e_j \sim \mathcal{N}(0, I_d), j = 1, \dots n_1,
         where \mathcal{N}(0, I_d) is the standard normal distribution centered at 0.
         Set a_{t,i} = a_{t,i-1} + h(\arg\max_{a \in \{\tilde{a}_i\}} Q(a) - a_{t,i-1})
      end for
   end for
   return \max_{a \in \{a_t m\}_{t=1}^{n_2}} Q(a).
```

C Missing Proofs in Section 4.3

Proof of Lemma 1. By the properties of Euclidean metric, we have the following lemma.

Lemma 2. Let $\mathcal{A} \subset \mathbb{R}^d$ with Euclidean metric. Any $a \in \mathcal{A}$, $||x||_2 \leq k$. Then there exists a set $\{a_1, \ldots, a_N\}$ that is a $\frac{2k\sqrt{d}}{N^{1/d}}$ -covering of N. In other words, for all $a \in \mathcal{A}$, $\exists i \in [N]$,

$$||a - a_i||_2 \le \frac{2k\sqrt{d}}{N^{1/d}}.$$

Define A_i as the set of all the actions that is closest to a_i :

$$\mathcal{A}_i \stackrel{\Delta}{=} \left\{ a \in \mathcal{A} : i = \min \{ \underset{j \in [N]}{\arg \min} \|a_j - a\|_2 \} \right\}.$$

Let $P(\cdot)$ be the probability measure of uniform distribution over \mathcal{A} We have $P(\mathcal{A}_i) \geq 1/(2N)$. Now since we have n uniform samples from set \mathcal{A} . Let $N = n/\log^2(n/\delta)$.

Lemma 3 (Coupon Collector's problem). It takes $O(N \log^2(N/\delta))$ rounds of random sampling to see all N distinct options with a probability at least $1 - \delta$.

Proof. Consider a general sampling problem: for any finite set \mathcal{N} with $|\mathcal{N}| = N$. For any n, whose sampling probability is p(c), with a probability at least $1 - \delta$, it requires at most

$$\frac{\log(1/\delta)}{\log(1+\frac{p(n)}{1-p(n)})} \text{ for } n \text{ to be sampled.}$$

Since $\log(1+x) \ge x - \frac{1}{2}x^2$ for all x > 0, we have

$$\frac{\log(1/\delta)}{\log(1 + \frac{p(n)}{1 - p(n)})} \le \log(1/\delta) \frac{1}{\frac{p(n)}{1 - p(n)} - \frac{p(n)^2}{2(1 - p(n))^2}} = O(\log(1/\delta) \frac{1 - p(n)}{p(n)}).$$

Searching the whole space N with each new element being found with probability $\frac{N-i}{N}$ at round i, it requires at most

$$O(\sum_{i=1}^{N} \log(\frac{N}{\delta}) \frac{N}{N-i}) = O(\log^{2}(\frac{N}{\delta})N),$$

with a probability at most $1 - \delta$.

By Lemma 3 We have with a probability at least $1 - \delta$, there exists a sample in each A_i described above. To proceed, we apply the Lipschitz of the Q function, Lemma 1 follows.

Proof of Theorem 1. Now we proceed to show Theorem 1. We denote $\frac{2k\sqrt{d}L\log^{1/d}(n/\delta)}{n^{1/d}}$ by σ^2 . Our global policy network gives a prediction from a linear model. Let our dataset be $\{s_t, a_t^+\}_{t=1}^T$. Let $\epsilon_t = a_t^+ - a_t^*$. Let $S = (s_1, \ldots, s_T)^T$ and a^+, a^*, ϵ be the corresponding vector for $(a_t^+)_{t=1}^T, (a_t^*)_{t=1}^T, (\epsilon_t)_{t=1}^T$. We have any ϵ_i, ϵ_j are independent for $i \neq j$. We further make an assumption that $\mathbb{E}[\epsilon_t] = 0$. Then we immediately have $\mathbb{E}[\epsilon_i \epsilon_j] = 0$ as well. This assumption is just for simplifying the proof, we can show similar results without assume the unbiasedness as the bias can be bounded.

To proceed, let $\theta^* = \arg\min_{\theta} \mathbb{E}_s ||s^T \theta - a^*(s)||_2^2$.

Since the ERM solution is simply OLS (ordinary least square). We have the estimate

$$\hat{\theta} = (\mathbf{S}^T \mathbf{S})^{-1} \mathbf{S}^T \mathbf{a}^+.$$

We have

$$\hat{\theta} - \theta^* = (\mathbf{S}^T \mathbf{S})^{-1} \mathbf{S}^T (\mathbf{a}^* - \mathbf{S} \theta^*) + (\mathbf{S}^T \mathbf{S})^{-1} \mathbf{S}^T \epsilon.$$

Since $\|\epsilon_t\|^2 \leq \sigma^2$, we have $Var(\epsilon_t) \leq \sigma^2$. We observe that

$$\operatorname{Var}((\boldsymbol{S}^T\boldsymbol{S})^{-1}\boldsymbol{S}^T\boldsymbol{\epsilon}) \leq \sigma^2((\boldsymbol{S}^T\boldsymbol{S})^{-1}) = \mathcal{O}(\sigma^2p/T).$$

The generalization error is given by

$$\mathbb{E}_{s} \| s^{T} \hat{\theta} - a^{*}(s) \|_{2}^{2}
\leq \mathbb{E}_{s} \| s^{T} \hat{\theta} - s^{T} \theta^{*} \|_{2}^{2} + \mathbb{E}_{s} \| s^{T} \theta^{*} - a^{*}(s) \|_{2}^{2}
= \mathcal{O} \left(\frac{\sigma^{2} p}{T} + \mathbb{E}_{s} \| s^{T} (\mathbf{S}^{T} \mathbf{S})^{-1} \mathbf{S}^{T} (\mathbf{a}^{*} - \mathbf{S} \theta^{*}) \|_{2}^{2} + \mathbb{E}_{s} \| s^{T} \theta^{*} - a^{*}(s) \|_{2}^{2} \right)
= \tilde{\mathcal{O}} \left(\frac{\sigma^{2} p}{T} + \mathbb{E}_{s} \| s^{T} \theta^{*} - a^{*}(s) \|_{2}^{2} \right).$$

D Implementation Details

D.1 Network Structure And Hyper-Params

In our experiments, we follow [8] to use a 3-layer MLP with 256 hidden units for both critic and actor networks. We also follow [8] to use 25000 timesteps for worm-up and use a batch-size of 256: 1 training-interaction proportion during training.

D.2 Mixture Density Networks

Our implementation of ZOSPI with MDN is based on neural network with multiple outputs. For MDN with K Gaussian mixture outputs, the neural network has $3 \times K$ -dim output. The first K-dim units are normalized with softmax activation as the probability of selecting the Gaussians, the following K-dim units are corresponding K mean values of the Gaussians, and the last K-dim units are standard deviation of the K Gaussians. In our experiments, we use Diracs instead of Gaussians for parameterization. Therefore, our networks output $2 \times K$ -dim units for each action dimension, where the first K-dimensions denote the probabilities and the latter K-dimensions denote the mean values. In our experiments, we use K=1 for Hopper, HalfCheetah and Ant, K=5 for Walker2d, and K=5 for Humanoid. (K=5 and K=10 achieve on-par performance for the Humanoid environment, though the K=10 setting spend roughly one more time computational expense).

More implementation details are provided with the code in the supplementary material.

D.3 Running Time of ZOSPI

We conduct our experiments with 8 GTX TITAN X GPUs and 32 Intel(R) Xeon(R) E5-2640 v3 @ 2.60 GHz CPUs. The wall clock time of our proposed method is roughly 3-times slower than running TD3, without application of MDNs (i.e., NoD = 1). It takes roughly 20 hours to train Hopper with 10 seeds, and takes about 120 hours to train Humanoid when NoD = 10 with 10 seeds.

E Better Exploration with Bootstrapped Networks

Sample efficient RL requires algorithms to balance exploration and exploitation. One of the most popular way to achieve this is called optimism in face of uncertainty (OFU) [15, 44–46], which gives an upper bound on Q estimates and applies the optimal action corresponding to the upper bound. The optimal action a_t is given by the following optimization problem:

$$\underset{a}{\operatorname{arg\,max}} Q^{+}(s_{t}, a),\tag{6}$$

where Q^+ is the upper confidence bound on the optimal Q function. A guaranteed exploration performance requires both a good solution for (6) and a valid upper confidence bound.

While it is trivial to solve (6) in the tabular setting, the problem can be intractable in a continuous action space. Therefore, as shown in the previous section, ZOSPI adopts a local set to approximate policy gradient descent methods in the local region and further applies a global sampling scheme to increase the potential chance of finding a better maxima.

As for the requirement of a valid upper confidence bound, we use bootstrapped Q networks to address the uncertainty of Q estimates as in [47–50, 14]. Specifically, we keep K estimates of Q, namely

 $Q_1, \dots Q_K$ with bootstrapped samples from the replay buffer. Let $\overline{Q} = \frac{1}{K} \sum_k Q_k(s, a)$. An upper bound Q^+ is

$$Q^{+}(s,a) = \overline{Q} + \phi \sqrt{\frac{1}{K} \sum_{k} [Q_{k}(s,a) - \overline{Q}]^{2}}, \tag{7}$$

where ϕ is the hyper-parameter controlling the failure rate of the upper bound. Another issue is on the update of bootstrapped Q networks. Previous methods [49] usually update each Q network with the following target $r_t + \gamma Q_k \left(s_{t+1}, \pi_{\theta_t}(s_{t+1})\right)$, which violates the Bellman equation as π_{θ_t} is designed to be the optimal policy for Q^+ rather than Q_k . Using π_{θ_t} also introduces extra dependencies among the K estimates. We instead employ a global random sampling method to correct the violation as

$$r_t + \gamma \max_{i=1,\dots n} Q_k\left(s_{t+1}, a_i\right), \quad a_1, \dots a_n \sim \mathcal{U}_{\mathcal{A}}.$$

The correction also reinforces the argument that a global random sampling method yields a good approximation to the solution of the optimization problem (6). The detailed algorithm is provided in Algorithm 4 in Appendix E.1.

E.1 Algorithm 4: ZOSPI with Bootstrapped Q networks

Algorithm 4 ZOSPI with UCB Exploration

Require

- The number of epochs M, the size of mini-batch N, momentum $\tau > 0$ and the number of Bootstrapped Q-networks K.
- Random initialized policy network π_{θ_1} , target policy network $\pi_{\theta_1'}$, $\theta_1' \leftarrow \theta_1$.
- K random initialized Q networks, and corresponding target networks, parameterized by $w_{k,1}, w'_{k,1}, w'_{k,1} \leftarrow w_{k,1}$ for $k = 1, \ldots, K$.

```
for iteration = 1, 2, \dots do
   for t = 1, 2, ..., T do
       # Interaction
       Run policy \pi_{\theta'_t}, and collect transition tuples (s_t, a_t, s'_t, r_t, m_t).
       for epoch j = 1, 2, ..., M do
          Sample a mini-batch of transition tuples \mathcal{D}_j = \{(s, a, s', r, m)_i\}_{i=1}^N.
          # Update Q
          for \bar{k}=1,2,...,K do
             Calculate the k-th target Q value y_{ki} = r_i + \max_l Q_{w'_{k,t}}(s'_i, a'_l), where a'_l \sim \mathcal{U}_{\mathcal{A}}.
             Update w_{k,t} with loss \sum_{i=1}^{N} m_{ik} (y_{ki} - Q_{w'_{k,t}}(s_i, a_i))^2.
          end for
          # Update \pi
          Calculate the predicted action a_0 = \pi_{\theta'_{+}}(s_i)
          Sample actions a_l \sim \mathcal{U}_{\mathcal{A}}
          Select a^+ \in \{a_l\} \cup \{a_0\} as the action with maximal Q^+(s_t, a) defined in (7).
          Update policy network with Eq.(2).
       end for
       \theta'_{t+1} \leftarrow \tau \theta_t + (1-\tau)\theta'_t.
      w'_{k,t+1} \leftarrow \tau w_{k,t} + (1-\tau)w'_{k,t}.
w_{k,t+1} \leftarrow w_{k,t}; \theta_{t+1} \leftarrow \theta_{t}.
   end for
end for
```

F Gaussian Processes for Continuous Control

Different from previous policy gradient methods, the self-supervised learning paradigm of ZOSPI permits it to learn both its actor and critic with a regression formulation. Such a property enables the learning of actor in ZOSPI to be implemented with either parametric models like neural networks or non-parametric models like Gaussian Processes (GP). Although plenty of previous works have discussed the application of GP in RL by virtue of its natural uncertainty capture ability, most of these works are limited to model-based methods or discrete action spaces for value estimation [51–56]. On

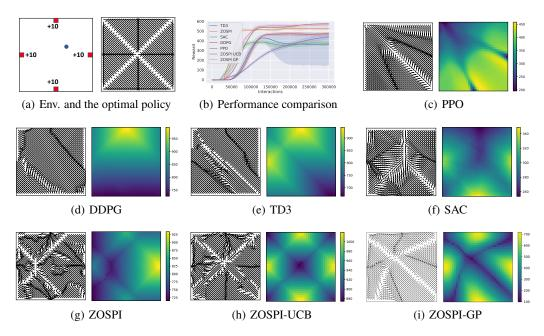


Figure 6: Visualization of learned policies on the FSM environment. (a) the FSM environment and its optimal solution, where the policy should find the nearest reward region and move toward it; (b) learning curves of different approaches; (c)-(i) visualize the learned policies and corresponding value functions. We run multiple repeat experiments and show the most representative and well-performing learned value function and policy of each method.

the other hand, ZOSPI formulates the policy optimization in continuous control tasks as a regression objective, therefore empowers the usage of GP policy in continuous control tasks.

As a first attempt of applying GP policies in continuous control tasks, we simply alter the actor network with a GP to interact with the environment and collect data, while the value approximator is still parameterized by a neural network. We leave the investigation of better consolidation design in future work.

G Experiments on the Four-Solution-Maze.

The Four-Solution-Maze (FSM) environment is a diagnostic environment where four positive reward regions with a unit side length are placed in the middle points of 4 edges of a $N \times N$ map. An agent starts from a uniformly initialized position in the map and can then move in the map by taking actions according to the location observations (current coordinates x and y). Valid actions are limited to [-1,1] for both x and y axes. Each game consists of 2N timesteps for the agent to navigate in the map and collect rewards. In each timestep, the agent will receive a +10 reward if it is inside one of the 4 reward regions or a tiny penalty otherwise. For simplicity, there are no obstacles in the map, the optimal policy thus will find the nearest reward region, directly move towards it, and stay in the region till the end. Figure 6(a) visualizes the environment and the ground-truth optimal solution.

Although the environment is simple, we found it extremely challenging due to existence of multiple sub-optimal policies that only find some but not all four reward regions. We do not conduct grid search on hyper-parameters of the algorithms compared in our experiments but set them to default setting across all experiments. Though elaborated hyper-parameter tuning may benefit for certain environment.

On this environment we compare ZOSPI to on-policy and off-policy SOTA policy gradient methods in terms of the learning curves, each of which is averaged by 5 runs. The results are presented in Figure 6(b). And learned policies from different methods are visualized in Figure 6(c)-6(i). For each method we plot the predicted behaviors of its learned policy at grid points using arrows (although

the environment is continuous in the state space), and show the corresponding value function of its learned policy with a colored map. All policies and value functions are learned with $0.3\mathrm{M}$ interactions except for SAC whose figures are learned with $1.2\mathrm{M}$ interactions as it can find 3 out of 4 target regions when more interactions are provided.

We use 4 bootstrapped Q networks for the upper bound estimation in consideration of both better value estimation and computational cost for ZOSPI with UCB. And in ZOSPI with GP, a GP model is used to replace the actor network in data-collection, i.e., exploration. The sample efficiency of ZOSPI is much higher than that of other methods. Noticeably ZOSPI with UCB exploration is the only method that can find the optimal solution, i.e., a policy directs to the nearest region with a positive reward. All other methods get trapped in sub-optimal solutions by moving to only part of reward regions they find instead of moving toward the nearest one.