MeshWalker: Deep Mesh Understanding by Random Walks

ALON LAHAV, Technion – Israel Institute of Technology AYELLET TAL, Technion – Israel Institute of Technology

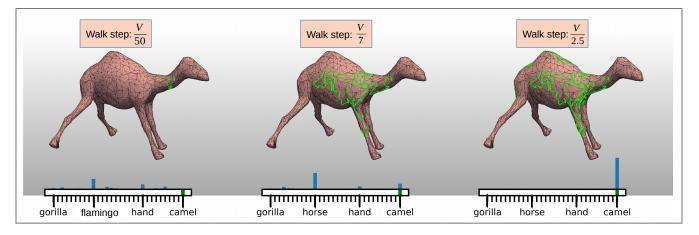


Fig. 1. **Classification by MeshWalker.** This figure shows classification results as the walk (in green) proceeds along the surface of a camel (4K faces) from SHREC11 [Lian et al. 2011]. The initial point was randomly chosen on the neck. After V/50 steps (left), V being the number of vertices, the system is uncertain regarding the class, and the highest probability predictions are for the flamingo class and for the hand class (out of 30 classes). After continuing the random walk along the body and the front leg for V/7 steps, the probability of being a horse is higher than before, but the camel already has quite a high probability. Finally, after V/2.5 steps (right) and walking also along the hump, the system correctly classifies the model as a camel.

Most attempts to represent 3D shapes for deep learning have focused on volumetric grids, multi-view images and point clouds. In this paper we look at the most popular representation of 3D shapes in computer graphicsa triangular mesh-and ask how it can be utilized within deep learning. The few attempts to answer this question propose to adapt convolutions & pooling to suit Convolutional Neural Networks (CNNs). This paper proposes a very different approach, termed MeshWalker to learn the shape directly from a given mesh. The key idea is to represent the mesh by random walks along the surface, which "explore" the mesh's geometry and topology. Each walk is organized as a list of vertices, which in some manner imposes regularity on the mesh. The walk is fed into a Recurrent Neural Network (RNN) that "remembers" the history of the walk. We show that our approach achieves state-of-the-art results for two fundamental shape analysis tasks: shape classification and semantic segmentation. Furthermore, even a very small number of examples suffices for learning. This is highly important, since large datasets of meshes are difficult to acquire.

CCS Concepts: • Computing methodologies \rightarrow Shape analysis; Supervised learning.

Authors' addresses: Alon Lahav, Technion – Israel Institute of Technology, alon.lahav2@ gmail.com; Ayellet Tal, Technion – Israel Institute of Technology, ayellet@ee.technion. ac.il.

0730-0301/2020/12-ART263 \$15.00

https://doi.org/10.1145/3414685.3417806

Additional Key Words and Phrases: Deep Learning, Random Walks

ACM Reference Format:

Alon Lahav and Ayellet Tal. 2020. MeshWalker: Deep Mesh Understanding by Random Walks. *ACM Trans. Graph.* 39, 6, Article 263 (December 2020), 13 pages. https://doi.org/10.1145/3414685.3417806

1 INTRODUCTION

The most-commonly used representation of surfaces in computer graphics is a polygonal mesh, due to its numerous benefits, including efficiency and high-quality. Nevertheless, in the era of deep learning, this representation is often bypassed because of its irregularity, which does not suit *Convolutional Neural Networks (CNNs)*. Instead, 3D data is often represented as volumetric grids [Ben-Shabat et al. 2018; Maturana and Scherer 2015; Roynard et al. 2018; Sedaghat et al. 2016b] or multiple 2D projections [Boulch et al. 2017; Feng et al. 2018a; Kanezaki et al. 2018; Su et al. 2015; Yavartanoo et al. 2018]. In some recent works point clouds are utilized and new ways to convolve or pool are proposed [Atzmon et al. 2018; Hua et al. 2018; Li et al. 2018; Thomas et al. 2019; Xu et al. 2018].

Despite the benefits of these representations, they miss the notions of neighborhoods and connectivity and might not be as good for capturing local surface properties. Recently, several works have proposed to maintain the potential of the mesh representation, while still utilizing neural networks. FeaStNet [Verma et al. 2018] proposes a graph neural network in which the neighborhood of each vertex for the convolution operation is calculated dynamically based on its features. MeshCNN [Hanocka et al. 2019] defines pooling and convolution layers over the mesh edges. MeshNet [Feng et al. 2019]

Permission to make digital or hard copies of all or part of this work for personal or classroom use is granted without fee provided that copies are not made or distributed for profit or commercial advantage and that copies bear this notice and the full citation on the first page. Copyrights for components of this work owned by others than ACM must be honored. Abstracting with credit is permitted. To copy otherwise, or republish, to post on servers or to redistribute to lists, requires prior specific permission and/or a fee. Request permissions from permissions@acm.org. © 2020 Association for Computing Machinery.

treats the faces of a mesh as the basic unit and extracts their spatial and structural features individually to offer the final semantic representation. LRF-Conv [Yang et al. 2020] learns descriptors directly from the raw mesh by defining new continuous convolution kernels that provide robustness to sampling. All these methods redefine the convolution operation, and by doing so, are able to fit the unordered structure of a mesh to a CNN framework.

We propose a novel and fundamentally different approach, named *MeshWalker*. As in previous approaches that learn directly from the mesh data, the basic question is how to impose regularity on the unordered data. Our key idea is to represent the mesh by random walks on its surface. These walks explore the local geometry of the surface, as well as its global one. Every walk is fed into a *Recurrent Neural Network (RNN)*, that "remembers" the walk's history.

In addition to simplicity, our approach has three important benefits. First, we will show that even a small dataset suffices for training. Intuitively, we can generate multiple random walks for a single model; these walks provide multiple explorations of the model. This may be considered as equivalent to using different projections of 3D objects in the case of image datasets. Second, as opposed to CNNs, RNNs are inherently robust to sequence length. This is vital in the case of meshes, as datasets include objects of various granularities. Third, the meshes need not be watertight or have a single connected component; our approach can handle any triangular mesh.

Our approach is general and can be utilized to address a variety of shape analysis tasks. We demonstrate its benefit in two basic applications: mesh classification and mesh semantic segmentation. Our results are superior to those of state-of-the-art approaches on common datasets and on highly non-uniform meshes. Furthermore, when the training set is limited in size, the accuracy improvement over the state-of-the-art methods is highly evident.

Hence, this paper makes three contributions:

- (1) We propose a novel representation of meshes for neural networks: random walks on surfaces.
- (2) We present an end-to-end learning framework that realizes this representation within RNNs. We show that this framework works well even when the dataset is very small. This is important in the case of 3D, where large datasets are seldom available and are difficult to generate.
- (3) We demonstrate the benefits of our method in two key applications: 3D shape classification and semantic segmentation.

2 RELATED WORK

Our work is at the crossroads of three fields, as discussed below.

2.1 Representing 3D objects for Deep Neural Networks

A variety of representations of 3D shapes have been proposed in the context of deep learning. The main challenge is how to re-organize the shape description such that it could be processed within deep learning frameworks. Hereafter we briefly review the main representations; see [Gezawa et al. 2020] for a recent excellent survey.

Multi-view 2D projections. This representation is essentially a set of 2D images, each of which is a rendering of the object from a different viewpoint [Bai et al. 2016; Feng et al. 2018; Gomez-Donoso et al. 2017; Han et al. 2019; He et al. 2018; Johns et al. 2016;

Kalogerakis et al. 2017; Kanezaki et al. 2018; Qi et al. 2016; Sarkar et al. 2018; Su et al. 2015; Wang et al. 2019c; Zanuttigh and Minto 2017]. The major benefit of this representation is that it can naturally utilize any image-based CNN. In addition, high-resolution inputs can be easily handled. However, it is not easy to determine the optimal number of views; if that number is large, the computation might be costly. Furthermore, self-occlusions might be a drawback.


Volumetric grids. These grids are analogous to the 2D grids of images. Therefore, the main benefit of this representation is that operations that are applied on 2D grids can be extended to 3D in a straightforward manner [Brock et al. 2016; Fanelli et al. 2011; Maturana and Scherer 2015; Sedaghat et al. 2016a; Tchapmi et al. 2017; Wang et al. 2019a; Wu et al. 2015; Zhi et al. 2018]. The primary drawbacks of volumetric grids are their limited resolution and the heavy computation cost needed.

Point clouds. This representation consists of a set of 3D points, sampled from the object's surface. The simplicity, close relationship to data acquisition, and the ease of conversion from other representations, make point clouds an attractive representation. Therefore, a variety of recent works proposed successful techniques for point cloud shape analysis using neural networks [Atzmon et al. 2018; Guerrero et al. 2018; Li et al. 2018; Liu et al. 2019; Qi et al. 2017a,b; Wang et al. 2019d; Williams et al. 2019; Xu et al. 2019; Zhu et al. 2019]. These methods attempt to learn a representation for each point, using its neighbors (Euclidean-wise) either by multi layer perceptions or by convolutional layers. Some also define novel pooling layers. Point cloud representations might fall short in applications when the connectivity is highly meaningful (e.g. segmentation) or when the salient information is concentrated in small specific areas.

Triangular meshes. This representation is the most widespread representation in computer graphics and the focus of our paper. The major challenge of using meshes within deep learning frameworks is the irregularity of the representation—each vertex has a different number of neighbors, at different distances.

The pioneering work of [Masci et al. 2015] introduces deep learning of local features and shows how to make the convolution operations intrinsic to the mesh. In [Poulenard and Ovsjanikov 2018] a new convolutional layer is defined, which allows the propagation of geodesic information throughout the network layers. FeaSt-Net [Verma et al. 2018] proposes a graph neural network in which the neighborhood of each vertex for the convolution operation is calculated dynamically based on its features. Another line of works exploits the fact that local patches are approximately Euclidean. The 3D manifolds are then parameterized in 2D, where standard CNNs are utilized [Boscaini et al. 2016; Ezuz et al. 2017; Haim et al. 2019; Henaff et al. 2015; Maron et al. 2017; Sinha et al. 2016]. A different approach is to apply a linear map to a spiral of neighbors [Gong et al. 2019; Lim et al. 2018], which works well for meshes with a similar graph structure.

Two approaches were recently introduced: MeshNet [Feng et al. 2019] treats faces of a mesh as the basic unit and extracts their spatial and structural features individually, to offer the final semantic representation. MeshCNN [Hanocka et al. 2019] is based on a very unique idea of using the edges of the mesh to perform pooling and



(a) 5 walks on the surface

(b) Classification: Samples from the class the input belongs to

(c) Semantic segmentation

Fig. 2. **Outline.** To explore a mesh, walks on its surface are generated and study the surface both locally and globally (a). These walks provide sufficient information to perform shape analysis tasks, such as classification and segmentation. Specifically, (b) shows samples from the class to which MeshWalker correctly classified the model from (a) and (c) shows the resulting segmentation. The models are from SHREC11 [Lian et al. 2011].

convolution. The convolution operations exploit the regularity of edges—having 4 edges of their incidental triangles. An edge collapse operation is used for pooling, which maintains surface topology and generates new mesh connectivity for further convolutions.

2.2 Classification

Object classification refers to the task of classifying a given shape into one of pre-defined categories. Before deep learning methods became widespread, the main challenges were finding good descriptors and good distance functions between these descriptors. According to the thorough review of [Lian et al. 2013], the methods could be roughly classified into algorithms employing local features [Johnson and Hebert 1999; Liu et al. 2006; Lowe 2004; Ovsjanikov et al. 2009; Sun et al. 2009], topological structures [Hilaga et al. 2001; Sundar et al. 2003; Tam and Lau 2007], isometry-invariant global geometric properties [Jain and Zhang 2007; Mahmoudi and Sapiro 2009; Reuter et al. 2006; Elad and Kimmel 2003; Mémoli 2007; Mémoli and Sapiro 2005].

Many of the recent techniques already use deep learning for classification. They are described in Section 2.1, for instance [Bronstein et al. 2011; Ezuz et al. 2017; Feng et al. 2019; Hanocka et al. 2018; Kipf and Welling 2016; Li et al. 2018; Liu et al. 2019; Perozzi et al. 2014; Qi et al. 2017a,b; Thomas et al. 2019; Veličković et al. 2017; Wang et al. 2019b].

2.3 Semantic segmentation

Mesh segmentation is a key ingredient in many computer graphics tasks, including modeling, animation and a variety of shape analysis tasks. The goal is to determine, for the basic elements of the mesh (vertex, edge or face), to which segment they belong. Many approaches were proposed, including region growing [Chazelle et al. 1997; Katz et al. 2005; Koschan 2003; Lavoué et al. 2005; Sun et al. 2002; Zhou and Huang 2004], clustering [Attene et al. 2006; Gelfand and Guibas 2004; Katz and Tal 2003; Shlafman et al. 2002], spectral analysis [Alpert and Yao 1995; Gotsman 2003; Liu and Zhang 2004; Zhang et al. 2005] and more. See [Attene et al. 2006; Rodrigues et al. 2018; Shamir 2008] for excellent surveys of segmentation methods.

Lately, deep learning has been utilized for this task as well. Each proposed approach handles a specific shape representation, as described in Section 2.1. These approaches include among others [Guo et al. 2015; Haim et al. 2019; Hanocka et al. 2018; Li et al. 2018; Maron et al. 2017; Qi et al. 2017a,b,b; Yang et al. 2020].

3 MESHWALKER OUTLINE

Imagine an ant walking on a surface; it will "climb" on ridges and go through valleys. Thus, it will explore the local geometry of the surface, as well as the global terrain. Random walks have been shown to incorporate both global and local information about a given object [Grady 2006; Lai et al. 2008; Lovász et al. 1993; Noh and Rieger 2004]. This information may be invaluable for shape analysis tasks, nevertheless, random walks have not been used to represent meshes within a deep learning framework before.

Given a polygonal mesh, we propose to randomly walk through the vertices of the mesh, along its edges, as shown in Fig. 2(a). In our ant analogy, the longer the walk, the more information is acquired by the ant. But how shall this information be accumulated? We propose to feed this representation into a Recurrent Neural Network (RNN) framework, which aggregates properties of the walk. This aggregated information will enable the ant to perceive the shape of the mesh. This is particularly beneficial for shape analysis tasks that require both the 3D global structure and some local information of the mesh, as demonstrated in Fig. 2(b-c).

Algorithm 1 describes the training procedure of our proposed *MeshWalker* approach. A defining property of it is that the **same** piece of algorithm is used for every vertex along the walk (i.e., each vertex the ant passes through). The algorithm iterates on the following: A mesh is first extracted from the dataset (it could be a

263:4 • Alon Lahav and Ayellet Tal

ALGORITHM 1: MeshWalker Training
Input: Labeled mesh dataset, $\mathcal M$
Output: θ -RNN model parameters
$\theta_0 \leftarrow RNN$ random parameters;
$\mathcal{M} \leftarrow \text{MeshPreprocessing}(\mathcal{M});$
repeat
$(M_i, y_i) \leftarrow \text{random mesh } M_i \in \mathcal{M} \text{ and label(s) } y_i;$
$v_{ij} \leftarrow$ random starting vertex;
$w_{ij} \leftarrow GenerateWalk(M_i, v_{ij});$
$x_{ij} \leftarrow RepresentWalk(M_i, w_{ij});$
$\theta_i \leftarrow learningFromWalks(\theta_{i-1}, x_{ij}, y_i);$
until Convergence;

mesh that was previously extracted). A vertex is chosen randomly as the head of the walk and then a random walk is generated. This walk is the input to an RNN model. Finally, the RNN model's parameters θ are updated by minimizing the *Softmax* cross entropy loss *L*, using Adam optimizer [Kingma and Ba 2014].

Section 4 elaborates on the architecture of our MeshWalker learning model, as well as on each of the ingredients of the iterative step. Section 6.2 explains the mesh pre-processing step, which essentially performs mesh simplification, and provides implementation details.

4 LEARNING TO WALK OVER A SURFACE

This section explains how to realize Algorithm 1. It begins by elaborating on the construction of a random walk on a mesh. It then proceeds to describe the network that learns from walks in order to understand meshes.

4.1 What is a walk?

Walks provide a novel way to organize the mesh data. A *walk* is a sequence of vertices (not necessarily adjacent), each of which is associated with basic information.

Walk generation. We adopt a very simple strategy to generate walks, out of many possible ones. Recall that we are given the first vertex v_{ij} of a walk. Then, to generate the walk w_{ij} , the other vertices are iteratively added, as follows. Given the current vertex of the walk, the next vertex is chosen randomly from its adjacent vertices (those that belong to its one-ring neighbors).

If such a vertex does not exist (as all the neighbors already belong to the walk), the walk is tracked backwards until an un-visited neighbor is found; this neighbor is added to the walk. In this case, the walk is not a linear sequence of vertices connected via edges, but rather a tree. If the mesh consists of multiple connected component, it is possible that the walk reaches a dead-end. In this case, a new random un-visited vertex is chosen and the walk generation proceeds as before. We note that in all cases, the input to the RNN is a sequence of vertices, arranged by their discovery order. In practice, the length of the walk is set by default to $\lceil V/2.5 \rceil$, where V is number of vertices.

Walk representation. Once the walk w_{ij} is determined, the representation x_{ij} of this walk should be defined; this would be the input to the RNN. Each vertex is represented as the 3D translation from the previous vertex in the walk (ΔX , ΔY , ΔZ). This is inline with

the deep learning philosophy, which prefers end-to-end learning instead of hand-crafted features that are separated from a classifier, We note that we also tried other representations, including vertex coordinates, normals, and curvatures, but the results did not improve.

Walks at inference time. At inference, several walks are being used for each mesh. Each walk produces a vector of probabilities to belong to the different classes (in the case of classification). These vectors are averaged to produce the final result. To understand the importance of averaging, let us consider the walks on the camel in Fig. 1. Since walks are generated randomly, we expect some of them to explore atypical parts of the model, such as the legs, which are similar to horse legs. Other walks, however, are likely to explore unique parts, such as the hump or the head. The average result will most likely be the camel, as will be shown in Section 5.

4.2 Learning from walks

Once walks are defined, the next challenge is to distillate the information accumulated along a walk into a single descriptor vector. Hereafter we discuss the network architecture and the training.

Network architecture. The model consists of three sub-networks, as illustrated in Fig. 3. The first sub-network is given the current vertex of the walk and learns a new feature space, i.e. it transforms the 3D input feature space into a 256D feature space. This is done by two fully connected (FC) layers, followed by an *instance normalization* [Ulyanov et al. 2016] layer and *ReLu* as nonlinear activation; both empirically outperform other alternatives.

The second sub-network is the core of our approach. It utilizes a recurrent neural network (RNN) whose defining property is being able to "remember" and accumulate knowledge. Briefly, a recurrent neural network [Cho et al. 2014; Graves et al. 2008; Hochreiter and Schmidhuber 1997] is a connectionist model that contains a self-connected hidden layer. The benefit of self-connection is that the 'memory' of previous inputs remains in the network's internal state, allowing it to make use of past context. In our setting, the RNN gets as input a feature vector (the result of the previous sub-network), learns the hidden states that describe the walk up to the current vertex, and outputs a state vector that contains the information gathered along the walk.

Another benefit of RNNs, which is crucial in our case, is not being confined to fixed-length inputs or outputs. Thus, we can use the model to inference on a walk of a certain length, which may differ from walk lengths the model was trained on.

To implement the RNN part of our model, we use three *Gated Recurrent Unit (GRU)* layers of [Cho et al. 2014]. Briefly, the goal of an GRU layer is to accumulate only the important information from the input sequence and to forget the non-important information.

Formally, let x_t be the input at time t and h_t be the hidden state at time t; let the *reset gate* r_t and the *update gate* z_t be two vectors, which jointly decide which information should be passed from time t-1 to time t. To realize GRU's goal, the network performs the following calculation, which sets the hidden state at time t. Its final content is based on updating the hidden state in the previous time (the *update gate* z_t determines which information should be passed)

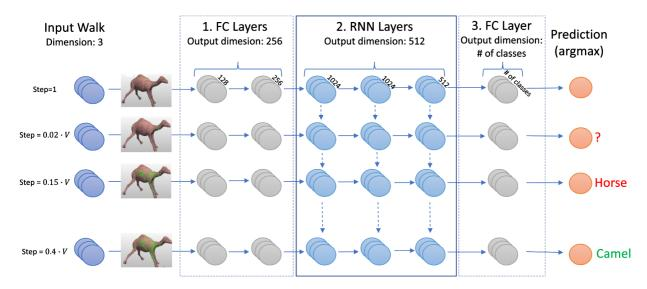


Fig. 3. Network architecture. The network consists of three components: The first component (FC layers) changes the feature space; the second component (RNN layers) aggregates the information along the walk; and the third component (an FC layer) predicts the outcome of the network. For classification, the prediction of the last vertex of the walk is considered and *Softmax* is applied to its resulting vector (the bottom-right orange circle, classified as a camel). For segmentation (not shown in this figure), the network is similar. However, *Softmax* is applied to each of the resulting vectors of the vertices (the orange circles in the right column); each vertex is classified into a segment.

and on its candidate memory content h_t :

$$h_t = z_t \odot h_{t-1} + (1 - z_t) \odot \tilde{h}_t, \tag{1}$$

where \odot is an element-wise multiplication. Here, h_t is defined as:

$$\tilde{h}_t = \tanh\left(W^{(h)}x_t + U^{(h)}h_{t-1}\odot r_t + b^{(h)}\right).$$
(2)

That is, when the reset gate is close to 0, the hidden state ignores the previous hidden state and resets with the current input only. This effectively allows the hidden state to drop any information that will later be found to be irrelevant.

Finally, the *reset gate* r_t and the *update gate* z_t are defined as:

$$z_t = \sigma \left(W^{(z)} x_t + U^{(z)} h_{t-1} + b^{(z)} \right), \tag{3}$$

$$r_t = \sigma \left(W^{(r)} x_t + U^{(r)} h_{t-1} + b^{(r)} \right), \tag{4}$$

where σ is a logistic Sigmoid function. $W^{(h)}, W^{(z)}, W^{(r)}, U^{(h)}, U^{(z)}$ and $U^{(r)}$ are trainable weight matrices and $b^{(h)}, b^{(r)}, b^{(r)}$ are trainable bias vectors. The initial hidden state h_i is set to 0.

GRU outperforms a vanilla RNN, due to its ability to both remember the important information along the sequence and to forget unimportant content. Furthermore, it is capable of processing long sequences, similarly to the *Long Short-Term Memory (LSTM)* [Hochreiter and Schmidhuber 1997]. Being able to accumulate information from long sequences is vital for grasping the shape of a 3D model, which usually consists of thousands of vertices. We chose GRU over LSTM due to its simplicity and its smaller computational requirements. For comparison, LSTM would require 16.8*M* trainable parameters in our case, whereas *GRU* uses 12.7*M*. Furthermore, the inference time is smaller—for instance, a single 100-steps walk takes 5*mSec* using LSTM and 3*mSec* using GRU. The third sub-network in Fig. 3 predicts the object class in case of classification, or the vertex segment in case of semantic segmentation. It consists of a single fully connected (FC) layer on top of the state vector calculated in the previous sub-network. More details on the architectures & the implementation are given in Section 6.

Loss calculation. The *Softmax* cross entropy loss is used on the output of the third part of the network. In the case of the classification task, only the last step of the walk is used as input to the loss function, since it accumulates all prior information from the walk. In Fig. 3, this is the bottom-right orange component.

In the case of the segmentation task, each vertex has its own predicted segment class. Each of the orange components in Fig. 3 classifies the segment that the respected vertex belongs to. Since at the beginning of the walk the results are not trustworthy (as the mesh is not yet well understood), for the loss calculation in the training process we consider the segment class predictions only for the vertices that belong to the second half of the walk.

5 APPLICATIONS: CLASSIFICATION & SEGMENTATION

MeshWalker is a general approach, which may be applied to a variety of applications. We demonstrate its performance for two fundamental tasks in shape analysis: mesh classification and mesh semantic segmentation. Our results are compared against the *reported* SOTA results for recently-used datasets, hence the methods we compare against vary according to the specific dataset.

5.1 Mesh classification

Given a mesh, the goal is to classify it into one of pre-defined classes. For the given mesh we generate multiple random walks. These walks are run through the trained network. For each walk, the network predicts the probability of this mesh to belong to each class. These prediction vectors are averaged into a single prediction vector. In practice we use 32 walks; Section 6 will discuss the robustness of MeshWalker to the number of walks.

To test our algorithm, we applied our method to three recentlyused datasets: SHREC11 [Lian et al. 2011], engraved cubes [Hanocka et al. 2019] and ModelNet40 [Wu et al. 2015], which differ from each other in the number of classes, the number of objects per class, as well as the type of shapes they contain. As common, the accuracy is defined as the ratio of correctly predicted meshes.

SHREC11. This dataset consists of 30 classes, with 20 examples per class. Typical classes are camels, cats, glasses, centaurs, hands etc. Following the setup of [Ezuz et al. 2017], we split the objects in each class into 16 (/10) training examples and 4 (/10) testing examples.

Table 1 compares the performance, where each result is the average of the results of 3 randoms splits (of 16/4 or of 10/10). When the split is 10 objects for training and 10 for testing, the advantage of our method is apparent. When 16 objects are used for training and only 4 for testing, we get the same accuracy as that of the current state-of-the-art. In Section 6.1 we show that indeed the smaller the training dataset, the more advantageous our approach is.

Table 1. **Classification on SHREC11** [Lian et al. 2011]. Split-16 and Split-10 are the number of training models per class (out of 20 models in the class). In both cases our method achieves state-of-the-art results, yet it is most advantageous for a small training dataset (Split-10). (We have not found point cloud-based networks that were tested on SHREC11).

Method	Input	Split-16	Split-10
MeshWalker (ours)	Mesh	98.6%	97.1%
MeshCNN [Hanocka et al. 2019]	Mesh	98.6%	91.0%
GWCNN [Ezuz et al. 2017]	Mesh	96.6%	90.3%
SG [Bronstein et al. 2011]	Mesh	70.8%	62.6%

Cube engraving. This dataset contains 4600 objects, with 3910/690 training/testing split. Each object is a cube "engraved" with a shape at a random face in a random location, as demonstrated in Fig. 4. The engraved shape belongs to a dataset of 23 classes (e.g., car, heart, apple, etc.), each contains roughly 20 shapes. This dataset was created in order to demonstrate that using meshes, rather than point clouds, may be critical for 3D shape analysis.

Table 2 provides the results. It demonstrates the benefit of our method over state-of-the-art methods.

Table 2. Classification on Cube Engraving [Hanocka et al. 2019]. Our results outperform those of state-of-the-art algorithms.

Method	Input	accuracy
MeshWalker (ours)	Mesh	98.6%
MeshCNN [Hanocka et al. 2019]	Mesh	92.16%
PointNet++ [Qi et al. 2017b]	Point cloud	64.26%



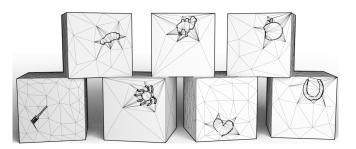


Fig. 4. Engraved cubes dataset. This image is courtesy of [Hanocka et al. 2019].

ModelNet40. This commonly-used dataset contains 12, 311 CAD models from 40 categories, out of which 9, 843 models are used for training and 2, 468 models are used for testing. Unlike previous datasets, many of the objects contain multiple components and are not necessarily watertight, making this dataset prohibitive for some mesh-based methods. However, such models can be handled by MeshWalker since as explained before, if the walk gets into a dead-end during backtracking, it jumps to a new random location.

Table 3 shows that our results outperform those of mesh-based state-of-the-art methods. We note that without 5 classes that are cross-labeled (desk/table & plant/flower-pot/vase) our method's accuracy is 94.4%. The table shows that multi-views approaches are excellent for this dataset. This is due to relying on networks that are pre-trained on a large number of images. However, they might fail for other datasets, such as the engraved cubes, and do not suit other shape analysis tasks, such as semantic segmentation.

Table 3. Classification on ModelNet40 [Wu et al. 2015]. MeshWalker is competitive with other mesh-based methods. Multi-view methods are advantageous for this dataset, possibly due to relying on pre-trained networks for image classification and to naturally handling multiple components and non-watertight models, which characterize many meshes in this dataset.

Method	Input	Accuracy
MeshWalker (ours)	mesh	92.3%
MeshNet [Feng et al. 2019]	mesh	91.9%
SNGC [Haim et al. 2019]	mesh	91.6%
KPConv [Thomas et al. 2019]	point cloud	92.9%
PointNet [Qi et al. 2017a]	point cloud	89.2%
RS-CNN [Liu et al. 2019]	point cloud	93.6%
RotationNet [Kanezaki et al. 2018]	multi-views	97.3%
GVCNN [Feng et al. 2018b]	multi-views	93.1%
3D2SeqViews [Han et al. 2019]	multi-views	93.4%

5.2 Mesh semantic segmentation

Shape segmentation is an important building block for many applications in shape analysis and synthesis. The goal is to determine, for every vertex, the segment it belongs to. We tested MeshWalker on two datasets: COSEG [Wang et al. 2012] and human-body Segmentation [Maron et al. 2017].

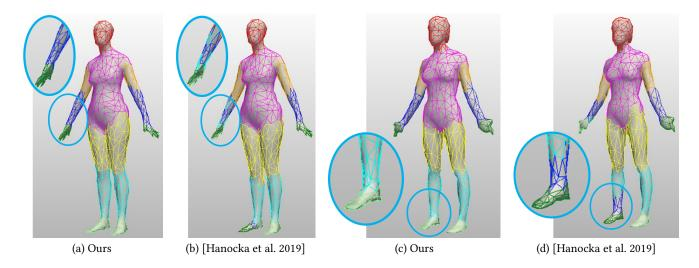


Fig. 5. Qualitative results for human shape segmentation from [Maron et al. 2017]. Our system avoids mis-classifications, not mixing lower legs with lower arms or hands with feet. We note that for most shapes in the dataset, both systems produce equally-good results.

Given mesh, multiple random walks are generated (in practice, $32 \times \#$ segment classes; see the discussion in Section 6). These walks are run through the trained network, which predicts the probabilities of belonging to the segments. Similarly to the training process, only vertices of the second half of each walk are considered trustworthy. For each vertex, the predictions of the walks it belongs to are averaged. Then, as post-processing, we consider the average prediction of the vertex neighbors and add this average with 0.5 weight. Finally, the prediction for each vertex is the argmax-ed.

Formally, let $\{W\}$ be the set of walks performed on a mesh. Let P_v^i be the vector that is the *Softmax* output for vertex v from walk i (if walk i does not visit v, P_v^i is set to a 0-vector). Let v^{ring} be the list of the vertices adjacent to v and N_v be the size of this list. The predicted label, l_v of vertex v is defined as (where *argmax* finds the maximum vector entry):

$$l_{v} = argmax(\sum_{i \in \{W\}} P_{v}^{i} + \frac{1}{2N_{v}} \sum_{\tilde{v} \in v^{ring}} \sum_{i \in \{W\}} P_{\tilde{v}}^{i}).$$
(5)

We follow the accuracy measure proposed in [Hanocka et al. 2019]: Given the prediction for each edge, the accuracy is defined as the percentage of the correctly-labeled edges, weighted by their length. Since MeshWalker predicts the segment of the vertices, if the predictions of the endpoints of the edge agree, the edge gets the endpoints' label; otherwise, the label with the higher prediction is chosen. The overall accuracy is the average over all meshes.

Human-body segmentation. The dataset consists of 370 training models from SCAPE [Anguelov et al. 2005], FAUST [Bogo et al. 2014], MIT [Vlasic et al. 2008] and Adobe Fuse [Adobe 2016]. The test set consists of 18 humans from SHREC'07 [Giorgi et al. 2007]. The meshes are manually segmented into eight labeled segments according to [Kalogerakis et al. 2010].

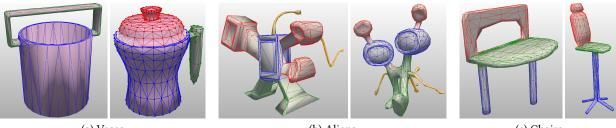
There are two common measures of segmentation results, according to the correct classification of faces [Haim et al. 2019] or of edges [Hanocka et al. 2019]. Tables 4 and 5 compare our results to those of Table 4. Human-body segmentation results on [Maron et al. 2017]. The accuracy is calculated on edges of the simplified meshes.

Method	Edge Accuracy
MeshWalker	94.8%
MeshCNN	92.3%

Table 5. **Human-body segmentation results on [Maron et al. 2017].** The reported results are on the original meshes; For MeshCNN, the results shown are ours. Our results outperform those of state-of-the-art algorithms.

Method	Input	Face
		Accuracy
MeshWalker (ours)	Mesh	92.7 %
MeshCNN [Hanocka et al. 2019]	Mesh	89.0%
LRF-Conv [Yang et al. 2020]	Mesh	89.9%
SNGC [Haim et al. 2019]	Mesh	91.3%
Toric Cover [Maron et al. 2017]	Mesh	88.0%
GCNN [Masci et al. 2015]	Mesh	86.4%
MDGCNN	Mesh	89.5%
[Poulenard and Ovsjanikov 2018]		
PointNet++ [Qi et al. 2017b]	Point cloud	90.8%
DynGraphCNN [Wang et al. 2019d]	Point cloud	89.7%

previous works, according to the reported measure and the type of objects (simplified or not). Since our method is trained on simplified meshes, to get results on the original meshes, we apply a simple projection to the original meshes jointly with boundary smoothing, as in [Katz and Tal 2003]. In both measures, MeshWalker outperforms other methods. Fig. 5 presents qualitative examples where the difference between the resulting segmentations is evident.



(a) Vases

(b) Aliens

(c) Chairs

Fig. 6. Qualitative results of segmentation for meshes from COSEG [Wang et al. 2012].

COSEG segmentation. This dataset contains three large classes: aliens, vases and chairs with 200, 300 and 400 shapes, respectively. Each category is split into 85%/15% train/test sets. Fig. 6 presents some qualitative results, where it can be seen that our method performs very well. Table 6 shows the accuracy of our results, where the results of the competitors are reported in [Hanocka et al. 2019]. Our method achieves state-of-the-art results for all categories.

Table 6. Segmentation results on COSEG [Wang et al. 2012]. Ou	ır
method achieves state-of-the-art results for all categories.	

Method	Vases	Chairs	Telealiens	Mean
MeshWalker (ours)	98.7 %	99.6 %	99.1 %	99.1 %
MeshCNN	97.3%	99.6 %	97.6%	98.2%
PointNet++	94.7%	98.9%	79.1%	90.9%
PointCNN [Li et al. 2018]	96.4%	99.3%	97.4%	97.7%

6 EXPERIMENTS

6.1 Ablation study

Size of the training dataset. How many training models are needed in order to achieve good performance? In the 3D case this question is especially important, since creating a dataset is costly. Table 7 shows the accuracy of our model for the *COSEG* dataset, when trained on different dataset sizes. As expected, the larger the dataset, the better the results. However, even when using only 4 shapes for training, the results are pretty good (80.5%). This outstanding result can be explained by the fact that we can produce many random walks for each mesh, hence the actual number of training examples is large. This result is consistent across all categories and datasets. Table 8 shows a similar result for the *human-body segmentation* dataset.

Walk length. Fig. 1 has shown that the accuracy of our method depends on the walk length. What would be an ideal length for our system to "understand" a shape? Fig. 7 analyzes the influence of the length on the task of classification for *SHREC11*. As expected, the accuracy increases with length. However, it can be seen that when we use at least 16 walks per mesh, a walk whose length is 0.15*V* suffices to get excellent results. Furthermore, there is a trade-off between the number of walks we use and the length of these walks. Though the exact length depends both on the task in hand and on the dataset, this correlation is consistent across datasets and tasks.

Table 7. Analysis of the training dataset size (COSEG segmentation). "Full" training is 170, 255 and 240 shapes for tele-aliens, vases and chairs, respectively. As expected, the larger the dataset, the better the results. However, even if the training dataset is very small, our results are good.

# training shapes	Vases	Chairs	Tele-aliens	Mean
Full	98.7%	99.6%	99.1%	99.1%
32	95.3%	98.5%	94.2%	96.0%
16	93.6%	93.4%	92.4%	93.1%
8	83.7%	87.7%	86.7%	86.0%
4	77.5%	83.7%	80.4%	80.5%
2	67.3%	78.4%	69.7%	71.8%
1	60.9%	59.9%	40.6%	53.8%

Table 8. Analysis of the training dataset size (human-body segmentation). As before, the performance of our method degrades gracefully with the size of the training set. We note that the results of MeshCNN are not reported in their paper, but rather the results of new runs of their system.

# training shapes	MeshWalker	MeshCNN
	(ours)	[Hanocka et al. 2019]
381 (full)	94.8%	92.3%
16	92.0%	55.7%
4	84.3%	48.3%
2	80.8%	42.4%

Number of walks. How many walks are needed at inference time? Table 9 shows that the more walks, the better the accuracy. However, even very few walks result in very good accuracy. In particular, on SHREC11, even with a single walk the accuracy is 90.8%. For the Engraved-Cubes dataset, more walks are needed, since the model is engraved on a single cube facet, which certain walks might not get to. Even in this difficult case, 4 walks already achieve 92.1% accuracy. We note that the STD is between 2.5% for a single walk to 0.4% for 32 walks. As expected, the more walks used, the more stable the results are and the smaller the STD is.

Robustness. We use various rotations within data augmentation, hence robustness to orientations. In particular, to test the robustness to rotation, we rotated the models in the Human-body segmentation dataset and in SHREC11 classification dataset 36 times for each axis,

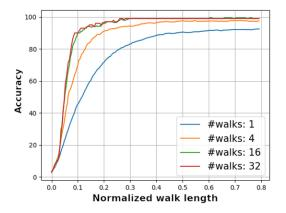


Fig. 7. Walk length analysis. The accuracy increases with walk length, for classification on *SHREC11*. Here, the *X* axis is number of vertices along the walk, normalized by number of mesh vertices. This figure illustrates trade-off between the number of walks we use and the length of these walks. As the walk begins, using many walks is not beneficial since the RNN has not accumulated enough information yet. However, after e.g. 0.3V, two walks are better than a single 0.6V-length walk. This is because they explore different mesh regions.

Table 9. **Number of walks analysis.** The accuracy improves with the number of walks per shape (demonstrated on 2 datasets).

# Walks	SHREC11 Acc	Eng.Cubes Acc
32	98.3%	97.6%
16	97.8%	97.4%
8	97.8%	95.3%
4	95.5%	92.1%
2	95.0%	84.8%
1	90.8%	77.1%

by increments of 10° . For each of these rotated versions of the datasets we applied the same testing as before. For both datasets, there was no difference in the results. Furthermore, the meshes are normalized, hence robustness to scaling.

Our approach is inherently robust to different triangulations, as random walks (representing the same mesh) may vary greatly anyhow. Specifically, we generated a modified version of the COSEG segmentation dataset by randomly perturbing 30% of the vertex positions, realized as a shift towards a random vertex in its 1-ring. The performance degradation is less than 0.1%.

6.2 Implementation

Mesh pre-processing: simplification & data augmentation. All the meshes used for training are first simplified into roughly the same number of faces [Garland and Heckbert 1997; Hoppe 1997] (Mesh-Processing procedure in Algorithm 1). Simplification is analogous to the initial resizing of images. It reduces the network capacity required for training. Moreover, we could use several simplifications for each mesh as a form of data augmentation for training and for testing. For instance, for ModelNet40 we use 1K, 2K and 4K faces. The meshes are normalized into a unit sphere, if necessary.

In addition, we augment the training data and add diversity by rotating the models. As part of batch preparation, each model is randomly rotated in each axis prior to each training iteration.

t-SNE analysis. Does the network produce meaningful features? Fig. 8 opens the network's "black box" and shows the t-SNE projection to 2D of the multi-dimensional features after each stage of our learning framework, applied to the human-body segmentation task. Each feature vector is colored by its correct label.

In the input layer all the classes are mixed together. The same behavior is noticed after the first two fully-connected layers, since no information is shared between the vertices up to this stage. In the next three GRU layers, semantic meaning evolves: The features are structured as we get deeper in the network. In the last RNN layer the features are meaningful, as the clusters are evident. This visualization demonstrates the importance of the RNN hierarchy.

Fig. 9 reveals another invaluable property of our walks. It shows the t-SNE visualization of walks for classification of objects from 5 categories of SHREC11. Each feature vector is colored by its correct label; its shape (rectangle, triangle etc) represents the object the walk belongs to. Not only clusters of shapes from the same category clearly emerge, but also walks that belong to the same object are grouped together! This is another indication to the quality of our proposed features.

Computation time. Training takes between 5 hours (for classification on SHREC11) to 12 hours (for segmentation on human-body), using GTX 1080 TI graphics card. At inference, a 100-step walk, which is typical for SHREC11, takes about 4 milliseconds. When we use 32 walks per shape, the running time would be 128 milliseconds. Remeshing takes e.g. 4.6 seconds from 400K faces to 1.5Kor 0.85 from 100K face to 1.5K faces. We note that our method is easy to parallelize, as every walk could be processed on a different processor, which is yet another benefit of our approach.

Training configurations. We implemented our network using *TensorFlow V2*. The network architecture is given in Table 10. The source code is available on "https://github.com/AlonLahav/MeshWalker".

Layer	Output Dimension
Vertex description	3
Fully Connected	128
Instance Normalization	128
ReLU	128
Fully Connected	256
Instance Normalization	256
ReLU	256
GRU	1024
GRU	1024
GRU	512
Fully Connected	# of classes

Table 10. Training configuration


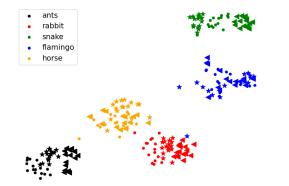


Fig. 8. t-SNE of the internal layers. This is a visualization of the output of the different layers for the human-body segmentation task. It can be seen how the semantic meaning of the layers' output starts to evolve after the first GRU layer and gets better in the next two layers.



(a) Ground truth (b) Ours (c) [Hanocka et al. 2019]

having sufficient similar shapes in the dataset.

Fig. 9. **t-SNE analysis for classification.** This figure shows feature hierarchy: Meshes that belong to the same category (indicated by the color) are clustered together. Furthermore, walks that belong to the same mesh (indicated by the shape of the 2D point) are also clustered.

issues. In this paper, this is solved by simplifying the meshes and then projecting the segmentation results onto the original meshes. (For classification, this is not a concern, as simplified meshes may be used).

Fig. 10. Limitation. Our algorithm fails to classify the hair due to not

7 CONCLUSION

This paper has introduced a novel approach for representing meshes within deep learning schemes. The key idea is to represent the mesh by random walks on its surface, which intuitively explore the shape of the mesh. Since walks are described by the order of visiting mesh vertices, they suit deep learning.

Utilizing this representation, the paper has proposed an end-toend learning framework, termed *MeshWalker*. The random walks are fed into a Recurrent Neural Network (RNN), that "remembers" the walk's history (i.e. the geometry of the mesh). Prior works indicated that RNNs are unsuitable for point clouds due to both the unordered nature of the data and the number of vertices used to represent a shape. Surprisingly, we have shown that RNNs work extremely well for meshes, through the concept of random walks.

Our approach is general, yet simple. It has several additional benefits. Most notably, it works well even for extremely small datasets. e.g. even 4 meshes per class suffice to get good results. In addition, the meshes are not require to be watertight or to consist of a single component (as demonstrated by ModelNet40 [Wu et al. 2015]); some other mesh-based approaches impose these conditions and require the meshes to be manifolds.

Last but not least, the power of this approach has been demonstrated for two key tasks in shape analysis: mesh classification and

Optimization: To update the network weights, we use Adam optimizer [Kingma and Ba 2014]. The learning rate is set in a cyclic way, as suggested by [Smith 2017]. The initial and the maximum learning rates are set to 10^{-6} and $5 \cdot 10^{-4}$ respectively. The cycle size is 20*k* iterations.

Batch strategy: Walks are grouped into batches of 32 walks each. For mesh classification, the walks are generated from different meshes, whereas for semantic segmentation each batch is composed of 4 walks on 8 meshes.

Training iterations: We train for 60k, 60k, 460k, 200k, 200k iterations for SHREC11, COSEG, human-body segmentation, engravedcubes and ModelNet40 datasets, respectively. This is so since for the loss to converge fast, many of the walks should cover the salient parts of the shape, which distinguish it from other classes/segments. When this is not the case, more iterations are needed in order for the few meaningful walks to influence the loss. This is the case for instance in the engraved cubes dataset, where the salient information lies on a single facet.

6.3 Limitations

Fig. 10 shows a failure of our algorithm, where parts of the hair were wrongly classified as a torso. This is the case since the training data does not contain enough models with hair to learn from. In general, learning-based algorithms rely on good training data, which is not always available.

Another limitation is handling large meshes. The latter require long walks, which in turn might lead to run-time and memory mesh semantic segmentation. In both cases, we present state-of-theart results.

An interesting question for future work is whether there are optimal walks for meshes, rather than random walks. For instance, are there good starting points of walks? Additionally, reinforcement learning could be utilized to learn good walks. Exploring other applications, such as shape correspondence, is another intriguing future direction. Another interesting practical future work would be to work on the mesh as is, without simplification as pre-processing.

ACKNOWLEDGMENTS

We gratefully acknowledge the support of the Israel Science Foundation (ISF) 1083/18 amd PMRI – Peter Munk Research Institute – Technion.

REFERENCES

Adobe. 2016. Adobe Fuse 3D Characters. https://www.mixamo.com.

- Charles J Alpert and So-Zen Yao. 1995. Spectral partitioning: the more eigenvectors, the better. In Proceedings of the 32nd annual ACM/IEEE Design Automation Conference. 195–200.
- Dragomir Anguelov, Praveen Srinivasan, Daphne Koller, Sebastian Thrun, Jim Rodgers, and James Davis. 2005. SCAPE: shape completion and animation of people. In ACM SIGGRAPH 2005 Papers. 408–416.
- Marco Attene, Bianca Falcidieno, and Michela Spagnuolo. 2006. Hierarchical mesh segmentation based on fitting primitives. *The Visual Computer* 22, 3 (2006), 181–193.
- M. Attene, S. Katz, M. Mortara, G. Patane, M. Spagnuolo, and A. Tal. 2006. Mesh Segmentation - A Comparative Study. In *IEEE International Conference on Shape Modeling and Applications 2006 (SMI'06)*. 7–7.
- Matan Atzmon, Haggai Maron, and Yaron Lipman. 2018. Point convolutional neural networks by extension operators. arXiv preprint arXiv:1803.10091 (2018).
- Song Bai, Xiang Bai, Zhichao Zhou, Zhaoxiang Zhang, and Longin Jan Latecki. 2016. Gift: A real-time and scalable 3d shape search engine. In Proceedings of the IEEE conference on computer vision and pattern recognition. 5023–5032.
- Yizhak Ben-Shabat, Michael Lindenbaum, and Anath Fischer. 2018. 3dmfv: Threedimensional point cloud classification in real-time using convolutional neural networks. *IEEE Robotics and Automation Letters* 3, 4 (2018), 3145–3152.
- Federica Bogo, Javier Romero, Matthew Loper, and Michael J Black. 2014. FAUST: Dataset and evaluation for 3D mesh registration. In Proceedings of the IEEE Conference on Computer Vision and Pattern Recognition. 3794–3801.
- Davide Boscaini, Jonathan Masci, Emanuele Rodolà, and Michael Bronstein. 2016. Learning shape correspondence with anisotropic convolutional neural networks. In *Advances in neural information processing systems*. 3189–3197.
- Alexandre Boulch, Bertrand Le Saux, and Nicolas Audebert. 2017. Unstructured Point Cloud Semantic Labeling Using Deep Segmentation Networks. 3DOR 2 (2017), 7.
- Andrew Brock, Theodore Lim, James M Ritchie, and Nick Weston. 2016. Generative and discriminative voxel modeling with convolutional neural networks. arXiv preprint arXiv:1608.04236 (2016).
- Alexander M Bronstein, Michael M Bronstein, Leonidas J Guibas, and Maks Ovsjanikov. 2011. Shape google: Geometric words and expressions for invariant shape retrieval. ACM Transactions on Graphics (TOG) 30, 1 (2011), 1–20.
- Alexander M Bronstein, Michael M Bronstein, and Ron Kimmel. 2006. Efficient computation of isometry-invariant distances between surfaces. SIAM Journal on Scientific Computing 28, 5 (2006), 1812–1836.
- Bernard Chazelle, David P Dobkin, Nadia Shouraboura, and Ayellet Tal. 1997. Strategies for polyhedral surface decomposition: an experimental study. *Computational Geometry* 7, 5-6 (1997), 327–342.
- Asi Elad and Ron Kimmel. 2003. On bending invariant signatures for surfaces. IEEE Transactions on pattern analysis and machine intelligence 25, 10 (2003), 1285–1295.
- Danielle Ezuz, Justin Solomon, Vladimir G Kim, and Mirela Ben-Chen. 2017. GWCNN: A metric alignment layer for deep shape analysis. In *Computer Graphics Forum*, Vol. 36. Wiley Online Library, 49–57.
- Gabriele Fanelli, Thibaut Weise, Juergen Gall, and Luc Van Gool. 2011. Real time head pose estimation from consumer depth cameras. In *Joint pattern recognition* symposium. Springer, 101–110.
- Yutong Feng, Yifan Feng, Haoxuan You, Xibin Zhao, and Yue Gao. 2019. MeshNet: mesh neural network for 3D shape representation. In Proceedings of the AAAI Conference

on Artificial Intelligence, Vol. 33. 8279-8286.

- Yifan Feng, Zizhao Zhang, Xibin Zhao, Rongrong Ji, and Yue Gao. 2018a. GVCNN: Group-View Convolutional Neural Networks for 3D Shape Recognition. In *The IEEE Conference on Computer Vision and Pattern Recognition (CVPR).*
- Yifan Feng, Zizhao Zhang, Xibin Zhao, Rongrong Ji, and Yue Gao. 2018b. GVCNN: Group-view convolutional neural networks for 3D shape recognition. In Proceedings of the IEEE Conference on Computer Vision and Pattern Recognition. 264–272.
- Michael Garland and Paul S Heckbert. 1997. Surface simplification using quadric error metrics. In Proceedings of the 24th annual conference on Computer graphics and interactive techniques. 209–216.
- Natasha Gelfand and Leonidas J Guibas. 2004. Shape segmentation using local slippage analysis. In Proceedings of the 2004 Eurographics/ACM SIGGRAPH symposium on Geometry processing. 214–223.
- Abubakar Sulaiman Gezawa, Yan Zhang, Qicong Wang, and Lei Yunqi. 2020. A Review on Deep Learning Approaches for 3D Data Representations in Retrieval and Classifications. *IEEE Access* 8 (2020), 57566–57593.
- Daniela Giorgi, Silvia Biasotti, and Laura Paraboschi. 2007. Shape retrieval contest 2007: Watertight models track. *SHREC competition* 8, 7 (2007).
- Francisco Gomez-Donoso, Alberto Garcia-Garcia, J Garcia-Rodriguez, Sergio Orts-Escolano, and Miguel Cazorla. 2017. Lonchanet: A sliced-based cnn architecture for real-time 3d object recognition. In 2017 International Joint Conference on Neural Networks (IJCNN). IEEE, 412–418.
- Shunwang Gong, Lei Chen, Michael Bronstein, and Stefanos Zafeiriou. 2019. Spiralnet++: A fast and highly efficient mesh convolution operator. In Proceedings of the IEEE International Conference on Computer Vision Workshops. 0–0.
- Craig Gotsman. 2003. On graph partitioning, spectral analysis, and digital mesh processing. In 2003 Shape Modeling International. IEEE, 165–171.
- Leo Grady. 2006. Random walks for image segmentation. *IEEE transactions on pattern analysis and machine intelligence* 28, 11 (2006), 1768–1783.
- Alex Graves, Marcus Liwicki, Santiago Fernández, Roman Bertolami, Horst Bunke, and Jürgen Schmidhuber. 2008. A novel connectionist system for unconstrained handwriting recognition. *IEEE transactions on pattern analysis and machine intelligence* 31, 5 (2008), 855–868.
- Paul Guerrero, Yanir Kleiman, Maks Ovsjanikov, and Niloy J Mitra. 2018. PCPNet learning local shape properties from raw point clouds. In *Computer Graphics Forum*, Vol. 37. Wiley Online Library, 75–85.
- Kan Guo, Dongqing Zou, and Xiaowu Chen. 2015. 3d mesh labeling via deep convolutional neural networks. ACM Transactions on Graphics (TOG) 35, 1 (2015), 1–12.
- Niv Haim, Nimrod Segol, Heli Ben-Hamu, Haggai Maron, and Yaron Lipman. 2019. Surface Networks via General Covers. In Proceedings of the IEEE International Conference on Computer Vision. 632–641.
- Zhizhong Han, Honglei Lu, Zhenbao Liu, Chi-Man Vong, Yu-Shen Liu, Matthias Zwicker, Junwei Han, and CL Philip Chen. 2019. 3d2seqviews: Aggregating sequential views for 3d global feature learning by cnn with hierarchical attention aggregation. *IEEE Transactions on Image Processing* 28, 8 (2019), 3986–3999.
- Rana Hanocka, Noa Fish, Zhenhua Wang, Raja Giryes, Shachar Fleishman, and Daniel Cohen-Or. 2018. Alignet: Partial-shape agnostic alignment via unsupervised learning. ACM Transactions on Graphics (TOG) 38, 1 (2018), 1–14.
- Rana Hanocka, Amir Hertz, Noa Fish, Raja Giryes, Shachar Fleishman, and Daniel Cohen-Or. 2019. MeshCNN: a network with an edge. ACM Transactions on Graphics (TOG) 38, 4 (2019), 1–12.
- Xinwei He, Yang Zhou, Zhichao Zhou, Song Bai, and Xiang Bai. 2018. Triplet-center loss for multi-view 3d object retrieval. In Proceedings of the IEEE Conference on Computer Vision and Pattern Recognition. 1945–1954.
- Mikael Henaff, Joan Bruna, and Yann LeCun. 2015. Deep convolutional networks on graph-structured data. arXiv preprint arXiv:1506.05163 (2015).
- Masaki Hilaga, Yoshihisa Shinagawa, Taku Kohmura, and Tosiyasu L Kunii. 2001. Topology matching for fully automatic similarity estimation of 3D shapes. In Proceedings of the 28th annual conference on Computer graphics and interactive techniques. 203–212.
- Sepp Hochreiter and Jürgen Schmidhuber. 1997. Long short-term memory. Neural computation 9, 8 (1997), 1735–1780.
- Hugues Hoppe. 1997. View-dependent refinement of progressive meshes. In Proceedings of the 24th annual conference on Computer graphics and interactive techniques. 189– 198.
- Binh-Son Hua, Minh-Khoi Tran, and Sai-Kit Yeung. 2018. Pointwise convolutional neural networks. In Proceedings of the IEEE Conference on Computer Vision and Pattern Recognition. 984–993.
- Varun Jain and Hao Zhang. 2007. A spectral approach to shape-based retrieval of articulated 3D models. Computer-Aided Design 39, 5 (2007), 398–407.
- Edward Johns, Stefan Leutenegger, and Andrew J Davison. 2016. Pairwise decomposition of image sequences for active multi-view recognition. In Proceedings of the IEEE Conference on Computer Vision and Pattern Recognition. 3813–3822.
- Andrew E. Johnson and Martial Hebert. 1999. Using spin images for efficient object recognition in cluttered 3D scenes. *IEEE Transactions on pattern analysis and machine intelligence* 21, 5 (1999), 433–449.

- Evangelos Kalogerakis, Melinos Averkiou, Subhransu Maji, and Siddhartha Chaudhuri. 2017. 3D shape segmentation with projective convolutional networks. In Proceedings of the IEEE Conference on Computer Vision and Pattern Recognition. 3779–3788.
- Evangelos Kalogerakis, Aaron Hertzmann, and Karan Singh. 2010. Learning 3D mesh segmentation and labeling. In ACM SIGGRAPH 2010 papers. 1–12.
- Asako Kanezaki, Yasuyuki Matsushita, and Yoshifumi Nishida. 2018. Rotationnet: Joint object categorization and pose estimation using multiviews from unsupervised viewpoints. In Proceedings of the IEEE Conference on Computer Vision and Pattern Recognition. 5010–5019.
- Sagi Katz, George Leifman, and Ayellet Tal. 2005. Mesh segmentation using feature point and core extraction. The Visual Computer 21, 8-10 (2005), 649–658.
- Sagi Katz and Ayellet Tal. 2003. Hierarchical mesh decomposition using fuzzy clustering and cuts. ACM transactions on graphics (TOG) 22, 3 (2003), 954–961.
- Diederik P Kingma and Jimmy Ba. 2014. Adam: A method for stochastic optimization. arXiv preprint arXiv:1412.6980 (2014).
- Thomas N Kipf and Max Welling. 2016. Semi-supervised classification with graph convolutional networks. arXiv preprint arXiv:1609.02907 (2016).
- AF Koschan. 2003. Perception-based 3D triangle mesh segmentation using fast marching watersheds. In 2003 IEEE Computer Society Conference on Computer Vision and Pattern Recognition, 2003. Proceedings., Vol. 2. IEEE, II–II.
- Yu-Kun Lai, Shi-Min Hu, Ralph R. Martin, and Paul L. Rosin. 2008. Fast Mesh Segmentation Using Random Walks. In Proceedings of the 2008 ACM Symposium on Solid and Physical Modeling (SPM '08). ACM, New York, NY, USA, 183-191. https://doi.org/10.1145/1364901.1364927
- Guillaume Lavoué, Florent Dupont, and Atilla Baskurt. 2005. A new CAD mesh segmentation method, based on curvature tensor analysis. *Computer-Aided Design* 37, 10 (2005), 975–987.
- Yangyan Li, Rui Bu, Mingchao Sun, Wei Wu, Xinhan Di, and Baoquan Chen. 2018. Pointcnn: Convolution on x-transformed points. In Advances in neural information processing systems. 820–830.
- Z Lian, A Godil, B Bustos, M Daoudi, J Hermans, S Kawamura, Y Kurita, G Lavoua, and P Dp Suetens. 2011. Shape retrieval on non-rigid 3D watertight meshes. In Eurographics workshop on 3d object retrieval (3DOR). Citeseer.
- Zhouhui Lian, Afzal Godil, Benjamin Bustos, Mohamed Daoudi, Jeroen Hermans, Shun Kawamura, Yukinori Kurita, Guillaume Lavoué, Hien Van Nguyen, Ryutarou Ohbuchi, et al. 2013. A comparison of methods for non-rigid 3D shape retrieval. *Pattern Recognition* 46, 1 (2013), 449–461.
- Isaak Lim, Alexander Dielen, Marcel Campen, and Leif Kobbelt. 2018. A simple approach to intrinsic correspondence learning on unstructured 3d meshes. In Proceedings of the European Conference on Computer Vision (ECCV). 0–0.
- Rong Liu and Hao Zhang. 2004. Segmentation of 3D meshes through spectral clustering. In 12th Pacific Conference on Computer Graphics and Applications, 2004. PG 2004. Proceedings. IEEE, 298–305.
- Yongcheng Liu, Bin Fan, Shiming Xiang, and Chunhong Pan. 2019. Relation-shape convolutional neural network for point cloud analysis. In Proceedings of the IEEE Conference on Computer Vision and Pattern Recognition. 8895–8904.
- Yi Liu, Hongbin Zha, and Hong Qin. 2006. Shape topics: A compact representation and new algorithms for 3d partial shape retrieval. In 2006 IEEE Computer Society Conference on Computer Vision and Pattern Recognition (CVPR'06), Vol. 2. IEEE, 2025–2032.
- László Lovász et al. 1993. Random walks on graphs: A survey. Combinatorics, Paul erdos is eighty 2, 1 (1993), 1–46.
- David G Lowe. 2004. Distinctive image features from scale-invariant keypoints. International journal of computer vision 60, 2 (2004), 91–110.
- Mona Mahmoudi and Guillermo Sapiro. 2009. Three-dimensional point cloud recognition via distributions of geometric distances. *Graphical Models* 71, 1 (2009), 22–31.
- Haggai Maron, Meirav Galun, Noam Aigerman, Miri Trope, Nadav Dym, Ersin Yumer, Vladimir G Kim, and Yaron Lipman. 2017. Convolutional neural networks on surfaces via seamless toric covers. ACM Trans. Graph. 36, 4 (2017), 71–1.
- Jonathan Masci, Davide Boscaini, Michael Bronstein, and Pierre Vandergheynst. 2015. Geodesic convolutional neural networks on riemannian manifolds. In Proceedings of the IEEE international conference on computer vision workshops. 37–45.
- Daniel Maturana and Sebastian Scherer. 2015. Voxnet: A 3d convolutional neural network for real-time object recognition. In 2015 IEEE/RSJ International Conference on Intelligent Robots and Systems (IROS). IEEE, 922–928.
- Facundo Mémoli. 2007. On the use of Gromov-Hausdorff distances for shape comparison. (2007).
- Facundo Mémoli and Guillermo Sapiro. 2005. A theoretical and computational framework for isometry invariant recognition of point cloud data. *Foundations of Computational Mathematics* 5, 3 (2005), 313–347.
- Jae Dong Noh and Heiko Rieger. 2004. Random walks on complex networks. *Physical review letters* 92, 11 (2004), 118701.
- Maks Ovsjanikov, Alexander M Bronstein, Michael M Bronstein, and Leonidas J Guibas. 2009. Shape google: a computer vision approach to isometry invariant shape retrieval. In 2009 IEEE 12th International Conference on Computer Vision Workshops, ICCV Workshops. IEEE, 320–327.

- Bryan Perozzi, Rami Al-Rfou, and Steven Skiena. 2014. Deepwalk: Online learning of social representations. In Proceedings of the 20th ACM SIGKDD international conference on Knowledge discovery and data mining. 701–710.
- Adrien Poulenard and Maks Ovsjanikov. 2018. Multi-directional geodesic neural networks via equivariant convolution. ACM Transactions on Graphics (TOG) 37, 6 (2018), 1–14.
- Charles R Qi, Hao Su, Kaichun Mo, and Leonidas J Guibas. 2017a. Pointnet: Deep learning on point sets for 3d classification and segmentation. In *Proceedings of the IEEE conference on computer vision and pattern recognition*. 652–660.
- Charles R Qi, Hao Su, Matthias Nießner, Angela Dai, Mengyuan Yan, and Leonidas J Guibas. 2016. Volumetric and multi-view cnns for object classification on 3d data. In Proceedings of the IEEE conference on computer vision and pattern recognition. 5648–5656.
- Charles Ruizhongtai Qi, Li Yi, Hao Su, and Leonidas J Guibas. 2017b. Pointnet++: Deep hierarchical feature learning on point sets in a metric space. In Advances in neural information processing systems. 5099–5108.
- Martin Reuter, Franz-Erich Wolter, and Niklas Peinecke. 2005. Laplace-spectra as fingerprints for shape matching. In Proceedings of the 2005 ACM symposium on Solid and physical modeling. 101–106.
- Rui SV Rodrigues, José FM Morgado, and Abel JP Gomes. 2018. Part-based mesh segmentation: a survey. In *Computer Graphics Forum*, Vol. 37. Wiley Online Library, 235–274.
- Xavier Roynard, Jean-Emmanuel Deschaud, and François Goulette. 2018. Classification of point cloud scenes with multiscale voxel deep network. arXiv preprint arXiv:1804.03583 (2018).
- Kripasindhu Sarkar, Basavaraj Hampiholi, Kiran Varanasi, and Didier Stricker. 2018. Learning 3d shapes as multi-layered height-maps using 2d convolutional networks. In Proceedings of the European Conference on Computer Vision (ECCV). 71–86.
- Nima Sedaghat, Mohammadreza Zolfaghari, Ehsan Amiri, and Thomas Brox. 2016a. Orientation-boosted voxel nets for 3d object recognition. arXiv preprint arXiv:1604.03351 (2016).
- Nima Sedaghat, Mohammadreza Zolfaghari, and Thomas Brox. 2016b. Orientationboosted Voxel Nets for 3D Object Recognition. CoRR abs/1604.03351 (2016). arXiv:1604.03351 http://arxiv.org/abs/1604.03351
- Ariel Shamir. 2008. A survey on mesh segmentation techniques. In Computer graphics forum, Vol. 27. Wiley Online Library, 1539–1556.
- Shymon Shlafman, Ayellet Tal, and Sagi Katz. 2002. Metamorphosis of polyhedral surfaces using decomposition. In *Computer graphics forum*, Vol. 21. Wiley Online Library, 219–228.
- Ayan Sinha, Jing Bai, and Karthik Ramani. 2016. Deep learning 3D shape surfaces using geometry images. In European Conference on Computer Vision. Springer, 223–240.
- Leslie N Smith. 2017. Cyclical learning rates for training neural networks. In 2017 IEEE Winter Conference on Applications of Computer Vision (WACV). IEEE, 464–472.
- Hang Su, Subhransu Maji, Evangelos Kalogerakis, and Erik Learned-Miller. 2015. Multiview convolutional neural networks for 3d shape recognition. In Proceedings of the IEEE international conference on computer vision. 945–953.
- Jian Sun, Maks Ovsjanikov, and Leonidas Guibas. 2009. A concise and provably informative multi-scale signature based on heat diffusion. In *Computer graphics forum*, Vol. 28. Wiley Online Library, 1383–1392.
- Yiyong Sun, David Lon Page, Joon Ki Paik, Andreas Koschan, and Mongi A Abidi. 2002. Triangle mesh-based edge detection and its application to surface segmentation and adaptive surface smoothing. In *Proceedings. International Conference on Image Processing*, Vol. 3. IEEE, 825–828.
- Hari Sundar, Deborah Silver, Nikhil Gagvani, and Sven Dickinson. 2003. Skeleton based shape matching and retrieval. In 2003 Shape Modeling International. IEEE, 130–139.
- G Tam and R Lau. 2007. Deformable model retrieval based on topological and geometric signatures. *IEEE transactions on visualization and computer graphics*. 13, 3 (2007), 470–482.
- Lyne Tchapmi, Christopher Choy, Iro Armeni, JunYoung Gwak, and Silvio Savarese. 2017. Segcloud: Semantic segmentation of 3d point clouds. In 2017 international conference on 3D vision (3DV). IEEE, 537–547.
- Hugues Thomas, Charles R Qi, Jean-Emmanuel Deschaud, Beatriz Marcotegui, François Goulette, and Leonidas J Guibas. 2019. Kpconv: Flexible and deformable convolution for point clouds. In Proceedings of the IEEE International Conference on Computer Vision. 6411–6420.
- Dmitry Ulyanov, Andrea Vedaldi, and Victor Lempitsky. 2016. Instance normalization: The missing ingredient for fast stylization. arXiv preprint arXiv:1607.08022 (2016).
- Petar Veličković, Guillem Cucurull, Arantxa Casanova, Adriana Romero, Pietro Lio, and Yoshua Bengio. 2017. Graph attention networks. arXiv preprint arXiv:1710.10903 (2017).
- Nitika Verma, Edmond Boyer, and Jakob Verbeek. 2018. Feastnet: Feature-steered graph convolutions for 3d shape analysis. In Proceedings of the IEEE conference on computer vision and pattern recognition. 2598–2606.
- Daniel Vlasic, Ilya Baran, Wojciech Matusik, and Jovan Popović. 2008. Articulated mesh animation from multi-view silhouettes. In ACM SIGGRAPH 2008 papers. 1–9.

- Cheng Wang, Ming Cheng, Ferdous Sohel, Mohammed Bennamoun, and Jonathan Li. 2019a. NormalNet: A voxel-based CNN for 3D object classification and retrieval. *Neurocomputing* 323 (2019), 139–147.
- Chu Wang, Marcello Pelillo, and Kaleem Siddiqi. 2019c. Dominant set clustering and pooling for multi-view 3d object recognition. arXiv preprint arXiv:1906.01592 (2019).
- Lei Wang, Yuchun Huang, Yaolin Hou, Shenman Zhang, and Jie Shan. 2019b. Graph attention convolution for point cloud semantic segmentation. In Proceedings of the IEEE Conference on Computer Vision and Pattern Recognition. 10296–10305.
- Yunhai Wang, Shmulik Asafi, Oliver Van Kaick, Hao Zhang, Daniel Cohen-Or, and Baoquan Chen. 2012. Active co-analysis of a set of shapes. ACM Transactions on Graphics (TOG) 31, 6 (2012), 1–10.
- Yue Wang, Yongbin Sun, Ziwei Liu, Sanjay E Sarma, Michael M Bronstein, and Justin M Solomon. 2019d. Dynamic graph cnn for learning on point clouds. ACM Transactions on Graphics (TOG) 38, 5 (2019), 1–12.
- Francis Williams, Teseo Schneider, Claudio Silva, Denis Zorin, Joan Bruna, and Daniele Panozzo. 2019. Deep geometric prior for surface reconstruction. In Proceedings of the IEEE Conference on Computer Vision and Pattern Recognition. 10130–10139.
- Zhirong Wu, Shuran Song, Aditya Khosla, Fisher Yu, Linguang Zhang, Xiaoou Tang, and Jianxiong Xiao. 2015. 3d shapenets: A deep representation for volumetric shapes. In Proceedings of the IEEE conference on computer vision and pattern recognition. 1912–1920.
- Mingye Xu, Zhipeng Zhou, and Yu Qiao. 2019. Geometry Sharing Network for 3D Point Cloud Classification and Segmentation. arXiv preprint arXiv:1912.10644 (2019).

- Yifan Xu, Tianqi Fan, Mingye Xu, Long Zeng, and Yu Qiao. 2018. Spidercnn: Deep learning on point sets with parameterized convolutional filters. In Proceedings of the European Conference on Computer Vision (ECCV). 87–102.
- Zhangsihao Yang, Or Litany, Tolga Birdal, Srinath Sridhar, and Leonidas Guibas. 2020. Continuous Geodesic Convolutions for Learning on 3D Shapes. arXiv preprint arXiv:2002.02506 (2020).
- Mohsen Yavartanoo, Euyoung Kim, and Kyoung Mu Lee. 2018. SPNet: Deep 3D Object Classification and Retrieval using Stereographic Projection. CoRR abs/1811.01571 (2018). arXiv:1811.01571 http://arxiv.org/abs/1811.01571
- Pietro Zanuttigh and Ludovico Minto. 2017. Deep learning for 3d shape classification from multiple depth maps. In 2017 IEEE International Conference on Image Processing (ICIP). IEEE, 3615–3619.
- Hao Zhang, Rong Liu, et al. 2005. Mesh segmentation via recursive and visually salient spectral cuts. In Proc. of vision, modeling, and visualization. 429–436.
- Shuaifeng Zhi, Yongxiang Liu, Xiang Li, and Yulan Guo. 2018. Toward real-time 3D object recognition: A lightweight volumetric CNN framework using multitask learning. Computers & Graphics 71 (2018), 199–207.
- Yinan Zhou and Zhiyong Huang. 2004. Decomposing polygon meshes by means of critical points. In 10th International Multimedia Modelling Conference, 2004. Proceedings. IEEE, 187–195.
- Lei Zhu, Weinan Chen, Xubin Lin, Li He, Yisheng Guan, and Hong Zhang. 2019. Random Walk Network for 3D Point Cloud Classification and Segmentation. In 2019 IEEE International Conference on Robotics and Biomimetics (ROBIO). IEEE, 1921–1926.