Combinatorial Black-Box Optimization with Expert Advice*

Hamid Dadkhahi¹, Karthikeyan Shanmugam¹, Jesus Rios¹, Payel Das¹, Samuel Hoffman¹, Troy David Loeffler², and Subramanian Sankaranarayanan²

¹IBM Research NY ²Argonne National Laboratory

Abstract

We consider the problem of black-box function optimization over the boolean hypercube. Despite the vast literature on black-box function optimization over continuous domains, not much attention has been paid to learning models for optimization over combinatorial domains until recently. However, the computational complexity of the recently devised algorithms are prohibitive even for moderate numbers of variables; drawing one sample using the existing algorithms is more expensive than a function evaluation for many black-box functions of interest. To address this problem, we propose a computationally efficient model learning algorithm based on multilinear polynomials and exponential weight updates. In the proposed algorithm, we alternate between simulated annealing with respect to the current polynomial representation and updating the weights using monomial experts' advice. Numerical experiments on various datasets in both unconstrained and sum-constrained boolean optimization indicate the competitive performance of the proposed algorithm, while improving the computational time up to several orders of magnitude compared to state-of-the-art algorithms in the literature.

1 Introduction

Combinatorial optimization (CO) problems arise in numerous application domains including machine learning, engineering, economics, transport, healthcare, and natural and social sciences Wolsey and Nemhauser (1999). Broadly speaking, such CO problems involve optimizing an explicit function over a constraint set on a discrete domain. A number of important problems in this class are NP-hard and there is a vast literature on approximating them in polynomial time Williamson and Shmoys (2011). In this work, we focus on black-box combinatorial optimization where we seek to minimize a function defined on the boolean domain (a combinatorial domain) through acquiring noisy/perfect function evaluations from a black-box oracle.

There exists a vast literature on black-box function optimization when it comes to functions over the continuous domains. Bayesian Optimization (BO) Močkus (1975) is a well-established paradigm for optimizing costly-to-evaluate black-box objective functions f with noisy evaluations. The latter paradigm consists of approximating f using a probabilistic function model, often called a *surrogate model*, and utilizing an *acquisition function* along with the surrogate model to draw samples Jones et al. (1998). Some common acquisition functions are Expected Improvement, Probability of Improvement, Thompson Sampling and Upper Confidence Bounds Srinivas et al. (2009); Thompson (1933); Auer (2002); Mockus (1994).

Only recently, generic black-box optimization algorithms, such as BOCS Ricardo Baptista (2018) and COMBO Oh et al. (2019), have been proposed for combinatorial domains. However, learning the surrogate model followed by drawing a sample using either BOCS or COMBO, even for moderate number of variables, is more expensive than an oracle evaluation for many black-box functions of interest. For larger numbers of variables, it is essentially impractical to use BOCS and COMBO, as it takes a significant amount of time to determine the next sample to evaluate.

In this work, we introduce an efficient black box optimization algorithm, that uses a multi-linear polynomial of bounded degree as the surrogate model and sequentially updates this model using exponential weight updates while treating each monomial as an expert. At each step, the acquisition function is a version of simulated annealing with respect to the current multilinear polynomial representation given by the surrogate model. Numerical experiments on

^{*}To appear in KDD'2020 (Research Track).

various datasets in both unconstrained and sum-constrained boolean optimization problems indicate the competitive performance of the proposed algorithm, while improving the computational time up to several orders of magnitude compared to state-of-the-art algorithms in the literature.

1.1 Contributions

We summarize our main contributions as follows:

- 1. We propose a novel and computationally efficient algorithm for black-box function optimization over the boolean hypercube. Our algorithm, Combinatorial Optimization with Monomial Experts (COMEX), comprises a pool of monomial experts forming an approximate multilinear polynomial representation for the black-box function. At any time step, the coefficients of the monomial experts are refreshed via an exponential weight update rule.
- 2. The proposed method uses Monte Carlo sampling with respect to the current polynomial representation to produce new candidate points for black-box function evaluations.
- 3. We present theoretical insights on the sequential improvements in the proposed surrogate model as a result of exponential weight updates. Furthermore, we offer theoretical results proving that samples drawn under an exponential acquisition function model lead to sequential improvements in the surrogate model under some technical conditions.
- 4. We evaluate the performance of the COMEX algorithm, together with recently developed state-of-the-art BO methods for the combinatorial domain as well as popular heuristic-based baseline methods, on a variety of benchmark problems of different dimensionality. The CO problems investigated in this study are sparsification of Ising models, noisy *n*-queens, food contamination control, and optimal arrangement of point defects in 2D nanomaterials.
- 5. COMEX performs competitively on all benchmark problems of low dimensionality, while improving the computational time up to several orders of magnitude. On problems of higher dimensionality, COMEX outperforms all baseline and state-of-the-art BO methods in terms of finding a minimum within a finite time budget.

2 Related Work

The existing algorithms in the discrete optimization literature, which are capable of handling black-box functions, are not particularly sample efficient; in many applications, a large evaluation budget is required for such algorithms to converge to functions' optima. In addition, they are not necessarily guaranteed to find the global optima. The most popular algorithms in this category include local search Kirkpatrick et al. (1983); Spears (1993) and evolutionary search, such as particle search Schäfer (2013).

Bayesian Optimization: The majority of work on black-box function optimization targets continuous domains. In particular, algorithms based on Bayesian Optimization Shahriari et al. (2016) have attracted a lot of attention in the literature. Many popular BO methods are built on top of Gaussian Processes (GPs), which rely on the smoothness defined by a kernel to model uncertainty Srinivas et al. (2009); Thompson (1933); Mockus (1994). As such, they are best suited for continuous spaces Shahriari et al. (2016); Hebbal et al. (2019); Djolonga et al. (2013); Wang et al. (2013). The only exceptions are the recently introduced algorithm BOCS Ricardo Baptista (2018) and COMBO Oh et al. (2019).

Hyperparameter Optimization: Bayesian Optimization methods have been adapted to hyperparameter optimization Bergstra et al. (2011). Here, one seeks to find the best hyperparameter configuration that minimizes the validation loss after training a model with that configuration. In this adaptation of BO methods, the goal is to select the next hyperparameter configuration given the function outputs in the previous iterations. However, in hyperparameter optimization, the focus is on the total training time and not the total number of noisy evaluations of hyperparameters. Therefore, bandit-based and tree search methods that focus on resource allocation have been developed Li et al. (2017); Kandasamy et al. (2017); Sen et al. (2018). In our work, the main cost criterion is the number of function evaluations rather than any other resources that can be controlled.

Black-Box Combinatorial Optimization: Similar to our proposed approach, the BOCS algorithm Ricardo Baptista (2018) employs a sparse monomial representation to model the interactions among different variables. However, it utilizes sparse Bayesian linear regression with a heavy-tailed horse-shoe prior to learn the coefficients of the model, which as we will discuss in the sequel, is computationally costly. A Gibbs sampler is then used in order to draw a sample from the posterior over the monomial coefficients. When the monomials are restricted at the order of two, the

problem of minimizing the acquisition function is posed as a second order program which is solved via semidefinite programming. Alternatively, simulated annealing is advocated for higher order monomial models or so as to speed-up the computation for the case of order-two monomials.

More recently, the COMBO algorithm Oh et al. (2019) was introduced to address the impediments of BOCS. A one-subgraph-per-variable model is utilized for various combinatorial choices of variables; the collection of such subgraphs is then joined via graph Cartesian product to construct a combinatorial graph to model different combinations of variables. The Graph Fourier Transform (GFT) over the formed combinatorial graph is used to gauge the smoothness of the black-box function. A GP with a variant of the diffusion kernel, referred to as automatic relevance determination (ARD) diffusion kernel, is proposed for which GFT can be carried out in a computationally tractable fashion. The proposed GP is capable of accounting for arbitrarily high order interactions between variables.

The computational complexity of surrogate-model learning in BOCS at time step t is in $\mathcal{O}(t^2 \cdot d^{2\,m})$, where d is number of variables and m is the maximum monomial order in the model. The latter complexity is associated with the cost of sampling parameters from the posterior distribution. Hence, the complexity of BOCS grows quadratically in the number of evaluations, which particularly makes it unappealing for larger number of variables. On the other hand, despite the fact that the GFT utilized by COMBO is shown to be run in linear time with respect to the number of variables for the binary case, the overall computational complexity of the algorithm remains prohibitively high. More precisely, the overall computational complexity of learning the surrogate model in COMBO is in $\mathcal{O}(\max\{t^3,d^2\})$. The $\mathcal{O}(t^3)$ complexity is associated with marginal likelihood computation for the GP, whereas the $\mathcal{O}(d^2)$ term stems from the slice sampling utilized for fitting the parameters of the surrogate model.

Therefore, both BOCS and COMBO incorporate model learning methods which grow polynomially in the number of function evaluations. This particularly hinders the applicability of the aforementioned algorithms for problems with moderate number of variables, since a larger number of function evaluations is required due to the curse of dimensionality.

Prediction with Expert Advice: In the framework of prediction with expert advice Cesa-Bianchi and Lugosi (2006); Vovk (1998); Yoav Freund (1997), at each time step t the forecaster receives an instance from a fixed domain. The forecaster is given access to a set of p experts, and is required to produce a distribution w^t over such experts in each time step t. Each expert i then incurs a loss ℓ_i^t , which contributes to the mixture loss of the forecaster given by $\ell^t = \sum_i w_i^t \ell_i^t$. In general, there are no restrictions on the distribution of expert losses. The Hedge algorithm Vovk (1998); Yoav Freund (1997) is perhaps the most popular approach to address this problem via an exponential weight update rule given by $w_i^t = w_i^{t-1} \exp(-\eta_t \ell_i^t)$, where η is a learning rate.

The prediction with expert advice paradigm has been tailored to the problem of sparse online linear prediction from individual sequences. In particular, the EG^{\pm} algorithm Kivinen and Warmuth (1997) uses an exponential update rule to formulate an online linear regression algorithm which performs comparably to the best linear predictor under sparsity assumptions. The adaptive EG^{\pm} algorithm Gerchinovitz and Yu (2011) further proposes a parameter-free version of EG^{\pm} where the learning rate η_t is updated in an adaptive fashion, and is a decreasing function of time step t.

3 Method

3.1 Notations

Sets are shown with calligraphic letters. For a set \mathcal{C} , $|\mathcal{C}|$ designates its cardinality. Matrices are indicated with uppercase letters; vectors and scalars are indicated with lowercase letters. Let $[n] = \{1, 2, \dots, n\}$. For a matrix $A \in \mathbb{R}^{n \times m}$, $A_{i,j}$ designates the element in row i and column j. For a vector x, x_i indicates its i-th entry. We use $||x||_p$ to denote the ℓ_p norm of a vector $x \in \mathbb{R}^n$, and denote the inner product by $\langle \cdot, \cdot \rangle$.

3.2 Problem Statement

We consider the problem of minimizing a black-box function over the boolean hypercube. The black-box functions of interest are intrinsically expensive to evaluate, potentially noisy, and non-convex, in general.

More precisely, given a subset \mathcal{C} over the boolean hypercube $x \in \mathcal{X} = \{-1, 1\}^d$, the objective is to find

$$x^* = \arg\min_{x \in \mathcal{C}} f(x) \tag{1}$$

where f is a real-valued Boolean function $f(x): \mathcal{X} \mapsto \mathbb{R}$. Exhaustive search requires $|\mathcal{C}|$ function evaluations; however, since evaluating the black-box function f is expensive, we are interested in finding x^* (or an approximation of it) in as few function evaluations as possible. In this problem, the performance of any algorithm is measured in terms of *simple regret*, which is the difference between the best evaluation seen until time t and the minimum function value $f(x^*)$:

$$R_t = \min_{i \in [t]} |f(x_i) - f(x^*)|. \tag{2}$$

Two particularly important instances of such combinatorial structures are (i) unconstrained optimization problems where \mathcal{C} includes the entire boolean hypercube \mathcal{X} where $|\mathcal{C}| = |\mathcal{X}| = 2^d$, and (ii) optimization problems with a sum constraint where \mathcal{C}_n corresponds with the n-subsets of [d] such that $\sum_i I(x_i = 1) = n$, where I(.) is the indicator function. In the latter problem, we have $|\mathcal{C}_n| = \binom{d}{n}$.

We note that *anytime* algorithms are particularly desirable for this problem for the following reasons: (1) in many applications the evaluation budget is not known in advance, and (2) the algorithm is run until certain stopping criteria are met. One such stopping criteria is the finite time budget, which is measured as the total computational time required for the algorithm to produce samples to be evaluated by the black-box function, plus the evaluation time consumed by the black-box function of interest.

3.3 Surrogate Model

In this work, we pursue the framework of using a surrogate model to approximate the black box function along with an acquisition function based on this surrogate model. At each time step t, the surrogate model provides an estimate for the black-box function using the observations $\{(x_i, f(x_i)) : i \in [t]\}$ observed so far. Having been equipped with the new estimate model, the acquisition function selects a new candidate point x_t for evaluation. The black-box function then returns the evaluation $f(x_t)$ for the latter data point. This process is repeated until a stopping criterion, such as an evaluation budget or a time budget, is met.

Any real-valued Boolean function can be uniquely expressed by its *multilinear polynomial* representation O'Donnell (2014):

$$f(x) = \sum_{\mathcal{I} \subseteq [d]} \alpha_{\mathcal{I}}^* \psi_{\mathcal{I}}(x), \tag{3}$$

which is referred to as the *Fourier* expansion of f, the real number $\alpha_{\mathcal{I}}^*$ is called the Fourier coefficient of f on \mathcal{I} , and $\psi_{\mathcal{I}}(x) = \prod_{i \in \mathcal{I}} x_i$ are monomials of order $|\mathcal{I}|$. The generality of Fourier expansions and the monomials' capability to capture interactions among different variables, makes this representation particularly attractive for problems over the boolean hypercube. In addition, in many applications of interest monomials of orders up to m << d are sufficient to capture interactions among the variables, reducing the number of Fourier coefficients from 2^d to $p = \sum_{i=0}^m {d \choose i}$. This leads to the following approximate surrogate model for f that is maintained by the algorithm:

$$\widehat{f}_{\alpha}(x) = \sum_{i \in [p]} \alpha_i \psi_i(x). \tag{4}$$

We employ the latter representation as the surrogate model in our proposed algorithm.

3.4 The COMEX Algorithm

Motivated by the properties of the hedge algorithm Arora et al. (2012), we adopt an exponential weight update rule for our surrogate model. More precisely, we maintain a pool of monomials where each monomial term plays the role of an expert. In particular, we are interested in finding the optimal Fourier coefficient α_i for the *monomial expert* ψ_i . Note that exponential weights are non-negative, while the Fourier coefficients could be either negative or positive. Following the same approach as sparse online linear regression literature Kivinen and Warmuth (1997), we maintain two non-negative coefficients for each Fourier coefficient α_i^t at time step t: $\alpha_{i,+}^t$ and $\alpha_{i,-}^t$. The value of the Fourier coefficient is then obtained via the subtraction $\alpha_i^t = (\alpha_{i,+}^t - \alpha_{i,-}^t)$.

More specifically, our algorithm works in the following way. We initialize the monomial coefficients $\alpha_{i,-}$ and $\alpha_{i,+}$ ($\forall i \in [p]$) with a uniform prior. In each time step t, the algorithm produces a sample point x_t via Monte Carlo sampling (specifically Simulated Annealing (SA)) based on its current estimate for the Fourier representation \widehat{f}_{α^t} with Fourier coefficients α^t . We then observe the black-box function evaluation $f(x_t)$ for our query x_t . This leads

Algorithm 1 Combinatorial Optimization with Monomial Experts

```
1: Inputs: sparsity \lambda, maximum monomial order m

2: t=0

3: \forall \gamma \in \{-,+\} and \forall i \in [p]: \alpha_{i,\gamma}^t = \frac{1}{2p}

4: repeat

5: x_t \sim \widehat{f}_{\alpha^t} via Algorithm 2

6: Observe f(x_t)

7: \widehat{f}_{\alpha^t}(x) \leftarrow \sum_{i \in [p]} \left(\alpha_{i,+}^t - \alpha_{i,-}^t\right) \psi_i(x).

8: \ell^{t+1} \leftarrow \widehat{f}_{\alpha^t}(x_t) - f(x_t)

9: for i \in [p] and \gamma \in \{-,+\} do

10: \ell_i^{t+1} \leftarrow 2\lambda \ell^{t+1} \psi_i(x_t)

11: \alpha_{i,\gamma}^{t+1} \leftarrow \alpha_{i,\gamma}^t \exp\left(-\gamma \eta_t \ell_i^{t+1}\right)

12: \alpha_{i,\gamma}^{t+1} \leftarrow \lambda \cdot \frac{\alpha_{i,\gamma}^{t+1}}{\sum_{\mu \in \{-,+\}} \sum_{j \in [p]} \alpha_{j,\mu}^{t+1}}

13: end for

14: t \leftarrow t+1

15: until Stopping Criteria

16: return \widehat{x}* = \arg \min_{\{x_i: \forall i \in [t]\}} f(x_i)
```

to a mixture loss ℓ_t which is equal to the difference between the evaluations obtained by our estimate model and the black-box function. This mixture loss, in turn, leads to the individual losses $\ell_i^t = 2 \lambda \ell_t \psi_i(x_t)$ for the monomial experts $\psi_i : \forall i \in [p]$. Finally, we update the current estimate for the Fourier coefficients α^t via the exponential weight update rule, incorporating the incurred losses. We repeat this process until the stopping criteria are met. Note that we use the anytime learning rate schedule of Gerchinovitz and Yu (2011), which is a decreasing function of time t (see Appendix C for more details). A summary of the proposed algorithm, which we refer to as *Combinatorial Optimization with Monomial Experts* (COMEX), is given in Algorithm 1.

Let $\Phi(p||q)$ denote the KL divergence between two distributions p and q, i.e. $\Phi(p||q) = \sum_i p_i \log\left(\frac{p_i}{q_i}\right)$. We can show that the KL-divergence between the estimate and true Fourier coefficients decreases over time, assuming that the true Fourier coefficients α^* are non-negative, and form a distribution, i.e. $\sum_i \alpha_i^* = 1$. Define $\Phi^t(\alpha^*||\alpha^t)$ as the KL divergence between α^t and α^* , where α^t are the estimates (at time t) of Fourier coefficients. With respect to Algorithm 1, $\alpha_i^t = \alpha_{i,+}^t$ and $\alpha_{i,-}^t = 0$ in this case.

Lemma 3.1. The exponential weight update at any time step t for the Fourier coefficients α^t under the above stated assumption of non-negativity of the true Fourier coefficients α^* , yields $\Phi^{t-1}(\alpha^*||\alpha^{t-1}) \ge \Phi^t(\alpha^*||\alpha^t) + \eta 2\lambda(\hat{f}_{\alpha_t}(x_t) - f(x_t))^2 - \eta^2$, for $\eta < \frac{1}{8\lambda}$.

Proof. Using Lemma 4.1 of Hardt and Rothblum (2010), for each exponential weight update at step t where $\alpha_i^t = \alpha_{i,+}^t$ and $\alpha_{i,-}^t = 0$ and not used, we have $\Phi^{t-1}(\alpha^*||\alpha^{t-1}) - \Phi^t(\alpha^*||\alpha^t) \geq \eta \ \langle r^t, \alpha^{t-1} - \alpha^* \rangle - \eta^2$ (for $0 < \eta < \frac{1}{8\lambda}$), where r_t is the vector of individual losses, i.e. $r_i^t = \ell_i^t$. As a result, we only need to show that $\langle r^t, \alpha^{t-1} - \alpha^* \rangle$ is always greater than or equal to zero, since the value of η can be chosen to be suitably small:

$$\langle r^t, \alpha^{t-1} - \alpha^* \rangle = \sum_i \ell_i^t \left(\alpha_i^{t-1} - \alpha_i^* \right)$$

$$= \sum_i 2\lambda \ell^t \, \psi_i(x_t) \left(\alpha_i^{t-1} - \alpha_i^* \right)$$

$$= 2\lambda \, \ell^t \sum_i (\alpha_i^{t-1} - \alpha_i^*) \psi_i(x_t)$$

$$= 2\lambda \left(\sum_i (\alpha_i^{t-1} - \alpha_i^*) \psi_i(x_t) \right)^2$$

$$= 2\lambda (\hat{f}_{\alpha_t}(x_t) - f(x_t))^2 \ge 0.$$

This proves the Lemma.

For the generalization of this result to the case of Fourier coefficients with arbitrary signs, see Remark 3 in Appendix A.

Remark 1. The above Lemma shows that for small enough η , $\phi_{t-1} - \phi_t \ge 0$ for any evaluation point x_t . This shows that for a sufficiently small learning rate η , irrespective of the evaluation point x_t , there is a potential drop in the distance between the true and estimated coefficients after the exponential weight update at time t. This observation motivates our surrogate model and the deployment of the exponential weight update rule.

3.5 Acquisition Function

Our acquisition function is designed to minimize \hat{f} , the current estimate, in a way that allows some exploration. To this end, we employ a version of simulated annealing (SA) Kirkpatrick et al. (1983); Spears (1993) as our acquisition function that uses the offline evaluations of the surrogate model. SA consists of a discrete-time inhomogeneous Markov chain, and is used to address discrete optimization problems. The key feature of simulated annealing is that it provides a means to escape local optima by allowing probabilistic hill-climbing moves in hopes of finding a global optimum. Although SA is not sample efficient in practice, and as we will see in Section 4 is not suitable for black-box functions, it can be set up in conjunction with a surrogate model.

Define the neighborhood model $\mathcal N$ for the unconstrained problem as:

$$\mathcal{N}(x_t) \leftarrow \{x_i : ||x_i - x_t||_H = 1 \text{ and } x_i \in \{0, 1\}^d\},\tag{5}$$

where $||x_i - x_t||_H$ designates the Hamming distance between x_i and x_t . Also, we define the following neighborhood model for the sum-constrained problem:

$$\mathcal{N}(x_t) \leftarrow \{x_i : \|x_i - x_t\|_H = 2 \text{ and } x_i \in \mathcal{C}_n\}. \tag{6}$$

Algorithm 2 presents the simulated annealing for the latter two combinatorial structures, where s(t) is an annealing schedule, which is a non-increasing function of t. We use the annealing schedule suggested in Spears (1993), which follows an exponential decay given by $s(t) = \exp(-t/d)$.

3.6 Analysis for Exponential Acquisition Function

We used a simulated annealing based acquisition function on the surrogate model $\hat{f}(x)$. This model is very difficult to analyze. Instead, we analyze an exponential acquisition function given by

$$x \sim \frac{\exp\left(-\frac{\hat{f}_{\alpha_t}(x)}{T}\right)}{\sum_{x \in \{-1,1\}^d} \exp\left(-\frac{\hat{f}_{\alpha_t}(x)}{T}\right)}$$

where T is the temperature. Let the p.m.f of this acquired sample be $\hat{P}_{\alpha_*}(x)$.

If we had access to the actual function f, we would use the acquisition function:

$$x \sim \frac{\exp\left(-\frac{f(x)}{T}\right)}{\sum_{x \in \{-1,1\}^d} \exp\left(-\frac{f(x)}{T}\right)}.$$

Let the p.m.f of this acquired sample be P(x). We emphasize that, given explicit access to f (white-box), one would simply repeatedly acquire samples using the acquisition function for f. In our black-box algorithm, we use the surrogate to acquire.

Now, we show a result that implies the following under some additional technical condition: *Until the acquisition* function based on \hat{f}_{α_t} yield samples which is close in KL divergence to samples yielded by acquisition function based on f, average $\phi_{t-1} - \phi_t$ (as in Lemma 3.1) is large.

In other words, if the acquisition function for our algorithm is far from the white box acquisition function, then non trivial learning of f happens, i.e. α_t moves closer to α^* at least by a certain amount.

Let $\hat{Z} = \sum_{x} \exp\left(-\hat{f}_{\alpha_t}(x)/T\right)$ be the partition function. Similarly, let Z be the partition function associated with P(x).

Algorithm 2 Simulated Annealing for Combinatorial Constraints

```
1: Inputs: surrogate model \widehat{f}_{\alpha_t}, neighborhood model \mathcal{N}, Constraint Set \mathcal{C}
 2: t = 0
 3: Initialize x_0 \in \mathcal{C}
 4: repeat
          z \sim \text{unif}(\mathcal{N}(x_t))
         if \widehat{f}_{\alpha_t}(z) \leq \widehat{f}_{\alpha_t}(x_t) then x_{t+1} \leftarrow z
 6:
 7:
          else if \mathrm{unif}(0,1) \leq \exp\bigg(-\frac{\widehat{f}_{\alpha_t}(z) - \widehat{f}_{\alpha_t}(x_t)}{s(t)}\bigg) then
 8:
              x_{t+1} \leftarrow z
 9:
10:
          else
11:
               x_{t+1} \leftarrow x_t
12:
          end if
          t \leftarrow t+1
13:
     until Stopping Criteria
15: return x_t
```

Theorem 3.2. Let $-1 \le \hat{f}_{\alpha_t}(x)$, $f(x) \le 1$. If at any time t, and for a temperature T, we have for some $\epsilon > 0$:

$$|\mathrm{KL}(\hat{P}_{\alpha_t}||P) - \log \frac{Z}{\hat{Z}}| \ge \epsilon,$$

then $\mathbb{E}_{\hat{P}_{0,t}}[\phi_{t+1} - \phi_t] \ge 2\eta \lambda \epsilon^2 T^2 - \eta^2$. Here, KL is defined with respect to \log_e for convenience.

Proof. The proof is in the supplement.

Remark 2. Note that the condition in the theorem definitely implies the condition that $KL(\hat{P}_{\alpha_t}||P) > 0$.

3.7 Computational Complexity

The computational complexity per time step for model learning in the proposed algorithm is in $\mathcal{O}(p) = \mathcal{O}(d^m)$, which is linear in the number of Fourier coefficients. More importantly, the complexity of the proposed learning algorithm is independent of the number of function evaluations (i.e. time step t). We also note that the complexity of the simulated annealing is in $\mathcal{O}(d^2)$; therefore, the overall complexity of the algorithm remains $\mathcal{O}(p)$ for $m \geq 2$.

4 Experiments and Results

In this section, we evaluate the performance of the proposed algorithm in terms of simple regret as well as average computational time required to draw a sample for each function evaluation. We make use of four problems: two unconstrained combinatorial problems (Sparsification of Ising Models and Contamination Control) as well as two combinatorial optimization problems with a sum constraint (Noisy n-Queens and optimal defect pattern in 2D nanomaterials). The latter problem is adopted from a real-world scenario, takes advantage of a genuine energy evaluator (as black-box function) recognized in the molecular modeling literature, and has crucial real-life applications to designing nano-materials for possible applications in nanoscale electronic devices Patra et al. (2018). The two unconstrained combinatorial problems have also been considered in Ricardo Baptista (2018) and Oh et al. (2019).

We consider the performance of different algorithms in two settings: (i) finite evaluation-budget regime, and (ii) finite time-budget regime. In the former case, we assume that each algorithm is given a fixed evaluation budget and has access to an unlimited time budget. In this setting, we consider problems with a relatively small number of variables. In the latter case, we assume that each algorithm, in addition to an evaluation budget, has a limited time budget and reports the minimum obtained within that time frame. This scenario is particularly relevant in problems with a moderate number of variables, since the computational cost for state-of-the art algorithms are prohibitive, which makes it impossible in practice to draw a large number of samples for function evaluation.

The results are compared against two baselines, random search (RS) Bergstra and Bengio (2012) and simulated annealing (SA) Kirkpatrick et al. (1983); Spears (1993), as well as two state-of-the-art algorithms, BOCS Ricardo Baptista (2018) and COMBO Oh et al. (2019). We use the BOCS-SA version of BOCS, as opposed to BOCS-SDP, since only the former version has been extended to interactions of higher orders; hence, it achieves improved results in the infinite time-budget setting when such interactions are present in the data, as shown in Ricardo Baptista (2018). In addition, the BOCS-SA algorithm can be adapted to optimization problems with a sum constraint in a straightforward fashion. Finally, BOCS-SA is computationally less expensive; as such, its use would also make more sense than BOCS-SDP in the finite time-budget setting.

All the results are averaged over 10 runs. We measure the performance of different algorithms in terms of the mean over simple regrets \pm one standard error of the mean. We run the experiments on machines with CPU cores from the Xeon E5-2600 v3 family. The function evaluations in all the experiments are linearly mapped from the original interval $[\min(f), \max(f)]$ to the target interval [-1, 1]. Hence, the function value of -1 corresponds with the desired minimum. In many cases, we know a lower bound on $\min(f)$ and an upper bound on $\max(f)$ that enables us to scale to [-1, 1]. In other cases where the lower bound on $\min(f)$ is unknown analytically, we fix a universal level which is smaller than all observed evaluations and compare all algorithms over all runs to this fixed level.

The sparsity parameter λ of our proposed algorithm is set to 1 in all the experiments. In our experiments, the algorithm was relatively insensitive to the choice of this parameter. Note that both BOCS and COMBO include such a sparsity/regularization parameter for their respective algorithms, the choice of which did not seem to impact the outcome noticeably, in a similar fashion to our algorithm.

Finally, we note that COMBO is order agnostic, while our proposed algorithm as well as BOCS take the maximum monomial degree m as an input parameter. The maximum order m=2 or m=3 is deployed for the latter algorithms in our experiments. In particular, as shown in Ricardo Baptista (2018) and verified in our experiments, the sparsification of the Ising models as well as the contamination control problem have natural interactions of orders higher than two among the variables. As such, we set m=3 in the latter two problems. In the remaining experiments, a maximum order of m=2 is utilized.

4.1 Sparsification of Ising Models

Let p be a zero-mean Ising model with the the probability distribution of $p(z)=\frac{1}{Z_p}\exp(z^TJ^pz)$, where $z\in\{-1,1\}^n$, $Z_p=\sum_z\exp(z^TJ^pz)$ is the partition function, and $J^p\in\mathbb{R}^{n\times n}$ is a symmetric interaction matrix. The aim of the Ising sparsification problem is to find a sparse approximation model $q_x(z)=\frac{1}{Z_q}\exp(z^TJ^{q_x}z)$ such that $\forall i,j\in[n]:J^{q_x}_{i,j}=x_{i,j}J^p_{i,j}$, where $x_{i,j}\in\{0,1\}$ are decision variables. The solution to this problem is given by

$$x = \arg\min_{x \in \{0,1\}^d} \Phi(p||q_x) + \lambda ||x||_1 \tag{7}$$

where $\Phi(p||q_x)$ is the Kullback-Leibler (KL) divergence of p and q_x , and λ is a regularization parameter. The KL divergence is expensive to compute; in addition, an exhaustive search requires 2^d function evaluations, which is infeasible in general.

We follow the same experimental setup as in Ricardo Baptista (2018) and Oh et al. (2019), where we have a 4×4 (n=16) Ising model with d=24 interactions. The values of the interactions are sampled uniformly at random from the interval [0.05,5]. The simple regret of various algorithms for the regularization parameter $\lambda=0.01$ is depicted in Figure 1. The proposed algorithm is able to hit the minimum found by both COMBO and BOCS, although it requires more function evaluations to achieve that feat. However, we point out that, as depicted in Table 1, the proposed algorithm only takes 0.01 seconds per time step in average as opposed to 4.05 and 6.42 seconds per time step taken for BOCS and COMBO, respectively. Despite its poor initial performance, SA is also able to virtually reach the minimum value for this problem.

We note that the complexity of the Ising sparsification problem grows exponentially with d; hence, it is computationally infeasible to obtain black-box evaluations for moderately large numbers of variables; hence, we only considered the finite evaluation-budget setting for this particular problem.

4.2 Contamination Control

The contamination control in food supply chain Y. Hu and Wang (2010) is an optimization problem with d binary variables representing stages that can be contaminated with pathogenic microorganisms. At each time step, one can

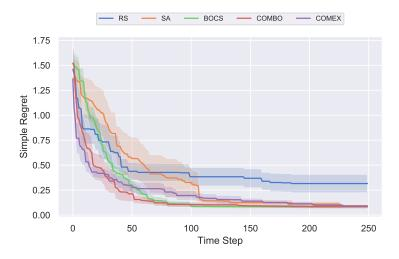


Figure 1: Simple regret for the Ising Sparsification problem.

Table 1: Average computation time per step (in Seconds) over different datasets for different algorithms

DATASET	d	BOCS	COMBO	COMEX
ISING CONTAMINATION N-QUEENS	24	40.5	64.2	0.1
	21	28.6	53.8	0.07
	49	202.1	336.7	0.09
CONTAMINATION N-QUEENS DEFECT DYNAMICS	100	454.93	587.65	1.33
	144	401.28	722.05	2.87
	400	873.99	3869.92	65.5

intervene at each stage of the supply chain to reduce the contamination risk by a random rate (which follows a beta distribution) and incur an associated cost. The goal is to minimize the overall food contamination while minimizing the total prevention cost. As such, the minimization is carried out with respect to the set of decision variables $x \in \{0,1\}^d$ incorporating an ℓ_1 regularization term with a regularization parameter λ .

Following the experimental setting of Oh et al. (2019) and Ricardo Baptista (2018), we initially set d=21 and $\lambda=0.01$. The results in terms of simple regret are shown in Figure 2. As we can see from this Figure, COMBO outperforms the rest of the algorithms in that it is able to find the minimum in just over 100 function evaluations in average. Despite its initially large regret results, BOCS is also able to find the minimum in just over 150 function evaluations. The proposed COMEX algorithm is also competitive and is able to find the minimum in just over 200 function evaluations. Note that SA and especially RS were not able to achieve the minimum in 250 function evaluations. Finally, we point out that the proposed algorithm takes a fraction of time required by BOCS and COMBO in order to draw evaluation samples, as shown in Table 1.

We then increase the dimensionality of the problem to d=100 variables. Due to the high dimensionality of this problem, drawing samples from both COMBO and BOCS becomes computationally expensive. Therefore, in addition to the evaluation budget of 1000, we set a finite time budget of 24 hours and run the experiments until at least one of the budget constraint is attained. Simple regret results are depicted in Figure 2. In this setting, BOCS is only able to draw 150 samples, while COMBO exceeds the time budget at around 100 samples. On the other hand, the proposed algorithm is able to produce 1000 samples quickly and approach the minimum function value. Considering the high dimensionality of this data, RS produces poor results, whereas SA incurs an eventual simple regret of 0.2 in average. Finally, we note that COMEX is over 100 times faster than both BOCS and COMBO, as depicted in table 1^1 .

¹Note that the average computation times reported in table 1 correspond only with producing a point via the algorithm, whereas the 24-hour budget includes both the black-box evaluation cost and the computation time of the algorithm.

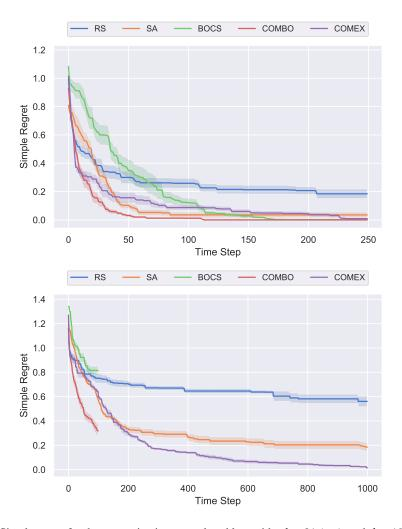


Figure 2: Simple regret for the contamination control problem with: d = 21 (top), and d = 100 (bottom).

4.3 Noisy *n*-Queens

We next consider a constrained optimization problem where the search space is restricted to the combinatorial domain C_n . We adapt the acquisition function of different algorithms to this constrained domain in a straightforward manner. More specifically, we modify the local neighborhood search in both SA (in BOCS as well as in our proposed algorithm) and graph local search (in COMBO) to the constrained domain C_n by restricting the neighborhood to data points with Hamming distance of two rather than one, as defined in (6).

The n-queens problem is a commonly used benchmark in combinatorial optimization literature Mukherjee et al. (2015); Hu et al. (2003); Takenaka et al. (2000); Homaifar et al. (1992). This problem consists of finding the placement of n queens on an $n \times n$ chessboard so that no two queens share the same row, column, or diagonal Bell and Stevens (2009). This problem can be formulated as a constrained binary optimization problem. We use binary variables x_{ij} to represent the placement of a queen in each square position of the chessboard given by its row and column pair (i,j), for $i,j \in [n]$. A placement of queens is then represented by a binary vector x of length $d=n \times n$. Hence, a solution to the n-queens problem simultaneously meets the following constraints:

• There is exactly one queen in each row $i \in [n]$:

$$e_{rows}(x) = \sum_{i} (\sum_{j} x_{ij} - 1)^2 = 0,$$
 (8)

• There is exactly one queen in each column $j \in [n]$:

$$e_{cols}(x) = \sum_{i} (\sum_{i} x_{ij} - 1)^2 = 0,$$
 (9)

• There is at most one queen in each diagonal:

$$e_{diags}(x) = \sum_{\ell} \sum_{(i,j)\neq(k,h)\in\mathcal{D}_{\ell}} x_{ij} x_{kh} = 0, \tag{10}$$

where \mathcal{D}_{ℓ} represents the set of all the elements in the ℓ -th diagonal, and the first summation is taken over all the diagonals with at least one square position.

The non-negative quadratic terms in constraints (8)-(10) indicate deviations from the required number of queens in each row, column, and diagonal, respectively. Thus, if there exists a solution to the n-queens problem given by a binary vector x satisfying all the constraints, the minimum of

$$f(x) = e_{rows}(x) + e_{cols}(x) + e_{diags}(x)$$
(11)

must be achieved at zero, and vice versa. We know that for n > 3 a solution to the n-queens problem indeed exists; therefore, minimizing f(x) is equivalent to solving the constraints (8)–(10). This allows the formulation of the problem as an unconstrained optimization one.

To provide a benchmark for the constrained optimization case, we add the redundant constraint that $\sum_i \sum_j x_{ij} = n$ to our formulation when generating samples, effectively reducing the search space to \mathcal{C}_n . Thus, for each problem of size d, we have $d = n \times n$ binary variables to optimize over, where the search space is constrained to binary vectors with n ones. We consider a noisy version of this problem, where the function evaluations from Equation (11), having been linearly mapped to the interval [-1,1], incur an additive Gaussian noise with zero mean and standard deviation of $\sigma = 0.02$.

First, we consider a smaller version of this problem with n=7 and a finite evaluation budget of 250 samples. In this experiment, all the algorithms are able to exhaust the evaluation budget within the allocated 24-hour time frame. The results in terms of simple regret are depicted in Figure 3. As we can see from this figure, COMBO outperforms all the algorithms. BOCS performs only slightly better than RS. COMEX is a close second, while being able to run the experiment at a fraction of the time consumed by either COMBO or BOCS as indicated in Table 1.

Next, we increase the size of the problem to n=12 and enforce a finite time budget of 24 hours. In this case, COMBO and BOCS are unable to use the evaluation budget within the allotted time frame, and manage to draw only 100 and 150 samples, respectively. The proposed algorithm, on the other hand, is able to take advantage of the full evaluation budget and outperforms the baselines by a significant margin, as shown in Figure 3.

4.4 Optimal Arrangement of Defect Structures in 2D Nanomaterials

Physical, chemical, and optoelectronic properties of two-dimensional transition-metal dichalcogenides (TMDs), such as MoS₂, are governed by structural defects such as Sulfur vacancies. A fundamental understanding of the spatial distribution of defects in these low-dimensional systems is critical for advances in nanotechnology. Therefore, understanding the dynamics of point defect arrangements at various vacancy concentrations is crucial, as those are known to play a key role in phase transformation governing device applications Patra et al. (2018).

Given a two-dimensional grid of size d, the problem is to find the formation of a defect structure of size n (i.e. at a given concentration factor) with the lowest energy, in which defects can be in either isolated or extended form (i.e. several defects next to each other) or a combination of both Patra et al. (2018). Using the reactive force field (ReaxFF) Ostadhossein et al. (2017) within LAMMPS simulation package Plimpton (1995), we are able to obtain an energy evaluation for each selection of the defect structure. However, such function evaluations are computationally expensive to acquire. Hence, we are interested in finding the low-energy defect structure with as few energy evaluations as possible.

In our experiments, we deploy a 2-D MoS_2 monolayer with a grid of size d=400, following the framework suggested in Patra et al. (2018). In particular, we are interested in finding the optimal placement of n=16 sulfur vacancies in the MoS_2 monolayer. Considering the moderately high dimensionality of this problem, the computational

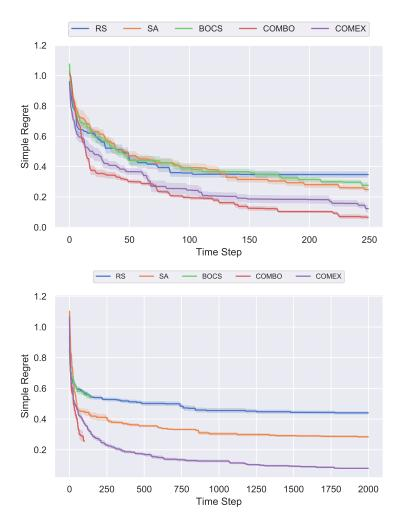


Figure 3: Simple regret for the noisy n-Queens problem with: n = 7 (d = 49) (top), and n = 12 (d = 144) (bottom).

complexity of BOCS and COMBO renders their applicability practically impossible, as it would take several weeks to accumulate a few hundred candidate data points for energy evaluation purposes².

As can be observed in Figure 4 the proposed COMEX algorithm outperforms the baselines, RS and SA, in identifying the optimal defect structure in the sample TMD grid of size d=400 over 500 energy evaluations. In this experiment, since the exact value of the minimum energy is unknown, for the purpose of simple regret calculations, we pick a fixed universal energy level which is less than all the obtained function evaluations via all the algorithms in our experiments.

5 Future Work

As mentioned in Section 3, the computational cost (per time step) of the proposed COMEX algorithm is independent of the number of function evaluations and is linear in the number of monomial terms. This is a major improvement over the existing state-of-the-art algorithms in that the dependence on the number of function evaluations is completely eliminated from the complexity. Nevertheless, the complexity of the algorithm with respect to the number of variables grows polynomially, and could become expensive for problems with particularly higher orders of interactions incorporating a large number of variables. Therefore, an important direction for future work would involve investigating the possibility of improving this time complexity. We speculate that the proposed algorithm can be extended to accommodate such

 $^{^2}$ With a 24-hour time budget, BOCS managed to complete just over 50 steps with a simple regret of 0.59, whereas COMBO even failed to produce that many steps.

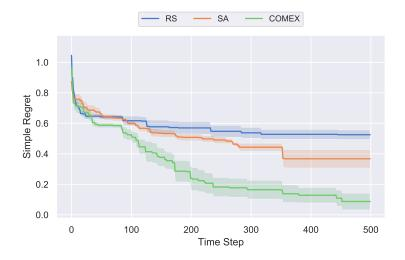


Figure 4: Simple regret for the optimal organization of point defect problem with n = 16 (d = 400).

computational requirements via addition of fresh experts over time in an adaptive fashion.

In this work, we utilized a simple simulated annealing method as our acquisition function model and proved our results regarding acquisition through exponential sampling. Another avenue for future research is to develop more efficient strategies to model the acquisition function, particularly devised for real-valued boolean functions.

References

Arora, S., Hazan, E., and Kale, S. (2012). The multiplicative weights update method: a meta-algorithm and applications. *Theory of Computing*, 8(1):121–164.

Auer, P. (2002). Using confidence bounds for exploitation-exploration trade-offs. *Journal of Machine Learning Research*, 3(Nov):397–422.

Bell, J. and Stevens, B. (2009). A survey of known results and research areas for n-queens. *Discrete Mathematics*, 309(1):1–31.

Bergstra, J. and Bengio, Y. (2012). Random search for hyper-parameter optimization. J. Mach. Learn. Res., 13:281–305.

Bergstra, J. S., Bardenet, R., Bengio, Y., and Kégl, B. (2011). Algorithms for hyper-parameter optimization. In *Advances in neural information processing systems*, pages 2546–2554.

Cesa-Bianchi, N. and Lugosi, G. (2006). Prediction, learning, and games. Cambridge University Press.

Djolonga, J., Krause, A., and Cevher, V. (2013). High-dimensional gaussian process bandits. In *Advances in Neural Information Processing Systems*, pages 1025–1033.

Gerchinovitz, S. and Yu, J. Y. (2011). Adaptive and optimal online linear regression on ℓ 1-balls. In *Algorithmic Learning Theory*, pages 99–113. Springer Berlin Heidelberg.

Hardt, M. and Rothblum, G. N. (2010). A multiplicative weights mechanism for privacy-preserving data analysis. In 2010 IEEE 51st Annual Symposium on Foundations of Computer Science, pages 61–70.

Hebbal, A., Brevault, L., Balesdent, M., Talbi, E.-G., and Melab, N. (2019). Bayesian optimization using deep gaussian processes. *arXiv* preprint arXiv:1905.03350.

Homaifar, A., Turner, J., and Ali, S. (1992). The n-queens problem and genetic algorithms. In *Proceedings IEEE Southeastcon*'92, pages 262–267. IEEE.

- Hu, X., Eberhart, R. C., and Shi, Y. (2003). Swarm intelligence for permutation optimization: a case study of n-queens problem. In *Proceedings of the 2003 IEEE Swarm Intelligence Symposium. SIS'03 (Cat. No. 03EX706)*, pages 243–246. IEEE.
- Jones, D. R., Schonlau, M., and Welch, W. J. (1998). Efficient global optimization of expensive black-box functions. *Journal of Global optimization*, 13(4):455–492.
- Kandasamy, K., Dasarathy, G., Schneider, J., and Póczos, B. (2017). Multi-fidelity bayesian optimisation with continuous approximations. In *Proceedings of the 34th International Conference on Machine Learning-Volume 70*, pages 1799–1808. JMLR. org.
- Kirkpatrick, S., Gelatt, C. D., and Vecchi, M. P. (1983). Optimization by simulated annealing. *Science*, 220(4598):671–680.
- Kivinen, J. and Warmuth, M. K. (1997). Exponentiated gradient versus gradient descent for linear predictors. *Information and Computation*, 132(1):1 63.
- Li, L., Jamieson, K., DeSalvo, G., Rostamizadeh, A., and Talwalkar, A. (2017). Hyperband: A novel bandit-based approach to hyperparameter optimization. *The Journal of Machine Learning Research*, 18(1):6765–6816.
- Močkus, J. (1975). On bayesian methods for seeking the extremum. In *Optimization techniques IFIP technical conference*, pages 400–404. Springer.
- Mockus, J. (1994). Application of bayesian approach to numerical methods of global and stochastic optimization. *Journal of Global Optimization*, 4(4):347–365.
- Mukherjee, S., Datta, S., Chanda, P. B., and Pathak, P. (2015). Comparative study of different algorithms to solve n-queens problem. *International Journal of Foundations of Computer Science and Technology*, 5(2):15–27.
- O'Donnell, R. (2014). Analysis of Boolean Functions. Cambridge University Press.
- Oh, C., Tomczak, J., Gavves, E., and Welling, M. (2019). Combinatorial bayesian optimization using the graph cartesian product. In *Advances in Neural Information Processing Systems 32*, pages 2910–2920. Curran Associates, Inc.
- Ostadhossein, A., Rahnamoun, A., Wang, Y., Zhao, P., Zhang, S., Crespi, V. H., and van Duin, A. C. (2017). Reaxff reactive force-field study of molybdenum disulfide (mos2). *The journal of physical chemistry letters*, 8(3):631–640.
- Patra, T. K., Zhang, F., Schulman, D. S., Chan, H., Cherukara, M. J., Terrones, M., Das, S., Narayanan, B., and Sankaranarayanan, S. K. R. S. (2018). Defect dynamics in 2-d mos2 probed by using machine learning, atomistic simulations, and high-resolution microscopy. *ACS Nano*, 12(8):8006–8016.
- Plimpton, S. (1995). Fast parallel algorithms for short-range molecular dynamics. *Journal of Computational Physics*, 117(1):1–19.
- Ricardo Baptista, M. P. (2018). Bayesian optimization of combinatorial structures. In ICML.
- Schäfer, C. (2013). Particle algorithms for optimization on binary spaces. ACM Transactions on Modeling and Computer Simulation (TOMACS), 23(1).
- Sen, R., Kandasamy, K., and Shakkottai, S. (2018). Multi-fidelity black-box optimization with hierarchical partitions. In *International conference on machine learning*, pages 4538–4547.
- Shahriari, B., Swersky, K., Wang, Z., Adams, R. P., and de Freitas, N. (2016). Taking the human out of the loop: A review of bayesian optimization. *Proceedings of the IEEE*.
- Spears, W. M. (1993). Simulated annealing for hard satisfiability problems. In *DIMACS Workshop: Cliques, Coloring, and Satisfiability*, pages 533–557.
- Srinivas, N., Krause, A., Kakade, S. M., and Seeger, M. (2009). Gaussian process optimization in the bandit setting: No regret and experimental design. *arXiv* preprint arXiv:0912.3995.

- Takenaka, Y., Funabiki, N., and Higashino, T. (2000). A proposal of neuron filter: A constraint resolution scheme of neural networks for combinatorial optimization problems. *IEICE Transactions on Fundamentals of Electronics, Communications and Computer Sciences*, 83(9):1815–1823.
- Thompson, W. R. (1933). On the likelihood that one unknown probability exceeds another in view of the evidence of two samples. *Biometrika*, 25(3/4):285–294.
- van der Hoeven, D., van Erven, T., and Kotłowski, W. (2018). The many faces of exponential weights in online learning. In *Proceedings of the 31st Conference On Learning Theory*, volume 75 of *Proceedings of Machine Learning Research*, pages 2067–2092. PMLR.
- Vovk, V. (1998). A game of prediction with expert advice. J. Comput. Syst. Sci., 56(2):153-173.
- Wang, Z., Zoghi, M., Hutter, F., Matheson, D., and De Freitas, N. (2013). Bayesian optimization in high dimensions via random embeddings. In *Twenty-Third International Joint Conference on Artificial Intelligence*.
- Williamson, D. P. and Shmoys, D. B. (2011). The design of approximation algorithms. Cambridge university press.
- Wolsey, L. A. and Nemhauser, G. L. (1999). Integer and combinatorial optimization, volume 55. John Wiley & Sons.
- Y. Hu, J. Hu, Y. X. and Wang, F. (2010). Contamination control in food supply chain. In *Proceedings of the 2010 Winter Simulation Conference*.
- Yoav Freund, R. E. S. (1997). A decision-theoretic generalization of on-line learning and an application to boosting. *Journal of Computer and System Sciences*.

A Extension of Lemma 3.1

The results of Lemma 3.1 can be extended to the general case of Fourier coefficients with arbitrary signs, as follows.

Remark 3. Lemma 3.1 holds for the general case of Fourier coefficients α_i^t with arbitrary signs.

Proof. Following on the idea from van der Hoeven et al. (2018), if $\|\alpha^*\|_1 \leq 1$, then one can always write $\alpha_i^* = \alpha_{i,+}^* - \alpha_{i,-}^*$ where $\sum_{\gamma,i} \alpha_{i,\gamma}^* = 1$ and $\alpha_{i,\gamma}^* \geq 0$. This is because any point inside an ℓ_1 ball is in the convex hull of $\{e_i, -e_i\}_{i \in [d]}$ where e_i are the canonical unit vectors. Therefore to approximate it at any time t during the algorithm with exponential weight update, we assume that we have a set of 2p Fourier coefficients; we consider the monomial terms $+\psi_i(x)$ for the Fourier coefficients $\alpha_{i,+}^t$ as well as the monomial terms $-\psi_i(x)$ for the Fourier coefficients $\alpha_{i,+}^t$. Note that all the coefficients $\alpha_{i,\gamma}^t$, $\forall \gamma \in \{-,+\}$ are non-negative, and that the set of all such coefficients form a distribution, i.e. $\sum_{i,\gamma} \alpha_{i,\gamma}^t = 1$, due to the normalization in Algorithm 1. Therefore, applying Lemma 3.1 to the extended set of Fourier coefficients completes the proof.

B Proof of Theorem 3.2

In the main paper, we used a simulated annealing based acquisition function on the surrogate model $\hat{f}(x)$. This model is very difficult to analyze. Instead, we analyze a more idealized and simpler acquisition function which is

$$x \sim \frac{\exp\left(-\frac{\hat{f}_{\alpha_t}(x)}{T}\right)}{\sum_{x \in \{-1,1\}^d} \exp\left(-\frac{\hat{f}_{\alpha_t}(x)}{T}\right)}$$

where T is the temperature. Let the p.m.f of this acquired sample be $\hat{P}_{\alpha_t}(x)$.

Similarly, if we had access to the actual f, we would be using the acquisition function:

$$x \sim \frac{\exp\left(-\frac{f(x)}{T}\right)}{\sum_{x \in \{-1,1\}^d} \exp\left(-\frac{f(x)}{T}\right)}.$$

Let the p.m.f of this acquired sample be P(x).

Now, we show a result that implies the following under some additional technical condition: *Until the acquisition* function based on \hat{f}_{α_t} yield samples which is close in KL divergence to samples yielded by acquisition function based on f, average $\phi_{t-1} - \phi_t$ (as in Lemma 3.1) is large.

Let $\hat{Z} = \sum_x \exp\left(-\hat{f}_{\alpha_t}(x)/T\right)$ be the partition function. Similarly, let Z be the partition function associated with P(x).

Theorem B.1 (Theorem 3.2 restated). Let $-1 \le \hat{f}_{\alpha_t}(x)$, $f(x) \le 1$. If at any time t, and for a temperature T, we have for some $\epsilon > 0$:

$$|\mathrm{KL}(\hat{P}_{\alpha_t}||P) - \log \frac{Z}{\hat{Z}}| \ge \epsilon,$$

then $\mathbb{E}_{\hat{P}_{\alpha_t}}[\phi_{t+1} - \phi_t] \ge 2\eta \lambda \epsilon^2 T^2 - \eta^2$. Here, KL is defined with respect to \log_e for convenience.

Proof. We have:

$$\epsilon \leq |\mathrm{KL}(\hat{P}_{\alpha_{t}}||P) - \log\left(\frac{Z}{\hat{Z}}\right)| = |\mathbb{E}_{\hat{P}_{\alpha_{t}}}[-\frac{1}{T}(\hat{f}_{\alpha_{t}}(x) - f(x))] + \log\frac{Z}{\hat{Z}}$$

$$-\log\frac{Z}{\hat{Z}}|$$

$$= |\mathbb{E}_{\hat{P}_{\alpha_{t}}}[-\frac{1}{T}(\hat{f}_{\alpha_{t}}(x) - f(x))]|$$

$$\stackrel{a}{\leq} \frac{1}{T}\mathbb{E}_{\hat{P}_{\alpha_{t}}}[|\hat{f}_{\alpha_{t}}(x) - f(x)|]$$

$$\stackrel{b}{\leq} \frac{1}{T}\sqrt{\mathbb{E}_{\hat{P}_{\alpha_{t}}}[|\hat{f}_{\alpha_{t}}(x) - f(x)|^{2}]}$$
(12)

Justifications: (a) Jensen's inequality applied to |x|. (b) Jensen's inequality applied to the function x^2 , i.e $(\mathbb{E}[|X|])^2 \leq \mathbb{E}[X^2]$.

Combined with Lemma 3.1, this implies:

$$\mathbb{E}_{\hat{P}_{\alpha_t}}[\phi_{t+1} - \phi_t] \ge 2\eta \lambda \epsilon^2 T^2 - \eta^2. \tag{13}$$

C Learning Rate in Algorithm 1

In Algorithm 1, we use the anytime learning rate schedule of Gerchinovitz and Yu (2011), which is a decreasing function of time t. The learning rate at time step t is given by:

$$\eta_t = \min\left\{\frac{1}{e_{t-1}}, c\sqrt{\frac{\ln(2\,p)}{v_{t-1}}}\right\},$$
(14)

where $c \stackrel{\Delta}{=} \sqrt{2(\sqrt{2}-1)/(\exp(1)-2)}$ and

$$\begin{split} z_{j,t}^{\gamma} & \stackrel{\Delta}{=} -2\,\gamma\,\lambda\,\ell_t\,\psi_j(x_t) \\ e_t & \stackrel{\Delta}{=} \inf_{k \in \mathbb{Z}} \left\{ 2^k : 2^k \geq \max_{s \in [t]} \max_{\substack{j,k \in [p]\\ \gamma,\mu \in \{-,+\}}} |z_{j,s}^{\gamma} - z_{k,s}^{\mu}| \right\} \\ v_t & \stackrel{\Delta}{=} \sum_{s \in [t]} \sum_{\substack{j \in [p]\\ \gamma \in \{-,+\}}} \alpha_{j,s}^{\gamma} \bigg(z_{j,s}^{\gamma} - \sum_{\substack{k \in [p]\\ \mu \in \{-,+\}}} \alpha_{k,s}^{\mu} z_{k,s}^{\mu} \bigg)^2. \end{split}$$