# Countering hate on social media: Large scale classification of hate and counter speech

Joshua Garland\* Santa Fe Institute Santa Fe, NM 87501 USA joshua@santafe.edu Keyan Ghazi-Zahedi\* Max Planck Institute for Mathematics in the Sciences Inselstrasse 22, 04103 Leipzig, Germany

Jean-Gabriel Young Center for the Study of Complex Systems University of Michigan Ann Arbor, MI 48109, USA

Laurent Hébert-Dufresne Vermont Complex Systems Center University of Vermont Burlington, VT 05405, USA Mirta Galesic Santa Fe Institute Santa Fe, NM 87501 USA

#### Abstract

Hateful rhetoric is plaguing online discourse, fostering extreme societal movements and possibly giving rise to real-world violence. A potential solution to this growing global problem is citizen-generated counter speech where citizens actively engage in hate-filled conversations to attempt to restore civil non-polarized discourse. However, its actual effectiveness in curbing the spread of hatred is unknown and hard to quantify. One major obstacle to researching this question is a lack of large labeled data sets for training automated classifiers to identify counter speech. Here we made use of a unique situation in Germany where self-labeling groups engaged in organized online hate and counter speech. We used an ensemble learning algorithm which pairs a variety of paragraph embeddings with regularized logistic regression functions to classify both hate and counter speech in a corpus of millions of relevant tweets from these two groups. Our pipeline achieved macro F1 scores on out of sample balanced test sets ranging from 0.76 to 0.97-accuracy in line and even exceeding the state of the art. On thousands of tweets, we used crowdsourcing to verify that the judgments made by the classifier are in close alignment with human judgment. We then used the classifier to discover hate and counter speech in more than 135,000 fully-resolved Twitter conversations occurring from 2013 to 2018 and study their frequency and interaction. Altogether, our results highlight the potential of automated methods to evaluate the impact of coordinated counter speech in stabilizing conversations on social media.

# **1** Introduction

Hate speech is a growing problem in many countries [1, 2] as it can have serious psychological consequences [3] and is related to, and perhaps even contributing to, real-world violence [4]. While

<sup>\*</sup>Denotes equal contribution.

censorship can help curb hate speech [5], it can also impinge on civil liberties and might merely disperse rather than reduce hate [6]. A promising approach to reduce toxic discourse without recourse to outright censorship is so-called *counter speech*, which broadly refers to citizens' response to hateful speech in order to stop it, reduce its consequences, and discourage it [7, 8].

It is unknown, however, whether counter speech is actually effective due to the lack of systematic large-scale studies on its impact [9, 10]. A major reason has been the difficulty of designing automated algorithms for discovering counter speech in large online corpora, stemming mostly from the lack of labeled training sets including both hate and counter speech. Past studies that provided insightful analyses of the effectiveness of counter speech mostly used hand-coded examples and were thus limited to small samples of discourse [11–14].

The first step in understanding the effectiveness of counter speech is to classify that speech. We perform the first large scale classification study of hate and counter speech by using a unique situation in Germany, where self-labeling hate and counter speech groups engaged in discussions around current societal topics such as immigration and elections. One is "Reconquista Germanica" (RG), a highly-organized hate group which aimed to disrupt political discussions and promote the right-wing populist, nationalist party Alternative für Deutschland (AfD). At their peak time, RG had between 1,500 and 3,000 active members. The counter group "Reconquista Internet" (RI) formed in late April 2018 with the aim of countering RG's hateful messaging through counter speech and to re-balance the public discourse. Within the first week, approximately 45,000 users joined the discord server where RI was being organized. At their peak, RI had an estimated 62,000 registered and verified members, of which over 4,000 were active on their discord server for the first few months. However, RI has quickly lost a significant amount of active members, splintering into independent though cooperating smaller groups. We collected millions of tweets from members of these two groups and built labeled training set orders of magnitude larger than existing data sets Mathew et al. [11], Wright et al. [13], Ziegele et al. [14], Ziems et al. [15]. By building an ensemble learning system with this large corpus we were able to train highly accurate classifiers which matched human judgment. We were also able to use this system to study more than 130,000 conversations between these groups to begin studying the interactions between counter and hate groups on Twitter—an important first step in studying the impacts of counter speech on a large scale.

# 2 Background and Past Research

# 2.1 Hate and counter speech

There are many definitions of online hate speech and its meaning is developing over time. According to more narrow definitions, it refers to insults, discrimination, or intimidation of individuals or groups on the Internet, on the grounds of their supposed race, ethnic origin, gender, religion, or political beliefs [16, 17]. However, the term online hate speech can also be extended to speech that aims to spread fearful, negative, and harmful stereotypes, call for exclusion or segregation, incite hatred, and encourage violence against a particular group [10, 18–20], be it using words, symbols, images, or other media.

Counter speech entails a citizen generated response to online hate in order to stop and prevent the spread of hate speech, and if possible change perpetrators' attitudes about their victims. Counter speech intervention programs focus on empowering Internet users to speak up against online hate [10]. For instance, programs such as *seriously* [21] and the *Social Media Helpline* [22] help users to recognize different kinds of online hate and prepare appropriate responses. Counter speech is seen as a feasible way of countering online hate, with a potential to increase civility and deliberation quality of online discussions [14, 23].

# 2.2 Classification of Hate and Counter Speech

There has been a lot of work on developing classifiers to detect hate speech online (e.g., [24–37]). Many different learning algorithms have been used to perform this classification, ranging from support vector machines and random forests to convolutional and recurring neural networks [28, 26, 29–31, 33–37]). These algorithms use a variety of feature extraction methods, for example, frequency scores of different n-grams, word and document embeddings [38, 39], sentiment scores [24, 25], part-of-speech scores such as the frequency of adjectives versus nouns used to describe target groups

'othering' language (e.g., 'we' vs. 'them' [26]), and meta-information about the text authors (e.g., keywords from user bios, usage patterns, their connections based on replies, retweets, and following patterns [27]). Zhang and Luo [28] compare several state-of-the art methods for automatic detection of hate speech, including SVM and different implementations of convolutional neural networks (CNN) using word embeddings, on seven different Twitter data sets. The best performing methodology, based on a combination of CNN and gated recurrent networks (GRU), yields macro F1 scores ranging from 0.64 to 0.83. Other promising approaches include an ensemble of different CNNs with different weight initializations proposed by Zimmerman et al. [37], BERT [40], and a multi-view stacked SVM approach proposed by McAvaney et al. [32]. The best results reported for these approaches are achieved by MacAvaney et al. [32] using the hatebase.org database (a set of 24,802 tweets provided by Davidson et al. [41], receiving F1 scores of 0.91 with a neural ensemble and 0.89 using BERT.

Compared to the number of studies investigating automatic detection of online hate, there have been far fewer studies that aim to automatically detect counter speech. One reason for this is the difficulty and subjectivity of automated identification of counter speech [42]. As a result, most past studies use hand-coded examples for this task. For instance, Mathew et al. [12] analyzed more than 9,000 hand-coded counter speech and neutral comments posted in response to hateful YouTube videos. They found that for discriminating counter speech vs. non-counter speech, the combination of tf-idf vectors as features and logistic regression as the classifier performs best, achieving F1 score of 0.73. In another study, Mathew et al. [11] analyzed 1,290 pairs of Twitter messages containing hand-coded hate and counter speech. In this data set, a boosting algorithm based mostly on tf-idf values and lexical properties of tweets performed best, achieving F1 score of 0.77. Wright et al. [13] provide a qualitative analysis of individual examples of counter speech. Ziegele et al. [14] employed 52 undergraduate students to hand-code 9,763 Facebook messages. A study concurrent to ours [15] investigated hate and counter speech in the context of racist sentiment surrounding COVID-19. They hand-coded 2,319 tweets, of which they labeled 678 as hateful, 359 as counter speech, and 961 as neutral. They were able to achieve F1 scores on unbalanced sets of 0.49 for counter and 0.68 for hate.

While extremely useful as a first step in analyzing counter speech, these studies have limited applicability because manual coding of counter speech is costly, hard to scale to the size needed to train sophisticated classifiers, and a task of considerable difficulty for the manual coders.

# **3** Data and Methods

#### 3.1 Data Collection Strategy

To train our classification algorithms, we collected more than 9 million relevant tweets. Of these tweets, we labeled 4,689,294 as originating from a hate account (RG member tweets) and 4,323,881 as originating from a counter speech account (RI member tweets).

We built the initial corpus of hate speech by downloading the complete timelines of 2,120 known members of RG using the Twitter API. We further verified these accounts by ensuring that the names and/or bios of these accounts contained known RG badges (see Supplementary Table S1 for a list of these features) and no known badges of RI. This resulted in more than 4.6 million tweets which most likely contained hateful rhetoric. Of course, not all tweets by these accounts were necessarily hateful messages, but active members of RG used their public accounts to either spread hateful rhetoric, promote alt-right propaganda, or engage in directly hateful speech. Therefore, we considered the tweets sent from these accounts to be largely representative of hateful speech.

Whereas hate accounts were quite abundant and often willing to self identify, RI members proved more challenging to label. We began our search with a hand-curated list of 103 known RI members and scraped the most recent timelines of these limited but known members of RI. This did not give us a large or diverse enough corpus of counter speech; especially since many of these accounts do not solely focus on counter speech. Therefore we also scraped the follower-followee network of these 103 RI members using the Twitter API.

We then constructed a list of potential counter accounts in these networks, including those that appeared in at least 5 of the follower-followee networks of known RI members. This resulted in a list of 70,537 potential accounts engaging in counter speech. From these accounts we retained only those that used language features typical of RI members in their bios (see Table S1 for a list of

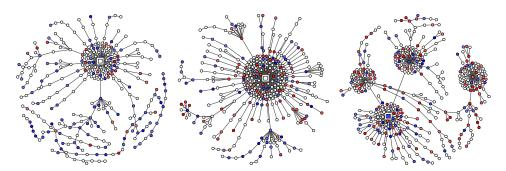


Figure 1: Examples of Twitter conversations (reply trees) with labeled hate (red), counter (blue), and neutral speech (white). The root node is shown as a large square. We used a confidence threshold of  $\gamma = 0.75$  and a panel of 25 experts to classify these tweets, as described later in Section 3.2.1.

these features). We then further restricted these potential accounts by eliminating any users from this subset which contained any RG features. This was an attempt to eliminate troll accounts which had both hate and counter features present in their bios. This process resulted in a total of 1,472 accounts which we labeled as counter accounts.

To build our corpus of counter speech we collected the timelines of each of these accounts if they were publicly available. This resulted in a total of 4,323,881 tweets which had a high probability of containing counter speech. Similarly to hate accounts, and perhaps more so in the case of counter accounts, not all tweets they produced can be considered as counter speech. We handled this challenge directly in the classification pipeline, discussed in Section 3.2.1.

Additionally, we collected 204,544 conversations (reply trees) that grew in response to tweets of prominent accounts engaged in political speech on German Twitter from 2013 to 2018. These included accounts of large news organizations (e.g., faznet, tagesschau, tagesthemen, derspiegel and spiegelonline, diezeit, and zdfheute), well-known journalists and bloggers (e.g., annewilltalk, dunjahayali, janboehm, jkasek, maischberger, nicolediekmann), and politicians (e.g. cem\_oezdemir, c\_lindner, goeringeckardt, heikomaas, olafscholz, renatekuenast), all of which were known to be targets of hate speech. Indeed, the majority of these conversations involve instances of both hate and counter speech. To compare trends in hate and counter speech over time, we focused on 137,725 trees which originated from 11 accounts that contributed trees in at least 69 of 72 possible months throughout the examined period: derspiegel, goeringeckardt, jkasek, olafscholz, regsprecher, zdfheute, c\_lindner, faznet, janboehm, nicolediekmann, and tagesschau. While the 1,062,267 tweets contained in these trees were not used during the classification training pipeline, some of these tweets appeared in RG and RI timelines. As such, care was taken as to not have any classifiers evaluate tweets that were previously seen during training. Figure 1 shows a few example trees labeled using the pipeline described in Section 3.2.

#### **3.2** Classification Pipeline

As is common in the literature [43] we split our classification pipeline into two stages: extraction of features from text, and classification based on those features. Before tweets were used in this pipeline they went through a minor preprocessing stage. All of the text was made lower case, hashtags, usernames e.g., @username, punctuation and "RT:" were all stripped out of the tweet's text. Finally, depending on the model being trained, we removed stop words depending on one of two lists ("heavy" and "light"), or we did not remove any stop words. The "heavy" stop word list eliminated 231 German words based on nltk's German stop word list. The "light" stop word list was based on the heavy list without all words which have been shown to be relevant identifiers in an "us vs. them" discourse [26], e.g., wir, uns, sie (we, us, them). This list eliminated 48 words (see Supplementary Material).

To extract features from each processed timeline tweet, we constructed paragraph embeddings, also known as doc2vec models [38], using the standard gensim implementation [44]. We will refer to a generic doc2vec model as  $\mathcal{M}_{d2v}$ . We performed a parameter sweep following standard practice and the guidelines of [45]. This sweep includes the analysis of several doc2vec parameters e.g, maximum

distance between current and predicted words, "distributed-memory" vs "distributed bag of words" frameworks, and five different document label types, as well as three levels of stop word removal.

The five different document label types were as follows. 1) Each tweet was treated as a single document and labeled with a *unique* label. 2) All tweets by a single *author* used the same document label. This effectively made every tweet by a particular user a single document. These were the more traditional choices for document labeling. We also used three other labels which incorporate the classification stage into the feature development: 3) Each tweet from RG was labeled "hate" and each tweet from RI was labeled "counter", we call this the *group* label. This treats all RG tweets as one document and all RI tweets as another document. While this incorporates the label we care about into the feature development stage it conflates all the tweets into two documents. To avoid this we also trained  $\mathcal{M}_{d2v}$  using multiple label setups. In particular, we trained models where we 4) labeled each tweet using both the author's identifier as well as the group identifier.

Every  $\mathcal{M}_{d2v}$  was trained on five different but partially overlapping training sets (approximately 27% overlap). Each training set included 500,000 randomly selected tweets originating from RG accounts and another 500,000 coming from RI accounts. This produced a balanced training set with 50% hate speech and 50% counter speech. This is important in interpreting our classification results correctly, and avoiding accuracy inflation due to unbalanced sets, an apparent frequent problem with much of the current literature where hate speech is highly under sampled [28, 32]. We refer to these training sets as  $\mathcal{T}_{in,i}$ , to denote the *i*<sup>th</sup> in-sample training set.

Let  $\{\mathcal{M}_{d2v}, \mathcal{T}_{in,i}\}\$  be a trained doc2vec model and the corresponding training set it was trained on. For each tweet  $t_j \in \mathcal{T}_{in,i}$  we use  $\mathcal{M}_{d2v}$  to infer a corresponding feature vector  $x_j \in \mathbb{R}^{300}$ , as  $x_j = \mathcal{M}_{d2v}(t_j)$ . With each tweet mapped to a feature vector we constructed a decision boundary between tweets from RG members and tweets from RI members using regularized logistic regression. In other words, we wrote the likelihood that tweet j is labeled as coming from an RG/RI account as:

$$h_{\theta}(x_j) = g(\theta^T x_j), \qquad g(z) = \frac{1}{1 + e^{-z}}.$$
 (1)

where  $\theta \in \mathbb{R}^{300}$  is the vector of feature weights. Given a set of labels  $\mathcal{L} = \{H, C\}$  for all tweets, we then learned the vector  $\theta$  that best separate the data by minimizing the loss  $-\sum_j \log h_{\theta}(x_j)$  under an  $\ell_2$  regularization constraint  $\frac{1}{\lambda} ||\theta||_2$ , where  $\lambda$  is a fixed regularization parameter. We finally solved for  $\theta$  using the the LBFGS algorithm as implemented in scikit-learn [46].

To evaluate the accuracy of the resulting hypothesis function  $h_{\theta}$  we evaluated its predictive accuracy on an out of sample test set denoted  $\mathcal{T}_{out,i}$ . Each out of sample test set  $\mathcal{T}_{out,i}$  consisted of 50,000 tweets from both groups, chosen at random while ensuring that  $\mathcal{T}_{out,i} \cap \mathcal{T}_{in,i} = \emptyset$ . For each,  $\mathcal{M}_{d2v}$ ,  $h_{\theta}$ ,  $\mathcal{T}_{out,i}$  combination we determined the probability of each class label  $l \in \mathcal{L}$  for each  $t \in \mathcal{T}_{out,i}$ . In particular, for each tweet  $t \in \mathcal{T}_{out,i}$  and each label  $l \in \{H, C\}$  we computed  $h_{\theta}(\mathcal{M}_{d2v}(t)) = p(l|\mathcal{M}_{d2v}(t);\theta)$ , where  $p(l|\mathcal{M}_{d2v}(t);\theta)$  denotes the probability that a tweet t has label l when classified with the feature vector calculated with model  $\mathcal{M}_{d2v}$ . The accuracy of this prediction was then assessed against the known labels.

In addition to logistic regressions, we also used word bias and n-gram based classifiers like those used in [47], as well as xgboost [48] with a variety of parameters. However, in both cases the accuracy was worse (only slightly so for xgboost) than the logistic regression experiments reported in Section 4, so we omit these details for brevity.

#### 3.2.1 An Ensemble Learning Based Classifier

Instead of looking for the single optimal  $(\mathcal{M}_{d2v}, h_{\theta})$  parameterization (which may not exist) we used an ensemble learning approach to classification by constructing a "panel of experts." The panel is comprised of N experts which are defined to be the combination of a feature extraction method  $\mathcal{M}_{d2v}$  as well as a classification or hypothesis function  $h_{\theta}$ . An ensemble learning approach combines multiple hypotheses functions to form a more robust hypothesis jointly which can lead to greater generalizability and increased out-of-sample accuracy.

In this ensemble classification method, each expert is given a tweet in a balanced out-of-sample test set  $\mathcal{T}_{out,i}$  and asked to assign to it a probability that it belongs to each class  $l \in \mathcal{L}$ . For each tweet  $t \in \mathcal{T}_{out,i}$  we computed a hate and counter score,  $S_h$  and  $S_c$  respectively, in the following way:

$$S_h(t) = \frac{1}{N} \sum_{i=1}^{N} \mathcal{E}_i(t; H), \qquad S_c(t) = \frac{1}{N} \sum_{i=1}^{N} \mathcal{E}_i(t; C) = 1 - S_h(t), \tag{2}$$

where  $\mathcal{E}_i(t; l)$  is the probability that expert *i* assigns to label  $l \in \{H, C\}$  for tweet *t*.

For final classification we then defined a "confidence threshold"  $\gamma \in [1/2, 1]$ , and used a confidence voting system with thresholding to assign labels to tweets. If  $S_h(t) > \gamma$  then t is labeled H, and if  $S_c(t) > \gamma$  then t is labeled C. If  $S_c(t)$  and  $S_h(t)$  are both less than the given threshold the tweet is marked as neutral speech and the panel effectively abstains from voting. This results in some tweets which the panel of experts is not confident in either label being unclassified as hate or counter speech. As not every tweet by members of RI and RG are counter or hate speech this allowed the panel not to be forced to label a tweet in one of these two categories. Additionally, note that  $\mathcal{T}_{out,i} \cap \mathcal{T}_{in,j}$  is not empty when  $i \neq j$ . As such, if a tweet appeared in the training set of an expert, we withheld its vote to avoid leaking training data.

#### 3.3 Crowdsourcing

To test whether the automated classifier corresponds to human judgment, we conducted a crowdsourcing study in which 55 human judges evaluated 5000 randomly selected tweets evenly spread across the whole range of scores  $S_h(t) \in [0, 1]$ . Since our corpus mostly contains German tweets, judges were recruited among members of Mechanical Turk who lived in Germany, Austria, or Switzerland. To qualify, they had to complete a relatively difficult German test item taken from a Goethe Institut's test for B1 German level, which asked them to interpret comments of three individuals about violence in video games. Each tweet was evaluated by 3 different judges, and ranked on a scale of 1 to 5, from "very likely counter speech" to "very likely hate speech," with 3 corresponding to neutral content.

# 4 Results

**Classification Results** All combinations of feature extraction models  $\mathcal{M}_{d2v}$  and classification functions  $h_{\theta}$  produced a total of N = 289 possible experts. We found that the top 10 highest performing parameter sets across all five balanced training sets were the same for all  $\mathcal{M}_{d2v}$ . In particular, a maximum distance between the current and predicted word within a sentence of 5, ignoring all words that occurred less than 10 times, and an initial learning rate of 0.025 with a minimum learning rate of 0.00025, resulted in the highest accuracy. Each of these top performing experts were trained for 20 epochs, with a distributed bag-of-words framework. The optimal preprocessing parameters were also the same across the top 10. Each of these used light stop word removal. The optimal document labeling was also the same across these 10 experts, namely the author-group labeling. Recall that this labeling scheme tagged each tweet with the authors' unique identifier as well as the known group identification (RG vs RI). While the top models had the same training parameters aside from  $\lambda$ , the models were trained across 5 different training sets, which led to experts that could differ significantly.

These top 10 experts had individual F1 scores of  $0.755 \pm 0.0012$  on their individual test sets, when forced to make a classification (confidence  $\gamma = 1/2$ ). Taking into account that each  $\mathcal{T}_{out,i}$  was balanced, containing 50,000 hate tweets and 50,000 counter tweets, these F1 scores do not suffer from accuracy inflation that would occur with an unbalanced test set [28, 32]. This result compares well to previous studies that used smaller unbalanced data sets and achieved F1 scores ranging from 0.49 to 0.77 [12, 11, 15].

As mentioned in Section 3, we did not only use experts in isolation, but also in an ensemble learning approach where the experts could vote on the class label for each tweet in a given test set. Due to variations in the training sets and parameters, each expert had a slightly different view of the language, suggesting that combining their knowledge might be beneficial. Using the top 10 experts as a panel, instead of individually as just discussed, we obtained an improved average F1 score across all 5 out-of-sample test sets of  $0.7616 \pm 0.00083$ . Increasing the size of the panel to include the top 25

Results for Top Classifier Overall					•	Results for Panel of Experts				
$\gamma$	Precis.	Recall	F1	Labeled	•	$\gamma$	Precis.	Recall	F1	Labeled
0.50	0.757	0.757	0.757	100.0%		0.50	0.763	0.762	0.762	100.0%
0.65	0.837	0.837	0.837	70.29%		0.65	0.854	0.854	0.854	66.44%
0.75	0.883	0.882	0.882	53.99%		0.75	0.897	0.897	0.897	49.43%
0.85	0.924	0.924	0.924	37.93%		0.85	0.939	0.939	0.939	33.45%
0.95	0.970	0.970	0.970	18.49%		0.95	0.977	0.977	0.977	15.38%

Table 1: Classification scores for the top classifier (left) and a panel of experts using the top 25 experts (right).  $\gamma$  is the confidence threshold, and "Labeled" is the percentage of examples in the test set that are labeled as either hate or counter at a confidence level of  $\gamma$ .

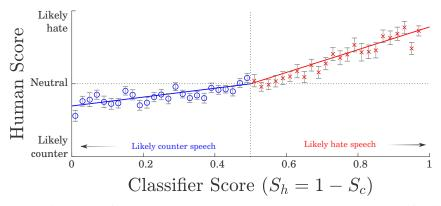


Figure 2: Human judgment of hate and counter speech corresponds to automated classification (panel of 25 experts). Average human judgments of tweets classified as counter speech by our method are shown in blue (left-half), and judgments for tweets classified as hate are shown in red (right-half). Individual human judgments are averaged across bins of width 0.02 of classifier scores for the original tweet. Error bars represent  $\pm$  one standard error.

experts resulted in an average F1 score across the 5 test sets of  $0.7618 \pm 0.0007$ , see Table 1. We used this large panel for all of our subsequent results.

We also obtained improved results when we varied confidence threshold  $\gamma$  and allowed the experts to withhold their vote on contentious tweets. Not surprisingly, we found that increasing the confidence threshold decreased the number of tweets classified as hate or counter speech. However, we also found that this led to an increased overall precision, recall, and F1 score, since the labeled tweets were those for which the panel was more certain (see Table 1).

#### 4.1 Comparison to Human Judgment

Our crowdsourcing results, shown in Figure 2, suggest that our automated classifier aligns well with human judgment. Overall correlation between classifier scores and human judgments was r = 0.94. The correlation was somewhat lower for tweets classified as counter speech (r = 0.75) than for those classified as hate (r = 0.96), indicating that to humans counter speech looks more like a 'neutral' discourse than hate speech does. As expected, classifier scores around 0.5 received intermediate hate scores from human judges as well.

#### 4.2 Tree Coloring and Analysis

We next used our classifier to label out-of-sample conversations (reply trees) related to current societal and political issues on German Twitter between 2013 and 2018. We asked two questions.

First, how do hate and counter speech develop over time? To study this, we calculated the proportion of hate and counter speech of all speech occurring in each month (using  $\gamma = 0.75$ ), as well as the average hate and counter score for all tweets exceeding  $\gamma = 1/2$ . As Figure 3 shows, the proportion

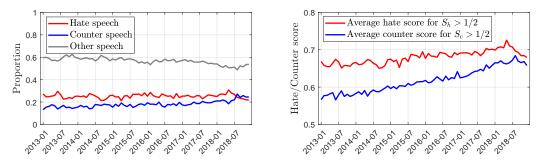


Figure 3: Proportion of hate, counter, and other speech in reply trees from 2013-2018, using a  $\gamma = 0.75$  threshold (left panel), and average hate and counter score of tweets exceeding the  $\gamma = 1/2$  threshold (right panel). After the establishment of RI in April 2018, the proportion of counter speech increases, eventually overtaking hate speech around July 2018, and the ongoing increase in polarization is slowed down as indicated by a decrease in average hate and counter scores.

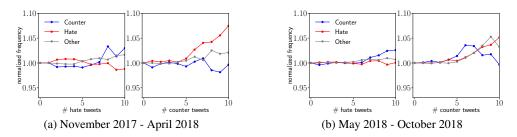


Figure 4: Frequency of hate, counter, and other tweets following a hate (counter) tweet, normalized by the overall frequency of these types of tweets in a tree. Panel (a) shows the 6-months period before the establishment of RI, and panel (b) shows the 6-months period after RI was formed. By comparing the right panels of both (a) and (b), tweets from organized counter speech tend to attract more counter and other speech and attract less hate speech than tweets from non-organized counter speech.

of hate speech was rather stable throughout the examined period, slightly increasing towards the end (red line in the left panel). However, it's extremity was consistently increasing over time (red line in the right panel). The proportion of counter speech was increasing somewhat throughout this period (blue line in the left panel), but its extremity increased quite strongly (blue line in the right panel). A notable change occurred in May 2018, when RI became active: the proportion of counter and other speech increased, and the proportion as well as extremity of hate speech decreased in the following months. This result suggests that organized counter speech can help balance polarized and hateful discourse.

Second, we conducted an initial analyses into how hate and counter speech interact in reply trees. We asked, how do tweets identified as hate or counter speech change the expected frequency of future hate and counter speech in the reply tree? For this analysis, we used reply trees that have at least 10 tweets identified as hate and at least 10 identified as counter speech, using a 70% threshold on scores assigned by a panel of the top 25 experts. We measured the overall frequency of assigned labels in every individual tree, and tracked how this frequency increases or decreases in time as more tweets identified as hate or counter are posted. We compared 6-month periods before and after the establishment of RI. Results are shown in Figure 4. Before RI was founded, Figure 4a, low amount of hate tweets (first panel) somewhat attracted additional hate and suppressed counter speech. However, once many hate tweets were posted, counter speech increased and hate decreased. Similarly, counter tweets (second panel) did not have much effect on hate at first but once there were many counter tweets in a tree they attracted much more hate speech. Importantly, counter speech attracted less hate and stimulated additional counter speech more effectively after RI was formed in April 2018 (Figure 4b). In all time periods, we also found that counter speech tweets were more likely than hate speech to stimulate neutral or unclassified speech; suggesting that counter speech contributed to depolarizing individual discussions.

Taken together, these results suggest that organized counter speech was associated with a more balanced discourse, reflected in an increased proportion of counter speech in discussions and reduced extremity of hate (Figure 3) and counter speech having a strong influence in attracting more counter and neutral speech while not attracting more hate (Figure 4).

# 5 Conclusion

Online hate speech is a problem shared by every social media platform, and yet there are still no clear solutions to this growing problem. A potential solution aimed at returning online discourse to civility is citizen generated counter speech. Until now, studying counter speech and its effectiveness has been limited to small-scale hand-labeled studies. In this paper, we leveraged a unique situation in Germany to perform the first large scale automated classification of counter speech. Our methods provided F1 scores on a balanced set of 500,000 out-of-sample tweets ranging from 0.76 to 0.97 depending on the confidence threshold being used. Beyond accuracy measures, we used crowdsourcing to verify that the conclusions reached by our classifier were in-line with human judgment.

We were able to use this classification algorithm to identify hate and counter speech in over 135,000 fully resolved Twitter conversations from 2013-2018. Our results suggest that counter speech contributed to depolarization of discussions and that organized counter speech by RI might have stimulated further counter speech and attracted less hateful responses. Organized counter speech may therefore be a powerful solution to combating the spread of hate online. We hope that the framework developed in this paper will be a starting point to understand the dynamics between hate and counter speech and help develop actionable strategies.

## Acknowledgments

The authors would like to thank Will Tracy and Santa Fe Institute's Applied Complexity team for support and resources throughout this project. J.G. was partially supported by an Omidyar and an Applied Complexity Fellowship at the Santa Fe Institute. J.-G.Y. was supported by a James S. McDonnell Foundation Postdoctoral Fellowship Award. L.H.-D. was supported by Google Open Source under the Open-Source Complex Ecosystems And Networks (OCEAN) project. Any opinions, findings, and conclusions or recommendations expressed in this material are those of the authors and do not necessarily reflect the views of Google Open Source. M.G. was partially supported by nsf-drms 1757211.

## References

- [1] Chara Bakalis. Cyberhate: An issue of continued concern for the council of Europe's anti-racism commission. Council of Europe, 2015.
- [2] James Hawdon, Atte Oksanen, and Pekka Räsänen. Exposure to online hate in four nations: A cross-national consideration. *Deviant Behav.*, 38(3):254–266, 2017.
- [3] Atte Oksanen, Markus Kaakinen, Jaana Minkkinen, Pekka Räsänen, Bernard Enjolras, and Kari Steen-Johnsen. Perceived societal fear and cyberhate after the November 2015 paris terrorist attacks. *Terror. Political Violence*, pages 1–20, 2018.
- [4] Karsten Müller and Carlo Schwarz. Fanning the flames of hate: Social media and hate crime. SSRN:3082972, 2019.
- [5] Amalia Álvarez-Benjumea and Fabian Winter. Normative change and culture of hate: An experiment in online environments. *Eur. Sociol. Rev.*, 34(3):223–237, 2018.
- [6] Eshwar Chandrasekharan, Umashanthi Pavalanathan, Anirudh Srinivasan, Adam Glynn, Jacob Eisenstein, and Eric Gilbert. You can't stay here: The efficacy of Reddit's 2015 ban examined through hate speech. In *Proceedings of the ACM on Human-Computer Interaction*, volume 1, pages 1–22, 2017.
- [7] S Benesch, D Ruths, KP Dillon, H M Saleem, and L Wright. Considerations for successful counterspeech, 2016. URL https://https://dangerousspeech.org/ considerations-for-successful-counterspeech/.

- [8] Diana Rieger, Josephine B Schmitt, and Lena Frischlich. Hate and counter-voices in the internet: Introduction to the special issue. *SCM Stud. Commun. Media*, 7(4):459–472, 2018.
- [9] Hannah Gaffney, David P Farrington, Dorothy L Espelage, and Maria M Ttofi. Are cyberbullying intervention and prevention programs effective? A systematic and meta-analytical review. *Aggress. Violent Behav.*, 45:134–153, 2019.
- [10] Iginio Gagliardone, Danit Gal, Thiago Alves, and Gabriela Martinez. *Countering online hate speech*. Unesco Publishing, 2015.
- [11] Binny Mathew, Navish Kumar, Pawan Goyal, and Animesh Mukherjee. Analyzing the hate and counter speech accounts on Twitter. *arXiv:1812.02712*, 2018.
- [12] Binny Mathew, Punyajoy Saha, Hardik Tharad, Subham Rajgaria, Prajwal Singhania, Suman Kalyan Maity, Pawan Goyal, and Animesh Mukherjee. Thou shalt not hate: Countering online hate speech. In *Proceedings of the International AAAI Conference on Web and Social Media*, volume 13, pages 369–380, 2019.
- [13] Lucas Wright, Derek Ruths, Kelly P Dillon, Haji Mohammad Saleem, and Susan Benesch. Vectors for counterspeech on Twitter. In *Proceedings of the first workshop on abusive language online*, pages 57–62, 2017.
- [14] Marc Ziegele, Pablo Jost, Marike Bormann, and Dominique Heinbach. Journalistic countervoices in comment sections: Patterns, determinants, and potential consequences of interactive moderation of uncivil user comments. SCM Stud. Commun. Media, 7(4):525–554, 2018.
- [15] Caleb Ziems, Bing He, Sandeep Soni, and Srijan Kumar. Racism is a virus: Anti-asian hate and counterhate in social media during the COVID-19 crisis. arXiv:2005.12423, 2020.
- [16] Catherine Blaya. Cyberhate: A review and content analysis of intervention strategies. Aggress. Violent Behav., 45:163–172, 2019.
- [17] Anne Weber. Manual on hate speech. Council Of Europe, 2009.
- [18] Youtube: Hate speech policy, 2019. URL https://support.google.com/youtube/ answer/2801939.
- [19] Twitter: Hateful conduct policy, 2019. URL https://help.twitter.com/en/ rules-and-policies/hateful-conduct-policy.
- [20] Facebook: Hate speech, 2019. URL https://www.facebook.com/communitystandards/ hate\_speech.
- [21] Seriously, 2019. URL http://www.www.seriously.org.
- [22] Social media helpline, 2019. URL https://socialmediahelpline.com/ counterspeech-dos-and-donts-for-students/.
- [23] Jürgen Habermas. Between facts and norms: Contributions to a discourse theory of law and democracy. John Wiley & Sons, 2015.
- [24] Éloi Brassard-Gourdeau and Richard Khoury. Impact of sentiment detection to recognize toxic and subversive online comments. *arXiv:1812.01704*, 2018.
- [25] Pete Burnap, Omer F Rana, Nick Avis, Matthew Williams, William Housley, Adam Edwards, Jeffrey Morgan, and Luke Sloan. Detecting tension in online communities with computational Twitter analysis. *Technol. Forecast. Soc. Change*, 95:96–108, 2015.
- [26] Pete Burnap and Matthew L Williams. Us and them: identifying cyber hate on Twitter across multiple protected characteristics. *EPJ Data science*, 5(1):11, 2016.
- [27] Manoel Horta Ribeiro, Pedro H Calais, Yuri A Santos, Virgílio AF Almeida, and Wagner Meira Jr. Characterizing and detecting hateful users on Twitter. In *Twelfth international AAAI* conference on web and social media, 2018.

- [28] Ziqi Zhang and Lei Luo. Hate speech detection: A solved problem? the challenging case of long tail on Twitter. *Semantic Web*, 10(5):925–945, 2019.
- [29] Cristina Bosco, Dell'Orletta Felice, Fabio Poletto, Manuela Sanguinetti, and Tesconi Maurizio. Overview of the evalita EVALITA hate speech detection task. In EVALITA 2018-Sixth Evaluation Campaign of Natural Language Processing and Speech Tools for Italian, volume 2263. CEUR, 2018.
- [30] Ona de Gibert, Naiara Perez, Aitor García-Pablos, and Montse Cuadros. Hate speech dataset from a white supremacy forum. In *Proceedings of the 2nd Workshop on Abusive Language Online (ALW2)*, pages 11–20. Association for Computational Linguistics, 2018.
- [31] Rohan Kshirsagar, Tyus Cukuvac, Kathleen McKeown, and Susan McGregor. Predictive embeddings for hate speech detection on Twitter. In *Proceedings of the 2nd Workshop on Abusive Language Online (ALW2)*, pages 26–32. Association for Computational Linguistics, 2018.
- [32] Sean MacAvaney, Hao-Ren Yao, Eugene Yang, Katina Russell, Nazli Goharian, and Ophir Frieder. Hate speech detection: Challenges and solutions. *PLOS ONE*, 14(8), 2019.
- [33] Shervin Malmasi and Marcos Zampieri. Challenges in discriminating profanity from hate speech. J. Exp. Theor. Artif. Intell., 30(2):187–202, 2018.
- [34] Georgios K Pitsilis, Heri Ramampiaro, and Helge Langseth. Effective hate-speech detection in Twitter data using recurrent neural networks. *Appl. Intell.*, 48(12):4730–4742, 2018.
- [35] Areej Al-Hassan and Hmood Al-Dossari. Detection of hate speech in social networks: a survey on multilingual corpus. In 6th International Conference on Computer Science and Information Technology, 2019.
- [36] Bertie Vidgen and Taha Yasseri. Detecting weak and strong islamophobic hate speech on social media. J. Inf. Technol. Politics, 17(1):66–78, 2020.
- [37] Steven Zimmerman, Udo Kruschwitz, and Chris Fox. Improving hate speech detection with deep learning ensembles. In *Proceedings of the Eleventh International Conference on Language Resources and Evaluation (LREC 2018)*, 2018.
- [38] Quoc Le and Tomas Mikolov. Distributed representations of sentences and documents. In *International conference on machine learning*, pages 1188–1196, 2014.
- [39] Jeffrey Pennington, Richard Socher, and Christopher D Manning. Glove: Global vectors for word representation. In *Proceedings of the 2014 conference on empirical methods in natural language processing*, pages 1532–1543, 2014.
- [40] Jacob Devlin, Ming-Wei Chang, Kenton Lee, and Kristina Toutanova. BERT: Pre-training of deep bidirectional transformers for language understanding. In *Proceedings of NAACL-HLT* 2019, pages 4171—4186, 2019.
- [41] Thomas Davidson, Dana Warmsley, Michael Macy, and Ingmar Weber. Automated hate speech detection and the problem of offensive language. In *Eleventh international AAAI conference on Web and social media*, 2017.
- [42] George Kennedy, Andrew McCollough, Edward Dixon, Alexei Bastidas, John Ryan, Chris Loo, and Saurav Sahay. Technology solutions to combat online harassment. In *Proceedings of the first workshop on abusive language online*, pages 73–77, 2017.
- [43] Anna Schmidt and Michael Wiegand. A survey on hate speech detection using natural language processing. In Proceedings of the Fifth International Workshop on Natural Language Processing for Social Media, pages 1–10, 2017.
- [44] Radim Řehůřek and Petr Sojka. Software framework for topic modelling with large corpora. In Proceedings of the LREC 2010 Workshop on New Challenges for NLP Frameworks, pages 45–50, Valletta, Malta, 2010. ELRA.

- [45] Jey Han Lau and Timothy Baldwin. An empirical evaluation of doc2vec with practical insights into document embedding generation. In *Proceedings of the 1st Workshop on Representation Learning for NLP*, pages 78–86. Association for Computational Linguistics, 2016.
- [46] F. Pedregosa, G. Varoquaux, A. Gramfort, V. Michel, B. Thirion, O. Grisel, M. Blondel, P. Prettenhofer, R. Weiss, V. Dubourg, J. Vanderplas, A. Passos, D. Cournapeau, M. Brucher, M. Perrot, and E. Duchesnay. Scikit-learn: Machine learning in Python. *J. Mach. Learn. Res.*, 12:2825–2830, 2011.
- [47] Sylvia Jaki and Tom De Smedt. Right-wing German hate speech on Twitter: Analysis and automatic detection. *arXiv:1910.07518*, 2019.
- [48] Tianqi Chen and Carlos Guestrin. xgboost: A scalable tree boosting system. In Proceedings of the 22nd ACM SIGKDD international conference on knowledge discovery and data mining, pages 785–794, 2016.

# **Supplementary Materials**

## Light stop word list

als, also, am, an, auf, aus, bei, bis, da, damit, dann, das, daß, dass, dem, den, der, des, die, dies, ein, eine, ei, nem, einen, einer, einige, einigem, einigen, einiger, einiges, es, im, in, ins, ob, oder, so, sondern, um, und, unter, vom, von, vor, zu, zum, zur'

# **Supplementary Tables**

	Reconquista Germanica	Reconquista Internet
Members Identified Num. of Tweets	2,120 4,689,294	1,472 4,323,881
Bio Features	X, QFD, )))NAME(((, #shadowbanned, Böhm Liste, gab.ai, #ichbineinnazi	#FBPE, MInT, (((NAME))), 87%, <b>O</b> , #wirsindmehr, #noAfD, #noNazis, #EUFirst, #FBR, #OneWorld

Table S1: Summary statistics and features of Reconquista Germanica and Reconquista Internet.