Strategy dependent learning activity in cyclic dominant systems

Attila Szolnoki^a, Xiaojie Chen^b

^aInstitute of Technical Physics and Materials Science, Centre for Energy Research, Hungarian Academy of Sciences, P.O. Box 49, H-1525 Budapest, Hungary

^bSchool of Mathematical Sciences, University of Electronic Science and Technology of China, Chengdu 611731, China

Abstract

The prototype of a cyclic dominant system is the so-called rock-scissors-paper game, but similar relation among competing strategies can be identified in several other models of evolutionary game theory. In this work we assume that a specific strategy from the available set is reluctant to adopt alternative states, hence the related learning activity is reduced no matter which other strategy is considered for adoption. Paradoxically, this modification of the basic model will primarily elevate the stationary fraction of another strategy who is the virtual predator of the one with reduced learning activity. This general reaction of the studied systems is in agreement with our understanding about Lotka-Volterra type cyclic dominant systems where lowering the invasion rate between a source and target species promotes the growth of former population. The observed effect is highly non-linear because the effective invasion rates between strategies may depend sensitively on the details of the actual model.

Keywords: cyclic dominant strategies, learning activity, social dilemmas

1. Introduction

Cyclic dominant relation among competing species is a well-known and frequently quoted mechanism when we want to understand the diversity of species in a living system which evolves under the rule of Darwinian selection principle [1, 2, 3, 4, 5, 6, 7, 8]. In the simplest and highly simplified case a species A dominates species B, but he latter outperforms species C. More interestingly, species C invades species A, which establishes a fine balance among all participants. This relation is in the heart of the celebrated rock-scissors-paper (RSP) game, which was identified in many biological and social systems, ranging from interaction between bacterias [9, 10, 11], plants [12], animals [13, 14, 15], and even humans [16, 17, 18, 20, 21, 19].

A seemingly surprisingly consequence of the nontransitive dynamics is when the invasion rates between species are unequal. Here a lowered invasion rate by one species results in a decreased stationary fraction of the species that invades it. As a consequence, due to odd number of species in the loop, by lowering the invasion rate of a species will increase its fraction in the population [22, 23].

Before we proceed, we should note that the men-

Preprint submitted to Chaos Solitons and Fractals

tioned non-transitive relation between competing partners may emerge in other types of evolutionary game models, too [24, 25, 26, 27, 28, 29, 30, 31, 32]. For instance, by introducing voluntary participation into the classic public goods game we can observe an RSP-type cycle among cooperators, defectors, and loners [33]. But similar phenomenon can also be identified in the simplest prisoner's dilemma game [34]. There are other examples of more complex models as well where the relation of strategies is less obvious, but the collective behavior of spatial setting results in similar propagating fronts patterns we have already observed for RSP game. Beside the obvious parallel to the latter, however, there is a significant difference in the lastly mentioned evolutionary game models. In particular, staying at the simplest prisoner's dilemma extended by loner strategy, a cooperator agent may adopt not just defector, but also loner strategy during an elementary step. In this way there is no a one-way flow of invasion among strategies that we experienced for RSP-game.

In the following we explore the possible consequence of modified invasion rates in these models where there is bidirectional adoption between competing strategies. Technically it can be done in the simplest way if we introduce a strategy-dependent learning activity. More precisely, we assume that a player who posses one of the strategies are reluctant to change their states and the usual payoffdifference driven adoption probability is multiplied by a constant factor to them. Our primary interest is to check how this intervention into the dynamical rule changes the stationary fractions of strategies.

In the next section we define the general scheme that is applied to specific models. After we study in detail the consequences for three previously suggested models where non-transitive relations were identified. Last we conclude with the summary of the results and a discussion of their implications.

2. Strategy-dependent learning activity in cyclically dominant systems

According to the general setup, we have at least three competing strategies who invade each other in a cyclic manner. This non-transitive relation between S_1, S_2 , and S_3 strategies is marked by a blue arrow in Fig. 1. According to the broadly accepted dynamical rule a player y having strategy s_y adopts the strategy of a neighboring player x who has s_x strategy with a probability driven by the payoff difference of the mentioned players:

$$\Gamma(s_x \to s_y) = [1 + \exp(\Pi_{s_y} - \Pi_{s_x})/K]^{-1}.$$
 (1)

Here Π_{s_x} and Π_{s_y} are the payoff values of related players who collected it by playing the actual game with their neighbors. Furthermore K noise parameter quantifies a certain level of uncertainty in strategy adoptions in a way that it is likely to adopt the strategy of a player who has higher payoff value, but the reversed process may also happen with a low probability.

As we have already stressed in the introduction, strategy invasion may happen in both directions between competing strategies that is a fundamental difference from the classic RSP game. Furthermore, we assume that players, having a specific strategy, are reluctant to change their state. In the mentioned plot S_3 denotes this specific strategy. Accordingly, a player having S_3 strategy adopts an alternative strategy with a probability $w_l \cdot \Gamma$, where Γ is the payoff difference driven adoption rate while $0 < w_l \leq 1$ represents the learning activity of players following strategy S_3 . This intervention into the microscopic rule is marked by dashed arrows in Fig. 1.

For easier reference in the relation of S_2 and S_3 we will call S_2 as a "predator" and S_3 as a "prey" strategy because in most of the cases S_2 invades S_3 . But we highlight that the direction of this invasion is not exclusive. Furthermore we note that the reduced learning activity players with S_3 strategy is also valid between S_1 and S_3 strategy invasion that is marked by dashes arrows in the mentioned plot.

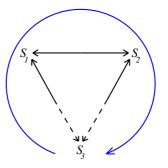


Figure 1: General scheme of the model modification. In the basic model three strategies compete where there is an effective cyclic dominance between them, as signed by a blue arrow. In particular S_1 invades S_2 , who invades S_3 , while the latter invades S_1 . In the modified model S_3 will adopt an external strategy with a reduced probability. This is marked by dashed arrows in the plot.

In the following we revisit three previously studied models where an effective cyclic dominance was revealed among the strategies who evolve according to an evolutionary game theory rule. In every case we briefly summarize the relation of competing strategies and explore the possible consequence of modified dynamical rule on the stationary fractions of competitors. Notably, the game is played on a square grid, but the results remain intact if we apply alternative interaction graphs. For proper comparison with previous results we apply K = 0.1value for all discussed cases, but naturally our observations are not restricted to this noise level. Further details of Monte Carlo simulations including system sizes, relaxation and measuring time will be specifically provided to each case.

2.1. Case study 1: Prisoner's dilemma with loners

We first consider the traditional prisoner's dilemma game where beside cooperator (C) and defector (D) strategies loners (L) are also involved [34]. The payoff of the mentioned strategies is

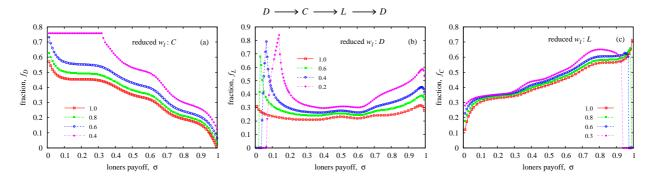


Figure 2: Improvement of "predator" strategy in dependence of loner's payoff at T = 1.1 in prisoner's dilemma game where cooperators and defectors compete with loners. The applied w_l learning activities for a specified strategy are marked in the figure legends. For example in panel (a) cooperators are forced to adopt external strategies with lower probabilities. As a response, the fraction of defectors increases as we decrease the value of w_l . The upper plot marks the ranks of strategies, where defectors beat cooperators who beat loners, etc. We note that the improvement of predator strategy is only valid if the three-strategy state is maintained. At small σ in panel (b) or at large σ in panel (c) the system leaves the cyclically dominant solution.

In this model beside the temptation to defect (T) the key parameter is σ that determines a loner's and its partner's payoff. According to previous observations the presence of risk averse loners introduce a cyclic dominance among competitors which help the system to avoid the expected tragedy of the commons state. More precisely, while defectors do better than cooperators, but they are unable to exploit loners. On the other hand, cooperators can help each other better than loners, which establishes the mentioned non-transitive relation.

When we apply a reduced learning activity to players who carry a specific strategy then the stationary faction of competing strategies change. In Figure 2 we have summarized the most important effects where each panel shows the consequence when a certain strategy is "protected" by a lowered invasion rate. For example in panel (a) cooperators are reluctant to change, still the most rewarded players are defectors, who are the "predators" of Cstrategy in the cyclic loop. The figure shows the stationary fraction in dependence of loner's payoff for different strategy learning activity as indicated in the legend, where the largest change can be observed for small w_l values. Notably, neither f_C nor f_L growth in response to lower w_l values of cooperators. Actually, the opposite is true, the fractions of the mentioned strategies decrease due to the conservation law of total strategy number.

Similar behavior can be seen in panel (b) where defectors are reluctant to change, but loners enjoy this intervention into the model dynamics. Here, at low σ values we can see that the described increment of f_L is not valid anymore, but this is because the system leaves the three-strategy state at this parameter value. Consequently the argument, which is based on the cyclic loop of ranks, cannot be applied anymore. In the last panel loners adopts external strategy with a lowered probability that elevates the general cooperation level. But this effect vanishes at large σ values when the cyclically dominant solution is not valid anymore.

For the requested accuracy of data we have used $L \times L = 800 \times 800$ system size where $4 \cdot 10^5$ Monte Carlo steps (MCS) were applied to reach the stationary state at a given parameter value and we averaged stationary data over another $6 \cdot 10^5 MCSs$.

In Fig. 3 we have plotted the mentioned "predator" strategy fractions for the three different cases as a function of w_l value. All curves indicate clearly that the portion of "predator" strategy increases continuously by lowering the w_l of "prey" strategy. This observation is valid until the three-strategy solution remains stable. The latter is not fulfilled at low w_l values for f_D curve where loners die out and cooperators and defectors coexist. Notably the applied T = 1.1 value would be too high for their coexistence in the traditional model, but the lowered w_l value shifts the balance for the benefit of cooperator strategy.

Summing up, in the simplest evolutionary game theory model where the applied payoff values indi-

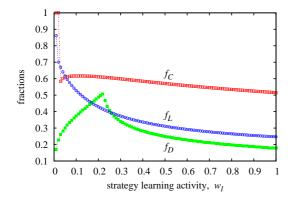


Figure 3: Stationary fraction of "predator" strategies in dependence of the learning activity of their related "prey" strategies. It is a general phenomenon that a lower w_l of "prey" strategy results in a higher stationary fraction of its "predator" strategy if the system remains in the three-strategy cyclically dominant solution. If it is not fulfilled then a two-strategy solution is still possible, as it is illustrated for f_D curve at small w_l values. The cost of loners is $\sigma = 0.7$ for f_C , 0.8 for f_L , and 0.85 for f_D curve while T = 1.1 for all cases.

cate a cyclic loop among competing strategies the introduction of reduced strategy learning activity results in a similar system reaction we previously observed for the traditional RSP model where invasion was only possible in a directed way.

2.2. Case study 2: Conditional cooperators and defectors with deceitful defectors

In our next example we stay at prisoner's dilemma game but introduce more sophisticated strategies [35]. Here, beside pure defectors (D) we have conditional cooperators (C) who successfully detect defection with probability p and avoid being exploited. As a tactical response, we allow some defectors to hide their proper face and deceive cooperator players. They are called deceitful defectors (X) who can still exploit cooperator mates. Of course there is no free lunch, hence deceitful strategy should bear an extra cost of successful hide. The applied payoff matrix is the following:

	D	C	X
D	0	0	0
C	0/S	1	S
X	$-\gamma$	$(T - \gamma)$	$-\gamma$

where γ denotes the mentioned extra cost for strategy X, while T (temptation to defect) and S (sucker's payoff) are the usual free parameters of the traditional prisoner's dilemma game. For the proper comparison with previous results, but without loosing generality, we apply T = 1.3 and S = -0.3 in the following. Importantly, a cooperator successfully recognizes pure defectors with probability p, hence in this case the zero value is used in the second row, first column when a C player meets with a D player. With probability 1 - p, however, a C player fails to uncover bad intention, hence the usual S value should be considered.

A previous work revealed that the mentioned strategies are capable to form a cyclically dominant loop if the detecting probability p is not too small and the cost of hiding γ is not too large. [35]. An interesting observation was that deceitful behavior fares better if it is costly, which was an excellence consequence of cyclically dominant ranks of the mentioned strategies. In particular, the increased γ value would be believed to weaken strategy X, still the biggest looser is its "predator" strategy, which is D. Indeed, in this model at reasonably high p value conditional cooperators outperform pure defectors who dominate deceitful defectors who should bear the extra cost. But the latter pays when an X player meets with a C player.

In our present work we study how the mentioned cyclic loop influences the stationary fractions of strategies when one of them is technically "strengthened" by a smaller transition rate. According to the naïve expectation a reduced learning activity helps these players to keep their strategies longer hence a time average of their fractions will grow. As we will demonstrate, however, this is not the case and the observed behavior is strongly related to the non-transitive ranks of competitor strategies.

But before we proceed we clarify the technical details of simulations. Again, for proper comparison we applied square grid interaction topology with $L \times L = 3000 \times 3000$ system size, where typically $5 \cdot 10^5 MCS$ s were applied for relaxation, but conceptually similar behavior can be also observed in other graphs. Notably, the unusual large system size was necessary to reach the proper cyclically dominant solution from a random initial condition at every parameter values.

Our key observations are summarized in Fig. 4, where we plotted how the frequency of the specific "predator" strategy changes in dependence of hiding cost γ when the related "prey" strategy uses a reduced learning activity. As for the previous model, on the top of this figure we have displayed the proper ranks of strategies. Based

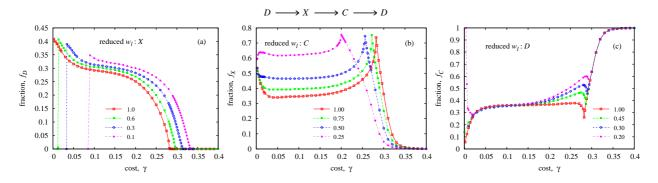


Figure 4: Improvement of "predator" strategy as a function of cost of deceitful defectors. In this model pure defectors (D), conditional cooperators (C), and deceitful defectors (X) compete. The latter has to bear an extra cost γ to hide its proper strategy. The ranks of strategies are indicated on the top of the plot. Similarly to the previous model the "predator" strategy enjoys the reduced learning activity of related "prey" strategy. The latter strategy is marked in every panel. The enhanced "predator" abundance remains valid until the system remains in the three-strategy state, where cyclic dominance is maintained. Parameters are T = 1.3, S = -0.3, and p = 0.8 where the latter is the probability that a conditional cooperator correctly identifies pure defectors and avoid being exploited by them.

on this it becomes clear why a reduced learning activity supports primarily the related "predator" strategy even if this decreased invasion rate is applied for both directions of other external strategies. This symmetry, however, which was highlighted by dashed arrows in Fig. 1, becomes marginal in the presence of cyclic loop. The latter is proved to be so strong circumstance that we practically observe similar system reaction to those were previously reported for uni-directional invasions in the framework of *RSP* game.

In particular, as it is shown in panel (a), when deceitful defectors are supported by keeping their state via reduced w_l , then the fraction of pure defectors will increase significantly. Similarly, panel (b) illustrates that the unambiguous victor of reduced learning activity of cooperators is deceitful defectors. This effect becomes invalid only for high $\gamma \cos t$ values where the system leaves the cyclically dominant three-strategy solution and only conditional cooperators coexist with deceitful defectors. Last, panel (c) shows the system reaction when defectors adopts other strategies with reduced probability. Here the increment of conditional cooperators seem to be modest, but our goal was to present results obtained at identical p value for all panels. Indeed, higher growth of f_C can be observed at other parameter values.

Our next plot, shown in Fig. 5, illustrates how the frequency of "predator" strategy changes as we decrease the learning activity of "prey" strategy. This behavior is in agreement with the one we previously observed for the other model. More precisely, the more we "support" a prey strategy to keep its state, the better is for the related "predator" partner. Hence lower w_l is beneficial for involved "predators" except the small w_l interval where the system evolves to a non-cyclical solution. The message, however, is clear: even if we apply more sophisticated strategies in the original prisoner's dilemma, if a closed loop of ranks emerges then we can observe system reaction similar to the simplest RSPgame.

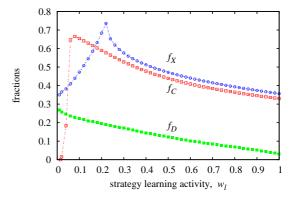


Figure 5: Stationary fraction of "predator" strategies in dependence of the learning activity of their related "prey" strategies in the conditional cooperator – deceitful defector model. Similarly to the previous model lower w_l of "prey" strategy provides a higher stationary fraction for its "predator" strategy until the three-strategy cyclically dominant solution remains stable. The extra cost of deceitful defectors is $\gamma = 0.28$ for f_C , and for f_D , while $\gamma = 0.15$ for f_X . Other parameters are T = 1.3, S = -0.3, and p = 0.8.

2.3. Case study 3: Multi-cycles with informed strategies

Our last example is related to a system where more than three strategies are available, and not only one, but two independent solutions possess cyclic loop [36]. Here, beside unconditional cooperators (C) and unconditional defectors (D) we have the so-called informed strategies who make special effort to explore others intention or hide their real goal. In particular, informed cooperators (I_C) are capable to recognize correctly a partner's intention and cooperate with other cooperators while avoid being exploited by all types of defectors. Consequently, its appropriate defector version, called as informed defector (I_D) , can only deceive unconditional cooperators. These two strategies make a special effort for additional information, which fact is considered via an extra cost. The corresponding payoff matrix is

	C	D	I_C	I_D
C	R	S	R	S
D	T	P	0	P
I_C	$R-\epsilon$	$-\epsilon$	$R-\epsilon$	$-\epsilon$
I_D	$T - \epsilon$	$-\epsilon$	$-\epsilon$	$-\epsilon$

Here ϵ denotes the mentioned extra cost for additional information while the rest of parameters are identical those of the traditional prisoner's dilemma game. One may claim some conceptual parallel with the model discussed in previous case study, but here we have a significantly richer system behavior. More precisely, two independent solutions may emerge which are characterized by a closed loop of strategy rank. For example, a solution with the effective invasion $I_C \rightarrow D \rightarrow C \rightarrow I_C$ and an alternative triplet with the directed loop of $I_C \to I_D \to C \to I_C$ can also be detected. Notably, these triplets behave as a defensive alliance against an external strategy. For example, if a player of I_C attacks a pure cooperator or defector player of $(I_C + D + C)$ triplet then I_C is capable to invade the external aggressor.

Interestingly, the outcome of the battle of these triplets depends on how intensive the invasion flow within a certain triplet. For example, if the strategy exchange within the $(I_C + D + C)$ loop is faster than the average invasion rate within the $(I_C + I_D + C)$ loop than the former alliance prevails [36]. This is a general phenomenon of models where strategy alliances compete in a multi-state system [37, 38, 39, 40].

Next we explore the possible consequence of a strategy-dependent learning activity where the referred strategy may be member of two competing loops. To allow the proper comparison with previous results we follow earlier parametrization, namely T = 1 + r, S = -r, R = 1, while P = -p. In this way parameter r denotes the strength of the dilemma and the measure of p allows different alliances to dominate the system. Furthermore the applied additional cost of informed strategies was fixed at $\epsilon = 0.3$. During the simulations we have used lattice size up to 4000×4000 to obtain the reliable solution that is valid in the large-size limit. The applied typical relaxation time was between $10^5 - 10^6 MCSs$.

We first present results obtained in the light punishment (p = 0.3) region where normally (D + C + C) I_C) alliance dominate. The results, summarized in Fig. 6, are in excellent agreement with the behavior we have observed for simpler systems previously. Namely, in every cases when the learning activity of a specific strategy is modified then the fraction of related "predator" strategy growths independently of the strength of dilemma. In particular strategy Cbenefits from reduced w_l of I_C , shown in panel (a). In the next panel D enjoys the lowered learning activity of strategy C, and finally I_C gains from the low w_l values of D players. Evidently the measure of enhanced frequency of the specific "predator" strategy depends sensitively on the strength of dilemma (r) and the actual pair of "predatorprev" interaction. For example, we have to decrease w_l to low values to present visible improvement of I_C , while to increase f_D was already feasible even at much significantly higher w_l values of strategy D. It is because the effective invasion rate between strategies depends not only the learning activity, but also on the highly non-linear payoff difference of competing partners.

To close our last case study we present results obtained at harsh punishment value where the other triplet dominates in the original model. Based on our previous experience with simpler systems and the low-punishment version of present model, the results summarized in Fig. 7 are in comforting agreement with our expectation. Namely, the argument that is built on "predator–prey" relation of strategy pairs originated from cyclic dominance is so strong ingredient of the model that overcomes any other details of dynamical rule change. That is even if the intervention onto the learning activity ensures a symmetrical change toward both direc-

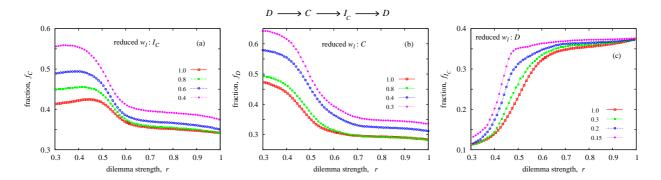


Figure 6: Improvement of "predator" strategy as a function of dilemma strength in the model where pure cooperator and defector strategies compete with informed cooperators. The ranks of strategies are indicated on the top of the plot, while the applied w_l values are denoted in the legend. All panels illustrate clearly that the impact of reduced learning activity on the abundance of "predator" strategy is a general phenomenon. The value of punishment is P = -0.3, while the additional cost of informed cooperators is $\epsilon = 0.3$ for all cases.

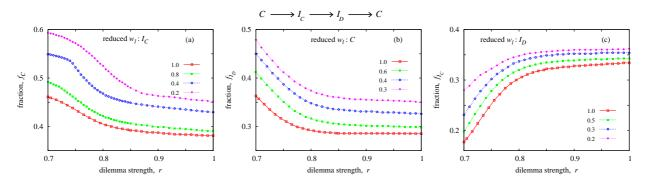


Figure 7: Improvement of "predator" strategy as a function of dilemma strength in the model where both pure and informed strategies are present. Here the value of punishment is P = -0.7 which allows another cyclically dominant solution to emerge. The involved strategies and their ranks are indicated on the top of the plot. As usual, the applied w_l values for the specific strategy are denoted in the legend. The additional cost of informed cooperators and informed defectors is $\epsilon = 0.3$ for all cases.

tions, but the system reaction recalls those behavior that was previously observed for uni-directional invasion rule. In this way, as shown in panel (a), pure C benefits from modified I_C learning activity, while pure D enjoys reduced C learning. Last, as illustrated in panel (c), the success of I_C requires a modified D's learning rule.

3. Conclusions

We would like to stress that non-transitive relations among competing strategies are more widespread than one may naïvely expected and they are not restricted to the Lotka-Volterra-, or RSP-type systems [41, 42, 43, 44, 45, 46, 47], but can be potentially found in broader range of evolutionary game models [48, 49, 50, 51, 52, 53, 54]. In general, when we increase the number of available strategies the mentioned relation among competitors emerges almost inevitably [55, 56, 57]. This is why it is crucial to clarify whether it is possible to transfer our knowledge about cyclic-dominant systems to broader models where the strategy invasion happens in both directions.

In our present work we have explored how the cyclic dominance that emerges as an effective relation between strategies influence the stationary fractions when invasion rates are modified via the microscopic adoption rule. Interestingly we have done it in a symmetric manner because the original adoption probabilities of other external strategies are reduced uniformly. In this way not just the "predator-prey" transition is weakened, but also the learning rate from alternative strategies, too.

Despite the obvious difference from the dynamical rule of Lotka-Volterra-type systems the intervention into learning rates of strategies of a social dilemma result in conceptually similar system reaction we have already observed for the former system. We have illustrated this behavior for different models starting from the simplest, where cooperators and defectors compete with loner, to more complex systems where more than three strategies are available and they are more sophisticated than unconditional strategies.

Our observations are clear and show toward the same direction. Namely, the presence of cyclic dominance among competitors is a very strong condition that dominates the system behavior no matter invasions may happen to both directions in the loop. Consequently, when we want to reinforce a strategy by making harder to change its state then we support its "predator" strategy unintentionally. The more we suppress a specific learning activity of an agent or species the better will benefit from it by an alternative partner. This fact should be considered in every ecological or human systems when our goal is to modify the portions of system members by an intervention into the microscopic process [58, 59, 60, 61].

This research was supported by the Hungarian National Research Fund (Grant K-120785) and by the National Natural Science Foundation of China (Grants No. 61976048 and No. 61503062).

References

- A. Szolnoki, M. Mobilia, L.-L. Jiang, B. Szczesny, A. M. Rucklidge, M. Perc, Cyclic dominance in evolutionary games: a review, J. R. Soc. Interface 11 (2014) 20140735.
- [2] E. Frey, Evolutionary game theory: Theoretical concepts and applications to microbial communities, Physica A 389 (2010) 4265–4298.
- [3] M. Mobilia, Oscillatory dynamics in rock-paper-scissors games with mutations, J. Theor. Biol. 264 (2010) 1–10.
- [4] J. Park, Biodiversity in the cyclic competition system of three species according to the emergence of mutant species, Chaos 28 (2018) 053111.
- [5] T. Nagatani, G. Ichinose, K. i. Tainaka, Heterogeneous network promotes species coexistence: metapopulation model for rock-paper-scissors game, Sci. Rep. 8 (2018) 7094.
- [6] P. P. Avelino, D. Bazeia, L. Losano, J. Menezes, B. F. de Oliveira, Spatial patterns and biodiversity in off-lattice simulations of a cyclic three-species Lotka-Volterra model, EPL 121 (2018) 48003.
- [7] A. F. Lütz, A. Cazaubiel, J. J. Arenzon, Cyclic Competition and Percolation in Grouping Predator-Prey Populations, Games 8 (2017) 10.
- [8] M. A. Amaral, M. A. Javarone, Heterogeneity in evolutionary games: an analysis of the risk perception, Proc. R. Soc. A 478 (2020) 20200116.
- [9] C. E. Paquin, J. Adams, Relative fitness can decrease in evolving asexual populations of *S. cerevisiae*, Nature 306 (1983) 368–371.
- [10] B. Kerr, M. A. Riley, M. W. Feldman, B. J. M. Bohannan, Local dispersal promotes biodiversity in a reallife game of rock-paper-scissors, Nature 418 (2002) 171– 174.
- [11] J. Kosakowski, P. Verma, S. Sengupta, P. G. Higgs, The evolution of antibiotic production rate in a spatial model of bacterial competition, PLoS ONE 13 (2018) e0205202.
- [12] D. D. Cameron, A. White, J. Antonovics, Parasitegrass-forb interactions and rock-paper-scissor dynamics: predicting the effects of the parasitic plant Rhinanthus minor on host plant communities, J. Ecol. 97 (2009) 1311–1319.

- [13] L. W. Buss, J. B. C. Jackson, Competitive networks: Nontransitive competitive relationships in cryptic coral reef environments, Am. Nat. 113 (1979) 223–234.
- [14] B. Sinervo, C. M. Lively, The rock-paper-scissors game and the evolution of alternative male strategies, Nature 380 (1996) 240–243.
- [15] C. Guill, B. Drossel, W. Just, E. Carmack, A threespecies model explaining cyclic dominance of Pacific salmon, J. Theor. Biol. 276 (2011) 16–21.
- [16] M. Mobilia, A. M. Rucklidge, B. Szczesny, The Influence of Mobility Rate on Spiral Waves in Spatial Rock-Paper-Scissors Games, Games 7 (2016) 24.
- [17] H. Guo, Z. Song, S. Gecek, X. Li, M. Jusup, M. Perc, Y. Moreno, S. Boccaletti, Z. Wang, A novel route to cyclic dominance in voluntary social dilemmas, J. R. Soc. Interface 17 (2019) 20190789.
- [18] A. Szolnoki, X. Chen, Gradual learning supports cooperation in spatial prisoner's dilemma game, Chaos, Solitons and Fractals 130 (2020) 109447.
- [19] K. Li, Z. Wei, R. Cong, Sentiment contagion dilutes prisoners dilemmas on social networks, EPL 128 (2020) 38002.
- [20] T. Nagatani, G. Ichinose, K. i. Tainaka, Metapopulation dynamics in the rock-paper-scissors game with mutation: Effects of time-varying migration paths, J. Theor. Biol. 462 (2019) 425–431.
- [21] A. Szolnoki, X. Chen, Alliance formation with exclusion in the spatial public goods game, Phys. Rev. E 95 (2017) 052316.
- [22] M. Frean, E. D. Abraham, Rock-Scissors-Paper and the survival of the weakest, Proc. R. Soc. Lond. B 268 (2001) 1323–1327.
- [23] P. P. Avelino, B. F. de Oliveira, R. S. Trintin, Predominance of the weakest species in Lotka-Volterra and May-Leonard formulations of the rock-paper-scissors model, Phys. Rev. E 100 (2019) 042209.
- [24] A. Szolnoki, Z. Wang, J. Wang, X. Zhu, Dynamically generated cyclic dominance in spatial prisoner's dilemma games, Phys. Rev. E 82 (2010) 036110.
- [25] G. A. Canova, J. J. Arenzon, Risk and Interaction Aversion: Screening Mechanisms in the Prisoner's Dilemma Game, J. Stat. Phys. 172 (2018) 279–292.
- [26] F. Cheng, T. Chen, Q. Chen, Rewards based on public loyalty program promote cooperation in public goods game, Appl. Math. and Comput. 378 (2020) 125180.
- [27] Q. Li, Z. Zhang, K. Li, L. Chen, Z. Wei, J. Zhang, Evolutionary dynamics of traveling behavior in social networks, Physica A 545 (2020) 123664.
- [28] X. Liu, C. Huang, Q. Dai, J. Yan, The effects of the conformity threshold on cooperation in spatial prisoner's dilemma games, EPL 128 (2019) 18001.
- [29] Z. Rong, Z.-X. Wu, X. Li, P. Holme, G. Chen, Heterogeneous cooperative leadership structure emerging from random regular graphs, Chaos 29 (2019) 103103.
- [30] H. Takeshue, Roles of mutation rate and co-existence of multiple strategy updating rules in evolutionary prisoner's dilemma games, EPL 126 (2019) 58001.
- [31] J. Quan, X. Li, X. Wang, The evolution of cooperation in spatial public goods game with conditional peer exclusion, Chaos 29 (2019) 103137.
- [32] Y. Shao, X. Wang, F. Fu, Evolutionary dynamics of group cooperation with asymmetrical environmental feedback, EPL 126 (2019) 40005.
- [33] C. Hauert, S. De Monte, J. Hofbauer, K. Sigmund, Volunteering as Red Queen Mechanism for Cooperation in

Public Goods Game, Science 296 (2002) 1129-1132.

- [34] G. Szabó, C. Hauert, Evolutionary prisoner's dilemma games with voluntary participation, Phys. Rev. E 66 (2002) 062903.
- [35] A. Szolnoki, M. Perc, Costly hide and seek pays: unexpected consequences of deceit in a social dilemma, New J. Phys. 16 (2014) 113003.
- [36] A. Szolnoki, M. Perc, Reentrant phase transitions and defensive alliances in social dilemmas with informed strategies, EPL 110 (2015) 38003.
- [37] G. Szabó, Competing associations in six-species predator-prey models, J. Phys. A: Math. Gen. 38 (2005) 6689–6702.
- [38] M. Perc, A. Szolnoki, G. Szabó, Cyclical interactions with alliance specific heterogeneous invasion rates, Phys. Rev. E 75 (2007) 052102.
- [39] G. Szabó, A. Szolnoki, I. Borsos, Self-organizing patterns maintained by competing associations in sixspecies predator-prey model, Phys. Rev. E 77 (2008) 041919.
- [40] A. Szolnoki, M. Perc, Competition of tolerant strategies in the spatial public goods game, New J. Phys. 18 (2016) 083021.
- [41] B. Intoy, M. Pleimling, Extinction in four species cyclic competition, J. Stat. Mech. 2013 (2013) P08011.
- [42] A. Szolnoki, J. Vukov, M. Perc, From pairwise to group interactions in games of cyclic dominance, Phys. Rev. E 89 (2014) 062125.
- [43] J. Knebel, T. Krüger, M. F. Weber, E. Frey, Coexistence and Survival in Conservative Lotka-Volterra Networks, Phys. Rev. Lett. 110 (2013) 168106.
- [44] B. L. Brown, H. Meyer-Ortmanns, M. Pleimling, Dynamically generated hierarchies in games of competition, Phys. Rev. E 99 (2019) 062116.
- [45] T. Nagatani, Diffusively coupled Lotka-Volterra system stabilized by heterogeneous graphs, Physica A 525 (2019) 1114–1123.
- [46] A. Szolnoki, Z. Danku, Dynamic-sensitive cooperation in the presence of multiple strategy updating rules, Physica A 511 (2018) 371–377.
- [47] R. Baker, M. Pleimling, The effect of habitats and fitness on species coexistence in systems with cyclic dominance, J. Theor. Biol. 486 (2020) 110084.
- [48] F. Cheng, T. Chen, Q. Chen, Matching donations based on social capital in Internet crowdfunding can promote cooperation, Physica A 531 (2019) 121766.
- [49] H.-X. Yang, J. Yang, Reputation-based investment strategy promotes cooperation in public goods games, Physica A 523 (2019) 886–893.
- [50] M. Fu, W. Guo, L. Cheng, S. Huang, D. Chen, History loyalty-based reward promotes cooperation in the spatial public goods game, Physica A 525 (2019) 1323– 1329.
- [51] L. Zhang, C. Huang, H. Li, Q. Dai, Aspirationdependent strategy persistence promotes cooperation in spatial prisoner's dilemma game, EPL 126 (2019) 18001.
- [52] Z. Xu, R. Li, L. Zhang, The role of memory in human strategy updating in optional public goods game, Chaos 29 (2019) 043128.
- [53] G. Yang, C. Zhu, W. Zhang, Adaptive and probabilistic strategy evolution in dynamical networks, Physica A 518 (2019) 99–110.
- [54] R.-R. Liu, C.-X. Jia, Z. Rong, Effects of enhancement level on evolutionary public goods game with payoff aspirations, Applied Mathematics and Computation 350

(2019) 242-248.

- [55] D. Bazeia, B. F. de Oliveira, A. Szolnoki, Phase transitions in dependence of apex predator decaying ratio in a cyclic dominant system, EPL 124 (2018) 68001.
- [56] J. Park, B. Jang, Robust coexistence with alternative competition strategy in the spatial cyclic game of five species, Chaos 29 (2019) 051105.
- [57] S. Esmaeili, B. L. Brown, M. Pleimling, Perturbing cyclic predator-prey systems: How a six-species coarsening system with nontrivial in-domain dynamics responds to sudden changes, Phys. Rev. E 98 (2018) 062105.
- [58] M. Rafikov, J. C. Silveira, On dynamical behavior of the sugarcane borer - Parasitoid agroecosystem, Ecological Complexity 18 (2014) 67–73.
- [59] A. Roman, D. Dasgupta, M. Pleimling, A theoretical approach to understand spatial organization in complex ecologies, J. Theor. Biol. 403 (2016) 10–16.
- [60] J. Park, Y. Do, B. Jang, Multistability in the cyclic competition system, Chaos 28 (2018) 113110.
- [61] J. L. Ruifrok, T. Janzen, D. P. Kuijper, M. Rietkerk, H. Olff, C. Smit, Cyclical succession in grazed ecosystems: The importance of interactions between differentsized herbivores and different-sized predators, Theor. Popul. Biol. 101 (2015) 31–39.