Group testing with nested pools

Inés Armendáriz, Pablo A. Ferrari, Daniel Fraiman, José Mario Martínez, Silvina Ponce Dawson,

July 5, 2022

Abstract

In order to identify the infected individuals of a population, their samples are divided in equally sized groups called pools and a single laboratory test is applied to each pool. Individuals whose samples belong to pools that test negative are declared healthy, while each pool that tests positive is divided into smaller, equally sized pools which are tested in the next stage. This scheme is called adaptive, because the composition of the pools at each stage depends on results from previous stages, and nested because each pool is a subset of a pool of the previous stage. Is the infection probability p is not smaller than $1-3^{-1/3}$ it is best to test each sample (no pooling). If $p < 1 - 3^{-1/3}$, we compute the mean $D_k(m,p)$ and the variance of the number of tests per individual as a function of the pool sizes $m = (m_1, \ldots, m_k)$ in the first k stages; in the (k+1)-th stage all remaining samples are tested. The case k=1 was proposed by Dorfman in his seminal paper in 1943. The goal is to minimize $D_k(m,p)$, which is called the cost associated to m. We show that for $p \in (0, 1-3^{-1/3})$ the optimal choice is one of four possible schemes, which are explicitly described. For $p > 2^{-51}$ we show overwhelming numerical evidence that the best choice is $(3^k \text{ or } 3^{k-1}4, 3^{k-1}, \dots, 3^2, 3)$, with a precise description of the range of p's where each holds. We then focus on schemes of the type $(3^k, \ldots, 3)$, and estimate that the cost of the best scheme of this type for p, determined by the choice of $k = k_3(p)$, is of order $O(p \log(1/p))$. This is the same order as that of the cost of the optimal scheme, and the difference of these costs is explicitly bounded. As an example, for p = 0.02 the optimal choice is k = 3, m = (27, 9, 3), with cost 0.20; that is, the mean number of tests required to screen 100 individuals is 20.

Keywords Dorfman's retesting, Group testing, Nested pool testing, Adaptive pool testing.

AMS Math Classification Primary 62P10

1 Introduction

The purpose of group testing is to identify the set of infected individuals in a large population in the most efficient way. Dorfman [8] was the first to propose a group testing strategy in 1943. The samples from n individuals are pooled and tested together. If the test is negative, the n individuals of the pool are cleared. If the test is positive, each of the n individuals must be tested separately,

^{*}Universidad de Buenos Aires & IMAS-CONICET-UBA. Email: iarmend@dm.uba.ar

[†]Universidad de Buenos Aires & IMAS-CONICET-UBA. Email: pferrari@dm.uba.ar

[‡]Universidad de San Andrés & CONICET. Email: dfraiman@udesa.edu.ar

[§]Universidade de Campinas. Email: martinez@ime.unicamp.br

[¶]Universidad de Buenos Aires & IFIBA-CONICET-UBA Email: silvina@df.uba.ar

and n+1 tests are required to test n people. In the present note we propose a sequential multi-stage extension of Dorfman's algorithm. This scheme belongs to the family of *adaptive models*, in which the course of action chosen at each stage depends on the results of previous stages.

Dorfman's 2-stage strategy was subsequently improved by Sterrett [20] to further reduce the number of tests, and extended to more stages of group testing by Li [14] and Finucan [9]. Sobel and Groll [19] introduce the idea of recursively splitting the initial pool. Building on this idea, the procedure of binary splitting halves the size of a positive testing pool, at each subsequent stage, requiring $\log_2(m)$ tests (one per stage) to find one infected individual in an initial pool of size m. Improvements on this method yield procedures that identify all infected samples in the initial pool at a cost of $p \log_2(1/p)$ tests per individual, see Hwang [12], Allemann [3] and Aldridge [1]. In these methods the number of stages required to complete the exploration of the initial pool is at least linear in the random number of infected individuals. This might be a concern if each stage is lengthy.

An alternative approach is given by nonadaptive testing, where the composition of the pools is designed in advance, and usually many tests are conducted in parallel. In the situation considered here, where the number of infected samples grows linearly in the size of the population, and the goal is to identify all infected individuals (zero error), the best nonadaptive testing strategy is to simply test each individual. On the other hand, there are intermediate algorithms combining adaptive pooling with a limited number of stages and parallel testing, that perform very well in the limit when $p \to 0$, see Mézard and Toninelli [17] and Damaschke and Muhammad [6]. We refer the reader to the recent book by Aldridge, Johnson and Scarlett [2] for a thorough discussion of different group testing techniques.

Our results assume that the infection probability p is known, and that each test is conclusive, i.e. there are no false positives/negatives. When this is not the case, Sobel and Groll [19] extend the approach to include the estimation of p, and consider the situation where there are subpopulations characterized by different infection probabilities. References [15, 4, 5] propose to use information on heterogeneous populations to improve Dorfman's algorithm. An extension of Dorfman's algorithm in which each group is tested several times to minimize testing errors was presented in [10]. The impact of test sensitivity in both adaptive/nonadaptive testing was analyzed in [13].

This paper was triggered by discussions with a group of biologists from Santa Fe in Argentina who intended to use massive testing as one of the tools to control the Covid-19 pandemic in the country. The possibility of running the current gold standard test, RT-qPCR, in sample pools was investigated in [22], finding that the identification of individuals infected with SARS-CoV-2 is in fact possible using mixtures of up to 32 individual samples. The use of more sensitive tests [21, 7] would likely improve this limit. In [11], Dorfman's algorithm is applied with replicates that check for false negatives or positives. In [16], adaptive and non-adaptive methods that use binary splitting are compared numerically. The work in [18] evaluates numerically the performance of two-dimensional array pooling comparing it with Dorfman's strategy.

The cost of a strategy is the mean number of tests per individual. Dorfman's strategy [8] gives

$$D(n,p) = \frac{1}{n} (1 + n(1 - (1-p)^n)). \tag{1}$$

The first term in the parenthesis is the number of tests in the first stage: one per pool. The remaining term accounts for the n additional tests required when the first pool is infected, an event with probability $1 - (1 - p)^n$. Since the cost of testing all individuals is 1, Dorfman's strategy is

worth pursuing only if D(n, p) < 1, that is, if

$$p < \max_{n=2,3} (1 - n^{-1/n}) = 1 - 3^{-1/3} \approx 0.3066,$$
 (2)

and in this case n must be greater than or equal to 3.

In this paper we consider nested pools with sizes $m_1 > \cdots > m_k > 1$, where m_j is a multiple of m_{j+1} for all j. In the first stage we test pools of size m_1 . Pools that tested positive are split into pools of size m_2 to be tested in the second stage. We continue in this way until the k-th stage with pools of size m_k . In the (k+1)-th stage, we test all individuals belonging to pools that tested positive in the k-th stage. For each infection probability p and strategy (k, m) with $m = (m_1, \ldots, m_k)$, let

$$T_k(m,p) := \text{total number of tests per initial pool (of size } m_1),$$

 $D_k(m,p) := \frac{1}{m_1} ET_k = \text{cost of the strategy.}$

We compute a precise formula for $T_k(m,p)$ and derive its mean and variance in §2.

The optimal strategy associated to p is the choice (k, m) that minimizes $D_k(m, p)$. We solve this optimization problem in §3. If $p \ge 1 - 3^{-1/3}$, the best strategy is to test each individual sample, a result consistent with (2). For 0 , we prove in Proposition 1 that, for <math>k = 1, the optimal strategy is $m_1 = 3$ or 4, and for $k \ge 2$, it is one of the following four types

$$m_{34}(p) = (3^{k-1}4, 3^{k-1}, \dots, 3^2, 3), \quad k = k_{34}(p),$$
 (3)

$$m_{33}(p) = (3^k, 3^{k-1}, \dots, 3^2, 3), \quad k = k_3(p),$$
 (4)

$$m_{23}(p) = (3^{k-1}2, 3^{k-2}2, \dots, 3^{2}2, 3 \times 2, 2), \quad k = k_{23}(p),$$
 (5)

$$m_{24}(p) = (4 \times 3^{k-2} \times 2, 3^{k-2}, \dots, 3 \times 2, 2), \quad k = k_{24}(p),$$
 (6)

and give precise formulas for the optimal number k of stages for each of these cases in Proposition 2. In words, the size of the k-th pool must be 2 or 3, each intermediate pool must have size equal to 3 times the size of the pool in the following stage, and the size of the first pool is 3 or 4 times the size of the second pool. For $1 - 3^{-1/3} > p > 2^{-51}$, the strategies m_{24} , m_{23} were numerically compared with m_{34} , m_{33} using multiple precision computations and careful floating point analysis, and discarded for p in that range. Conjecture 1 proposes that the optimal strategy is either m_{33} or m_{34} ; in this case we identify the minimizing strategy for each p.

In Theorem 2, §5, we show that the cost of the optimal strategy associated to p is at most $\frac{3}{\log 3} p \log(1/p)$, and, moreover, it differs from the cost of the strategy $(3^{k_3(p)}, \ldots, 3)$, $k_3(p)$ chosen as in (4), by a fraction of this quantity. As a first conclusion, this proves that the cost of the optimal strategy is of the same order as the cost of the binary splitting algorithm, although the constants are slightly worse, $3/\log 3$ in contrast to $1/\log 2$. A second upshot of Theorem 2 is that the testing scheme that consists in applying the strategy $(k_3(p), (3^{k_3(p)}, \ldots, 3))$ has optimal, or near optimal cost for all $p \in (0, 1 - 3^{-1/3})$.

The nested scheme proposed here requires a deterministic number of stages of order $\log_3(1/p)$, see Proposition 2. This is an advantage over the binary splitting method mentioned above for practical applications. Indeed, the number of stages required by binary splitting equals the number of tests, which is at least the size np of the infected population, and has mean $np \log_2(1/p)$.

The article is organized as follows. In §2 we define the nested procedure and compute the mean and variance of the random number of tests per individual. We find the optimal strategy in §3. In §4 we study a linearization of the cost. We apply some of the conclusions in §5 to show that the strategy m_{33} is optimal or close to optimal for all p. We include an appendix with technical computations.

2 Nested strategies

We iterate Dorfman's strategy using nested pools, that is, pools in each stage are obtained as a partition of the positive-testing pools in the previous stage.

Let p be the probability that an individual be infected. Let $X = (X_1, \ldots, X_N)$ be a family of independent, identically distributed random variables $X_i \sim \text{Bernoulli}(p)$, where $X_i = 1$ means that the individual i is infected. For any subset $A \subset \{1, \ldots, N\}$, the function

$$\phi_A(X) := \prod_{i \in A} (1 - X_i). \tag{7}$$

is called a *test*. The test takes the value 1 if A has no infected individuals. Otherwise it vanishes and in this case we say that the pool A is infected. The goal is to reveal the values of X_i for all i as the result of a family of tests.

We start by describing the 3-stage procedure. Denote by $m_1, m_2 \ge 1$ the sizes of the pools in the first and second stages, respectively, where m_1 is a multiple of m_2 . Let A_1 be a pool in the first stage, and partition A_1 into $\frac{m_1}{m_2}$ subsets $A_{1,1}, \ldots, A_{1, \frac{m_1}{m_2}}$ of size m_2 each in the second stage. Let

$$\phi_1 := \phi_{A_1}(X) \quad \text{and} \quad \phi_{1,i} = \phi_{A_{1,i}}(X), \qquad 1 \le i \le \frac{m_1}{m_2}.$$
 (8)

The first stage is to evaluate ϕ_1 . If $\phi_1 = 1$, then there are no infected individuals in A_1 . If $\phi_1 = 0$ then go to the second stage and evaluate $\phi_{1,i}, 1 \leq i \leq \frac{m_1}{m_2}$. Finally, in the third stage, apply the test to each individual belonging to an infected pool of the second stage. Denote by T_2 the total number of tests under this 3-stage scheme. We get

$$T_2 = 1 + (1 - \phi_1) \frac{m_1}{m_2} + (1 - \phi_1) m_2 \sum_{i=1}^{\frac{m_1}{m_2}} (1 - \phi_{1,i}).$$
(9)

The first term 1 is the initial test of A_1 . The second term counts the tests of $A_{1,i}$, $i=1,\ldots,\frac{m_1}{m_2}$. These tests are performed only when $(1-\phi_1)=1$. The third term counts the individual tests: m_2 for each $A_{1,i}$ with $(1-\phi_1)(1-\phi_{1,i})=1$. Since $\phi_1=1$ implies $\phi_{1,i}=1$ for all i, we have

$$(1 - \phi_1)(1 - \phi_{1,i}) = (1 - \phi_{1,i}). \tag{10}$$

It is useful to denote

$$q := 1 - p. \tag{11}$$

Since $1 - \phi_1$ is Bernoulli $(1 - q^{m_1})$ and $(1 - \phi_{1,i} : 1 \le i \le \frac{m_1}{m_2})$ are independent, identically distributed Bernoulli $(1 - q^{m_2})$, identities (10) imply that the cost of the strategy k = 2, $m = (m_1, m_2)$ is

$$D_2(m,p) := \frac{1}{m_1} ET_2 = \frac{1}{m_1} + \frac{1}{m_2} (1 - q^{m_1}) + 1 - q^{m_2}.$$
 (12)

Denote the set of nested strategies with k pooled stages and the set of nested strategies by

$$\mathcal{M}_k := \{(k, m), m = (m_1, \dots, m_k) \in \mathbb{N}^k : m_j \text{ is a multiple of } m_{j+1}, j = 1, \dots, k-1\}$$
 (13)

$$\mathcal{M} := \cup_{k \ge 0} \mathcal{M}_k. \tag{14}$$

Given a nested strategy (k, m), label the pools by a rooted tree with vertices $\{1\} \cup \{(1, i_2, \dots, i_j) : 1 \le i_j \le m_{j-1}/m_j, 2 \le j \le k\}$ and edges $[(1), (1, i_2)], [(1, i_2), (1, i_2, i_3)], \dots$ connecting a pool of stage j-1 with all its sub pools of stage j, see Fig. 1. With this notation we have

$$\bigcup_{i_j=1}^{m_{j-1}/m_j} A_{1,i_2,\dots,i_j} = A_{1,i_2,\dots,i_{j-1}}, \quad j=2,\dots,k.$$
(15)

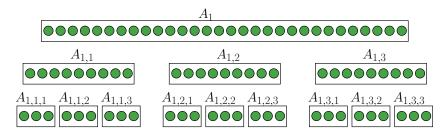


Figure 1: Labeled pools for the strategy k = 3 and m = (27, 9, 3).

Denoting by T_k the number of tests needed to evaluate all individuals in A_1 , by the identities (10) we get

$$T_{k} = 1 + \frac{m_{1}}{m_{2}}(1 - \phi_{1}) + \frac{m_{2}}{m_{3}} \sum_{i_{2}=1}^{\frac{m_{1}}{m_{2}}} (1 - \phi_{1,i_{2}}) + \frac{m_{3}}{m_{4}} \sum_{i_{2}=1}^{\frac{m_{1}}{m_{2}}} \sum_{i_{3}=1}^{\frac{m_{2}}{m_{3}}} (1 - \phi_{1,i_{2},i_{3}}) + \dots + m_{k} \sum_{i_{2}=1}^{\frac{m_{1}}{m_{2}}} \sum_{i_{3}=1}^{\frac{m_{2}}{m_{3}}} \dots \sum_{i_{k}=1}^{\frac{m_{k-1}}{m_{k}}} (1 - \phi_{1,i_{2},\dots,i_{k}}).$$

$$(16)$$

Since $(1 - \phi_{1,i_2,...,i_j})$ are i.i.d. Bernoulli $(1 - q^{m_j})$, the cost of the strategy (k,m) is

$$D_k(m,p) = \frac{1}{m_1} ET_k = \frac{1}{m_1} + 1 - q^{m_k} + \sum_{j=2}^k \frac{1}{m_j} (1 - q^{m_{j-1}}).$$
 (17)

Note that the number of tests performed in the ℓ -th stage

$$T_k^{\ell} := \frac{m_{\ell-1}}{m_{\ell}} \sum_{i_2, \dots, i_{\ell-1}} \left(1 - \phi_{1, i_2, \dots, i_{\ell-1}} \right), \tag{18}$$

has mean value independent of k:

$$ET_k^{\ell} = \frac{m_1}{m_{\ell}} (1 - q^{m_{\ell-1}}). \tag{19}$$

The variance of T_k can be computed explicitly. We write down here the case k=2; the proof is given in the Appendix A.1,

$$\operatorname{Var}(T_2) = \frac{m_1^2}{m_2^2} q^{m_1} (1 - q^{m_1}) + m_2 m_1 q^{m_2} (1 - q^{m_2}) + 2 \frac{m_1^2}{m_2} q^{m_1} (1 - q^{m_2}). \tag{20}$$

An important case is when the ratio between consecutive pool sizes is constant and given by the last pool size. Assuming $\frac{m_j}{m_{j+1}} = \mu = m_k$, $j \leq 1 \leq k$, so that $m_j = \mu^{k-j+1}$, the variance is given by

$$\operatorname{Var}(T_k) = \mu^2 \left\{ \sum_{i=1}^k \mu^{i-1} (1 - q^{m_i}) \left[q^{m_i} + 2 \sum_{j=1}^{i-1} q^{m_j} \right] \right\}$$
 (21)

$$= \mu^2 \left\{ \sum_{i=1}^k \mu^{i-1} \left(1 - q^{\mu^{k-i+1}} \right) \left[q^{\mu^{k-i+1}} + 2 \sum_{j=1}^{i-1} q^{\mu^{k-j+1}} \right] \right\}. \tag{22}$$

We prove (21) and (22) in Appendix A.1. Computations are similar for the general case, without assumptions on the sequence of pool sizes.

3 Optimization

Recall that \mathcal{M} is the set of nested strategies defined in (14), and let

$$D^{\text{opt}}(p) := \inf_{(k,m) \in \mathcal{M}} D_k(m,p). \tag{23}$$

We will say that (k, m) is optimal for p if it is a minimizer of (23).

Denote

$$(1, m_{33}) := (1, (3));$$
 $(k, m_{33}) := (k, (3^k, ..., 3)),$ for $k \ge 2;$ (24)
 $(1, m_{34}) := (1, (4));$ $(k, m_{34}) := (k, (4 \times 3^{k-1}, 3^{k-2}, ..., 3)),$ for $k \ge 2;$ (25)

$$(1, m_{34}) := (1, (4)); (k, m_{34}) := (k, (4 \times 3^{k-1}, 3^{k-2}, \dots, 3)), \text{for } k \ge 2; (25)$$

$$(1, m_{23}) := (1, m_{33});$$
 $(k, m_{23}) := (k, (3^{k-1}2, \dots, 3^{1}2, 2)),$ for $k \ge 2;$ (26)
 $(1, m_{24}) := (1, m_{34});$ $(k, m_{24}) := (k, (4 \times 3^{k-2}2, 3^{k-2}2, \dots, 3^{1}2, 2)),$ for $k \ge 2.$ (27)

$$(1, m_{24}) := (1, m_{34});$$
 $(k, m_{24}) := (k, (4 \times 3^{k-2}2, 3^{k-2}2, \dots, 3^{1}2, 2)),$ for $k \ge 2.$ (27)

Our next result narrows down the form of the optimal strategy for each p in [0,1].

Theorem 1 (Optimal strategies). If $p \ge 1 - 3^{-1/3}$ the optimal strategy is to test all individuals (no pooling). If $p \le 1-3^{-1/3}$, then there is a $k=k(p) \ge 1$ and a strategy (k,m) optimal for p satisfying

$$(k,m) \in \{(k,m_{23}), (k,m_{24}), (k,m_{33}), (k,m_{34})\}.$$
 (28)

The proof of this theorem follows from a series of lemmas and Proposition 1. We conjecture that the minimum cost is attained by (k, m_{33}) or (k, m_{34}) :

Conjecture 1 (Conjectured optimal strategy). If $p \ge 1 - 3^{-1/3}$, then the optimal strategy is to test all individuals (no pooling). If $p \le 1 - 3^{-1/3}$, then there is a $k = k(p) \ge 1$ and a strategy (k, m)optimal for p satisfying

$$(k,m) \in \{(k,m_{33}), (k,m_{34})\}.$$
 (29)

In Conjecture 2 below we rephrase this statement and corroborate that it holds for all $p > 2^{-51}$. The transition between these strategies occurs at points λ_k and ρ_k , where $\rho_0 := 1 - 3^{-1/3}$ is the solution of $D_1(m_{33}, p) = 1$, and for $k \ge 1$,

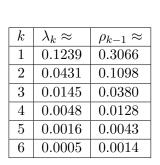
$$\lambda_k := \text{ solution } p \text{ in } [0, \rho_{k-1}) \text{ of } D_k(m_{33}, p) = D_k(m_{34}, p);$$
 (30)

$$\rho_k := \text{ solution } p \text{ in } [0, \lambda_k) \text{ of } D_{k+1}(m_{33}, p) = D_k(m_{34}, p).$$
(31)

The solution of each of these equations is unique in the corresponding interval. In Lemma 11 we show that for each $p \leq \rho_0$:

$$\min_{j,\ell \ge 1} (D_j(m_{33}, p) \wedge D_\ell(m_{34}, p)) \text{ is realized by } \begin{cases} (k, m_{33}) & \text{if } \lambda_k \le p \le \rho_{k-1}, \\ (k, m_{34}) & \text{if } \rho_k \le p \le \lambda_k. \end{cases}$$
(32)

The first transition points and the cost of the conjectured optimal strategy as a function of p in log-log scale are shown in Fig. 2.



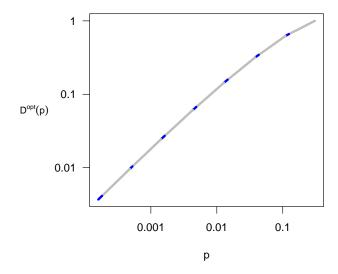


Figure 2: Left: First transition points λ_k and ρ_k defined in (30) and (31). Right: Cost $D^{\text{opt}}(p)$ of the conjectured optimal strategy as function of p in log-log scale. Short (blue) segments correspond to m_{34} and long (grey) segments to m_{33} .

The proof of Theorem 1 follows from a series of lemmas that we present below. Given a nested strategy (k, m), define $m_{k+1} := 1$ and re-write the cost $D_k(m, p)$ given in (17) as

$$D_k(m,p) = 1 + \sum_{i=1}^k \left(\frac{1}{m_i} - \frac{q^{m_i}}{m_{i+1}}\right).$$
(33)

We define the sequence of multipliers associated to the strategy (k, m) as the vector $\pi \in \mathbb{N}^k$ given by the ratios of the pool sizes,

$$\pi_0 := 1, \text{ and for } 1 \le j \le k, \quad \pi_j := \frac{m_{k-j+1}}{m_{k-j+2}}.$$
(34)

We thus have $m = (m_1, \ldots, m_k) = (\pi_k \cdots \pi_1, \ldots, \pi_2 \pi_1, \pi_1)$. We will use this convention without further notice.

Lemma 1. Let $k \geq 1$ and assume (k,m) is optimal for p. Then, for all $i \in \{1,...,k\}$, we have $\frac{1}{m_i} - \frac{q^{m_i}}{m_{i+1}} \leq 0$.

Proof. Suppose that the thesis is not true. Therefore, there exists $j \in \{1, ..., k\}$ such that

$$\frac{1}{m_j} - \frac{q^{m_j}}{m_{j+1}} > 0. (35)$$

Obviously, j must be smaller than k, otherwise the cost of $(m_1, ..., m_{k-1})$ would be smaller than the cost of $(m_1, ..., m_k)$. Therefore,

$$D_{k}(m,p) = 1 + \sum_{i=1}^{j-1} \left(\frac{1}{m_{i}} - \frac{q^{m_{i}}}{m_{i+1}} \right) + \left(\frac{1}{m_{j}} - \frac{q^{m_{j}}}{m_{j+1}} \right) + \sum_{i=j+1}^{k} \left(\frac{1}{m_{i}} - \frac{q^{m_{i}}}{m_{i+1}} \right)$$

$$> 1 + \sum_{i=1}^{j-1} \left(\frac{1}{m_{i}} - \frac{q^{m_{i}}}{m_{i+1}} \right) + \sum_{i=j+1}^{k} \left(\frac{1}{m_{i}} - \frac{q^{m_{i}}}{m_{i+1}} \right)$$
 (by 35)
$$> 1 + \sum_{i=1}^{j-2} \left(\frac{1}{m_{i}} - \frac{q^{m_{i}}}{m_{i+1}} \right) + \frac{1}{m_{j-1}} - \frac{q^{m_{j-1}}}{m_{j+1}} + \sum_{i=j+1}^{k} \left(\frac{1}{m_{i}} - \frac{q^{m_{i}}}{m_{i+1}} \right)$$
 (36)

because $m_j > m_{j+1}$. The right hand side of the above inequality is the cost of the sequence $(m_1, \ldots, m_{j-1}, m_{j+1}, \ldots, m_k)$. This proves that (m_1, \ldots, m_k) cannot be the optimal strategy.

Lemma 2 (Maximal infection probability for pooling). Let $k \geq 1$ and assume (k, m) is optimal for p. Then,

$$q \ge 3^{-1/3} \approx 0.693. \tag{37}$$

Proof. By Lemma 1, with $m_{k+1}=1, \frac{1}{m_k}-q^{m_k}\leq 0$. This means that $\min_{n\in\mathbb{N}}\left(\frac{1}{n}-q^n\right)\leq 0$. It is easy to see that this occurs if and only if $\frac{1}{3}-q^3\leq 0$, which is equivalent to (37).

Lemma 3 (Bounds for m_1 and m_2). Let $k \geq 1$ and (k, m) be a nested strategy. Then,

$$D_k(m,p) \le (<) D_{k-1}((m_2,...,m_k),p)$$
 if and only if $m_2|\log(q)| \le (<) \frac{\log(\pi_k)}{\pi_k}$, (38)

and any of the statements in (38) implies

$$m_2|\log(q)| \le (<)\log(3)/3 \approx 0.366.$$
 (39)

In particular, if $D_{k+1}((m_0, m_1, ..., m_k), p) \ge D_k(m, p)$ for every multiple m_0 of m_1 , then

$$\frac{\log(3)}{3|\log(q)|} \le m_1. \tag{40}$$

Proof. Recalling $\pi_k = m_1/m_2$ we have $\pi_k \ge 2$ and by (33),

$$D_k(m_1, ..., m_k, p) - D_{k-1}(m_2, ..., m_k, p) = \frac{1}{m_1} - \frac{q^{m_1}}{m_2} = \frac{1}{\pi_k m_2} - \frac{q^{\pi_k m_2}}{m_2}.$$
 (41)

To get equivalences (38) note that the above difference of costs has the same sign as

$$m_2|\log(q)| - \frac{\log(\pi_k)}{\pi_k}. (42)$$

Since the maximum of $\log(z)/z$ for $z \in \{2, 3, ...\}$ occurs at z = 3, the second inequality in (38) implies (39). On the other hand, if (k, m) cannot be expanded (i.e., another stage cannot be added) to reduce the cost (33), we have that (39) fails for $(k+1, (m_0, ..., m_k))$, implying $m_1 |\log(q)| \ge \log(3)/3$, which is (40).

Lemma 4 (Last multiplier is 3 or 4). Let $k \ge 1$ and assume that (k, m) is optimal for p. Then

$$\pi_k = 3 \text{ or } \pi_k = 4.$$
 (43)

Moreover,

$$q^{m_1} \ge 3^{-4/3} \approx 0.231 \iff m_1 \le \frac{\frac{4}{3}\log(3)}{|\log(q)|}.$$
 (44)

Proof. The cost associated to $(k, (m_1, m_2, ..., m_k))$ is the cost associated to $(k-1, (m_2, ..., m_k))$ plus $V(m_1)$, where

$$V(m_1) = \frac{1}{m_1} - \frac{q^{m_1}}{m_2} = \frac{1}{\pi_k m_2} - \frac{q^{\pi_k m_2}}{m_2} = \frac{1}{m_2} \left(\frac{1}{\pi_k} - q^{\pi_k m_2} \right).$$

As m is a minimizing sequence of (33), $V(m_1) \leq 0$ and π_k is given by

$$\pi_k = \arg\min\left\{\frac{1}{x} - q^{xm_2} : x = 2, 3, \dots \text{ and } \frac{1}{x} - q^{xm_2} \le 0\right\}.$$
(45)

Let us write $q^{xm_2} = e^{m_2(\log q)x} = e^{-m_2|\log(q)|x}$, $a = m_2|\log(q)|$. With this notation, finding π_k that satisfies (45) reduces to

Minimize
$$h_a(x) = \frac{1}{x} - e^{-ax}$$
 for $x = 2, 3, \dots$ and $\frac{1}{x} - e^{-ax} \le 0$. (46)

By elementary calculus, this optimization problem, when solved over the real numbers, reduces to finding $x \ge 0$ such that $e^{ax} = ax^2$ and $e^{ax} \ge x$. The solution to (46) is found by comparing the values of $\frac{1}{x} - e^{-ax}$ at the integers that are closest to this real solution.

Let $a_1 \approx 0.067836$ and $a_2 \approx 0.1323239$ be the values of $a \in (0, 1/e)$ such that $h_a(5) = h_a(4)$ and $h_a(4) = h_a(3)$, respectively. We find that

- 1. the problem (46) has no solution if $a \ge 1/e$. This corresponds to the case when, in fact, the sequence $(m_2, ..., m_k)$ cannot be further expanded.
- 2. x = 2 is never a solution of (46).
- 3. If $a \in (a_2, 1/e)$ the unique solution of (46) is x = 3.
- 4. If $a \in [a_1, a_2)$ the unique solution of (46) is x = 4.
- 5. If $a = a_2$ both x = 3 and x = 4 are solutions of (46), with the same cost.
- 6. If $a < a_1$ the product $ax \le 0.3031 = a_1\tilde{x}$, where \tilde{x} is the solution of (46) for $a = a_1$. The inequality follows from observing that the solution to $e^z = z^2/a$ is increasing in a.

Now $m_1|\log(q)|=ax$ and Lemma 3 imply $ax \ge \log(3)/3 > 0.3031$, ruling out item (6) above. This finishes the proof.

Lemma 5 (Last two multipliers cannot be 4 and 4). Let $k \ge 2$, assume that (k, m) is optimal for p and that $\pi_k = 4$. Then $\pi_{k-1} \ne 4$.

Proof. Since $\pi_k = 4$, the analysis of the function $\frac{1}{x} - e^{-ax}$ provided in the proof of Lemma 4 implies that

$$a = m_2 |\log(q)|$$
 satisfies $a \in [a_2, a_1] \approx [0.0678, 0.1323].$ (47)

Since (k, m) is optimal, (39) in Lemma 3 implies that $m_1 |\log(q)| > 0.366$. Thus, as $m_1 = 4m_2$, it turns out that $m_2 |\log(q)| > 0.366/4 = \log(3)/12 = 0.0915$. Therefore, by (47),

$$m_2|\log(q)| \in [0.0915, a_1].$$
 (48)

Recall that we follow the convention that $m_{k+1} = 1$, so that m_3 is well defined for $k \ge 2$. By the argument leading to (48), if $\pi_{k-1} = 4$, $4m_3 |\log(q)| \in [0.0915, a_1]$. After some elementary manipulation this implies that

$$q^{m_3} \in [0.9656, 0.9775]. \tag{49}$$

We will show that, in all the situations in which (49) holds,

$$D_{k+1}(27m_3, 9m_3, 3m_3, m_3, \dots, m_k) < D_k(16m_3, 4m_3, m_3, \dots, m_k).$$

$$(50)$$

By (33), (50) holds if and only if

$$\left(\frac{1}{3m_3} + \frac{1}{9m_3} + \frac{1}{27m_3}\right) - \left(\frac{q^{3m_3}}{m_3} + \frac{q^{9m_3}}{3m_3} + \frac{q^{27m_3}}{9m_3}\right) < \left(\frac{1}{4m_3} + \frac{1}{16m_3}\right) - \left(\frac{q^{4m_3}}{m_3} + \frac{q^{16m_3}}{4m_3}\right).$$

This is equivalent to

$$\left(\frac{1}{3} + \frac{1}{9} + \frac{1}{27}\right) - \left(q^{3m_3} + \frac{q^{9m_3}}{3} + \frac{q^{27m_3}}{9}\right) < \left(\frac{1}{4} + \frac{1}{16}\right) - \left(q^{4m_3} + \frac{q^{16m_3}}{4}\right).$$

Defining $x = q^{m_3}$ this is equivalent to

$$\left(\frac{1}{3} + \frac{1}{9} + \frac{1}{27}\right) - \left(x^3 + \frac{x^9}{3} + \frac{x^{27}}{9}\right) < \left(\frac{1}{4} + \frac{1}{16}\right) - \left(x^4 + \frac{x^{16}}{4}\right).$$

This inequality holds for $x \in [0,1]$ if and only if $x \in (0.9407831,1)$. In particular, it holds for all $x \in [0.9656, 0.9775]$. By (49) and (50), this implies that the $m = (m_1, \ldots, m_k)$ is not optimal, a contradiction that follows from the assumption that $\pi_k = \pi_{k-1} = 4$.

In the following Lemma we prove that the sequence of multipliers associated to an optimal strategy is non-decreasing.

Lemma 6 (Multipliers are non decreasing). Let $k \geq 2$ and assume (k, m) is optimal for p. Then

$$\pi_1 \leq \cdots \leq \pi_k$$
.

Proof. Let us first show that under the conditions of the theorem $\pi_{k-1} \leq \pi_k$. Define $\underline{\pi} = \pi_{k-1} \wedge \pi_k$ and $\overline{\pi} = \pi_{k-1} \vee \pi_k$. Notice that by Lemma 4, $\underline{\pi} \leq 4$, hence $\underline{\pi} \in \{2, 3, 4\}$. Suppose that $\underline{\pi} < \overline{\pi}$, as otherwise $\underline{\pi} = \overline{\pi}$ and $\pi_{k-1} = \pi_k$.

We wish to compare D_k^{nat} , the cost associated with the sequence of multipliers $(\pi_1, ..., \underline{\pi}, \overline{\pi})$ (last two multipliers in increasing order) with D_k^{inv} , the cost associated with the sequence $(\pi_1, ..., \overline{\pi}, \underline{\pi})$ (last two multipliers in decreasing order).

From (33), we have

$$D_k^{\text{inv}} - D_k^{\text{nat}} = \frac{1}{\overline{\pi}m_3} - \frac{q^{\overline{m}n_3}}{m_3} - \frac{q^{m_1}}{m_3\overline{\pi}} - \frac{1}{\underline{\pi}m_3} + \frac{q^{\underline{m}n_3}}{m_3} + \frac{q^{m_1}}{m_3\underline{\pi}}.$$
 (51)

This expression is positive if and only if $(\overline{\pi} - \underline{\pi})(q^{m_1} - 1) + \underline{\pi}\,\overline{\pi}(q^{m_1/\overline{\pi}} - q^{m_1/\underline{\pi}})$ is positive. Let us call $z = q^{m_1}$. We are interested in the sign of the expression $(\overline{\pi} - \underline{\pi})(z - 1) + \underline{\pi}\,\overline{\pi}(z^{1/\overline{\pi}} - z^{1/\underline{\pi}})$ when $1 \ge z > 3^{-4/3} \approx 0.231$ and $\underline{\pi} = 2, 3$ or 4.

If $\underline{\pi} = 2$ then, by Lemma 4, $\pi_{k-1} = 2$ and $\pi_k = \overline{\pi}$. We will nonetheless compare D_k^{nat} and D_k^{inv} as the argument will be necessary for the study of the multipliers π_j , j < k. In this case we need to minimize $(\overline{\pi} - 2)(z - 1) + 2\overline{\pi}(z^{1/\overline{\pi}} - z^{1/2})$ subject to $z \in [0.231, 1]$ and $\overline{\pi} \geq 3$.

If $\underline{\pi} = 3$, we have that $\overline{\pi} \ge 4$. Therefore, the problem in two variables is: Minimize $(\overline{\pi} - 3)(z - 1) + 3\overline{\pi}(z^{1/\overline{\pi}} - z^{1/3})$ subject to $z \in [0.231, 1]$ and $\overline{\pi} \ge 4$.

Finally, if $\underline{\pi} = 4$, the relevant optimization problem in two variables is: Minimize $(\overline{\pi} - 4)(z - 1) + 4\overline{\pi}(z^{1/\overline{\pi}} - z^{1/4})$ subject to $z \in [0.231, 1]$ and $\overline{\pi} \geq 5$.

For $z \in [0.231, 1]$ and values of $\overline{\pi}$ in the range considered in each of the problems, the minimum is achieved at z = 1, and at this value the objective function vanishes. This proves that the expression in (51) is non-negative, and hence $\pi_{k-1} \leq \pi_k$.

The argument proceeds by induction. Suppose now that $\pi_j < \pi_{j+1} < \cdots < \pi_k$. Then $\pi_j \in \{2, 3, 4\}$ and $q^{m_{k-j+1}} \ge q^{m_1} \ge 3^{-4/3}$. Let $\underline{\pi}_j = \pi_{j-1} \wedge \pi_j$ and $\overline{\pi}_j = \pi_{j-1} \vee \pi_j$. We may assume that $\underline{\pi}_j \ne \overline{\pi}_j$, otherwise there is nothing to prove. We wish to compare the following expressions

$$D_k^{\text{nat}}(j) := D_k((m_1, \dots, m_{k-j}, \overline{\pi}_j \, \underline{\pi}_j m_{k-j+3}, \underline{\pi}_j m_{k-j+3}, m_{k-j+3}, \dots, m_k), p),$$

$$D_k^{\text{inv}}(j) := D_k((m_1, \dots, m_{k-j}, \underline{\pi}_j \, \overline{\pi}_j m_{k-j+3}, \overline{\pi}_j m_{k-j+3}, m_{k-j+3}, \dots, m_k), p).$$

A simple computation shows that $D_k^{\text{inv}}(j) - D_k^{\text{nat}}(j)$ has the same sign as

$$(\overline{\pi}_j - \underline{\pi}_j)(z - 1) + \underline{\pi}_j \,\overline{\pi}_j (z^{1/\overline{\pi}_j} - z^{1/\underline{\pi}_j}), \tag{52}$$

with $z := q^{m_{k-j+1}} \in [3^{-4/3}, 1]$ and $\underline{\pi}_j \in \{2, 3, 4\}$. The previous computations show that in the given range for z and $\underline{\pi}_j$ (52) is nonnegative, $D_k^{\text{inv}}(j) - D_k^{\text{nat}}(j) \ge 0$, and therefore $\pi_{j-1} = \underline{\pi}_j$, $\pi_j = \overline{\pi}_j$. \square

Lemma 7 (Successive multipliers cannot be (2, 2)). Let $k \ge 2$ and assume (k, m) is optimal for p. Then, for all $j = 1, \ldots, k - 1$, $(\pi_j, \pi_{j+1}) \ne (2, 2)$.

Proof. Suppose there is $1 \leq j \leq k-1$ such that $(\pi_j, \pi_{j+1}) = (2, 2)$. Then $m = (m_1, \ldots, m_k) = (m_1, \ldots, m_{k-j-1}, 4m_{k-j+2}, 2m_{k-j+2}, m_{k-j+2}, \ldots, m_k)$. Consider the nested sequence obtained by removing the (k-j+1)-th stage, $m^j = (m_1, \ldots, m_{k-j-1}, 4m_{k-j+2}, m_{k-j+2}, \ldots, m_k)$. Then

$$D_k(m,p) - D_{k-1}(m^j,p) = \frac{1}{2m_{k-j+2}} - \frac{q^{2m_{k-j+2}}}{m_{k-j+2}} - \frac{q^{4m_{k-j+2}}}{2m_{k-j+2}} + \frac{q^{4m_{k-j+2}}}{m_{k-j+2}}$$
$$= \frac{1}{2m_{k-j+2}} - \frac{q^{2m_{k-j+2}}}{m_{k-j+2}} + \frac{q^{4m_{k-j+2}}}{2m_{k-j+2}}.$$

This expression has the same sign as

$$\frac{1}{2} - q^{2m_{k-j+2}} + \frac{q^{4m_{k-j+2}}}{2}.$$

Writing $x = q^{2m_{k-j+2}}$, we see that we only need to study the sign of $\frac{1}{2} - x + x^2$, $x \in [0, 1]$. Since this function is positive over this interval, we conclude that replacing the strategy (k, m) by $(k-1, m^j)$ reduces the cost, a contradiction to the optimality of (k, m).

Lemma 8 (Only the first multiplier could be 2). Let $k \geq 2$ and (k, m) be optimal for p. Then $\pi_j \neq 2$ for all j > 1.

Proof. Suppose that j > 1 and $\pi_j = 2$. By Lemma 6, $\pi_1 = ... = \pi_{j-1} = 2$. But by Lemma 7 this is impossible. Therefore, the existence of j > 1 with $\pi_j = 2$ leads to a contradiction.

Lemma 9 (All but the first and last multipliers must be 3). Let $k \ge 3$ and (k, m) be optimal for p. Then, $\pi_j = 3$ for all j = 2, ..., k - 1.

Proof. By Lemma 4, $\pi_k = 3$ or 4. Then by Lemma 6, $\pi_{k-1} \le 4$, and Lemma 5 implies $\pi_{k-1} \le 3$. By Lemma 8, $\pi_{k-1} \ne 2$. Then, $\pi_{k-1} = 3$, and by Lemma 6, $\pi_j \le 3$ for all j = 1, ..., k-2. Therefore, by Lemma 8, $\pi_j = 3$ for j = 2, ..., k-2. This completes the proof.

The following result summarizes the information on the optimal strategy collected so far.

Proposition 1 (The four possible optimal strategies). Let (k, m) be optimal for p. If k = 1, $m = \pi = (3)$ or $m = \pi = (4)$. Otherwise,

$$\pi = (2 \text{ or } 3, 3, \dots, 3, 3 \text{ or } 4).$$
 (53)

Proof. Follows from Lemmas 4–9.

Proof of Theorem 1. The result follows from Proposition 1. \Box

Building upon the previous proposition, the following result establishes the number k of pooled stages associated to an optimal strategy, which is expressed in terms of the probability p and the particular form of the strategy.

Proposition 2 (Optimal length k). Let $p \leq \rho_0$ and (k, m) be a strategy such that

$$D_k(m,p) \le D_{k-1}((m_2,\ldots,m_k),p) \land D_{k+1}((m_0,\ldots,m_k),p), \tag{54}$$

for any multiple m_0 of m_1 . Then,

1. if $\pi = (2, 3, ..., 3)$, then

$$k = k_{23} := \left\lfloor \frac{\log(\log(3)) - \log(2)}{\log(3)} - \frac{\log(|\log(q)|)}{\log(3)} + 1 \right\rfloor = \left\lfloor \log_3\left(\frac{1}{|\log_3(q)|}\right) - \log_3(2) + 1 \right\rfloor, \quad (55)$$

2. if $\pi = (2, 3, \dots, 3, 4)$, then

$$k = k_{24} \in \left(\log_3\left(\frac{1}{|\log_3(q)|}\right) - \log_3(8) + 1, \ \log_3\left(\frac{1}{|\log_3(q)|}\right) - \log_3(8) + 2 + \log_3(\log_3(4))\right] \cap \mathbb{N}, \ (56)$$

3. if $\pi = (3, 3, \dots, 3)$, then

$$k = k_3 := \left\lfloor \log_3 \left(\frac{1}{|\log_3(q)|} \right) \right\rfloor, \tag{57}$$

4. if $\pi = (3, 3, \dots, 3, 4)$, then

$$k = k_{34} \in \left(\log_3\left(\frac{1}{|\log_3(q)|}\right) - \log_3(4), \ \log_3\left(\frac{1}{|\log_3(q)|}\right) - \log_3(4) + 1 + \log_3(\log_3(4))\right] \cap \mathbb{N}.$$
 (58)

Proof. Let us sketch the proof of (55). By Lemma 3 and the fact that $m_1 = 3m_2$, we have that $\log(3) > m_1 |\log(q)| \ge \log(3)/3$. After some algebraic manipulation these inequalities imply (55). We may prove (56), (57), and (58) using a similar sequence of arguments.

We use later the following a priori bounds for p in terms of the optimal strategy.

Corollary 1 (A priori bounds for p). Let (k, m) be a nested strategy satisfying (54). Then,

if
$$\pi = (3, 3, \dots, 3, 3)$$
, then $1 - (3^{-1/9})^{1/3^{k-1}} \le p \le 1 - (3^{-1/3})^{1/3^{k-1}}$; (59)

if
$$\pi = (3, 3, \dots, 3, 4)$$
, then $1 - (4^{-1/12})^{1/3^{k-1}} \le p \le 1 - (3^{-1/4})^{1/3^{k-1}}$. (60)

Proof. The statements follow from (57) and (58), respectively.

We have checked that for a large range of values of p the optimal strategy has $\pi_1 = 3$:

Conjecture 2 (Corroborated for $p > 2^{-51}$). Let $p \in (2^{-51}, 1 - 3^{-1/3})$ and (k, m) be optimal for p. Then, if k = 1, $m = \pi = (3)$ or $m = \pi = (4)$. Otherwise, $\pi = (3, 3, ..., 3, 3 \text{ or } 4)$.

Corroboration. Given $q \in [3^{-1/3}, 1)$ we proceed as follows:

- 1. Find $k = k_{23}(p)$ using (55) and define $D_{23}(p)$ as the cost of using the strategy defined by $k = k_{23}(p)$, $\pi_1 = 2$ and $\pi_k = 3$.
- 2. If the right-hand side of (56) is nonempty, compute $k_{24}(p)$ as the unique integer that satisfies (56) and define $D_{24}(p)$ as the cost of using the strategy defined by $k = k_{24}(p)$, $\pi_1 = 2$ and $\pi_k = 4$. Otherwise, define $D_{24}(p) = \infty$.
- 3. Proceed as in the previous steps and use (57) and (58) to determine, respectively, $k_3(p)$ and $k_{34}(p)$, if the latter is well defined. Define $D_{33}(p)$ and $D_{34}(p)$, respectively, as the costs of using the strategy defined by $k = k_3(p)$, $\pi_1 = 3$ and $\pi_k = 3$, and the one defined by $k = k_{34}(p)$, $\pi_1 = 3$ and $\pi_k = 4$, when $k_{34}(p)$ exists.
- 4. Define $\Phi(p) = \min\{D_{33}(p), D_{34}(p)\} \min\{D_{23}(p), D_{24}(p)\}$

Given p in the allowed domain, if $\Phi(p) < 0$ the strategies with $\pi_1 = 3$ are better than the strategies with $\pi_1 = 2$. The property $\Phi(p) < 0$ has been corroborated for $p \ge 2^{-51}$ using multiple precision computations and careful floating point analysis for the smallest values of p. Walter Mascarenhas showed that the computations for $p = 2^{-51}$ may be processed without rounding errors confirming the conjecture that $\min\{D_{33}, D_{34}\} < \min\{D_{23}, D_{24}\}$ for this value of p. The result follows from Proposition 1.

Lemma 10 (A priori transition points). Let $k \geq 1$, λ_k, ρ_k as defined in (30)-(31) and $p < \rho_{k-1}$. Then,

$$\operatorname{sign}(D_k(m_{33}, p) - D_k(m_{34}, p)) = \operatorname{sign}(\lambda_k - p), \tag{61}$$

$$sign(D_k(m_{34}, p) - D_{k+1}(m_{33}, p)) = sign(\rho_k - p).$$
(62)

Define the functions $F, G: (0,1) \to \mathbb{R}$ by

$$F(a) := \frac{1}{12} - e^{-3a} + e^{-4a}, \qquad G(a) := -\frac{7}{36} - e^{-4a} + \frac{1}{3}e^{-9a} + e^{-3a}. \tag{63}$$

Let α_1 be the smallest root of F and β the only root of G. Then

$$\lambda_k = 1 - e^{-\alpha_1/3^{k-1}}, \qquad \rho_k = 1 - e^{-\beta/3^{k-1}}.$$
 (64)

Proof. Denoting $a := 3^{k-1} |\log(1-p)|$ we have

$$D_k(m_{33}, p) - D_k(m_{34}, p) = \frac{1}{3k-1}F(a);$$
 (65)

$$D_k(m_{34}, p) - D_{k+1}(m_{33}, p) = \frac{1}{3^{k-1}}G(a).$$
 (66)

Elementary computations show that G is continuous, strictly decreasing in [0,1] and $\beta \approx 0.1164$ is its unique root in (0,1). Hence, G(a) is positive for $a < \beta$ and negative for $a > \beta$, which in turn implies that (62) holds for all $k \ge 1$ with $\rho_k = 1 - e^{-\beta/3^{k-1}}$.

Similarly, F is continuous, has roots at $\alpha_1 \approx 0.1323$ and $\alpha_2 \approx 0.5343$, F(a) is negative for a in (α_1, α_2) and positive for $a < \alpha_1$ and $a > \alpha_2$. If $p < \rho_0 = 1 - 3^{-1/3}$, recalling the definition of a, we have that for k = 1, $a = |\log(1-p)| < |\log 3^{-1/3}| \approx 0.3662 < \alpha_2$. This implies F(a) < 0 for $a \in (\alpha_1, 0.3662)$, which implies (61) for k = 1 and $\lambda_1 = 1 - e^{-\alpha_1}$. Now we proceed by induction. Assume (61) holds for all $j \le k - 1$ and take $k \ge 2$ and $p < \rho_{k-1}$. By (62), the cost of (k, m_{33}) is smaller than the cost of $(k - 1, m_{34})$, which is smaller than the cost of $(k - 1, m_{33})$, by the inductive hypothesis. This and (39) imply $a = 3^{k-1} |\log(1-p)| \le (\log 3)/3 \approx 0.3662 < \alpha_2$. Hence, if $\alpha_1 < a < (\log 3)/3$ then F(a) < 0, while if $a < \alpha_1$ then F(a) > 0, and solving for p we get that (61) holds for k with $\lambda_k = 1 - e^{-\alpha_1/3^{k-1}}$.

Lemma 11 (Transition points). For each $p \leq \rho_0$ we have

$$\min_{j,\ell \ge 1} \left(D_j(m_{33}, p) \wedge D_\ell(m_{34}, p) \right) = \begin{cases} D_k(m_{33}, p) & \text{if } \lambda_k \le p \le \rho_{k-1}, \\ D_k(m_{34}, p) & \text{if } \rho_k \le p \le \lambda_k. \end{cases}$$
(67)

Proof. Fix $k \ge 1$ and call $a := 3^{k-1} |\log q|$. Let (k', m') realize the minimum in (67), then it satisfies (54) and by (59) and (60) we have

If
$$(k', m') = \begin{cases} (k, m_{33}), \text{ then} & a \in (|\log 3^{-1/9}|, |\log 3^{-1/3}|) \approx (0.1221, 0.3662), \\ (k+1, m_{33}), \text{ then} & a \in \frac{1}{3}(|\log 3^{-1/9}|, |\log 3^{-1/3}|) \approx (0.0406, 0.1221), \\ (k, m_{34}), \text{ then} & a \in (|\log 4^{-1/12}|, |\log 3^{-1/4}|) \approx (0.1155, 0.2746), \\ (k+1, m_{34}), \text{ then} & a \in \frac{1}{3}(|\log 4^{-1/12}|, |\log 3^{-1/4}|) \approx (0.0385, 0.0915). \end{cases}$$
(71)

The intervals (68) and (69) are disjoint and they determine intervals for p that are decreasing in k. Similarly (70) and (71) are disjoint and they also determine intervals for p that are decreasing in k. On the other hand, (70) is contained in the union of the closures of (68) and (69). So we only need to compare (k, m_{34}) with (k, m_{33}) and $(k + 1, m_{33})$. But this has been done in Lemma 10.

4 Linearization of the cost function

In order to compare the performance of the scheme with other methods it is necessary to compute the asymptotic cost of the optimal strategy as $p \to 0$. To this end, in this section we study the linearized version of the cost, which is easier to optimize and gives a good approximation to the cost for small p. Only in this section, we allow the pool sizes m_j and multipliers π_j to take non-negative real values. These results will be applied in the next section to estimate the asymptotic cost of the optimal strategy.

Let us fix p and a stage number k+1. We linearize the expected number of tests per individual $D_k = D_k(m, p)$ obtained in (17):

$$D_k = \frac{1}{m_1} + 1 - e^{m_k \log q} + \sum_{j=2}^k \frac{1}{m_j} \left(1 - e^{m_{j-1} \log q} \right) = L_k + \text{error.}$$
 (72)

where the linear approximation $L_k = L_k(m, p)$ is given by

$$L_k := \frac{1}{m_1} + m_k p + p \sum_{j=2}^k \frac{m_{j-1}}{m_j}.$$
 (73)

The linearized cost L_k coincides with the cost proposed by Finucan [9], who assumed that for suitable p and m_1 there is at most one infected individual per pool at all stages; we give some details after Lemma 14.

In the next lemma we show that the cost is bounded above by the linearized cost, and provide an estimate for the difference. The result is proved in Appendix A.2.

Lemma 12 (Domination and error bounds). Let $p \in [0, \frac{1}{2}]$. Let $m = (m_1, \dots, m_k) \in \mathbb{R}^k_{\geq 1}$. Then

1. The linearized cost is an upper bound to the cost,

$$D_k(m,p) \le L_k(m,p). \tag{74}$$

2. If $\frac{m_{i-1}}{m_i} \le \ell$ for $2 \le i \le k+1$, with $m_{k+1} := 1$, then

$$|D_k(m,p) - L_k(m,p)| \le \ell m_1 \log^2 q + \ell k p^2.$$
 (75)

In particular, when $\frac{m_j}{m_{j+1}} = \mu > 0, 1 \le j \le k$, equation (75) becomes

$$|D_k(m,p) - L_k(m,p)| \le \mu^{k+1} \log^2 q + \mu k p^2.$$
(76)

Define the optimal values for L_k by

$$m^{\sharp}(k) = (m_1^{\sharp}(k), \dots, m_k^{\sharp}(k)) := \underset{(m_1, \dots, m_k) \in \mathbb{R}_+^k}{\arg \min} L_k \text{ and}$$
 (77)

$$L_k^{\sharp} := L_k(m^{\sharp}(k), p). \tag{78}$$

In the next two lemmas we compute the optimal linearized values, see also [9].

Lemma 13 (Optimal pool sizes). Let $p \in (0,1)$ and $k \in \mathbb{N}$, $k \geq 2$. Then

$$m_j^{\sharp}(k) = p^{-\frac{k-j+1}{k+1}}, \qquad 1 \le j \le k.$$
 (79)

$$L_k^{\sharp} = (k+1) \, p^{\frac{k}{k+1}}. \tag{80}$$

Proof. For $k \geq 3$ we get

$$\frac{\partial L_k}{\partial m_1} = -\frac{1}{m_1^2} + \frac{p}{m_2},\tag{81}$$

$$\frac{\partial L_k}{\partial m_i} = -\frac{pm_{i-1}}{m_i^2} + \frac{p}{m_{i+1}}, \qquad 2 \le i \le k-1,$$
 (82)

$$\frac{\partial L_k}{\partial m_k} = -\frac{pm_{k-1}}{m_k^2} + p. \tag{83}$$

In order to find critical points we look for values of m_j , $1 \le j \le k$ where these derivatives vanish. We get

$$\frac{\partial L_k}{\partial m_k} = 0 \iff m_{k-1} = m_k^2 \qquad \text{from (83)}$$

$$\frac{\partial L_k}{\partial m_i} = 0 \iff m_{i-1} = \frac{m_i^2}{m_{i+1}} \qquad \text{for } 2 \le i \le k-1, \tag{85}$$

$$\frac{\partial L_k}{\partial m_1} = 0 \iff m_2 = pm_1^2 \tag{86}$$

Given m_k we use (84) and (85) to solve backwards in the index i, and we get

$$m_{k-1} = m_k^2$$
, $m_{k-2} = \frac{m_{k-1}^2}{m_k} = m_k^3$, $m_{k-3} = \frac{m_{k-2}^2}{m_{k-1}} = m_k^4$
and, in general, $m_{k-j} = m_k^{j+1}$, $0 \le j \le k-1$. (87)

We replace the values of m_1 and m_2 in (86) to obtain the equation

$$m_k^{k-1} = p m_k^{2k} \iff m_k = p^{-\frac{1}{k+1}},$$
 (88)

from where we get (79). We show in Appendix A.3 that the Hessian matrix of L_k evaluated at the critical point $(m_1^{\sharp}(k), \ldots, m_k^{\sharp}(k))$ is positive definite, and hence this is a minimum of L_k .

Substituting (79) in (73) yields
$$L_k^{\sharp} = p^{\frac{k}{k+1}} + kp \, p^{-\frac{1}{k+1}} = (k+1) \, p^{\frac{k}{k+1}}.$$

We now optimize L_k^{\sharp} as a function of k. Denote

$$L^{\sharp} = L^{\sharp}(p) := \min_{k \in \mathbb{R}_+} L_k^{\sharp}; \qquad k^{\sharp} := \arg\min_{k \in \mathbb{R}_+} L_k^{\sharp}. \tag{89}$$

In general $k^{\sharp} \in \mathbb{R} \setminus \mathbb{N}$. Notice that when k is not a positive integer it is not possible to define a vector (m_1, \ldots, m_k) where to evaluate L_k .

Lemma 14 (Optimal number of stages). For any $p \in (0,1)$ we have

$$k^{\sharp} = \log \frac{1}{p} - 1, \quad L^{\sharp} = e \, p \log(1/p).$$
 (90)

Furthermore, if $p = e^{-u}$ for some integer $u \ge 2$, then $k^{\sharp} = u - 1$ and

$$L^{\sharp} = L_{k^{\sharp}}(m^{\sharp}, p), \quad where \quad m^{\sharp} = (e^{u-1}, \dots, e).$$
 (91)

Proof of Lemma 14. We compute the derivative

$$\frac{\partial L_k^{\sharp}}{\partial k} = p^{\frac{1}{k+1}} \left[1 + \frac{\log p}{1+k} \right],$$

which vanishes at $k = k^{\sharp} = \log \frac{1}{p} - 1$. This is in fact a global minimum of L_k^{\sharp} , for a given value of p. We now replace this value in L_k^{\sharp} to get

$$L^{\sharp} = p^{1 - \frac{1}{\log(1/p)}} \log \frac{1}{n} = e p \log(1/p).$$

Under $p = e^{-u}$ we have $k^{\sharp} = u - 1$, which replaced in (79) gives

$$m_{k^{\sharp}}^{\sharp} = e \quad \text{and} \quad m_{j}^{\sharp} = e^{k-j+1}.$$

Remark Finucan [9] proposes to iterate Dorfman's strategy with non necessarily nested pools, under the assumption that at every stage each pool has at most one infected individual. Call U := number of infected individuals in a population of size N, U has Binomial(N, p) distribution. The number of individuals to be tested in the i-th stage is Um_{i-1} , and the total number of tests is

$$\frac{N}{m_1} + \frac{Um_1}{m_2} + \frac{Um_2}{m_3} + \dots + \frac{Um_{k-1}}{m_k} + Um_k. \tag{92}$$

Dividing by N and taking expectation, Finucan gets the linearized cost $L_k(m,p)$ defined in (73) and derives the results of Lemmas 13 and 14. He also shows that these optimal values maximize the information gain per test in the case that there is at most one infected individual per pool. However, the hypothesis that there is at most one infected individual per pool is not satisfied for the optimal values (79). Indeed, when $m_1 \approx 1/p$, the number of infected individuals per pool is approximately Poisson with mean 1. In any case, Finucan's cost provides an upper bound to the true cost of the strategy (k, m), as it in fact computes the number of tests in the worst case scenario, this is proved rigorously in Lemma 12. This result can also be derived using an information-based approach since the least informative case is that in which the infected samples are as uniformly distributed as possible which, in the case of interest here, corresponds to having at most one infected individual per pool at all stages.

5 Optimal cost, and comparison with the strategy $(3^k, \ldots, 3)$

In this section we show that the optimal strategy has cost $O(p \log(1/p))$, and compare this cost with that of (k_3, m_{33}) , where $k_3(p)$ given in (57) denotes the optimal number of stages within the family of strategies (k, m_{33}) defined in (26). We have seen in Theorem 1 that these strategies are optimal for a wide range of infection probabilities $p \in (0, 1)$.

Theorem 2. Let $p \in [0, 1 - 3^{-1/3}]$, $k_3 = k_3(p)$ as in (57). Then

$$D_{k_3}(m_{33}, p) \le \frac{3}{\log 3} p \log(1/p) + 6p, \tag{93}$$

Let $D^{\text{opt}}(p)$ be the cost of the optimal strategy, (23). Then

$$D^{\text{opt}}(p) = O(p \log(1/p)), \tag{94}$$

and furthermore

$$\left| D_{k_3}(m_{33}, p) - D^{\text{opt}}(p) \right| \le \left(\frac{3}{\log 3} - e \right) p \log(1/p) + 12p + 4p^2 \log(1/p)
\le 0.013 p \log(1/p) + 12p + O(p^2 \log(1/p)).$$
(95)

Proof. Since the cost of a strategy is bounded by its linearized cost (74) we have

$$D_{k_3}(m_{33}, p) \le L_{k_3}((3^{k_3}, \dots, 3), p)$$

$$= \frac{1}{3^{k_3}} + 3pk_3 \qquad \text{by (73) and the constant ratio } \frac{m_{j-1}}{m_j} = 3.$$
 (96)

Now

$$3^{k_3} \ge \frac{\log 3}{3} \frac{1}{\log 1/q} \ge \frac{\log 3}{3} \frac{1}{p(1+p)} \ge \frac{\log 3}{6} \frac{1}{p},\tag{97}$$

and

$$3pk_3 \le 3p \log_3 \left(\frac{1}{\log_3(1/q)}\right) = -\frac{3p}{\log 3} \left[\log \log(1/q) - \log \log 3\right]$$

$$\le \frac{3}{\log 3} p \log(1/p) + \frac{3 \log \log 3}{\log 3} p. \tag{98}$$

Apply bounds (97) and (98) to (96) to obtain

$$D_{k_3}(m_{33}, p) \le \frac{3}{\log 3} p \log(1/p) + 6p, \tag{99}$$

which is (93).

We next derive a lower bound. Let $(k, m) \in \mathcal{M}$ be the optimal strategy for p, so that $D^{\text{opt}}(p) = D_k(m, p)$. By Lemma 12, we have

$$D_{k_3}(m_{33}, p) \ge D_k(m, p) \ge L_k(m, p) - \ell m_1 \log^2 q - \ell k p^2, \tag{100}$$

where

$$\ell = \max_{2 \le i \le k} \frac{m_{i-1}}{m_i} \le 4 \quad \text{(Proposition 1)}, \quad k \le 1 + \log_3 \frac{1}{\log_3(1/q)} \quad \text{(Proposition 2)},$$
 and $m_1 \le \frac{4}{3} \frac{1}{\log_3(1/q)}.$

The bound on m_1 follows from $m_2|\log(q)| \leq \frac{\log(3)}{3}$ (Lemma 3) and hence $m_1 \leq 4m_2 < \frac{4}{3} \frac{1}{\log_3(1/q)}$. Replace these bounds in (100) and use that by Lemma 14 $L_{k^*}(m^*, p) \geq ep \log(1/p)$, to get

$$D_{k_3}(m_{33}, p) \ge D^{\text{opt}}(p) \ge ep \log(1/p) - \frac{16}{3} \frac{\log^2(q)}{\log_3(1/q)} - 4p^2 \log\left(\frac{1}{\log_3(1/q)}\right) - 4p^2$$

$$\ge ep \log(1/p) - \frac{16\log(3)}{3} p - \frac{4}{\log 3} p^2 \log(1/p) - \left(\frac{4\log\log(3)}{\log(3)} + 4\right)p^2 \qquad (101)$$

Inequalities (99) and (101) imply that $D^{\text{opt}}(p) = O(p \log(1/p))$. Moreover,

 $ep \log(1/p) - 6p - 4p^2 \log(1/p) - 5p^2 15p^2 \le D^{\text{opt}}(p) \le D_{k_3}((3^{k_3}, \dots, 3), p) \le \frac{3}{\log 3} p \log(1/p) + 6p$, and in particular

$$|D_{k_3}(m_{33}, p) - D^{\text{opt}}(p)| \le \left(\frac{3}{\log 3} - e\right) p \log(1/p) + 12p + 4p^2 \log(1/p) + 5p^2$$

$$\le 0.013 p \log(1/p) + 12p + O\left(p^2 \log(1/p)\right),$$

the bound in (95).

A Appendix

A.1 Computation of the variance

We compute here $Var(T_k)$. We start with k+1=3. From (9) we get

$$\operatorname{Var}(T_2) = \frac{m^2}{m_2^2} q^{m_1} (1 - q^{m_1}) + m_2^2 \frac{m_1}{m_2} q^{m_2} (1 - q^{m_2})$$
(102)

$$+2 m_2^2 \sum_{i \neq j} \text{Cov}(1 - \phi_{1,i}, 1 - \phi_{1,j}) + 2 m_1 \sum_{i=1}^{\frac{m_1}{m_2}} \text{Cov}(1 - \phi_1, 1 - \phi_{1,i}).$$
 (103)

The first sum in (103) vanishes because $1 - \phi_j$ and $1 - \phi_k$ are independent if $j \neq k$, while

$$Cov(1 - \phi_1, 1 - \phi_{1,i}) = E[(1 - \phi_1)(1 - \phi_{1,i})] - E[1 - \phi_1] E[1 - \phi_{1,i}]$$

= $E[1 - \phi_{1,i}] - (1 - q^{m_1})(1 - q^{m_2}) = (1 - q^{m_2}) q^{m_1}.$ (104)

where we used (10) in the first identity of (104). Replacing in (102) we get

$$\operatorname{Var}(T_2) = \frac{m_1^2}{m_2^2} q^{m_1} (1 - q^{m_1}) + m_2 m_1 q^{m_2} (1 - q^{m_2}) + 2 \frac{m_1^2}{m_2} q^{m_1} (1 - q^{m_2}). \tag{105}$$

The previous argument can be extended to several stages, as long as each pool size is a multiple of the pool size in the following stage. This is the content of (21) and (22) which we prove next.

Proof of (21) and (22). From (16) we get

$$\operatorname{Var}(T_k) = \mu^2 \left\{ \operatorname{Var}(1 - \phi_1) + \dots + \sum_{i_2=1}^{\frac{m_1}{m_2}} \sum_{i_3=1}^{\frac{m_2}{m_3}} \dots \sum_{i_k=1}^{\frac{m_{k-1}}{m_k}} \operatorname{Var}(1 - \phi_{1,i_2,\dots,i_k}) \right\}$$
(106)

$$+2\mu^{2} \left\{ \sum_{i_{2}=1}^{\frac{m_{1}}{m_{2}}} \operatorname{Cov}(1-\phi_{1}, 1-\phi_{1, i_{2}}) + \dots + \sum_{i_{2}=1}^{\frac{m_{1}}{m_{2}}} \sum_{i_{3}=1}^{\frac{m_{2}}{m_{3}}} \dots \sum_{i_{k}=1}^{\frac{m_{k-1}}{m_{k}}} \operatorname{Cov}(1-\phi_{1}, 1-\phi_{1, i_{2}, \dots, i_{k}}) \right\}$$
(107)

$$+2\mu^{2} \left\{ \sum_{i_{2}=1}^{\frac{m_{1}}{m_{2}}} \left[\sum_{i_{3}=1}^{\frac{m_{2}}{m_{3}}} \operatorname{Cov}(1-\phi_{1,i_{2}},1-\phi_{1,i_{2},i_{3}}) + \dots + \sum_{i_{3}=1}^{\frac{m_{2}}{m_{3}}} \dots \sum_{i_{k}=1}^{\frac{m_{k-1}}{m_{k}}} \operatorname{Cov}(1-\phi_{1,i_{2}},1-\phi_{1,i_{2},\dots,i_{k}}) \right] \right\}$$

$$(108)$$

 $+ \dots$

$$+2\mu^{2} \left\{ \sum_{i_{2}=1}^{\frac{m_{1}}{m_{2}}} \cdots \sum_{i_{k-1}=1}^{\frac{m_{k-2}}{m_{k-1}}} \left[\sum_{i_{k}=1}^{\frac{m_{k-1}}{m_{k}}} \operatorname{Cov}\left(1-\phi_{1,i_{2},\dots,i_{k-1}},1-\phi_{1,i_{2},\dots,i_{k}}\right) \right] \right\}.$$

$$(109)$$

The first line (106) follows by adding the variances of each of the sums in (16), and using that terms belonging to the same sum are independent, hence that are no covariance terms arising from each of the individual sums. We then compute the covariances between the different sums, and we take advantage of the fact that if l < n, then $1 - \phi_{1,i_2,...,i_l}$ and $1 - \phi_{1,j_2...j_n}$ are independent unless $i_{\ell} = j_{\ell}$ for all $1 \le \ell \le l$, and in this case

$$Cov(1 - \phi_{1,i_2...,i_l}, 1 - \phi_{1,i_2...,i_n}) = q^{m_{l+1}}(1 - q^{m_{n+1}}),$$
(110)

by a computation similar to (104). Recall that $1 - \phi_{1,i_2,...,i_j} \sim \text{Bernoulli}(1 - q^{m_{j+1}})$, hence

$$Var(1 - \phi_{1,i_2,...,i_j}) = q^{m_{j+1}} (1 - q^{m_{j+1}}).$$
(111)

Substituting (110) and (111) in the expression for the variance above, we have

$$\operatorname{Var}(T_{k}) = \mu^{2} \left\{ q^{m_{1}} (1 - q^{m_{1}}) + \mu q^{m_{2}} (1 - q^{m_{2}}) + \dots + \mu^{k-1} q^{m_{k}} (1 - q^{m_{k}}) \right\}$$

$$+ 2\mu^{2} \left\{ \mu q^{m_{1}} (1 - q^{m_{2}}) + \mu^{2} q^{m_{1}} (1 - q^{m_{3}}) + \dots + \mu^{k-1} q^{m_{1}} (1 - q^{m_{k}}) \right\}$$

$$+ 2\mu^{2} \left\{ \mu^{2} q^{m_{2}} (1 - q^{m_{3}}) + \dots + \mu^{k-1} q^{m_{2}} (1 - q^{m_{k}}) \right\}$$

$$+ \dots$$

$$+ 2\mu^{2} \left\{ \mu^{k-1} q^{m_{k-1}} (1 - q^{m_{k}}) \right\}.$$

$$(112)$$

If we rewrite (112) by collecting all terms that have a factor $(1 - q^{m_i})$, $1 \le i \le k$, we get the expression in (21).

A.2 Error in the linear approximation

Proof of Lemma 12. We have

$$D_k(m,p) - L_k(m,p) = \left(1 - e^{m_k \log q} - m_k p\right) + \sum_{j=2}^k \frac{1}{m_j} \left(1 - e^{m_{j-1} \log q} - m_{j-1} p\right).$$
(113)

To show that the error is non positive it suffices to prove that

$$f(p) = 1 - e^{m_j \log q} - m_j p \le 0,$$
 $0 \le p < 1$

for any given $1 \le j \le k$. We have f(0) = 0 and

$$f'(p) = \frac{m_j}{q} e^{m_j \log q} - m_j$$

$$= m_j \left[\frac{e^{m_j \log q}}{q} - 1 \right] = m_j \left[\frac{q^{m_j}}{q} - 1 \right]$$

$$= m_j \left[q^{m_j - 1} - 1 \right] \le 0.$$

because $m_j \ge 1$. This implies that f is decreasing and f(p) < 0 for all p, and item i) in the lemma follows.

To prove item ii), note that by the inequality $|1 - e^x + x| \le \frac{x^2}{2}$ on $x \le 0$, we have

$$\left| \frac{1 - e^{m_{j-1}\log q}}{m_j} + \frac{m_{j-1}}{m_j}\log q \right| \le \frac{1}{2} \frac{m_{j-1}^2 \log^2 q}{m_j}.$$

Denote $m = (m_1, \ldots, m_k)$ and recall the notation $m_{k+1} := 1$. Then

$$\left| D_k(m,p) - \left(\frac{1}{m_1} - m_k \log q - \sum_{j=2}^k \frac{m_{j-1}}{m_j} \log q \right) \right| \le \frac{1}{2} \sum_{j=2}^{k+1} \frac{m_{j-1}^2 \log^2 q}{m_j} \\
\le \frac{1}{2} \ell \log^2 q \sum_{j=2}^{k+1} \frac{m_1}{2^{j-2}} \quad \text{using } m_j \le \frac{m_1}{2^{j-1}} \\
\le \ell m_1 \log^2 q. \tag{114}$$

On the other hand

$$\left| L_k(m,p) - \left(\frac{1}{m_1} - m_k \log q - \sum_{j=2}^k \frac{m_{j-1}}{m_j} \log q \right) \right| = \left| p + \log q \right| \sum_{j=2}^{k+1} \frac{m_{j-1}}{m_j} \le k \ell p^2, \tag{115}$$

where the last line follows from the inequality $|x + \log(1 - x)| \le x^2$, $0 \le x \le \frac{1}{2}$. The result follows from (114) and (115).

A.3 Positive definite Hessian matrix

We prove here that the critical point (79) is indeed a minimum of L_k , for given k. The Hessian matrix of L_k is a tridiagonal symmetric matrix H_k with entries

$$H_{11} = \frac{2}{m_1^3}, \qquad H_{ii} = \frac{2pm_{i-1}}{m_i^3}, \qquad 2 \le i \le k,$$

$$H_{i\,i+1} = H_{i+1\,i} = -\frac{p}{m_{i+1}^2}, \qquad 1 \le i \le k-1,$$
and $H_{ij} = 0$ if $|i-j| > 1$.

Let us denote by $H^{\sharp} = H((m_1^{\sharp}(k), \dots, m_k^{\sharp}(k))$. To simplify notation, let $\mu := p^{-\frac{1}{k+1}}$, so that $m_j^{\sharp}(k) = \mu^{k-j+1}$. We have

$$H_{ii} = 2\mu p^3 \mu^{2i},$$
 $2 \le i \le k,$
 $H_{ii+1} = H_{i+1 i} = -p^3 \mu^{2(i+1)},$ $1 \le i \le k-1,$
and $H_{ij} = 0$ if $|i-j| > 1.$

Given $\mathbf{x} = (x_1, \dots, x_k) \in \mathbb{R}^k$, let us define $\mathbf{y} := (\mu x_1, \mu^2 x_2, \dots, \mu^k x_k)$. We compute

$$\mathbf{x}^{t} H^{\sharp} \mathbf{x} = p^{3} \left[\sum_{i=1}^{k} 2\mu \mu^{2i} x_{i}^{2} - 2 \sum_{i=1}^{k-1} \mu^{2(i+1)} x_{i} x_{i+1} \right]$$

$$= p^{3} \left[\sum_{i=1}^{k} 2\mu y_{i}^{2} - 2 \sum_{i=1}^{k-1} \mu y_{i} y_{i+1} \right]$$

$$= \mu p^{3} \left[y_{1}^{2} + (y_{1} - y_{2})^{2} + (y_{2} - y_{3})^{2} + \dots + (y_{k-1} - y_{k})^{2} + y_{k}^{2} \right] \ge 0,$$

and $\mathbf{x}^t H^{\sharp} \mathbf{x} = 0$ if and only if $y_1 = y_2 = \dots y_k = 0$, or, in terms of the original vector, $\mathbf{x} = 0$. We conclude that H^{\sharp} is positive definite.

Acknowledgments

We would like to thank Pablo Aguilar, Alejandro Colaneri, Hugo Menzella, Juliana Sesma and Sergio Chialina for bringing this problem to our attention and encouraging us to study it. We thank Leandro Martínez and Walter Mascarenhas for their help with the accurate computation of $\Phi(p)$ when $p=2^{-51}$. P.A.F. would like to thank Luiz-Rafael Santos for comments and reference suggestions.

This work was partially supported by UBA (UBACyT 20020170100482BA, 20020160100155BA) and ANPCyT (PICT 2015-3824, 2015-3583, 2018-02026, 2018-02842).

References

- [1] M. Aldridge, Rates of adaptive group testing in the linear regime, in 2019 IEEE International Symposium on Information Theory (ISIT), 04 2019, pp. 236–240.
- [2] M. Aldridge, O. Johnson, and J. Scarlett, *Group Testing: An Information Theory Perspective*, Foundations and Trends in Communications and Information Theory Series, Now Publishers, 2019.

- [3] A. Allemann, An efficient algorithm for combinatorial group testing, in Information theory, combinatorics, and search theory, vol. 7777 of Lecture Notes in Comput. Sci., Springer, Heidelberg, 2013, pp. 569–596.
- [4] C. R. Bilder and J. M. Tebbs, *Pooled-testing procedures for screening high volume clinical specimens in heterogeneous populations*, Statistics in Medicine, 31 (2012), pp. 3261–3268.
- [5] M. S. Black, C. R. Bilder, and J. M. Tebbs, Optimal retesting configurations for hierarchical group testing, Journal of the Royal Statistical Society: Series C (Applied Statistics), 64 (2015), pp. 693–710.
- [6] P. Damaschke and A. S. Muhammad, Randomized group testing both query-optimal and minimal adaptive, in SOFSEM 2012: theory and practice of computer science, vol. 7147 of Lecture Notes in Comput. Sci., Springer, Heidelberg, 2012, pp. 214–225.
- [7] L. Dong, J. Zhou, C. Niu, Q. Wang, Y. Pan, S. Sheng, X. Wang, Y. Zhang, J. Yang, M. Liu, Y. Zhao, X. Zhang, T. Zhu, T. Peng, J. Xie, Y. Gao, D. Wang, Y. Zhao, X. Dai, and X. Fang, Highly accurate and sensitive diagnostic detection of sars-cov-2 by digital pcr, medRxiv, (2020).
- [8] R. DORFMAN, The detection of defective members of large populations, Ann. Math. Statist., 14 (1943), pp. 436–440.
- [9] H. M. FINUCAN, *The blood testing problem*, Journal of the Royal Statistical Society. Series C (Applied Statistics), 13 (1964), pp. 43–50.
- [10] L. E. Graff and R. Roeloffs, Group testing in the presence of test error; an extension of the Dorfman procedure, Technometrics, 14 (1972), pp. 113–122.
- [11] R. Hanel and S. Thurner, Boosting test-efficiency by pooled testing strategies for sars-cov-2, 2020.
- [12] F. K. HWANG, A method for detecting all defective members in a population by group testing, Journal of the American Statistical Association, 67 (1972), pp. 605–608.
- [13] H.-Y. Kim, M. G. Hudgens, J. M. Dreyfuss, D. J. Westreich, and C. D. Pilcher, Comparison of group testing algorithms for case identification in the presence of test error, Biometrics, 63 (2007), pp. 1152–1163.
- [14] C. H. Li, A sequential method for screening experimental variables, J. Amer. Statist. Assoc., 57 (1962), pp. 455–477.
- [15] C. S. McMahan, J. M. Tebbs, and C. R. Bilder, *Informative Dorfman screening*, Biometrics, 68 (2012), pp. 287–296.
- [16] C. Mentus, M. Romeo, and C. Dipaola, Analysis and applications of non-adaptive and adaptive group testing methods for covid-19, medRxiv, (2020).
- [17] M. MÉZARD AND C. TONINELLI, Group testing with random pools: optimal two-stage algorithms, IEEE Trans. Inform. Theory, 57 (2011), pp. 1736–1745.
- [18] N. SINNOTT-ARMSTRONG, D. KLEIN, AND B. HICKEY, Evaluation of group testing for sars-cov-2 rna, medRxiv, (2020).

- [19] M. SOBEL AND P. A. GROLL, Group testing to eliminate efficiently all defectives in a binomial sample, The Bell System Technical Journal, 38 (1959), pp. 1179–1252.
- [20] A. Sterrett, On the detection of defective members of large populations, The Annals of Mathematical Statistics, 28 (1957), pp. 1033–1036.
- [21] T. Suo, X. Liu, M. Guo, J. Feng, W. Hu, Y. Yang, Q. Zhang, X. Wang, M. Sajid, D. Guo, Z. Huang, L. Deng, T. Chen, F. Liu, K. Xu, Y. Liu, Q. Zhang, Y. Liu, Y. Xiong, G. Guo, Y. Chen, and K. Lan, ddpcr: a more sensitive and accurate tool for sars-cov-2 detection in low viral load specimens, medRxiv, (2020).
- [22] I. Yelin, N. Aharony, E. Shaer-Tamar, A. Argoetti, E. Messer, D. Berenbaum, E. Shafran, A. Kuzli, N. Gandali, T. Hashimshony, Y. Mandel-Gutfreund, M. Halberthal, Y. Geffen, M. Szwarcwort-Cohen, and R. Kishony, Evaluation of covid-19 rt-qpcr test in multi-sample pools, medRxiv, (2020).