# Learning control of quantum systems using frequency-domain optimization algorithms

Daoyi Dong, Chuan-Cun Shu, Jiangchao Chen, Xi Xing, Hailan Ma, Yu Guo, Herschel Rabitz

Abstract—We investigate two classes of quantum control problems by using frequency-domain optimization algorithms in the context of ultrafast laser control of quantum systems. In the first class, the system model is known and a frequency-domain gradient-based optimization algorithm is applied to searching for an optimal control field to selectively and robustly manipulate the population transfer in atomic Rubidium. The other class of quantum control problems involves an experimental system with an unknown model. In the case, we introduce a differential evolution algorithm with a mixed strategy to search for optimal control fields and demonstrate the capability in an ultrafast laser control experiment for the fragmentation of  $Pr(hfac)_3$  molecules.

#### I. INTRODUCTION

Controlling quantum systems has become an important task in various emerging areas including photophysics, photochemistry, quantum information, and quantum computing [1], [2], [3], [4], [5], [6]. A number of control methods including Lyapunov control methodology [7], [8], optimal control theory [1], robust control techniques [9], [10], [11], [12] and learning control algorithms [2], [13], [14] have been proposed to achieve various quantum control goals. Here, we focus on quantum optimal control problems where the goal is to design an optimal control field for a quantum system to achieve a given target. Optimal control theory can be developed to solve this class of quantum control problems. A limitation is that analytical optimal fields can usually be obtained only for low-dimensional quantum systems or simple control tasks. Hence, numerical optimization algorithms

D. Dong is with the School of Engineering and Information Technology, University of New South Wales, Canberra, ACT 2600, Australia, and the Department of Chemistry, Princeton University, Princeton, NJ 08544, USA. (email: daoyidong@gmail.com).

C.C. Shu is with the Hunan Key Laboratory of Super-Microstructure and Ultrafast Process, School of Physics and Electronics, Central South University, Changsha 410083, China, and the School of Engineering and Information Technology, University of New South Wales, Canberra, ACT 2600, Australia.(email:cc.shu@csu.edu.cn)

J. Chen, X. Xing and H. Rabitz are with the Department of Chemistry, Princeton University, Princeton, NJ 08544, USA. (emails: jtc5@princeton.edu, xxing@princeton.edu, hrabitz@princeton.edu).

H. Ma is with the Department of Control and Systems Engineering, School of Management and Engineering, Nanjing University, Nanjing 210093, China. (email: nju\_mahailan@sina.com).

Y. Guo is with the Hunan Provincial Key Laboratory of Flexible Electronic Materials Genome Engineering, School of Physics and Electronic Science, Changsha University of Science and Technology, Changsha 410114, China. (email: guoyu1980@outlook.com).

find wide applications to search for an optimal (usually suboptimal) field for many quantum control problems [15]. In simulations, the commonly used optimization algorithms are usually performed in the time domain. The application of these algorithms in experiments may become challenging for the use of ultrafast laser pulses with the duration in femtosecond (fs) (1fs =  $10^{-15}$  second) [16] and attosecond (as)  $(1as = 10^{-18} \text{ second})$  [17] regimes, which can be not directly modulated in the time domain. Experimentally, the current pulse shaping technique allows us to shape the temporal field of an ultrafast pulse [18] by modulating its spectral phase and/or amplitude in the frequency domain. This work will demonstrate how frequency-domain optimization algorithms can be employed in numerical simulations and real experiments to search a temporally shaped ultrafast laser pulse for achieving given quantum control tasks.

For the simulations, we introduce a frequency-domain optimal control method developed recently in [19], [20], [21], which is able to directly calculate the optimized spectral amplitude or phase of an ultrafast laser pulse in the frequency domain while taking account into multiple constraints on the control fields. A gradient-based optimization algorithm is derived for treating a quantum system with known Hamiltonian. This paper shows how such an optimization algorithm can be utilized to optimize the spectral phase of an ultrafast laser pulse, capable of selectively and robustly controlling quantum state transfer to a desired electronic level in a threelevel Rubidium (Rb) atom.

For the experiments, we consider another class of quantum control problems with unknown Hamiltonian (e.g., either for complex quantum systems or when the system is subject to uncertainties). Due to the lack of system model information, it is usually difficult to calculate the gradient of the objective with respect to the control fields, which is crucial in the gradient-based optimization algorithm. To that end, we introduce a frequency-domain differential evolution (DE) algorithm [22] for fragmentation control of Pr(hfac)<sub>3</sub> molecules. DE has shown outstanding capability to search for optimal solutions to various complex quantum control problems [23], [24], [25], [26]. For example, Zahedinejad and his collaborators [24], [27] proposed a subspace-selective self-adaptive DE algorithm for generating high-fidelity quantum gates, showing its high efficiency as compared with the genetic algorithm (GA) and particle swarm optimization (PSO) [28]. Recently, Dong and collaborators [22] developed a Mixed-Strategy based DE algorithm (referred to as MS\_DE) to search for robust control fields in both the time domain and

This work was supported by the Australian Research Council's Discovery Projects funding scheme under Project DP190101566, the National Natural Science Foundation of China (No. 61828303), NSF (CHE-1464569), ARO (W911NF-16-1-0014), and the U.S. Office of Naval Research Global under Grant N62909-19-1-2129, and the Alexander von Humboldt Foundation of Germany.

the frequency domain [29], [22]. In this paper, we experimentally demonstrate the MS\_DE algorithm for controlling the branching ratio of  $PrO^+/PrF^+$  in the photodissociation of  $Pr(hfac)_3$  molecules by shaping the spectral phase of ultrafast laser pulses.

The paper is organized as follows. Section II provides a detailed introduction to the gradient-based optimization algorithm in the frequency domain. The application of the gradient-based optimization algorithm to selective control of quantum state transfer in a three-level Rb atom is demonstrated in Section III. The MS\_DE algorithm is briefly introduced in Section IV. In Section V, we demonstrate experimental results on fragmentation control of Pr(hfac)<sub>3</sub> molecules using femtosecond laser pulses. Concluding remarks are given in Section VI.

# II. GRADIENT ALGORITHM FOR LEARNING CONTROL OF QUANTUM SYSTEMS

In this section, we assume that the model of a quantum system under consideration is known. Consider an *N*-level quantum system and the dynamical evolution of its state  $|\Psi(t)\rangle$  can be described by the following Schrödinger equation

$$i\hbar \frac{d}{dt} |\psi(t)\rangle = \hat{H}(t) |\psi(t)\rangle \tag{1}$$

where  $i = \sqrt{-1}$ ,  $\hbar$  is the reduced Planck constant,  $|\psi(t)\rangle$  is a complex-valued vector (expressed in Dirac notation) in an underlying Hilbert space and  $\hat{H}(t)$  is the system Hamiltonian. In the dipole approximation, the system Hamiltonian  $\hat{H}(t)$ can be written as

$$\hat{H}(t) = \hat{H}_0 - \hat{\mu}u(t) \tag{2}$$

where  $\hat{H}_0$  is the free Hamiltonian and  $\hat{\mu}$  is the dipole operator. We assume that the eigenvalues of  $\hat{H}_0$  are  $E_n$  (n = 1, 2, ..., N) and the corresponding eigenvectors are  $|n\rangle$ ,

$$\hat{H}_0 = \sum_{n=1}^N E_n |n\rangle \langle n|$$

where  $\langle n |$  is the complex conjugate of  $|n\rangle$ , i.e.,  $\langle n | = (|n\rangle)^{\dagger}$ . The time-dependent evolution of the quantum system from the initial state  $|\psi_0\rangle$  to  $|\psi(t)\rangle$  can be described by a unitary operator  $\hat{U}(t)$  with

$$|\boldsymbol{\psi}(t)\rangle = \hat{U}(t)|\boldsymbol{\psi}_0\rangle, \qquad (3)$$

where  $\hat{U}^{\dagger}\hat{U} = \hat{U}\hat{U}^{\dagger} = I$  with identity matrix *I* and  $\hat{U}(0) = I$ . The unitary evolution operator  $\hat{U}(t)$  is governed by the Schrödinger equation

$$i\hbar \frac{d}{dt}\hat{U}(t) = \hat{H}(t)\hat{U}(t).$$
(4)

In the quantum control problem using ultrafast laser fields, the temporal laser field  $\mathscr{E}(t)$  can be written as

$$\mathscr{E}(t) = \operatorname{Re}\left[\int_0^\infty \mathbf{E}(\boldsymbol{\omega}) e^{-\mathrm{i}\boldsymbol{\omega} t} d\boldsymbol{\omega}\right]$$
(5)

where  $\operatorname{Re}(x)$  returns the real part of *x*, the complex spectral field  $\mathbf{E}(\omega)$  can be defined in terms of the real-valued spectral amplitude  $A(\omega) \ge 0$  and real-valued spectral phase  $\phi(\omega)$  as

$$E(\boldsymbol{\omega}) = A(\boldsymbol{\omega})e^{-\mathrm{i}\phi(\boldsymbol{\omega})}.$$
 (6)

The state-of-the-art ultrafast pulse shaping technology has made it possible to manipulate the spectral amplitude  $A(\omega)$  as well as the spectral phase  $\phi(\omega)$  of femtosecond laser pulses. As a result, the temporal control field  $\mathscr{E}(t)$  can be designed by shaping the spectral field  $\mathbf{E}(\omega)$  in the frequency domain.

To formulate our method, the quantum control objective J associated with the expectation value of an arbitrary observable  $\hat{O}$  at the end of the control with  $0 \le t \le T$  can be expressed as

$$J(\hat{O}) = \operatorname{Tr}\left[\hat{U}(T)|\psi_0\rangle\langle\psi_0|\hat{U}^{\dagger}(T)\hat{O}\right]$$
(7)

where  $\hat{O}$  is a Hermitian operator and Tr(A) denotes the trace of A. Now we introduce a dummy variable  $s \ge 0$  to track the trajectory for optimizing the spectral field  $\mathbf{E}(\omega)$ . Then the gradient of J with respect to s can be expressed as

$$g_0(s) \equiv \frac{dJ}{ds} = \int_0^\infty \frac{\delta J}{\delta \mathbf{E}(s,\omega)} \frac{\partial \mathbf{E}(s,\omega)}{\partial s} d\omega.$$
(8)

We aim to develop an iterative algorithm to optimize the objective function *J*. To maximize *J*, we expect  $\frac{dJ}{ds} \ge 0$  during the iterative process. The condition can be satisfied in the absence of constraints by choosing

$$\frac{\partial \mathbf{E}(s,\boldsymbol{\omega})}{\partial s} = \left[\frac{\delta J}{\delta \mathbf{E}(s,\boldsymbol{\omega})}\right]^* \tag{9}$$

where  $a^*$  denotes the conjugate of a.

In practical applications, (9) may be generalized to include a set of equality constraints  $f_k(\mathbf{E}(s, \omega)) = C_k$ , k = 1, ..., K. During the optimization process, these constraints can be written as

$$g_l(s) \equiv \frac{df_k}{ds} = \int_0^\infty \frac{\delta f_k}{\delta E(s,\omega)} \frac{\partial E(s,\omega)}{\partial s} d\omega = 0.$$
(10)

The combined requirements in (8) and (10) can be fulfilled at the same time by [21]

$$\frac{\partial E(s,\omega)}{\partial s} = g_0(s) \int_0^\infty S(\omega' - \omega) \sum_{k=0}^K [\Gamma^{-1}]_{0k} c_k^*(s,\omega') d\omega',$$
(11)

where  $S(\omega' - \omega)$  is the filter function for smoothing the distribution of the spectral phase [19],  $c_k(s, \omega)$  is defined by

$$c_k(s, \boldsymbol{\omega}) = \begin{cases} \frac{\delta J}{\delta E(s, \boldsymbol{\omega})}, & k = 0; \\ \frac{\delta f_k}{\delta E(s, \boldsymbol{\omega})}, & k = 1, \dots, K \end{cases}$$
(12)

and the elements of the  $(K+1) \times (K+1)$  symmetric matrix  $\Gamma$  are given by

$$\Gamma_{kk'} = \int_0^\infty c_k(s,\omega) \int_0^\infty S(\omega'-\omega) c_{k'}^*(s,\omega') d\omega' d\omega.$$
(13)

In practical implementation, we can separately calculate the gradients of J with respect to  $A(s, \omega)$  and  $\phi(s, \omega)$ . This in turn leads to two common used control experimental schemes, i.e., the spectral amplitude control and the spectral phase-only control. For numerical simulations, the two control schemes can be described by

$$\frac{\delta J}{\delta A(s,\omega)} = \int_{-\infty}^{\infty} \frac{\delta J}{\delta \mathscr{E}(s,t)} \frac{\partial \mathscr{E}(s,t)}{\partial A(s,\omega)} dt, \qquad (14)$$

$$\frac{\delta J}{\delta \phi(s,\omega)} = \int_{-\infty}^{\infty} \frac{\delta J}{\delta \mathscr{E}(s,t)} \frac{\partial \mathscr{E}(s,t)}{\partial \phi(s,\omega)} dt.$$
(15)

The gradients  $\frac{\partial \mathscr{E}(s,t)}{\partial A(s,\omega)}$  and  $\frac{\partial \mathscr{E}(s,t)}{\partial \phi(s,\omega)}$  in our situation are analytically given by

$$\frac{\partial \mathscr{E}(s,t)}{\partial A(s,\omega)} = \cos[\phi(s,\omega) - i\omega t], \tag{16}$$

$$\frac{\partial \mathscr{E}(s,t)}{\partial \phi(s,\omega)} = -A(\omega) \sin[\phi(s,\omega) - i\omega t], \quad (17)$$

and the gradient  $\frac{\delta J}{\delta \mathscr{E}(s,t)}$  can be expressed as [19]

$$\frac{\delta J}{\delta \mathscr{E}(s,t)} = -2\mathrm{Im}(\mathrm{Tr}\{[\psi_0\rangle\langle\psi_0, \hat{U}^{\dagger}\hat{O}\hat{U}(T)]\hat{U}^{\dagger}\hat{\mu}\hat{U}(T)\})$$
(18)

where Im(x) returns the imaginary part of x, and [A,B] =AB - BA.

Remark 1: In the above process of obtaining the gradient algorithm for optimizing an objective function, we assume that the system model is known and the system evolution is described by a Schrödinger equation. The algorithm is applicable for a finite dimensional closed quantum system or a quantum system that can be approximated as a finite dimensional closed system. In many practical applications, a quantum system under consideration may need to be described as an open quantum system. Then the system state needs to be described by a density operator  $\rho$  satisfying  $\rho \geq 0$ ,  $\rho = \rho^{\dagger}$  and  $\text{Tr}(\rho) = 1$ . If we know the system model (e.g., a Markovian master equation for a Markovian open quantum system [1]), we can also develop a gradient algorithm to find an optimal (usually suboptimal) solution to an optimal control problem of the quantum system. During the development of such an algorithm, the difference from the case of closed quantum systems is that the system evolution from one state to another state needs to be described by a superoperator instead of a unitary transformation [30].

# **III. NUMERICAL RESULTS ON SELECTIVE CONTROL OF** ATOMIC RB

To illustrate the frequency-domain optimization algorithm in Section II, we consider a three-level V-type system in Fig. 1, which consists of the ground electronic state  $5S_{1/2}$ and the two lowest excited electronic states  $5P_{1/2}$  and  $5P_{3/2}$ of a Rubidium atom, denoting by  $|1\rangle,~|2\rangle,$  and  $|3\rangle$  with energies  $E_1 = 0$ ,  $E_2 = 12578.95$  cm<sup>-1</sup>,  $E_3 = 12816.55$  cm<sup>-1</sup>, respectively. The free Hamiltonian  $\hat{H}_0$  is given by

$$\hat{H}_0 = \begin{pmatrix} E_1 & 0 & 0\\ 0 & E_2 & 0\\ 0 & 0 & E_3 \end{pmatrix}.$$
 (19)

We fix the spectral amplitude of the ultrafast laser pulse unchanged with a Gaussian distribution

$$A(\omega) = \mathscr{E}_0 \frac{1}{\sqrt{2\pi}\Delta\omega} \exp(-(\omega - \omega_0)^2 / 2\Delta^2 \omega)$$

with  $\mathcal{E}_0 = 3.6 \times 10^6$  V/cm,  $\omega_0 = (E_2 + E_3)/2\hbar = 12698$  cm<sup>-1</sup> and  $\Delta \omega = 177 \text{ cm}^{-1}$  to excite this three-level system. The dipole moment operator  $\hat{\mu}$  is given by

$$\hat{\mu} = \begin{pmatrix} 0 & \mu_{12} & \mu_{13} \\ \mu_{12} & 0 & 0 \\ \mu_{13} & 0 & 0 \end{pmatrix},$$
(20)

with  $\mu_{12} = 2.9931$  a.u. and  $\mu_{13} = 4.2275$  a.u. [31], in which the zero matrix elements imply that the transitions between  $|2\rangle$  and  $|3\rangle$  are forbidden.

We consider two end-point equality constraints

$$\mathscr{E}(0) = \frac{1}{\sqrt{2\pi}} \int_{-\infty}^{\infty} A(\omega) \cos\left[\phi(\omega)\right] d\omega = 0$$
(21)

and

$$\mathscr{E}(T) = \frac{1}{\sqrt{2\pi}} \int_{-\infty}^{\infty} A(\omega) \cos\left[\phi(\omega) - \omega T\right] d\omega = 0 \qquad (22)$$

on the control field  $\mathscr{E}(t)$ , which enforce that the optimized field is turned on at t = 0 and off at t = T. From (12), we derive the coefficients

$$c_1(s,\omega) = -\frac{1}{\sqrt{2\pi}}A(\omega)\sin[\phi(s,\omega)]$$

and

$$c_2(s,\omega) = -\frac{1}{\sqrt{2\pi}}A(\omega)\sin[\phi(s,\omega) + \omega T].$$

Furthermore, we perform an optimization procedure by shaping the spectral phase of the laser pulse while fixing the spectral amplitude. The optimization algorithm is listed in Algorithm 1.

Algorithm 1.	Algorithmic	description of	f gradient	algorithm
--------------	-------------	----------------	------------	-----------

- 1: Solve (4) using an initial field  $\mathscr{E}(s_0,t)$  with a guess of the spectral phase  $\phi(s_0, \omega)$ ;
- 2: Calculate  $\frac{\delta \mathbf{J}}{\delta \phi(s_0, \omega)}$ ; 3: Solve the first-order differential equation (11) to obtain the first updated spectral phase  $\phi(s_1 = s_0 + \delta s, \omega) =$  $\phi(s_0, \omega) + \delta s \frac{\partial \phi(s_0, \omega)}{\partial s};$
- 4: Repeat Step 1 through Step 3 with the updated spectral phase as the initial guess until the "best" spectral phase is found.

We first consider a flat spectral phase of  $\phi(\omega)$  and fixed spectral amplitude  $A(\omega)$  at zero, which corresponds to a transform-limited pulse

$$\mathscr{E}(s_0,t) = \mathscr{E}_0 \exp(-t^2/2\tau_0^2) \cos \omega_0 t$$

with a duration of  $\tau_0 = 1/\Delta\omega = 30$  fs. Figure 2 shows the time-dependent evolution of the quantum state transfer among the three levels. Some oscillations between levels

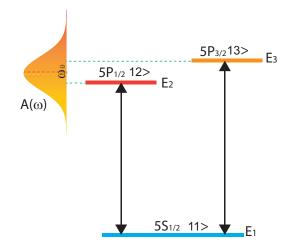


Fig. 1. Spectral phase only control scheme in a three-level V-type Rb atom. The laser pulse with a fixed spectral amplitude  $A(\omega)$  is used to excite Rb atoms from the ground electronic state  $5S_{1/2}$  to excited electronic states  $5P_{1/2}$  and  $5P_{3/2}$ , whose branching ratio is controlled by optimizing the spectral phase  $\phi(\omega)$  of the laser pulse. In our simulations,  $5S_{1/2}$ ,  $5P_{1/2}$  and  $5P_{3/2}$  are denoted by three states  $|1\rangle$ ,  $|2\rangle$  and  $|3\rangle$  with energies  $E_1$ ,  $E_2$  and  $E_3$ , respectively.

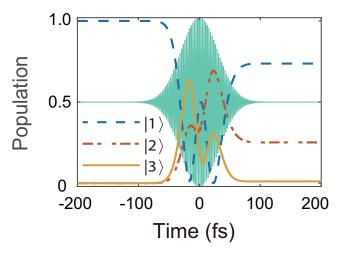


Fig. 2. The time-dependent population transfer among three states  $|1\rangle$ ,  $|2\rangle$ , and  $|3\rangle$  with a transform-limited pulse in green.

in the population transfer take place. After the pulse is off at T = 200 fs, all three levels are populated. In the following simulations, we selectively maximize quantum state transfer to either state  $|2\rangle$  or state  $|3\rangle$  by optimizing the spectral phase  $\phi(\omega)$  of the laser pulse under two endpoint equality constraints by (21) and (22) while keeping its spectral amplitude  $A(\omega)$  unchanged.

To achieve the goal, we define the observable  $O = |j\rangle\langle j|$ with j = 2 or 3 to maximize quantum state transfer to  $|2\rangle$  or  $|3\rangle$ , respectively. We start with  $\mathscr{E}(s_0,t)$  as the initial guess, and take a normalized Gaussian function of the form

$$S(\omega'-\omega) = \exp(-4\ln 2(\omega-\omega')^2/\sigma^2)$$

with a filter parameter  $\sigma$ . Since the speed of convergence and the shape of the optimized spectral phase are highly dependent on the choice of stepsize  $\delta s$  and the parameter of

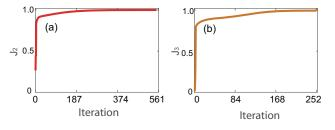


Fig. 3. The control objectives  $J_2 = |\langle 2|\psi(T)|^2$  and  $J_3 = |\langle 3|\psi(T)|^2$  vs iterations with  $\sigma = 50^{-1}$ .

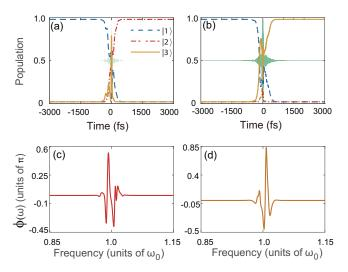


Fig. 4. Optimal population evolutions and spectral phases with  $\sigma = 50$  cm<sup>-1</sup>. The population evolutions of quantum state transfer to the target state (a)  $|2\rangle$  and (b)  $|3\rangle$  with laser pulses in green. The corresponding optimized spectral phases for (a) and (b) are shown in (c) and (d).

 $\sigma$  in the filter function S, we examine two different cases with a small value of  $\sigma = 50 \text{ cm}^{-1}$  and a large value of  $\sigma = 5000 \text{ cm}^{-1}$  and ds is varied adaptively during iterations. Figure 3 shows the control objectives  $J_2 = |\langle 2|\psi(T)|^2$  and  $J_3 = |\langle 3|\psi(T)|^2$  as a function of iterations with a small value of  $\sigma = 50 \text{ cm}^{-1}$ . After a few hundred iterations, both objectives can monotonically increase to a very high fidelity of > 0.9999 by only optimizing the spectral phase. As a result, it is possible to selectively control population transfer to the excited electronic states  $|2\rangle$  and  $|3\rangle$ . Fig. 4 shows the time-dependent populations with the optimized control fields and the corresponding optimized spectral phases. We can see that the populations are successfully transferred from the initial state to the target state, whereas another state is populated significantly during the transfer process, as shown in Fig. 4 (a) and (b). The optimized spectral phases in Fig. 4 (c) and (d) are complex and exhibit strong oscillations in the frequency domain. The solutions to obtaining a high fidelity quantum state transfer in such a simple quantum system are not unique. If we further decrease the value of  $\sigma$  in the filter S, the optimized spectral phases will become more complex than that in Fig. 4 (c) and (d).

We now examine the optimization algorithm with a large value of  $\sigma = 5000 \text{ cm}^{-1}$  and demonstrate the corresponding results in Fig. 5. It is surprising that the control objectives

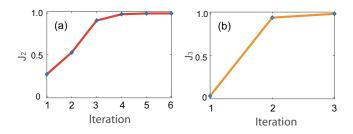


Fig. 5. The control objectives (a)  $J_2 = |\langle 2|\psi(T)|^2$  and (b)  $J_3 = |\langle 3|\psi(T)|^2$  vs iterations with  $\sigma = 5000$  cm<sup>-1</sup>.

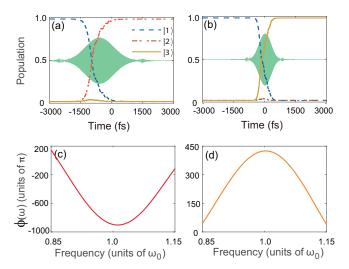


Fig. 6. Optimal population evolutions and spectral phases with  $\sigma = 5000^{-1}$ . The population evolutions of quantum state transfer to the target state (a)  $|2\rangle$  and (b)  $|3\rangle$ . The corresponding optimized spectral phases for (a) and (b) are shown in (c) and (d), respectively.

can rapidly and monotonically increase to a high fidelity of > 0.999 after a few iterations. Figure 6 shows the timedependent population dynamics with the optimized fields and the corresponding optimized spectral phases. The population dynamics change significantly with the optimized fields as compared with that in Fig. 4. It is also interesting to note that the populations are successfully transferred from the initial state  $|1\rangle$  to the target state  $|2\rangle$  in Fig. 6 (a) and  $|3\rangle$  in Fig. 6 (b), while the population transfer to another excited electronic state beyond the target state is clearly suppressed during the quantum state transfer process.

The optimized spectral phases in Figs. 6 (c) and (d) with constant shifts can be fitted very well by using a quadratic function of  $\beta_0(\omega - \omega_c)^2$  with a chirp rate  $\beta_0$  and a modulated frequency  $\omega_c$ . To that end, the optimized spectral phases are found with  $\beta_0 = 7191$  fs<sup>2</sup> and  $\omega_c = 1.28423 \times 10^4$  cm<sup>-1</sup> in Fig. 6 (c), and with  $\beta_0 = -3018$  fs<sup>2</sup> and  $\omega_c = 1.27329 \times 10^4$  cm<sup>-1</sup> in Fig. 6 (d), which significantly prolong the optimized fields in the time domain while reducing their amplitudes as compared with the initial transform-limited pulse. A positively chirped pulse in Fig. 6 (a) maximizes population transfer to state  $|2\rangle$  by suppressing the transfer to state  $|3\rangle$ , whereas a negatively chirped pulse in Fig. 6 (b) leads to high efficiency of population transfer to state  $|3\rangle$  by reducing

the transfer to state  $|2\rangle$ . It implies that an adiabatic passage is constructed between the initial and target states, and therefore robust quantum state transfer is obtained against the variations of the system and control field. To that end, our method can provide a new approach to search a robust control field by shaping the spectral phase of the laser pulse in the frequency domain.

*Remark 2:* In the numerical example, we consider the phase-only control of atomic Rb that can be approximately considered as a three-level quantum system. The algorithm is also applicable for other finite-level quantum systems using phase-only control or amplitude-only control as long as we know the system model so that the gradient of a given objective function J with respect to relevant control variables can be derived in an analytical way. For many practical applications, reliable quantum system models may be unknown. In such a situation, it is not convenient to directly calculate the gradient required for the optimization algorithms. A possible strategy is that we may first identify the system model and then employ a gradient iterative algorithm to find an optimal control field. A number of identification methods has been developed to identify the reaction mechanism, system dimension or system Hamiltonian for various quantum systems [16], [32], [33], [34], [35]. However, for more complex quantum system or quantum process, it is usually difficult to identify the dynamic model before controlling it. Instead, we may employ closed-loop quantum control scheme to learn optimal ultrafast laser pulses in the frequency domain for controlling quantum systems. In the following, we will employ a DE algorithm to experimentally investigate ultrafast laser control of complex molecules Pr(hfac)<sub>3</sub>.

## IV. DIFFERENTIAL EVOLUTION FOR LEARNING CONTROL OF QUANTUM SYSTEMS WITH UNKNOWN MODELS

Among evolutionary computing algorithms, differential evolution (DE) is a simple but powerful stochastic search technique. It has been widely used in the continuous search domain and has achieved considerable success in science and engineering applications [23], [36], [37], [38]. In DE, a population is composed of a group of individual trial solutions or parameter vectors, usually represented in a real-valued vector  $X = [x_1, x_2, \cdots, x_D]^T$ . In the process of searching, an objective function regarding a target vector X is defined as J(X). Then, the learning process works by generating variations of the individuals within the given parameter space and selecting the better to be carried into the next generation, until a "best" individual is obtained. Consider that DE searches for a global optimum point in a *D*-dimensional real parameter space  $\mathfrak{R}^D$ . We can summarize its main steps as follows.

(a) **Initialization**. The population (i.e., target vector) at the current generation is denoted as  $X_{i,G} = [x_{i,G}^1, \dots, x_{i,G}^D]^T$ ,  $i = 1, \dots, NP$  and let  $x_{i,G}^j \in [x_{\min}^j, x_{\max}^j]$ ,  $(j = 1, 2, \dots, D)$ . Usually, the population (at G = 0) are initialized in a uniform way [39]:

$$x_{i,0}^{j} = x_{\min}^{j} + \operatorname{rand}(0,1) \cdot (x_{\max}^{j} - x_{\min}^{j}), \quad j = 1, 2, ..., D,$$
(23)

where rand(0,1) is a uniformly distributed random number, which helps guarantee that the vectors cover the range of the parameter space.

(b) **Mutation**. The core idea of the "mutation" operation is to generate mutant vectors from the existing target vectors. For example, by choosing three other distinct parameter vectors from the current generation (say,  $X_{r_1}$ ,  $X_{r_2}$ ,  $X_{r_3}$ ), we could formulate a donor vector  $V_{i,G+1}$  as

$$V_{i,G} = X_{r_1,G} + F \cdot (X_{r_2,G} - X_{r_3,G}), \tag{24}$$

where the indices  $r_1, r_2, r_3 \in \{1, ..., NP\}$  are mutually exclusive integers from [1, NP] and  $r_1, r_2, r_3 \neq i$ . Besides, the scaling factor *F* is normally set between 0.4 and 1.

(c) **Crossover**. In DE, a mutation phase is usually followed by a crossover operation, as it generate trial vectors from mutant vector  $V_{i,G}$  and target vector  $X_{i,G}$ . There are two typical crossover operations including exponential crossover and binomial crossover. They are functionally equivalent to each other, and the binomial one could be expressed as:

$$u_{i,G}^{j} = \begin{cases} v_{i,G}^{j}, & \text{if } \operatorname{rand}(j) \le CR \text{ or } j = \operatorname{rand}(1,D), \\ x_{i,G}^{j}, & \text{if } \operatorname{rand}(j) > CR \text{ and } j \ne \operatorname{rand}(1,D), \end{cases}$$
(25)

where the pre-defined parameter *CR* controls the potential diversity of the evolving population. The condition j = rand(1,D) is introduced to ensure that the trial vector is different from its corresponding target vector by at least one parameter.

(d) **Selection**. After the crossover, a selection process is adopted to determine the individuals of the next generation from the target vectors and the trial vectors by comparing their fitness functions. For a maximization problem, if the new trial vector yields an equal or higher value of the objective function, it survives into the next generation; otherwise the target vector retains. This could be outlined as:

$$X_{i,G+1} = \begin{cases} U_{i,G}, \text{ if } J(U_{i,G}) \ge J(X_{i,G}), \\ X_{i,G}, \text{ otherwise.} \end{cases}$$
(26)

According previous studies [37], [40], mutation operation aims at generating variations for the population, therefore the adopted mutation strategy can have key impact on its searching performance. Existing results have shown that different mutation strategies exhibit various optimization effects on different searching problems and they are suitable for solving different specific optimization problems [23], [41], [42]. In [29], a DE algorithm with mixed strategies has been demonstrated to be a promising candidate for quantum control problems. In this paper, we adopt the DE algorithm with a mixed strategy (i.e., MS\_DE algorithm in Algorithm 2) for solving the quantum control problem with an unknown model in the frequency domain. Here, we denote the mutation strategy using the notation DE/x/y, where x represents a string denoting the base vector to be perturbed, y is the number of difference vectors considered for perturbation of x. To guarantee the optimization effects, we investigate several strategies and finally decide on four effective yet diverse strategy candidates [29], [42]. They are as follows:

Algorithm 2. Algorithmic description of <i>MS</i> _DE				
1: Set the generation number $G = 0$				
2: <b>for</b> $i = 1$ to <i>NP</i> <b>do</b>				
3: initialize $X_{i,0}$ and obtain fitness function $J(X_{i,0})$				
4: end for				
5: Set the vector with the maximum fitness as $X_{\text{best},0}$				
6: <b>repeat</b> (for each generation $G = 0, 1,, G_{max}$ )				
7: <b>repeat</b> (for each vector $X_i$ , $i = 1, 2,, NP$ )				
8: Set parameter $F_{i,G} = \text{Normrnd}(0.5, 0.3)$				
9: Set parameter $CR_{i,G} = \text{Normrnd}(0.5, 0.1)$				
10: <b>while</b> $CR_{i,G} < 0$ or $CR_{i,G} > 1$ <b>do</b>				
11: $CR_{i,G} = \text{Normrnd}(0.5, 0.1)$				
12: end while				
13: randomly choose a <b>strategy</b> from candidate pool				
14: obtain mutant vectors $V_{i,G}$ according to (27)-(30)				
15: <b>if stragegy</b> $\in \{1,2,3\}$ then				
16: obtain $U_{i,G}$ according to equation (25)				
17: <b>end if</b>				
18: <b>if strategy</b> $\in \{4\}$ <b>then</b> $U_{i,G} = V_{i,G}$				
19: <b>end if</b>				
20: <b>if</b> $J(U_{i,G}) \ge J(X_{i,G})$ then				
21: $X_{i,G+1} \leftarrow U_{i,G},  J(X_{i,G+1}) \leftarrow J(U_{i,G}).$				
22: end if				
23: Update the best vector $X_{\text{best},G}$ and $i \leftarrow i+1$				
24: <b>until</b> $i = NP$				
$25:  G \leftarrow G + 1$				
26: <b>until</b> $G = G_{\text{max}}$				

strategy 1: DE/rand/1

$$V_i = X_{r_1} + F \cdot (X_{r_2} - X_{r_3}). \tag{27}$$

strategy 2: DE/rand to best/2

$$V_i = X_i + F \cdot (X_{best} - X_i) + F \cdot (X_{r_1} - X_{r_2}) + F \cdot (X_{r_3} - X_{r_4}).$$
(28)

strategy 3: DE/rand/2

$$V_i = X_{r_1} + F \cdot (X_{r_2} - X_{r_3}) + F \cdot (X_{r_4} - X_{r_5}).$$
(29)

strategy 4: DE/current-to-rand/1

$$V_i = X_i + K \cdot (X_{r_1} - X_i) + F \cdot (X_{r_2} - X_{r_3}).$$
(30)

The indices  $r_1, r_2, r_3, r_4$  and  $r_5$  are mutually exclusive integers randomly chosen from the range [1, NP] and all of them are different from the index *i*.  $X_{\text{best}}$  is the best individual vector with the best fitness (i.e., the highest objective function value for a maximization problem) in the population. To eliminate one additional parameter, the control parameter *K* in (30) could be set as K = 0.5. In the MS\_DE algorithm, a mutation scheme from a candidate pool is selected and then crossover operation is determined. In our implementation, the first three mutation schemes are combined with a binomial crossover operation, while the fourth scheme directly generates trial vectors without crossover.

As for control parameters of DE, we sample F by a normal distribution with mean value 0.5 and standard deviation 0.3,

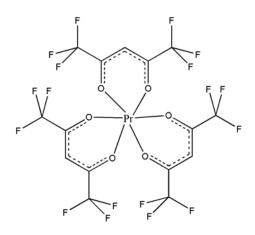


Fig. 7. Structure of a Pr(hfac)<sub>3</sub> molecule.

denoted by N(0.5, 0.3). Similarly, the value of *CR* is sampled by a normal distribution denoted as N(0.5, 0.1). Considering that *CR* has the practical meaning of probability, those values falling out [0, 1] should be abandoned and new values should be regenerated. Consequently, a set of *F* and *CR* values are assigned to each target vector for performing mutation, crossover and selection.

### V. EXPERIMENTAL RESULTS ON FRAGMENTATION CONTROL OF PR(HFAC)<sub>3</sub> USING FEMTOSECOND LASER PULES

# A. Pr(hfac)<sub>3</sub> molecule

Fluorinated praseodymium complexes  $Pr(hfac)_3$  (hfac = hexafluoroacetylacetonate) molecules are a common precursor for making thin films of praseodymium materials with metal-organic chemical vapor deposition, because of their high thermal stability and volatility [43], [44] and superior transport properties [45], [46]. The molecular structure of  $Pr(hfac)_3$  is shown in Fig. 7. Even though  $Pr(hfac)_3$  is an oxygen-coordinated complex, the praseodymium oxides are not easy to observe using Pr(hfac)<sub>3</sub> as a precursor in prior laser-dissociation experiments. Very small amounts of oxide fragments from Pr(hfac)<sub>3</sub> were previously reported with continuous-wave and nanosecond lasers [47]. However, Pr(hfac)<sub>3</sub> is still an excellent candidate for deposition of praseodymium fluorides [46], [48]. The formation of fluorides was explained by Talaga et al. [49], where they proposed a unimolecular reaction that was initiated by rotation of the  $C_{\alpha} - C(O)$  bond bringing the CF<sub>3</sub> group into proximity to the metal.

Using intense and ultrashort femtosecond laser pulses, it is possible to observe a strong PrO<sup>+</sup> peak with the precursor Pr(hfac)<sub>3</sub>. The shaped laser pulses on the fs timescale greatly restrict the  $C_{\alpha} - C(O)$  bond rotation and enhance PrO<sup>+</sup> generation. The results explain why PrO<sup>+</sup> was rarely observed under continuous-wave and nanosecond laser beams in previous studies. The purity of the thin praseodymium oxides film and the efficiency to generate oxides are two interesting and valuable problems. Finding the best shaped pulses to optimize the PrO<sup>+</sup>/PrF<sup>+</sup> ratio is a challenging task. Since we do not know the system model to describe the chemical reaction of  $Pr(hfac)_3$  molecules with fs laser pulses, we employ the *MS*\_DE in Section IV to find an optimal field to control the  $PrO^+/PrF^+$  fragmentation ratio in  $Pr(hfac)_3$  molecules.

#### B. Experimental setup

The experiments were implemented on the femtosecond laser control system in the Department of Chemistry at Princeton University. The experimental system consists of three key components: 1) a femtosecond laser system, 2) a pulse shaper, and 3) a time-of-flight mass spectrometry (TOF-MS). In particular, the femtosecond laser system (KMlab, Dragon) consists of a Ti:sapphire oscillator and a amplifier, which produces 1 mJ, 25 fs pulses centered at 790 nm. The laser pulses from the femtosecond laser system are introduced into a pulse shaper that is equipped a programmable dual-mask liquid crystal spatial light modulator. The interaction between the spatial light modulator and the learning algorithm is accomplished by LabVIEW software. The spatial light modulator has 640 pixels with 0.2 nm/pixel resolution and can modulate amplitude and phase independently [50], [51]. Every eight adjacent pixels are bundled together to form an array of 80 "grouped pixels". Each array of 80 "grouped pixels" corresponds to a control variable, which can be used to adjust the amplitude and phase values. In these experiments, we consider two constraints: one is on the amplitude values and the other is on the phase values. We fix all the amplitude values at 1 (i.e., fixed energy) for the first constraint, that is, we employ a phaseonly control strategy. For the second constraint, we consider the different range of phase values, which may correspond to a situation with magnitude constraint on control inputs. The solid Pr(hfac)<sub>3</sub> molecule samples are heated and vaporized into the gas phase in a vacuum chamber with the pressure  $1.3 \times 10^{-7}$  Torr. The shaped laser pulses out of the shaper are focused into the vacuum chamber, where photoionization and photofragmentation occurs for the gas-phase Pr(hfac)<sub>3</sub> molecules. The fragment ions from these gas-phase Pr(hfac)<sub>3</sub> molecules are separated with a set of ion lens and pass through a TOF tube before being collected with a microchannel plate detector. The mass spectrometry signals are recorded with a fast oscilloscope, which accumulates 3000 laser shots in one second before the average signal is sent to a personal computer for further analysis. A small fraction of the beam (< 5%) is separated from the main beam, and focused into a DET25K Thorlab photodiode. The photodiode collects signals arising from two photon absorption for optimizing a given photofragment ratio of Pr(hfac)<sub>3</sub> molecules.

#### C. Fragmentation control

Before implementing the experiments, we need to optimize the two photon absorption signal to identify the shortest pulse. The process can be used to remove the residual highorder dispersion in the amplifier output. The MS\_DE algorithm is employed to optimize the two photon absorption signal. Then we consider the fragmentation control of Pr(hfac)<sub>3</sub>

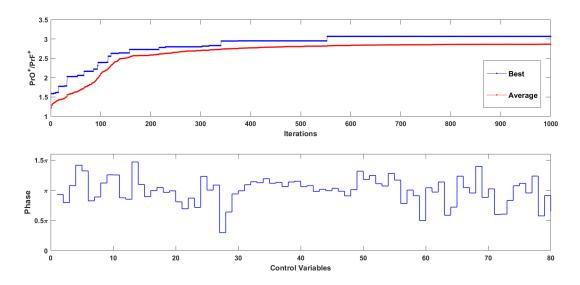


Fig. 8. Experimental result on the femtosecond laser control system for optimizing the ratio between the products  $PrO^+$  and  $PrF^+$  using MS\_DE when no constraint on the phase. (a) Ratio  $PrO^+/PrF^+$  vs iterations, where 'Best' represents the maximum fitness and 'Average' represents the average fitness of all individuals during each iteration. (b) Optimized phases of 80 control variables for the optimal result that corresponds to the maximum fitness.

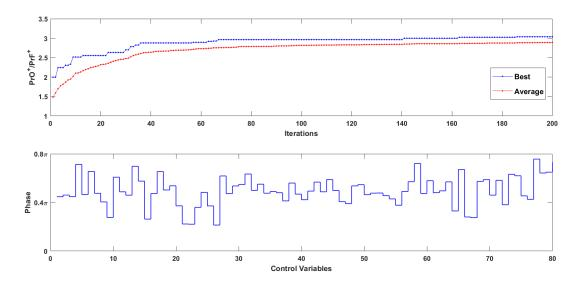


Fig. 9. Experimental result on the femtosecond laser control system for optimizing the ratio between the products  $PrO^+$  and  $PrF^+$  using MS\_DE when the phase is constrained in  $[0, \pi]$ . (a) Ratio  $PrO^+/PrF^+$  vs iterations, where 'Best' represents the maximum fitness and 'Average' represents the average fitness of all individuals during each iteration. (b) Optimized phases of 80 control variables for the optimal result that corresponds to the maximum fitness.

molecules, where the fitness is defined as the photofragment ratio of  $PrO^+/PrF^+$ , i.e.,  $J=PrO^+/PrF^+$ . We aim to maximize the objective function J. The control variables are the phases of femtosecond laser pulses and the MS\_DE algorithm is employed to optimize the phases of 80 control variables. In the learning algorithm, the parameter setting is set as follows: D = 80 and NP = 30.

In the first experiment, we assume that there are no constraints on the phase values, that is, the phase values may take on arbitrary values between 0 and  $2\pi$ . An experimentally acceptable termination condition of 1000 generations (iterations) is used. For 1000 iterations, it approximately takes

twelve hours to run the experiment. For each generation, a total of 30,000 signal measurements are made. Figure 8 shows the experimental results using the MS\_DE algorithm, where the ratio  $PrO^+/PrF^+$  as the fitness function is shown in Fig. 8(a) and the 80 optimized phases for the final optimal result are presented in Fig. 8(b). In Fig. 8(a), 'Best' represents the maximum fitness and 'Average' represents the average fitness of all individuals during each iteration. With 553 iterations, MS\_DE can find an optimized pulse to make  $PrO^+/PrF^+$  achieve 3.067. After 553 iterations, the maximum ratio remains unchanged.

In the second experiment, we assume that the phase values

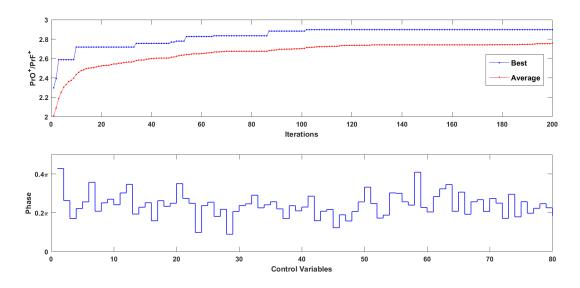


Fig. 10. Experimental result on the femtosecond laser control system for optimizing the ratio between the products  $PrO^+$  and  $PrF^+$  using MS\_DE when the phase is constrained in  $[0, \frac{\pi}{2}]$ . (a) Ratio  $PrO^+/PrF^+$  vs iterations, where 'Best' represents the maximum fitness and 'Average' represents the average fitness of all individuals during each iteration. (b) Optimized phases of 80 control variables for the optimal result that corresponds to the maximum fitness.

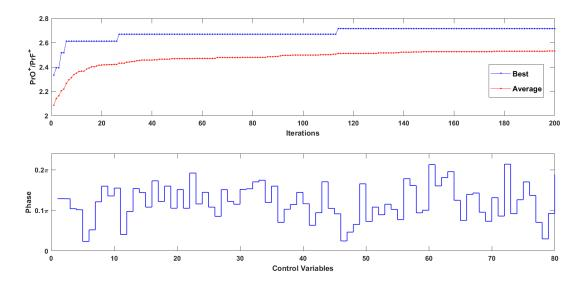


Fig. 11. Experimental result on the femtosecond laser control system for optimizing the ratio between the products  $PrO^+$  and  $PrF^+$  using MS\_DE when the phase is constrained in  $[0, \frac{\pi}{4}]$ . (a) Ratio  $PrO^+/PrF^+$  vs iterations, where 'Best' represents the maximum fitness and 'Average' represents the average fitness of all individuals during each iteration. (b) Optimized phases of 80 control variables for the optimal result that corresponds to the maximum fitness.

can only vary between 0 and  $\pi$ . A termination condition of 200 generations (iterations) has been used to save the experiment time. Figure 9 shows the results from the MS\_DE algorithm, where the average ratio PrO<sup>+</sup>/PrF<sup>+</sup> as the fitness function is shown in Fig. 9(a) and the 80 optimized phases for the final optimal result are presented in Fig. 9(b). MS\_DE can find an optimized pulse to make PrO<sup>+</sup>/PrF<sup>+</sup> achieve 3.037. Even though the constraint of phase values lying only between 0 and  $\pi$ , the ratio PrO<sup>+</sup>/PrF<sup>+</sup> can still reach 99% of the ratio in the case without phase constraint at 186 iterations.

In two additional experiments, we assume that the phase values can only vary between 0 and  $\frac{\pi}{2}$ , and between 0 and  $\frac{\pi}{4}$ ,

respectively. The termination conditions of 200 generations (iterations) have been used in the two experiments. The results are shown in Fig. 10 and Fig. 11. From 10(a), the MS\_DE algorithm can find an optimized pulse to make PrO<sup>+</sup>/PrF<sup>+</sup> achieve 2.898 when the phase values are constrained between 0 and  $\frac{\pi}{2}$ . The ratio PrO<sup>+</sup>/PrF<sup>+</sup> can achieve 2.715 if the phase values are constrained between 0 and  $\frac{\pi}{4}$  as shown in Fig. 11(a). From these results, it is clear that the MS\_DE algorithm can assist in finding good femtosecond laser pulses to optimize the product ratio PrO<sup>+</sup>/PrF<sup>+</sup> even when different constraints are placed on the amplitude and phase values of the femtosecond laser pulses.

### VI. CONCLUSION

We investigated learning control for two classes of ultrafast quantum control problems in the frequency domain where there are constraints on the control fields. When the system model is known, a frequency-domain gradient algorithm can be employed to find optimal control fields. The algorithm has been applied to atomic Rb for selective control of population transfer. When the system model is unknown, a machine learning algorithm can be employed for searching optimal ultrafast pulses. We have experimentally implemented an MS\_DE algorithm in the laboratory to control fragmentation of Pr(hfac)<sub>3</sub> molecules with different constraints on ultrafast pulses.

#### REFERENCES

- D. Dong, and I. R. Petersen, "Quantum control theory and applications: a survey," *IET Control Theory & Applications*, vol. 4, no. 12, pp. 2651-2671, 2010.
- [2] H. Rabitz, R. De Vivie-Riedle, M. Motzkus, and K. Kompa, "Whither the future of controlling quantum phenomena?" *Science*, vol. 288, no. 5467, pp. 824-828, 2000.
- [3] H. M. Wiseman, and G. J. Milburn, "Quantum Measurement and Control," *Cambridge, England: Cambridge University Press*, 2010.
- [4] M. A. Nielsen, and I. L. Chuang, "Quantum Computation and Quantum Information," *Cambridge*, U.K.: Cambridge University Press, 2000.
- [5] Y. Guo, C.-C. Shu, D. Dong and F. Nori, "Vanishing and Revival of Resonance Raman Scattering," *Physical Review Letters*, vol. 123, no. 22, p. 223202, 2019.
- [6] C.-C. Shu, Y. Guo, K.-J. Yuan, D. Dong, and A. D. Bandrauk, "Attosecond all-optical control and visualization of quantum interference between degenerate magnetic states by circularly polarized pulses," *Optics Letters*, vol. 45, no. 4, pp. 960963, 2020.
- [7] S. Kuang, D. Dong, and I. R. Petersen, "Rapid Lyapunov control of finite-dimensional quantum systems" *Automatica*, vol. 81, pp.164-175, 2017.
- [8] S. Kuang, D. Dong, and I. R. Petersen, "Lyapunov control of quantum systems based on energy-level connectivity graphs," *IEEE Transactions on Control Systems Technology*, vol. 27, pp.2315-2329, 2019.
- [9] D. Dong and I. R. Petersen, "Sliding mode control of two-level quantum systems," *Automatica*, vol. 48, no. 5, pp. 725-735, 2012.
- [10] D. Dong, M. A. Mabrok, I. R. Petersen, B. Qi, C. Chen, and H. Rabitz, "Sampling-based learning control for quantum systems with uncertainties," *IEEE Transactions on Control Systems Technology*, vol. 23, pp. 2155-2166, 2015.
- [11] J. S. Li, J. Ruths, T. Y. Yu, H. Arthanari, and G. Wagner, "Optimal pulse design in quantum control: A unified computational method," *Proceedings of the National Academy of Sciences of the USA*, vol. 108, no. 5, pp. 1879-1884, 2011.
- [12] C. Chen, D. Dong, R Long, I. R. Petersen and H. A. Rabitz, "Sampling-based learning control of inhomogeneous quantum ensembles," *Physical Review A*, vol. 89, no. 2, p. 023402, 2014.
- [13] R. B. Wu, H. Ding, D. Dong, and X. Wang, "Learning robust and highprecision quantum controls," *Physical Review A*, vol. 99, p. 042327, 2019.
- [14] C. Chen, D. Dong, B. Qi, I. R. Petersen and H. Rabitz, "Quantum ensemble classification: A sampling-based learning control approach," *IEEE Transactions on Neural Networks and Learning Systems*, vol. 28, no. 6, pp. 1345-1359, 2017.
- [15] N. Khaneja, T. Reiss, C Kehlet, T. Schulte-Herbrüggen, and S. J. Glaser, "Optimal control of coupled spin dynamics: design of NMR pulse sequences by gradient ascent algorithms," *Journal of Magnetic Resonance*, vol. 172, no. 2, pp. 296-305, 2005.
- [16] C. C. Shu, K.-J. Yuan, D. Dong, I. R. Petersen, and A. D. Bandrauk, "Identifying strong-field effects in indirect photofragmentation reactions," *Journal of Physical Chemistry Letters*, vol. 8, no. 1, pp. 1-6, 2017.
- [17] K. J. Yuan, C. C. Shu, D. Dong and A. D. Bandrauk "Attosecond dynamics of molecular electronic ring currents," *Journal of Physical Chemistry Letters*, vol. 8, pp. 2229-2235, 2017.

- [18] X. Xing, R. Rey-de-Castro and H. Rabitz, "Assessment of optimal control mechanism complexity by experimental landscape Hessian analysis: fragmentation of CH<sub>2</sub>BrI," *New Journal of Physics*, vol. 16, p. 125004, 2014.
- [19] C. C. Shu, T. S. Ho, X. Xing and H. Rabitz, "Frequency domain quantum optimal control under multiple constraints," *Physical Review A*, vol. 93, p. 033417, 2016.
- [20] C. C. Shu, D. Dong, I. R. Petersen and N. E. Henriksen, "Complete elimination of nonlinear light-matter interactions with broadband ultrafast laser pulses," *Physical Review A*, vol. 95, p. 033809, 2017.
- [21] Y. Guo, D. Dong and C. C. Shu, "Optimal and robust control of quantum state transfer by shaping the spectral phase of ultrafast laser pulses," *Physical Chemistry Chemical Physics*, vol. 20, pp. 9498-9506, 2018.
- [22] D. Dong, X. Xing, H. Ma, C. Chen, Z. Liu, and H. Rabitz, "Learningbased quantum robust control: Algorithm, applications and experiments," *IEEE Transactions on Cybernetics*, in press, 2019; online version: quant-ph, arXiv: 1702.03946, 2017.
- [23] S. Das, and P. N. Suganthan, "Differential evolution: A survey of the state-of-the-art," *IEEE Transactions on Evolutionary Computation*, vol. 15, no. 1, pp. 4-31, 2011.
- [24] E. Zahedinejad, J. Ghosh, and B. C. Sanders, "High-fidelity singleshot Toffoli gate via quantum control," *Physical Review Letters*, vol. 114, no. 20, p. 200502, 2015.
- [25] H. Ma, C. Chen, and D. Dong, "Differential evolution with equallymixed strategies for robust control of open quantum systems," *IEEE International Conference on Systems, Man and Cybernetics*, pp. 2055-2060, Hong Kong, October 9-12, 2015.
- [26] P. Palittapongarnpim, P. Wittek, E. Zahedinejad, S. Vedaie, and B. C. Sanders, "Learning in quantum control: High-dimensional global optimization for noisy quantum dynamics", *Neurocomputing*, vol. 268, pp. 116-126, 2017.
- [27] E. Zahedinejad, J. Ghosh, and B. C. Sanders, "Desgining high-fidelity single-shot three-qubit gates: A machine-learning approach," *Physical Review Applied*, vol. 6, p. 054005, 2016.
- [28] E. Zahedinejad, S. Schirmer, and B. C. Sanders, "Evolutionary algorithms for hard quantum control," *Physical Review A*, vol. 90, no. 3, p. 032310, 2014.
- [29] H. Ma, D. Dong, C. C. Shu, Z. Zhu, and C. Chen, "Differential evolution with equally-mixed strategies for robust control of open quantum systems," *Control Theory and Technology*, vol. 15, pp. 226-241, 2017.
- [30] C. Wu, B. Qi, C. Chen, and D. Dong, "Robust learning control design for quantum unitary transformations," *IEEE Transactions on Cybernetics*, vol. 47, pp.4405-4417, 2017.
- [31] D. A. Steck, Rubidium 87 D Line Data, http://steck.us/alkalidata/rubidium87numbers.pdf
- [32] Y. Wang, D. Dong, B. Qi, J. Zhang, I. R. Petersen, and H. Yonezawa, "A quantum Hamiltonian identification algorithm: Computational complexity and error analysis," *IEEE Transactions on Automatic Control*, vol. 63, no. 5, pp. 1388-1403, 2018.
- [33] D. Burgarth and K. Yuasa, "Quantum system identification," *Physical Review Letters*, vol. 108, no. 8, p. 080502, 2012.
- [34] A. Sone and P. Cappellaro, "Exact dimension estimation of interacting qubit systems assisted by a single quantum probe," *Physical Review A*, vol. 96, no. 6, p. 062334, 2017.
- [35] Y. Wang, D. Dong, A. Sone, I. R. Petersen, H. Yonezawa, and P. Cappellaro, "Quantum Hamiltonian identifiability via a similarity transformation approach and beyond," IEEE Transactions on Automatic Control, in press, doi:10.1109/TAC.2020.2973582; quant-ph, arXiv:1809.02965.
- [36] R. Storn, and K. Price, "Differential evolution-a simple and efficient heuristic for global optimization over continuous spaces," *Journal of Global Optimization*, vol. 11, no. 4, pp. 341-359, 1997.
- [37] R. Storn, and K. Price, "Differential evolution-a simple and efficient adaptive scheme for global optimization over continuous spaces," ICSI, USA, Techonology Rep. TR-95-012, 1995 [Online]. Available: http://icsi.berkeley.edu/ storn/litera.html
- [38] N. M. Hamza, D. L. Essam, and R. A. Sarker, "Constraint consensus mutation-based differential evolution for constrained optimization," *IEEE Transactions on Evolutionary Computation*, vol. 20, no. 3, pp. 447-459, 2016.
- [39] R. Mallipeddi, P. N. Suganthan, Q. K. Pan, and M. F. Tasgetirenc, "Differential evolution algorithm with ensemble of parameters and

mutation strategies," Applied Soft Computing, vol. 11, no. 2, pp. 1679-1696, 2011.

- [40] A. K. Qin, V. L. Huang, and P. N. Suganthan, "Differential evolution algorithm with strategy adaptation for global numerical optimization," *IEEE Transactions on Evolutionary Computation*, vol. 13, no. 2, pp. 398-417, 2009.
- [41] F. Neri, and V. Tirronen, "Recent advances in differential evolution: A survey and experimental analysis," *Artificial Intelligence Review*, vol. 33, no. 1-2, pp. 61-106, 2010.
- [42] R. L. Becerra, and C. A. Coello Coello, "Cultured differential evolution for constrained optimization," *Computing Methods in Applied Mechanics and Engineering*, vol. 195, no. 33-36, pp. 4303-4322, 2006.
- [43] M. F. Richardson, W. F. Wagner, and D. E. Sands, "Rare-earth trishexafluoroacetylacetonates and related compounds", *Journal of Inorganic* and Nuclear Chemistry, vol. 30, pp. 1275-1289, 1968.
- [44] C. S. Springer, D. W. Meek, and R. E. Sievers, "Rare earth chelates of 1,1,1,2,2,3,3-heptafluoro-7,7-dimethyl-4,6-octanedione", *Inorganic Chemistry*, vol. 6, pp. 1105-1110, 1967.
- [45] K. D. Pollard, H. A. Jenkins, and R. Puddephatt, "Chemical vapor deposition of Cerium Oxide using the precursors [Ce(hfac)<sub>3</sub>(glyme)]", *Chemistry of Materials*, vol. 12, pp. 701-710, 2000.
- [46] G. Malandrino, O. Incontro, F. Castelli, I. L. Fragala, C. Benelli, "Synthesis, characterization, and mass-transport properties of two novel Gadolinium(III) Hexafluoroacetylacetonate polyether adducts: promising precursors for MOCVD of GdF<sub>3</sub> films", *Chemistry of Materials*, vol. 8, pp. 1292-1297, 1996.
- [47] Q. Meng, R. J. Witte, P. S. May, and M. T. Berry, "Photodissociation and photoionization mechanisms in Lanthanide-based fluorinated β-diketonate metal-organic chemical-vapor deposition precursors", *Chemistry of Materials*, vol. 21, pp. 5801-5808, 2009.
- [48] G. Malandrino, and I. L. Fragala, "Lanthanide 'second-generation' precursors for MOCVD applications: Effects of the metal ionic radius and polyether length on coordination spheres and mass-transport properties", *Coordination Chemistry Reviews*, vol. 250, pp. 1605-1620, 2006.
- [49] D. S. Talaga, S.D. Hanna, and J.I. Zink, "Luminescent photofragments of (1,1,1,5,5,5-hexafluoro-2,4-pentanedionato) metal complexes in the gas phase", *Inorganic Chemistry*, vol. 37, pp. 2880-2887, 1998.
- [50] K. M. Tibbetts, X. Xing and H. Rabitz, "Systematic trends in photonic reagent induced reactions in a homologous chemical family," *Journal* of *Physical Chemistry A*, vol. 117, pp. 8025-8215, 2013.
- [51] K. M. Tibbetts, X. Xing and H. Rabitz, "Optimal control of molecular fragmentation with homologous families of photonic reagents and chemical substrates," *Physical Chemistry Chemical Physics*, vol. 15, pp. 18012-18022, 2013.