# Gradient Monitored Reinforcement Learning

Mohammed Sharafath Abdul Hameed \*, Gavneet Singh Chadha \*, Andreas Schwung \*, Steven X. Ding <sup>†</sup>.

\* Department of Automation Technology

South Westphalia University of Applied Sciences

Soest, Germany.

sharafath.mohammed, chadha.gavneetsingh, schwung.andreas@fh-swf.de

<sup>†</sup>Department of Automatic Control and Complex Systems

University of Duisburg-Essen

Duisburg, Germany.

steven.ding@uni-due.de

Abstract—This paper presents a novel neural network training approach for faster convergence and better generalization abilities in deep reinforcement learning. Particularly, we focus on the enhancement of training and evaluation performance in reinforcement learning algorithms by systematically reducing gradient's variance and thereby providing a more targeted learning process. The proposed method which we term as Gradient Monitoring(GM), is an approach to steer the learning in the weight parameters of a neural network based on the dynamic development and feedback from the training process itself. We propose different variants of the GM methodology which have been proven to increase the underlying performance of the model. The one of the proposed variant, Momentum with Gradient Monitoring (M-WGM), allows for a continuous adjustment of the quantum of back-propagated gradients in the network based on certain learning parameters. We further enhance the method with Adaptive Momentum with Gradient Monitoring (AM-WGM) method which allows for automatic adjustment between focused learning of certain weights versus a more dispersed learning depending on the feedback from the rewards collected. As a byproduct, it also allows for automatic derivation of the required deep network sizes during training as the algorithm automatically freezes trained weights. The approach is applied to two discrete (Multi-Robot Co-ordination problem and Atari games) and one continuous control task (MuJoCo) using Advantage Actor-Critic (A2C) and Proximal Policy Optimization (PPO) respectively. The results obtained particularly underline the applicability and performance improvements of the methods in terms of generalization capability.

*Index Terms*—Reinforcement Learning, Multi-Robot Coordination, Deep Neural Networks, Gradient Monitoring, Atari Games, MuJoCo, Open AI Gym

# I. INTRODUCTION

Research in deep Reinforcement Learning (RL) has seen tremendous progress in recent years with widespread success in various areas including video games [1], board games [2], robotics [3], industrial assembly [4] and continuous control tasks [5] among others. This rapid increase in interest in the research community can be particularly traced back to advances made in the training of Deep Neural Networks (DNN) in the last decade, as well as novel RL algorithms developed recently. Notable example of the latter include value function based methods like deep Q-networks [6], policy gradient methods like deep deterministic policy gradient [5], Advantage Actor Critic (A2C) [7], trust region policy optimization [8] and Proximal Policy Optimization (PPO) [9] to name a few. Also additional training components have helped in improving RL capabilities like improved exploration strategies [10], intrinsic motivation [11] and curiosity-driven methods [12].

Revisiting the training of DNN, regularization and better optimization methods have played a crucial role in improving their generalization capabilities, where Batch Normalization [13], Dropout [14] and weight decay [15] are the most prominent examples which have become a standard in supervised learning. Surprisingly, little attention has been paid to methods for improving the generalization capabilities of DNN during reinforcement learning, although this appears to be crucial in supervised and unsupervised learning tasks. Regardless, most of the above mentioned approaches are also utilized in RL, although there are stark differences between supervised learning and RL. It must be noted however that the above methods nevertheless also assist in RL training [16]. Our goal however, is to develop a principled optimization and training approach for RL, especially considering its dynamic learning process.

In literature, generalization in RL is usually done by testing the trained agent's performance on an unseen variation of the environment, usually performed by procedurally generating new environments [16]. We however, want to improve the evaluation performance on the same environment rather than generating new and unseen environments for the agent. An introduction to the existing methods for generalization in RL is provided in Section II. As a related problem, the derivation of suitable network sizes for a particular RL problem is rarely addressed. In practice, the size, i.e. depth and width of the neural networks, is mainly adjusted by either random search or grid search methods [17]. The other recent methods usually tune other hyperparameters such as learning rate, entropy cost, and intrinsic reward and do not consider size of the network in RL [18]. Therefore, tuning for an optimal architecture requires knowledge on both the type of RL algorithm that is used and the application domain where the algorithms are applied. which inhibits fast deployment of the learning agents. An automatic adjustment of the required network parameters is highly desirable because of the long training times in RL together with the large number of hyperparameters to be tuned.

To this end, we tackle the above described weaknesses in current RL methods, namely targeted training in the evolving learning setting and the automatic adjustment of the trainable parameters in the neural network. We present Gradient Monitored Reinforcement Learning (GMRL), which maintains trust regions and reduces gradient variance, from the initial training phase in two of those algorithms, for a targeted training. The original proposal for Gradient Monitoring (GM) with network pruning was originally introduced in [19] for supervised training of DNN. We enhance the previous work by concentrating on the gradients flow in the network rather than the weights. Specifically, rather than pruning irrelevant weights, we focus on the adaptive learning of the most relevant weights during the course of training. We develop different methods for GMRL, starting with a method that requires knowledge of the learning process and then developing a momentum based dynamic learning scheme which particularly suits the sequential learning process of RL. We further develop method to automatically adjust the GM hyperparameters, particularly the active network capacity required for a certain task. It is important to note that the proposed approaches are independent from the type of RL algorithm used and are therefore, universally applicable. We apply and test the proposed algorithms in various continuous and discrete application domains. The proposed GM approaches with the A2C [7] algorithm is tested on a multi-robot manufacturing station where the goal is a coordinated operation of two industrial robots, sometimes termed in literature as Job-Shop Scheduling Problem (JSSP) [20]. Thereafter, we test the approach on some well known reinforcement learning environments from OpenAI Gym [21] like the Atari games from the Arcade Learning Environment [22] and MuJoCo [23] both with the PPO [9] algorithm. The results obtained underline the improved generalization performance and the capability to automatically adjust the network size allowing for successful training also in strongly over-parameterized neural networks.

The contributions of the work can be summarized as follows:

- We introduce four novel GM methods, each successively increasing the performance of the RL algorithm, namely Frozen threshold with Gradient Monitoring (F-WGM), Unfrozen threshold with Gradient Monitoring (U-WGM), Momentum with Gradient Monitoring (M-WGM), Adaptive Momentum with Gradient Monitoring (AM-WGM).
- The methods reduce the gradient variance helping in improving the training performance during the initial phase of RL with the M-WGM and AM-WGM methods acting as a replacement for gradient clipping in PPO. In addition to the superior evaluation performance, the methods are shown to expedite the convergence speed by increasing the learning rates and increasing the 'k-epoch' updates in PPO.
- The proposed AM-WGM method allows for continuous adjustment of the network size by dynamically varying the number of active parameters during training by adjusting the network capacity based on the feedback from the rewards collected during the learning progress.

• We conduct various experiments on different application domains including a coordination problem of a multirobot station, Atari games, and MuJoCo tasks to underline the performance gains and the general applicability of the proposed methods.

The paper is organized as follows. Related work is presented in Section II. In Section III, the basics of the RL-framework employed are introduced. The proposed GM methods and their integration with RL is presented in Section IV. Section V presents a thorough comparison of the results obtained from proposed methods on the various application domains. Section VI concludes the paper and an outlook for future work.

#### II. RELATED WORK

We first discuss general approaches in DNN training that help in better generalization capabilities and subsequently focus on methods specifically for generalization in RL. Finally, we discuss approaches for tuning the network size in RL.

Generalization in DNN: Deep feed-forward neural networks had been notoriously difficult to train in the past due to various factors including vanishing gradient [24], highly non-convex optimization problems [25] and the tendency to over-fit [26]. All of these short-comings have been virtually mitigated in modern deep learning architectures through a myriad of techniques. They include initialization of the trainable parameters [27], [28], the use of sparse and nonsaturating activation functions such as ReLU [29] in the hidden layers and the use of more efficient stochastic gradient descent optimization algorithms such as Adam [30]. The other approaches enhancing generalization capabilities are Batch Normalization [13] to overcome the internal co-variate shift and Dropout[14] which masks the neural activations with a masking matrix drawn from a Bernoulli distribution. For dropout, various variants improving on the vanilla dropout have been developed including variational dropout [31] and targeted dropout [32]. Similarly, individual weights instead of hidden activations units are dropped in [33]. Recently, it has been investigated that over-parameterization also leads to better generalization performance in supervised learning with DNN [34]-[36]. Another popular approach is the incorporation of auxiliary loss functions into the main loss resulting in either  $L_1$  or  $L_2$  regularization. An increasing popular method for optimizing neural network training is gradient clipping [37], originally developed for the exploding gradient problem in recurrent neural networks. It has been proven to increase convergence speed in supervised learning in [38]. Also a multitude of approaches for network pruning have been reported to help in the generalization performance. Generally, the pruning methods are applied iteratively based on magnitude based [39], gradient or Hessian [40], [41]. Recent methods such as [42], [43] calculate the sensitivity of each connection and prune the weights with a single shot approach. Please refer [44] for a recent overview of the various pruning methods that have been developed for neural networks. We emphasize that our approach does not include pruning weights, but freezing them by not allowing the gradients to flow to the respective weights. Also a direct application of pruning

methods in RL is not clear as these methods usually require a retraining which is far-fetched for the evolving data-set scenario during RL training. Indeed, all of the above methods that have been used in RL, were specifically developed for supervised learning, but just found themselves to be used in RL.

Variance Reduction and Generalization in RL: Variance reduction techniques for gradient estimates in RL have been introduced in [45] where control variate are used for estimating performance gradients. An Averaged Deep Q Network approach has been proposed in [46] where averaging previously learned Q-values estimates leads to a more stable training procedure. Also, variance reduction in the gradient estimate for policy gradient RL methods has been proposed in [47] with an input-dependent baseline which is a function of both the state and the entire future input sequence. Contrary to the previous approaches, we consider variance reduction in the gradient estimate by freezing the gradient update of a particular weight.

Literature on generalization in RL usually focuses on the performance of the trained agent in an unseen environment [16], [48]–[50]. However, better generalization methods for evaluating the agent on the same environment is missing in literature. This is especially the case in industrial production environments where the production setup does not change drastically with time. The proposed approach is focused on this area where a fast and reliable training procedure has been developed for discrete and continuous environments.

Neural Architecture Search: There are a number of hyperparameters in neural network training, with the size of the network being one of the most important ones. Apart from grid search and random search, there also exist a number of approaches including Bayesian optimization [51], evolutionary methods [52], many-armed bandit [53], population based training [18] and RL [54]. All of the above methods search for neural architectures for a supervised learning setup. [55] present a multi-arm bandit approach for adaptive data generation to optimize a proxy of the learning progress. We on the other hand, propose a method which makes the learning process robust to the choice of the size of the network. Furthermore, all the of the above methods search in a sequential and very computationally expensive manner. Our proposed method on the other hand, start with a possibly overparameterized network and increase or decrease the learning capacity during training to adjust the learning procedure. This way we dynamically determine the actually relevant number of parameters in each training phase.

# III. INTRODUCTION TO REINFORCEMENT LEARNING

Reinforcement Learning (RL) is the branch of machine learning that deals with training agents to take an action a, as a response to the state of the environment at that particular time,  $s_t$ , to get a notion of reward, r. The objective of the RL agent is to maximize the collection of this reward. Sutton and Barto define RL as, "learning what to do – how to map situations to actions – so as to maximize a numerical reward signal" [56].

A reinforcement learning system has two major components: the agent and the environment where the overall system

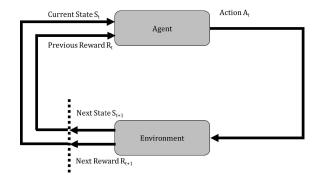


Fig. 1: The interaction of agent and environment as MDP

is characterized as a Markov Decision Process (MDP). The agent is the intelligent learning system, while the environment is where the agent operates. The dynamics of the MDP is defined by the tuple  $(\mathcal{S}, \mathcal{A}, \mathcal{P}, \mathcal{R}, p_0)$ , with the set of states  $\mathcal{S}$ , the set of actions  $\mathcal{A}$ , a transition model  $\mathcal{P}$ , in which for a given state s and action a, there exists a probability for the next state  $s' \in S$ , a reward function  $\mathcal{R} : S \times \mathcal{A} \times S \to \mathbb{R}$  which provides a reward for each state transition  $s_t \rightarrow s_{t+1}$ . and a reinitialization probability  $p_0$ . A policy  $\pi(a|s)$ , provides an action  $a \in \mathcal{A}$ , for a state s presented by the environment. A policy could use state-value function,  $v(s) = E[R_t|S_t = s]$ , which is the expected return from the agent when starting from a state s, or an action-value function,  $q(s,a) = E[R_t|S_t = s, A_t = a]$ , which is the expected return from the agent when starting from a state s, while taking action a. Here,  $R_t = \sum_t \gamma^t r_t$  is the discounted reward that the agent collects over t times steps and  $\gamma$  is the discount factor, where  $0 \leq \gamma \leq 1$ . The policy then can be defined by an  $\epsilon$  – greedy strategy where the actions are chosen based on  $\pi(a|s) = argmax(q(s, \mathcal{A}))$  for a greedy action or a completely random action otherwise.

Alternatively there are policy gradient methods that use a parameterized policy,  $\pi(a|s,\theta)$ , to take action without using the value functions to take actions. Value functions may still be used to improve the learning of the policy itself as seen in A2C. The objective of the agent is to find an optimal policy,  $\pi^*(a|s)$ , that collects the maximum reward. To find the optimal policy, the trainable parameters of the policy are updated in such a way that it seeks to maximize the performance as defined by the cost function  $J(\theta_t)$  as illustrated in Equation (1). There exists at least one policy, such that  $\pi^*(a|s) \ge \pi(a|s)$ , where  $\pi^*$  is defined as the optimal policy.

$$\theta_{t+1} = \theta_t + \rho \nabla J(\theta_t), \tag{1}$$

where  $\theta$  are the parameters of the policy  $\pi$  and  $\rho$  is the learning rate. There are different choices of  $J(\theta_t)$  for different algorithms as explained in the sections below.

#### A. Advantage Actor-Critic

In this section we introduce the policy gradient algorithm Advantage Actor Critic (A2C) [7]. A2C are policy gradient methods that use the value function to reduce the variance in the calculated cost function. Here, the *actor* refers to the policy  $\pi(a|s,\theta_1)$  and the *critic* refers to the value function  $v(s,\theta_2)$ , where  $\theta_1$  and  $\theta_2$  are the parameters of the actor and critic respectively. The parameters  $\theta_1$  and  $\theta_2$  are partially shared in case of the A2C algorithm we use. The cost function for the actor and the critic of A2C algorithm is given by Eqn. (2) and (3) respectively.

$$J(\theta) = \mathbb{E}_{\sim \pi_{\theta}} \left[ \sum_{(s_t, a_t)\epsilon} \log \pi_{\theta}(a_t, s_t) \cdot A_{\pi_{\theta}}(s_t, a_t) \right]$$
(2)

$$A_{\pi_{\theta}}(s_{t}, a_{t}) = Q_{\pi_{\theta}}(s_{t}, a_{t}) - V_{\pi_{\theta}}(s_{t})$$
(3)

We use two co-operative agents that use indirect communication channels to solve the multi robot coordination environment. They are explained in detail in section V-A2.

#### B. Proximal Policy Optimization:

In this section, Proximal Policy Optimization (PPO) is explained. In A2C, the focus of the algorithm was to get a good estimate of the gradients of the parameter  $\theta$ . But applying multiple optimization steps on this, empirically leads to large policy updates that destabilizes the learning process. A surrogate objective function in used in PPO to overcome this.

$$\max_{\theta} \mathbb{E}_{\sim \pi_{\theta}} \left[ \min(r_t(\theta) \hat{A}_t, \, clip(r_t(\theta), 1 - \epsilon, 1 + \epsilon) \hat{A}_t) \right]$$
(4)

where

$$r_t(\theta) = \frac{\pi_{\theta}(s_t, a_t)}{\pi_{\theta_{old}}(s_t, a_t)}$$
(5)

and  $\hat{A}_t$  is the estimator of the advantage function at time step t. Refer to [9] to have a full overview of the algorithm. Due to this controlled nature of the policy updates PPO are found to work well with continuous control problems. Hence, PPO is used in MuJoCo and Atari Learning Environment.

## IV. REINFORCEMENT LEARNING WITH GRADIENT MONITORING

Modern deep learning architectures are in general overparameterized, i.e. the parameters drastically outnumber the available data set size [34], [57]. While this has been empirically shown to improve the learning performance compared to shallow architectures, determining a suitable number of layers and neurons depending on the problem at hand remains to be an open issue. To circumvent the determination of network size, successful workarounds have focused on reducing the number of actively learning parameters per iteration. They end up in reducing the degrees of freedom during the training using methods like drop-out, drop connect and their various sub-forms where network activations or weights are randomly switched off.

Gradient monitoring follows a different approach in that it intends to steer the learning process of the DNN by actively manipulating the backward pass of the training process. Specifically, we purposefully deactivate and activate the gradients in the backward pass for a subset of weights based on the learning conditions which is explained in the subsection below. Although applicable to deep learning setting, we find GM particular useful for reinforcement learning since it reduces the variance in the gradient estimates during the crucial initial part of the learning process and also introduces a dynamic way to clip the gradients that is applied layer-wise as opposed to the norm of the entire gradients popularly used.

#### A. Gradient Monitoring in DNN

To illustrate the training procedure with GM, we consider fully connected feed-forward DNN with more than one hidden layer trained with mini-batch gradient descent and gradient based optimizers, although we found it most effective with momentum based gradient optimizers like Adam [30]. However, we emphasize that GM is universally applicable to other network structures like convolutional or recurrent NN. The training procedure in NN minimizes the loss function by calculating the partial derivative of the loss functions with respect to each of the weight parameters recursively. Hence, for a NN model with  $m \ge 2$  hidden layers we denote  $W_m$ as the weight matrix for the  $m^{th}$  layer and  $\nabla L_{W_1}$ ,  $\nabla L_{W_2}$ ....  $\nabla L_{W_m}$  denote the gradients for each weight matrix. The gradient calculated as per the Adam optimizer is shown in Equation (6)

$$\nabla L_{W_t} = \frac{\hat{m}_t}{\sqrt{\hat{v}_t} + \epsilon}.$$
(6)

To deactivate the gradients, we set elements of the gradient matrix  $\nabla L_{W_t}$  in (6) to zero. To accomplish this, we define a masking matrix M, whose values are either one or zero, and calculate the new gradient matrix  $\nabla L_{W_t}$  as shown in (7).

$$\nabla \hat{L}_{W_t} = M_{W_t} \circ \nabla L_{W_t},\tag{7}$$

where  $\circ$  denotes the Hadamard product. The weight update is performed then with a standard gradient descent update as in Equation (8)

$$W_{t+1} = W_t - \rho \nabla \hat{L}_{W_t}.$$
(8)

The steering of the learning process is decided based on the effect of each parameter on the forward as well as the backward pass. Therefore, the masking matrix,  $M_{W_t}$ , is calculated based on a function that takes as input, the weights  $W_t$ , their respective gradients  $\nabla L_{W_t}$  from the backward pass, a learning threshold  $\mu(W_t, \nabla L_{W_t})$ , and a learning factor  $\lambda$ . A decision matrix  $D_{W_t}(W_t, \nabla L_{W_t})$  is constructed to estimate the learning process. This decision matrix  $D_{W_t}(W_t, \nabla L_{W_t})$ is compared with the learning threshold  $\lambda \mu(W_t, \nabla L_{W_t})$ , in order to make the decision if the masking value is active (1) or inactive (0). The decision matrix can be calculated using lot of combinations like  $\left|\frac{\nabla L_{W_t}}{W_t}\right|, \left|\frac{W_t}{\nabla L_{W_t}}\right|$  or  $|\nabla L_{W_t} \circ W_t|$ . We use the absolute values since we are interested in the quantum of learning. Specifically, the masking matrix M can be defined as

$$M_{W_t} = H(D_{W_t}(W_t, \nabla L_{W_t}) - \lambda \mu(W_t, \nabla L_{W_t})), \quad (9)$$

where H is the Heaviside step function in which the gradients of weight connections which do not reach the relative amount of learning are deactivated, i.e. receive no gradient during the back-pass. Note that due to the use of Adam optimizer, the

TABLE I: Hyperparameters used in GM algorithms

Symbol	Description	VGM	M-WGM	AM-WGM
$\lambda$	Learning factor	1	1	1
$\eta_{start}$	Start of GM	1	×	1
$\eta_{repeat}$	Mask update frequency	1	×	1
ζ	Masking momentum	X	1	1
$M_{\zeta}$	Momentum matrix	X	1	1
$\alpha_{\lambda}$	change rate of $\lambda$	X	×	1
$\phi$	Reward collection rate	X	×	1
R	Rewards collected	X	×	1

decision for freezing gradients is not only based on the actual gradient calculated over a mini-batch but based on the decaying average of the previous gradients. We emphasize that GM is applied to each layer in the NN. The list of hyperparameters used along with their symbols and the algorithm they are used in is given in table I

# B. Vanilla Gradient Monitoring

The core of GM is the derivation of suitable conditions for activating and deactivating the gradients,  $\nabla L_t$ , flow which includes deriving  $\mu$  based on the actual status of learning. To keep the representation simple  $D_t(W_t, \nabla L_{W_t})$  and  $\mu(W_t, \nabla L_{W_t})$  will be simply written as  $D_t$  and  $\mu$  respectively henceforth. Obviously, keeping a constant integer value as the learning threshold  $\mu$  for all the gradients is not appropriate as the proportion of learning represented in the gradients might have different distributions in different layers and different time-steps. Furthermore, choosing a single constant learning value for different learning tasks is not trivial. Hence, the learning threshold is made adaptable by the use of functions like the mean or the percentile of the values of the decision matrix  $D_W$ . This provides a method that ensures that a certain portion of the gradients are allowed in any situation. We define H such that all gradients above or below the learning condition is deactivated. In this paper we use the mean of all the elements  $d_{ij}$  in the decision matrix  $D_{W_t} \in \mathbb{R}^n$  for each layer m as the  $\mu$  function, and use  $\left|\frac{\nabla L_{W_t}}{W_t}\right|$  as the *D* function. Concretely, we deactivate all gradients below this learning condition:

$$\mu_m = \frac{1}{n} \sum_{ij} d_{ij} \tag{10}$$

Beside the question which gradients to deactivate, we also have to answer the question when to deactivate the ineffective gradients to make training most effective. This problem is solved in two ways. First, as with the learning rate, similar schedules for deactivating is set up depending on the problem at hand. The methods F-WGM and U-WGM use this setup which are together called Vanilla Gradient Monitoring (VGM). Alternatively, we introduce a momentum parameter on top of the masking matrix to alleviate the problem in deciding when to start deactivating the gradients. The methods M-WGM and AM-WGM use these methods. In this section, we further discuss only about the methods F-WGM and U-WGM, while M-WGM and AM-WGM are discussed in the further sections. For F-WGM and U-WGM we have to define  $\eta_{start}$ , which

# Algorithm 1 Frozen and Unfrozen with Gradient Monitoring

1:	<b>Input:</b> $\nabla L_t$ , $W_{t-1}$ , $\rho$ , $\lambda$ , $\eta$ , $\eta_{start}$ , $\eta_{repea}$	t
2:	Init: Masking Matrix M	
	~	

- 3: Sequence:
- 4: if  $\eta >= \eta_{start}$  then and  $\eta_{repeat} \% \eta == 0$
- 5: for each layer m do
- 6: Masking matrix  $M = H(D_t \lambda \mu)$
- 7: Gradients:  $\nabla L_t = \nabla L_t \circ M$
- 8: **Output:** Weights  $W_t = W_{t-1} + \rho \nabla L_t$

defines after which epoch the masking matrix is applied, along with the  $\lambda$  parameter, which is the multiplication factor for the learning condition  $\mu$ .  $\eta_{start}$  is a hyperparameter which is tuned. But the start of the GM application can be automated by giving it as the point of the first successful episode. This is the point near which where we found empirically the highest amount of gradients being back propagated. So creating and applying the first masking at this point makes sense. The pseudo code for F-WGM and U-WGM is provided in 1. The only difference between F-WGM and U-WGM is that, in the case of F-WGM the  $\lambda$  is kept constant and M is updated with the same  $\lambda$  value for every few iterations ( $\eta_{repeat}$ ). While in U-WGM, the  $\lambda$  is made variable, decreasing in value after every update

The motivation behind the U-WGM is that the weight parameters which did not have a relative high impact on the learning process during the initial phase of learning (till epoch  $\eta_{start}$ ) might nevertheless have an impact later, e.g. once other weights have settled. Hence, by reducing the learning condition threshold, those weights can participate in the learning process again. The factor  $\lambda$  is a hyperparameter which in practice we found that halving, i.e.  $\lambda' = \lambda/2$  at every  $\eta_{repeat}$  works well.

# C. Momentum with GM

One of the disadvantages of the previous approaches is that the performance of the algorithm is hugely dependant on the hyperparameters  $\eta_{start}$  and  $\eta_{repeat}$ .  $\eta_{start}$  is at the first episode of convergence, since that was around where the absolute sum of gradients was at the maximum. This poses a problem when scaling up the use of GM RL to other continuous control long-horizon tasks, since we always need to decide in hindsight when to begin the application of GM. Hence a new version of GM RL was developed to tackle the same called Momentum with Gradient Monitoring (M-WGM). Here we introduce a momentum matrix  $M_{\zeta}$  and a momentum hyperparameter  $\zeta$ , where the momentum matrix applied to the gradients right from the first episode and the momentum hyperparameter provides an intuitive control over the learning process. The pseudo code for M-WGM is give in Algorithm 2.

The gradients and the masking matrix are calculated as usual, but the masking matrix M is not used directly. We use the momentum matrix  $M_{\zeta}$  which now keeps track of the running momentum of the elements of the masking matrix. The momentum matrix is element-wise multiplied with the

## Algorithm 2 Momentum - Gradient Monitoring

1: Input:  $\nabla L_t$ ,  $W_{t-1}$ ,  $\rho$ ,  $\lambda$ ,  $\zeta$ 

- 2: Init:  $M_{\zeta}$ , M
- 3: Sequence:
- 4: for each layer do
- 5: Masking matrix  $M = H(D_t \lambda \mu)$
- 6: Momentum matrix:  $M_{\zeta} = M_{\zeta}\zeta + M(1-\zeta)$
- 7: Gradients:  $\nabla L_t = \nabla L_t \circ M_{\zeta}$
- 8: **Output:** Weight  $W_t = W_{t-1} + \rho \nabla L_t$

gradients and the gradients are finally applied to the weights. The rationale behind this being that the gradients are updated according to the frequency of their activation in the masking matrix. So instead of applying the continuously varying noisy masking matrix, we instead use a controlled momentum matrix. The momentum method controls the variance in the gradient updates, especially in the early stages of the RL learning process where this stability provides for convergence to a better minima. Also in the later stages the momentum matrix still controls the sudden bursts of gradients that could destabilize the learning process and therefore provides much better performance of the agents as shown empirically in the results section. As such we use this method as a controlled replacement for the global gradient clipping usually done in RL algorithms.

#### D. Adaptive Momentum with GM

The  $\lambda$  parameter in the M-WGM algorithm is kept constant throughout the training. But as noticed in the U-WGM method, modifying the hyperparameter for learning condition threshold  $(\lambda)$  improves performance. Hence in this section, we introduce the algorithm Adaptive Momentum with Gradient Monitoring (AM-WGM), where instead of hand setting the threshold for masking matrix activation it is made adaptable based on the performance (reward collection rate  $\phi$ ) of the agent. For example, if the agent performs worse than before then the threshold is increased so that fewer gradients are active in the masking matrix and vice-versa. This means when the performance is bad, learning is restricted to fewer weights, while in case of improved performance, the agent is provided more weights in the learning process. The pseudo code for the AM-WGM is provided in Algorithm 3. To ensure stability in the initial training episodes,  $\lambda$  is not modified until a few episodes are completed, usually at about 30% of the total episodes, and it is also updated after every few episodes, usually at about 10% of the total episodes. These are also denoted by the hyperparameters  $\eta_{start}$ ,  $\eta_{repeat}$ .

$$R_n = \frac{1}{T} \sum_{i=1}^T r_t \tag{11}$$

So AM-WGM is similar to M-WGM in the initial stages of the learning process and it only activates after a certain number of updates are applied and the learning process has stabilized. The algorithm initializes the parameters: reward collected in current episode  $(R_n)$ , reward collected in previous episode

# Algorithm 3 Adaptive Momentum with Gradient Monitoring

- 1: Input:  $\nabla L_t$ ,  $W_{t-1}$ ,  $\rho$ ,  $\lambda$ ,  $\zeta$ ,  $\alpha_{\zeta}$ ,  $\eta$ ,  $\eta_{start}$ ,  $\eta_{repeat}$
- 2: Init:  $M_{\zeta}$ , M,  $R_o$ ,  $\phi_n$ ,  $\phi_o$ ,  $\eta_{start}$ ,  $\eta_{repeat}$
- 3: Sequence:
- 4: Update  $R_n$
- 5: if  $\eta >= \eta_{start}$  and  $\eta \% \eta_{repeat} == 0$  then
- $6: \quad \phi_n = R_n / R_o$
- 7: **if**  $\phi_n / \phi_o >= 1$  then
- 8: change = -1
- 9: else if  $\phi_n / \phi_o < 1$  then
- 10: change = 1
- 11:  $\lambda = \text{clamp}(\lambda + (\alpha_{\lambda} * change), 0, 1)$
- 12:  $\phi_o = \phi_n$
- 13:  $R_o = R_n$
- 14: for each layer do
- 15: Masking matrix  $M = H(D_t \lambda \mu)$
- 16: Momentum matrix  $M_{\zeta} = M_{\zeta}\zeta + M(1-\zeta)$
- 17: New Gradients:  $\nabla L_t = \nabla L_t \circ M_{\zeta}$
- 18: **Output:** Weight  $W_t = W_{t-1} + \rho \nabla L_t$

 $(R_o)$ , rate of reward collected in the current episode  $(\phi_n)$ , rate of reward collected in the previous episode  $(\phi_o)$ . The mean reward collected is stored for the current episode is stored as  $R_n$ . The rate of reward collected,  $\phi_n$ , is the calculated. If the rate of reward collection increased  $(\phi_n / \phi_o >= 1)$  then we reduce the threshold  $(\lambda)$  (which allows more gradients to be used), while we increase the increase the threshold  $(\lambda)$  if the performance has degraded. The hyperparameter  $\alpha_{\lambda}$ controls the amount of change in the  $\lambda$  value. The adaptable nature of the algorithm has empirically shown to increase the performance of the agents.

#### E. Summary:

The GM methods explained above contribute mainly on two things on the algorithm level: provide an additional trust-region constraint for the policy updates and variance reduction of the gradients. The additional trust-region constraint is provided by removing the noisy insignificant gradient contributions. Noise in the gradients update is reduced by use of the masking matrix or the momentum matrix while the insignificant contributions are removed by using the Heaviside step function. So only the consistently high contributing gradients are propagated while the others are factored to have a low impact on the learning process. The removal of these gradients also reduce the overall variance. This is especially critical for a stable learning in the initial stages of the learning process. Our results from the experiments corroborate this.

#### V. EXPERIMENTAL RESULTS

We test the GM-RL algorithms on a variety of different environments to prove its applicability empirically. We discuss and apply the proposed methods to a real world multi-robot coordination environment with discrete state and action space. Further we apply two algorithms, M-WGM and AM-WGM, on the OpenAI Gym environments of Atari games (continuous

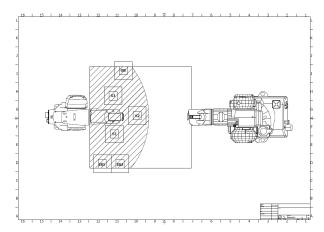


Fig. 2: Schematic diagram of the multi-robot setup with the common operation region of both robots shown in grey stripes

state space and discrete action space) and MuJoCo simulations (continuous state space and continuous action space). This is because the algorithms, M-WGM and AM-WGM, perform the best in multi-robot co-ordination problem and they can also be directly applied without any hindsight information. The results from the OpenAI Gym environments prove the general 'plug and play' nature of the M-WGM and AM-WGM methods, wherein any previously proven algorithm can be improved upon by usage of GM-RL. All the RL and proposed GM methods have been developed using PyTorch [58].

The results section is structured as follows. All the GM methods introduced in the previous section (F-WGM, U-WGM, M-WGM, AM-WGM) are tested on the multi-robot coordination environment. The results show that the algorithm gets progressively better with each iteration. Then the applicable GM solutions (M-WGM, AM-WGM) are applied in the OpenAI Gym environments. The results obtained are compared with similar algorithms Without Gradient Monitoring (WOGM). The results are tested on various random seed initialization (Atari: 5 seeds and MuJoCo: 10 seeds) to test for stability of the algorithm.

## A. Multi-Robot Coordination Environment

This section describes the application of GM-RL algorithm on a cooperative, self-learning robotic manufacturing cell. The environment along with the corresponding RL agent setup is described in sections below, followed by the results achieved on the various trials.

1) Environment description: We use a simulation of the cooperative, self-learning robotic manufacturing cell to interact with the RL agent. Training is done on the simulated environment since training the RL agent on the real manufacturing cell is time consuming and it requires large amounts of data to converge to a good minima [59]. The simulated environment closely resembles the actual environment, emulating all the necessary features like position of work piece, status of machines etc., accelerating the learning process from taking weeks to few hours. The simulation environment is developed in Python.




Fig. 3: The multi-robot setup of two industrial robots and a working platform

2) Learning Set-up: The multi-robot coordination problem is setup in the cooperative test-bed as shown in the Figure 3. The test-bed has a dual robot setup, consisting of Adept Cobra i600 SCARA robot and an ABB IRB1400 6-DOFrobot. The test-bed has six handling stations, two input buffers, three handling stations, and one output buffer as shown in Figure 2. There are two different types of work-pieces to be handled through the stations, Work-Piece-1 (WP1) and Work-Piece-2 (WP2), each with their respective input buffers. Both the work pieces have their own pre-defined sequences that are encoded into them through embedded RFID chips. The schematic diagram of the test-bed is given in the Figure 2. The robots pick and place the work-pieces from one station to the other. The work space where the handling stations are located is accessible to both the robots, hence it is possible to have a shared working space denoted by the striped grey area in Figure 2. Each robot has its own proprietary software to control its movements. Hence a supervisory control system is implemented through Siemens S7 platform that controls and coordinates the robot movements. This supervisory control system sends signals to the robot's on-board control system where the actual action is taken by the robot. The task of the agents in this test-bed is to move a predefined number of work pieces through the handling stations within an optimal steps or time-frame into the output buffer.

Agent, Environment and Reward Representation: In this part, we discuss the agent-type, number of agents, the actionspace and the state representation for the agents. The robots are used as the agents, where both robots act independently in a multi-agent setup. The robots take the universal state of the system and output an action each. For the architecture of the robotic multi-agent, independent learners with communication enabled between the agents was chosen since it is established that communication between the agents helps in faster convergence [60]. This setup gives the RL-agent a good overview of the global conditions and local conditions. For the actionspace, the agent has only predefined movements of the workpiece paths since a supervisory control system takes care of the hardware level movements. Providing this information, instead of the agent computationally finding the best movements is a practical choice as well because such a constraint already

TABLE II: Rewards setup for multi-robot environment

State	Reward
Each step	-1
Locked state	-100
Incomplete after 1000 steps	-100
Unequal WP movement	-30
WP Output	+50
Target achieved	500

exists as a part of the manufacturing document in the factory. The action-space by extension controls the input, output, and loading of the work-piece in the resources. Additionally, no Programmable Logic Control (PLC) programming is required to implement the RL-agent. This eliminates ineffective actions and the size of the action-space is reduced to 10 instances per robot. The state-space is a piece of very important information since this is what the agent sees. The state of the resources was chosen to represent the state-space since it was independent of the work-order size, and also had the computational advantage of being in a discrete space. The state-space has 27 states given by  $3^3$ , three work stations and three job types (WP1, WP2, and empty). Additionally the work-piece completion percentage is also given as part of the state-space. This acts as a communication channel between the agents to identify the work done by the other agent.

The setting-up of the rewards for a RL-agent is important as it can influence the stability of the system. We setup the reward as follows. Every action taken by the robots incurred a reward of -0.1. During the course of the study of environment two states were identified as being locked, meaning no further movement of the job is possible. If the robot reached these states it gets a reward of -100. Also, if the agent is not able to reach the required target in 1000 steps, it receives a reward of -100. To ensure that the equal quantities of WP1 and WP2 are processed, a constraint was placed on the system such that if one of the work-piece reaches completion without the other work-piece reaching even 75% of its target, then it gets a reward of -30 as this behaviour is not completely bad but something to be improved upon. Every individual output from the environment incurred a reward of +50, while the agent gets a reward of +500 if the global targets of both agents are achieved. The reward for the individual output can be characterised as an intermediate reward, which guides the agent to make more such actions that will eventually lead to achieving the global target. The global target is set as 20 workpieces each of WP1 and WP2. The rewards are shown in table Π

We use a similar approach as presented in [7] with neural network architecture in the actor critic algorithm. The main idea is to use multi-task learning [61], which constructs neural networks that enable generalised learning of the tasks, in the context of the actor-critic algorithm. The 'multi-headed neural network' also is known to generalise the tasks by taking advantage of the system specific information from the signals [61]. The primary hyper-parameters in focus here are the network size, the learning rate, the batch size and the n-step size. The values of hyper-parameters which gave the

TABLE III: Hyperparameters of A2C algorithm

Hyperparameter	Value
NN Input Size	29
Body - Network Layers	2
Body - Layer Neurons	10
Head - Network Layers	2
Head - Layer Neurons	10
Batch size	10
Learning rate $(\rho)$	1e-3
Learning rate $(\rho)$	2e-3
Learning Factor $(\lambda)$	0.5
Discount factor $(\gamma)$	0.99
Momentum value ( $\zeta$ )	0.0005
AM-WGM start ( $\eta_{start}$ )	1500
AM-WGM repeat $(\eta_{repeat})$	1000
Masking Momentum $(\zeta)$	0.999
Threshold change $(\alpha_{\zeta})$	0.001
	NN Input Size           Body - Network Layers           Body - Layer Neurons           Head - Network Layers           Head - Layer Neurons           Batch size           Learning rate ( $\rho$ )           Learning Factor ( $\lambda$ )           Discount factor ( $\gamma$ )           Momentum value ( $\zeta$ )           AM-WGM start ( $\eta_{start}$ )           AM-WGM repeat ( $\eta_{repeat}$ )           Masking Momentum ( $\zeta$ )

best results are shown in Table III which were set using gridsearch. Although the network size can be arbitrarily large, we use this particular size which gave the best result for the WOGM algorithm. This is discussed in *Robustness to Choice* of Network Size of the results section. The activation function in the actor and critic layer is ReLU while those used in the shared layer is Sigmoid.

3) Results: In this section, we discuss the results in three sub-parts namely the gradients during the back-propagation, the amount of rewards the agents collected, and the task time and the number of work-piece outputs achieved by each agent in the multi-robot environment. All the results provided here are from the deployment of the agents after the training is complete, although we also notice that the GM-RL algorithms improve the training performance, leading to faster convergence in all GM methods as shown in Figure 10. All the agents are trained for 5000 episodes where the convergence is achieved after 1000-2000 episodes in each of the algorithms, allowing for 3000 further episodes of learning. The agents are eventually tested for 4000 episodes.

Gradients: In this section, we discuss about the amount of gradients that back-propagate through the neural network to analyse the targeted learning activity in the network. Since the gradient directions can be both positive and negative, inorder to get the actual quantum of the gradients, the absolute sum of the gradients for each backward pass is calculated. The absolute sum for the GM methods are calculated after the masking matrix is applied hence the quantum of gradients back-propagated by the GM methods are considerably less than the WOGM method as can be seen in Figure 4. It can be noted that in the case of U-WGM the gradients spike is noted in the iterations at which the masking matrix is applied. While the F-WGM and U-WGM are still prone to the odd fluctuations in the gradients back-propagated, it should be noted that the momentum based GM methods (M-WGM and AM-WGM) control their gradient variations well during the entire training process. The WOGM training is exposed to extensive variation in the amount of gradient flow. This variance reduction eventually leads to a stable learning process which reflects in the rewards collected as well as illustrated in Figure 9. The AM-WGM algorithm collects the most rewards,

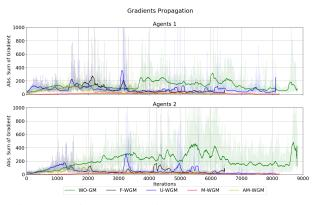


Fig. 4: Gradients Propagating through the network

followed by the rest of the rest of the GM methods, with the WOGM algorithm collecting the least amount of rewards.

Robustness to Choice of Network Size: Another important advantage of using the GM methods is the higher degree of freedom or robustness to the size of the network chosen. This is because the threshold-function ( $\lambda \mu$ ) explained in Algorithm 1 adaptively selects only the required neurons for learning and ensures the learning is focused only on them. In Figure. 5, the dynamic selection of the amount active neurons from all the GM methods are illustrated over the training progress. This dynamic selection accelerates the learning process while removing the need for hyper-parameter tuning for the number of neurons in the DNN. To provide additional evidence for this phenomenon, we trained the same multi-robot co-ordination problem with a randomly chosen bigger network size (3-layers, 20-neurons per layer) with the M-WGM algorithm. Three simulations were made one without any GM method, one with M-WGM (threshold -0.5) and one with M-WGM (threshold - 0.75). As illustrated in Figure 6, the rewards collected by the WOGM method with more parameters, is considerably less to all the M-WGM methods when the network size is changed. The drop in performance is substantially less in the GM algorithms. Furthermore, Figure 7 illustrates the drastic increase in the number of steps required for the WOGM method to achieve the work-piece transportation goal. This shows the robustness to the change in the size of the network. Fig. 8 illustrates the automatic adjustment on the amount of active weights in the M-WGM methods. It can be observed that the for the same learning factor ( $\lambda$ )value of 50%, the quantum of gradients back-propagated in the smaller network is higher than in the bigger network, further proving the automatic usable network size adjustment capability of the algorithm.

**Task Time:** Task time is the amount of steps required by the agents to move the 20 work-pieces through the production system. The figures show the episode wise steps taken (Figure 11) and jobs completed (Figure 12). WOGM performs the worst in terms of number of steps required and is also not stable in work completion. F-WGM improves the task time while still being a bit unstable in work-piece completion. U-WGM provides a very stable output at the same time reducing the task time further. While M-WGM provides the best task completion time

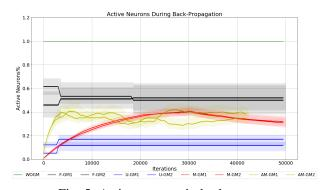


Fig. 5: Active neurons in back-prop

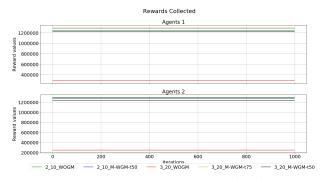


Fig. 6: Rewards collected by the agents of different network sizes

and is stable enough for deployment, AM-WGM provides the combination of stability and task time completion. This also reflects in the amount of rewards collected.

# В. МиЈоСо

1) Environment Description:: The MuJoCo engine facilitates accurate and fast simulations of physical systems for research and development. This engine, wrapped inside the OpenAI Gym environment, provides for a frequently used [62], [63] training and testing benchmark environment in the domain of RL. The already established baseline performance in the form of PPO algorithm helps in the direct comparison of the effect of introducing GM methods. We test the M-WGM and AM-WGM on four randomly selected MuJoCo environments i.e. Half Cheetah, Ant, Humanoid and Inverted Double Pendulum (IDP). Each algorithm was run on the four environments with 10 random seed initialization. The learning setup is the same as in [9], if not stated otherwise. The hyperparameter for all the different algorithms are shown in table V.

2) Results: Since we are reducing the gradients backpropagated, the hyperparameters of the PPO algorithm are modified to reflect that and take advantage of the reduced variances. For example, the learning rate is increased compared to the original paper. This does not destabilize the learning process like in the vanilla PPO implementation due to the inherent variance reduction capabilities of the M-WGM and AM-WGM algorithms. It should be noted that we have also not used the global gradient clipping implemented in

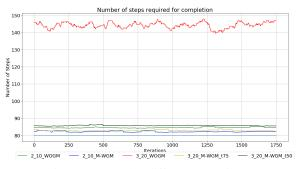


Fig. 7: Output by different NN sizes

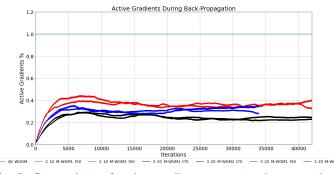


Fig. 8: Comparison of active gradient percentage by network size

the vanilla PPO. The GM implementation provides a better layer-wise control over norm of the gradients. As illustrated in Fig. 13, during our trials both the GM methods performed better than WOGM. The M-WGM and AM-WGM algorithms both performed on average better in all of the four games across the 10 random seeds. It should be noted that the AM-WGM provides the best normalized improvement over the WOGM. The final scores with the maximum average reward collected are presented in Table IV.

# C. Atari

1) Environment Description: The Atari games were first introduced in [22] to aid the development of general domain independent AI technology. The environment also provides for a baseline where previous algorithms have been tested. We test a total 10 games, 6 of which were randomly selected (Battlezone, Frostbite, Gopher, Kangaroo, Timepilot, and Zaxxon). The other 4 (Montezuma's Revenge, Pitfall, Skiing, and Solaris) are selected to specifically to test the long term credit assignment problem of the algorithms. We use the ram information as input to the network with no frames being

TABLE IV: Reward in MuJoCo environment

Environment	PPO	M-WGM	AM-WGM
Half Cheetah	3600±1447	3744±1621	$4037 \pm 1785$
Ant	$3151 \pm 584$	3225±611	$3183 \pm 758$
Humanoid	$720 \pm 381$	$750\pm658$	893±1007
IDP	7583±1151	8154±1063	$8364 \pm 959$

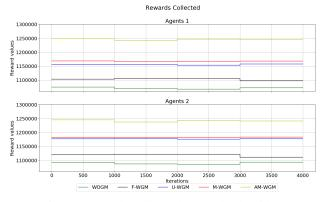


Fig. 9: Rewards collected by each algorithm

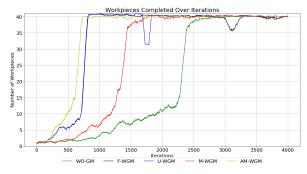


Fig. 10: Convergence speed of algorithms

skipped. The 10 games were run on the three algorithms (WOGM, M-WGM, and AM-WGM) over 5 random seed initialization. The learning setup is the same as in [9], if not stated otherwise. The hyperparameter for all the different algorithms are shown in table VI.

2) Results: As with the implementation in MuJoCo environment, we use a higher learning rate and do not use the global clipping used in the vanilla PPO. We also found that increasing the k-epoch update in AM-WGM increases its performance significantly. As shown in the Figure 14, the M-WGM method performs better than WOGM in 4 out of the 6 random games while AM-WGM performs better in 5 out of the 6 random games. There was no performance improvement for the algorithms in the difficult games except in Solaris, where

TABLE V: Hyperparameter Values for PPO in MuJoCo

Algorithm	Hyperparameter	Value
WOGM	Learning rate	2.5e-4
WOGM	Hidden Units	64
M- & AM-WGM	Learning rate	3e-4
M- & AM-WGM	Hidden Units	96
WOGM	k-epoch updates	4
M- & AM-WGM	k-epoch updates	5
M- & AM-WGM	Momentum Value ( $\zeta$ )	0.99, 0.9995
M- & AM-WGM	Threshold $(\lambda)$	0.5
M- & AM-WGM	Global Gradient clipping	False
M- & AM-WGM	Momentum Matrix $(M_{\zeta})$ Init	1
AM-WGM	Threshold Change $(\alpha_{\zeta})$	0.05
AM-WGM	Adaptive start from	150
AM-WGM	Adaptive start for	50

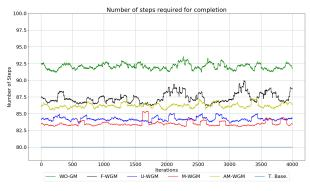


Fig. 11: Steps taken to complete the given target

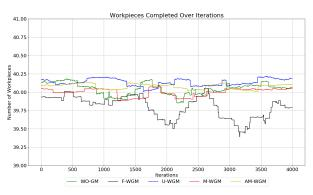


Fig. 12: Work-pieces completed in each episode

there is a drastic improvement made by the GM algorithms as shown in Figure 15.

#### VI. CONCLUSION

We propose four novel neural network training methodologies called Gradient Monitoring in Reinforcement Learning, for a more robust and faster training progress. The proposed methods incorporate a targeted training procedure in neural network by systematically reducing the gradient variance and additional trust-region constraint for the policy updates. The adaptive momentum method helps the network to chose the optimal number of parameters required for a particular training step based on the feedback from the rewards collected. This results in the training algorithm being robust to the selection

TABLE VI: Hyperparameter Values for PPO in Atari games

Algorithm	Hyperparameter	Value
WOGM	Learning rate	2.5e-4
WOGM	Hidden Units	64
M- & AM-WGM	Learning rate	4e-4
M- & AM-WGM	Hidden Units	96
M- & AM-WGM	Momentum Value ( $\zeta$ )	0.999
M- & AM-WGM	Threshold $(\lambda)$	0.5
M- & AM-WGM	Global Gradient clipping	False
M- & AM-WGM	Momentum Matrix $(\hat{M}_{\zeta})$ Init	0
AM-WGM	Threshold Change $(\alpha_{\zeta})$	0.1
AM-WGM	Adaptive start from	2000
AM-WGM	Adaptive start for	1000

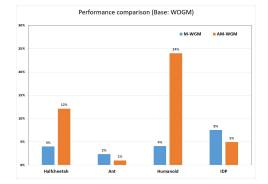


Fig. 13: Percent Change in the performance of the M-WGM and AM-WGM with WOGM as baseline

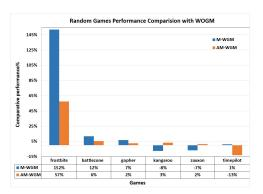


Fig. 14: Percentage Performance improvement of the proposed methods in 6 randomly selected games

of the size of the network. The proposed methods on average, outperform the standard A2C in the multi-robot co-operation application and the standard PPO algorithm in the Mujoco and Atari environment.

A potential limitation of the F-WGM and UF-WGM methods is the occurrence of peaks in the the gradient during training which can sometimes disturb the learning process. Another limitation of the AM-WGM is the selection of the hyperparameter  $\eta_{start}$ . This can be eliminated by using feedback from the reward collection during training. This will part of the future work. Subsequent research will also focus on the performance improvement of the RL agent to generalize to unseen environment setup like in CoinRun [16], application to model free on-policy RL algorithms like trust region policy optimization [8] and model free off-policy RL algorithms like deep deterministic policy gradient [5].

## REFERENCES

- [1] G. Lample and D. S. Chaplot, "Playing fps games with deep reinforcement learning," in *Proceedings of the Thirty-First AAAI Conference on Artificial Intelligence*, ser. AAAI'17, AAAI Press, 2017, pp. 2140–2146.
- [2] D. Silver, J. Schrittwieser, K. Simonyan, I. Antonoglou, A. Huang, A. Guez, T. Hubert, L. Baker, M. Lai, A. Bolton, Y. Chen, T. Lillicrap, F. Hui, L. Sifre, G. van den Driessche, T. Graepel, and D. Hassabis, "Mastering the game of go without human knowledge," *Nature*, vol. 550, no. 7676, pp. 354–359, 2017.

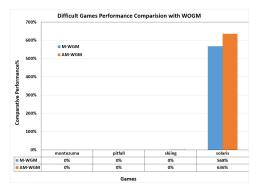


Fig. 15: Performance improvement in difficult games

- [3] S. Gu, E. Holly, T. Lillicrap, and S. Levine, "Deep reinforcement learning for robotic manipulation with asynchronous off-policy updates," in 2017 IEEE international conference on robotics and automation (ICRA), 2017, pp. 3389–3396.
- [4] T. Inoue, G. De Magistris, A. Munawar, T. Yokoya, and R. Tachibana, "Deep reinforcement learning for high precision assembly tasks," in 2017 IEEE/RSJ International Conference on Intelligent Robots and Systems (IROS), 2017, pp. 819–825.
- [5] Timothy P. Lillicrap, Jonathan J. Hunt, Alexander Pritzel, Nicolas Heess, Tom Erez, Yuval Tassa, David Silver, and Daan Wierstra, "Continuous control with deep reinforcement learning," in 2016 – 4th International Conference on Learning.
- [6] V. Mnih, K. Kavukcuoglu, D. Silver, A. A. Rusu, J. Veness, M. G. Bellemare, A. Graves, M. Riedmiller, A. K. Fidjeland, G. Ostrovski, S. Petersen, C. Beat-tie, A. Sadik, I. Antonoglou, H. King, D. Kumaran, D. Wierstra, S. Legg, and D. Hassabis, "Human-level control through deep reinforcement learning," *Nature*, vol. 518, no. 7540, pp. 529–533, 2015.
- [7] V. Mnih, A. P. Badia, M. Mirza, A. Graves, T. Lillicrap, T. Harley, D. Silver, and K. Kavukcuoglu, "Asynchronous methods for deep reinforcement learning," in *International conference on machine learning*, 2016, pp. 1928–1937.
- [8] J. Schulman, S. Levine, P. Abbeel, M. Jordan, and P. Moritz, "Trust region policy optimization," in *International conference on machine learning*, 2015, pp. 1889– 1897.
- [9] J. Schulman, F. Wolski, P. Dhariwal, A. Radford, and O. Klimov, "Proximal policy optimization algorithms," *ArXiv preprint arXiv:1707.06347*, 2017.
- [10] E. Conti, V. Madhavan, F. P. Such, J. Lehman, K. Stanley, and J. Clune, "Improving exploration in evolution strategies for deep reinforcement learning via a population of novelty-seeking agents," in *Advances in neural information processing systems*, 2018, pp. 5027–5038.
- [11] S. Mohamed and D. J. Rezende, "Variational information maximisation for intrinsically motivated reinforcement learning," in *Advances in neural information processing systems*, 2015, pp. 2125–2133.

- [12] D. Pathak, P. Agrawal, A. A. Efros, and T. Darrell, "Curiosity-driven exploration by self-supervised prediction," in *Proceedings of the 34th International Conference on Machine Learning - Volume 70*, ser. ICML'17, JMLR.org, 2017, pp. 2778–2787.
- [13] S. Ioffe and C. Szegedy, "Batch normalization: Accelerating deep network training by reducing internal covariate shift," in *Proceedings of the 32nd International Conference on International Conference on Machine Learning - Volume 37*, ser. ICML'15, JMLR.org, 2015, pp. 448–456.
- [14] N. Srivastava, G. E. Hinton, A. Krizhevsky, I. Sutskever, and R. Salakhutdinov, "Dropout: A simple way to prevent neural networks from overfitting," *Journal of Machine Learning Research*, vol. 15, no. 1, pp. 1929– 1958, 2014.
- [15] I. Goodfellow, Y. Bengio, and A. Courville, *Deep learning*. MIT Press, 2016.
- [16] K. Cobbe, O. Klimov, C. Hesse, T. Kim, and J. Schulman, "Quantifying generalization in reinforcement learning," in *International Conference on Machine Learning*, 2019, pp. 1282–1289.
- [17] J. Bergstra and Y. Bengio, "Random search for hyperparameter optimization," *Journal of Machine Learning Research*, vol. 13, no. Feb, pp. 281–305, 2012.
- [18] M. Jaderberg, V. Dalibard, S. Osindero, W. M. Czarnecki, J. Donahue, A. Razavi, O. Vinyals, T. Green, I. Dunning, K. Simonyan, *et al.*, "Population based training of neural networks," *ArXiv preprint* arXiv:1711.09846, 2017.
- [19] G. S. Chadha, E. Meydani, and A. Schwung, "Regularizing neural networks with gradient monitoring," in *INNS Big Data and Deep Learning conference*, 2019, pp. 196–205.
- [20] D. Applegate and W. Cook, "A computational study of the job-shop scheduling problem," ORSA Journal on Computing, vol. 3, no. 2, pp. 149–156, 1991, ISSN: 0899-1499.
- [21] Greg Brockman, Vicki Cheung, Ludwig Pettersson, Jonas Schneider, John Schulman, Jie Tang, and Wojciech Zaremba, *Openai gym*, 2016.
- [22] M. G. Bellemare, Y. Naddaf, J. Veness, and M. Bowling, "The arcade learning environment: An evaluation platform for general agents," *Journal of Artificial Intelligence Research*, vol. 47, pp. 253–279, 2013.
- [23] E. Todorov, T. Erez, and Y. Tassa, "Mujoco: A physics engine for model-based control," in 2012 IEEE/RSJ International Conference on Intelligent Robots and Systems, 2012, pp. 5026–5033.
- [24] S. Hochreiter, "The vanishing gradient problem during learning recurrent neural nets and problem solutions," *International Journal of Uncertainty, Fuzziness and Knowledge-Based Systems*, vol. 6, no. 02, pp. 107–116, 1998.
- [25] M. Gori and A. Tesi, "On the problem of local minima in backpropagation," *IEEE Transactions on Pattern Analysis & Machine Intelligence*, no. 1, pp. 76–86, 1992.

- [26] S. Lawrence, C. L. Giles, and A. C. Tsoi, "Lessons in neural network training: Overfitting may be harder than expected," in AAAI/IAAI, 1997, pp. 540–545.
- [27] X. Glorot and Y. Bengio, "Understanding the difficulty of training deep feedforward neural networks," in *Proceedings of the thirteenth international conference on artificial intelligence and statistics*, 2010, pp. 249–256.
- [28] K. He, X. Zhang, S. Ren, and J. Sun, "Delving deep into rectifiers: Surpassing human-level performance on imagenet classification," in *Proceedings of the IEEE international conference on computer vision*, 2015, pp. 1026–1034.
- [29] X. Glorot, A. Bordes, and Y. Bengio, "Deep sparse rectifier neural networks," in *Aistats*, vol. 15, 2011, p. 275.
- [30] Diederik P. Kingma and Jimmy Ba, "Adam: A method for stochastic optimization," in 3rd International Conference on Learning Representations, ICLR 2015, 2015.
- [31] D. P. Kingma, T. Salimans, and M. Welling, "Variational dropout and the local reparameterization trick," in Advances in neural information processing systems, 2015, pp. 2575–2583.
- [32] A. N. Gomez, I. Zhang, K. Swersky, Y. Gal, and G. E. Hinton, "Learning sparse networks using targeted dropout," *ArXiv preprint arXiv:1905.13678*, 2019.
- [33] L. Wan, M. Zeiler, S. Zhang, Y. Le Cun, and R. Fergus, "Regularization of neural networks using dropconnect," in *International conference on machine learning*, 2013, pp. 1058–1066.
- [34] Behnam Neyshabur, Zhiyuan Li, Srinadh Bhojanapalli, Yann LeCun, and Nathan Srebro, "The role of overparametrization in generalization of neural networks," in *International Conference on Learning Representations*, 2019.
- [35] M. Belkin, D. Hsu, S. Ma, and S. Mandal, "Reconciling modern machine-learning practice and the classical bias-variance trade-off," *Proceedings of the National Academy of Sciences*, vol. 116, no. 32, pp. 15849– 15854, 2019, ISSN: 0027-8424.
- [36] A. Brutzkus and A. Globerson, "Why do larger models generalize better? a theoretical perspective via the xor problem," in *International Conference on Machine Learning*, 2019, pp. 822–830.
- [37] R. Pascanu, T. Mikolov, and Y. Bengio, "On the difficulty of training recurrent neural networks," in 2013 International conference on machine learning, 2013, pp. 1310–1318.
- [38] Jingzhao Zhang, Tianxing He, Suvrit Sra, and Ali Jadbabaie, "Why gradient clipping accelerates training: A theoretical justification for adaptivity," in *International Conference on Learning Representations*, 2020.
- [39] S. Han, J. Pool, J. Tran, and W. Dally, "Learning both weights and connections for efficient neural network," in Advances in neural information processing systems, 2015, pp. 1135–1143.
- [40] B. Hassibi and D. G. Stork, "Second order derivatives for network pruning: Optimal brain surgeon," in *Ad*-

vances in neural information processing systems, 1993, pp. 164–171.

- [41] Y. Le Cun, J. S. Denker, and S. A. Solla, "Optimal brain damage," in Advances in Neural Information Processing Systems 2, San Francisco, CA, USA: Morgan Kaufmann Publishers Inc, 1990, pp. 598–605.
- [42] Namhoon Lee, Thalaiyasingam Ajanthan, and Philip Torr, "Snip: Single-shot network pruning based on connection sensitivity," in *International Conference on Learning Representations*, 2019.
- [43] Namhoon Lee, Thalaiyasingam Ajanthan, Stephen Gould, and Philip H. S. Torr, "A signal propagation perspective for pruning neural networks at initialization," in *International Conference on Learning Representations*, 2020.
- [44] D. Blalock, J. J. Gonzalez Ortiz, J. Frankle, and J. Guttag, "What is the state of neural network pruning?" In *Proceedings of Machine Learning and Systems 2020*, 2020, pp. 129–146.
- [45] E. Greensmith, P. L. Bartlett, and J. Baxter, "Variance reduction techniques for gradient estimates in reinforcement learning," *Journal of Machine Learning Research*, vol. 5, no. Nov, pp. 1471–1530, 2004.
- [46] O. Anschel, N. Baram, and N. Shimkin, "Averaged-dqn: Variance reduction and stabilization for deep reinforcement learning," in *Proceedings of the 34th International Conference on Machine Learning - Volume 70*, ser. ICML'17, JMLR.org, 2017, pp. 176–185.
- [47] Hongzi Mao, Shaileshh Bojja Venkatakrishnan, Malte Schwarzkopf, and Mohammad Alizadeh, "Variance reduction for reinforcement learning in input-driven environments," in *International Conference on Learning Representations*, 2019.
- [48] N. Justesen, R. R. Torrado, P. Bontrager, A. Khalifa, J. Togelius, and S. Risi, "Illuminating generalization in deep reinforcement learning through procedural level generation," *ArXiv preprint arXiv:1806.10729*, 2018.
- [49] Xingyou Song, Yiding Jiang, Stephen Tu, Yilun Du, and Behnam Neyshabur, "Observational overfitting in reinforcement learning," in *International Conference on Learning Representations*, 2020.
- [50] M. Igl, K. Ciosek, Y. Li, S. Tschiatschek, C. Zhang, S. Devlin, and K. Hofmann, "Generalization in reinforcement learning with selective noise injection and information bottleneck," in *Advances in Neural Information Processing Systems*, 2019, pp. 13956–13968.
- [51] J. Bergstra, D. Yamins, and D. D. Cox, "Making a science of model search: Hyperparameter optimization in hundreds of dimensions for vision architectures," in *Proceedings of the 30th International Conference* on International Conference on Machine Learning -Volume 28, ser. ICML'13, JMLR.org, 2013, pp. I–115– I–123.
- [52] S. R. Young, D. C. Rose, T. P. Karnowski, S.-H. Lim, and R. M. Patton, "Optimizing deep learning hyper-parameters through an evolutionary algorithm," in *Proceedings of the Workshop on Machine Learning in High-Performance Computing Environments*, ser.

MLHPC '15, New York, NY, USA: Association for Computing Machinery, 2015, ISBN: 9781450340069.

- [53] L. Li, K. Jamieson, G. DeSalvo, A. Rostamizadeh, and A. Talwalkar, "Hyperband: A novel bandit-based approach to hyperparameter optimization," *J. Mach. Learn. Res.*, vol. 18, no. 1, pp. 6765–6816, 2017, ISSN: 1532-4435.
- [54] B. Baker, O. Gupta, N. Naik, and R. Raskar, "Designing neural network architectures using reinforcement learning," in *International Conference on Learning Representations*, 2017.
- [55] T. Schaul, D. Borsa, D. Ding, D. Szepesvari, G. Ostrovski, W. Dabney, and S. Osindero, "Adapting behaviour for learning progress," *ArXiv preprint* arXiv:1912.06910, 2019.
- [56] R. S. Sutton and A. G. Barto, *Reinforcement learning:* An introduction / richard s. sutton and andrew g. barto, ser. Adaptive computation and machine learning. Cambridge, Mass. and London: MIT Press, 1998, ISBN: 0262193981.
- [57] S. Arora, N. Cohen, and E. Hazan, "On the optimization of deep networks: Implicit acceleration by overparameterization," in *Proceedings of the 35th International Conference on Machine Learning*, ser. Proceedings of Machine Learning Research, vol. 80, PMLR, 2018, pp. 244–253.
- [58] A. Paszke, S. Gross, F. Massa, A. Lerer, J. Bradbury, G. Chanan, T. Killeen, Z. Lin, N. Gimelshein, L. Antiga, *et al.*, "Pytorch: An imperative style, high-performance deep learning library," in *Advances in Neural Information Processing Systems*, 2019, pp. 8024–8035.
- [59] Y. Zhu, R. Mottaghi, E. Kolve, J. J. Lim, A. Gupta, L. Fei-Fei, and A. Farhadi, "Target-driven visual navigation in indoor scenes using deep reinforcement learning," in 2017 IEEE international conference on robotics and automation (ICRA), IEEE, 2017, pp. 3357–3364.
- [60] L. Panait and S. Luke, "Cooperative multi-agent learning: The state of the art," *Autonomous agents and multiagent systems*, vol. 11, no. 3, pp. 387–434, 2005.
- [61] R. Caruana, "Multitask learning," *Machine Learning*, vol. 28, no. 1, pp. 41–75, 1997.
- [62] T. Haarnoja, A. Zhou, P. Abbeel, and S. Levine, "Soft actor-critic: Off-policy maximum entropy deep reinforcement learning with a stochastic actor," in *International Conference on Machine Learning*, 2018, pp. 1861–1870.
- [63] S. Fujimoto, H. Hoof, and D. Meger, "Addressing function approximation error in actor-critic methods," in *International Conference on Machine Learning*, 2018, pp. 1587–1596.



Mohammed Sharafath Abdul Hameed received the M.Sc. degree in 2019 from the South Westphalia University of Applied Sciences, Soest, Germany. He is currently working as an research assistant at the department of automation technology at the South Westphalia University of Applied Sciences, Soest and working towards his PhD. His research interests include deep reinforcement learning, automation, production planning, and smart manufacturing.



Gavneet Singh Chadha received the M.Sc. degree in 2016 from the South Westphalia University of Applied Sciences, Soest, Germany. He is currently working as an research assistant at the department of automation technology at the South Westphalia University of Applied Sciences, Soest and working towards his PhD. His research interests include deep neural networks, fault diagnosis, predictive maintenance and machine learning.



Andreas Schwung received the Ph.D. degree in electrical engineering from the Technische Universität Darmstadt, Darmstadt, Germany, in 2011. From 2011 to 2015, he was an R&D Engineer with MAN Diesel & Turbo SE, Oberhausen, Germany. Since 2015, he has been a Professor of automation technology at the South Westphalia University of Applied Sciences, Soest, Germany. His research interests include model based control, networked automation systems, and intelligent data analytics with applications in manufacturing and process industry.

**Steven X. Ding** received the Ph.D. degree in electrical engineering from Gerhard Mercator University of Duisburg, Duisburg, Germany, in 1992. From 1992 to 1994, he was an R&D Engineer with Rheinmetall GmbH. From 1995 to 2001, he was a Professor of control engineering with the University of Applied Science Lausitz, Senftenberg, Germany, where he served as the Vice President during 1998–2000. Since 2001, he has been a Professor of control engineering and the Head of the Institute for Automatic Control and Complex Systems (AKS) with the University of Duisburg-Essen, Duisburg. His research interests are model-based and data-driven fault diagnosis and fault tolerant systems and their application in industry, with a focus on automotive systems and mechatronic and chemical processes.