Quantum Monte Carlo Simulations of the 2D Su-Schrieffer-Heeger Model

Bo Xing,¹ Wei-Ting Chiu,² Dario Poletti,^{1,3,4} R.T. Scalettar,² and George Batrouni^{5,4,6,7,8}

¹Science, Mathematics and Technology Cluster, Singapore University

of Technology and Design, 8 Somapah Road, 487372 Singapore

²Department of Physics, University of California, Davis, CA 95616, USA

³Engineering Product Development Pillar, Singapore University of Technology and Design, 8 Somapah Road, 487372 Singapore

⁴MajuLab, CNRS-UCA-SU-NUS-NTU International Joint Research Unit, 117542 Singapore

⁵ Université Côte d'Azur, INPHYNI, CNRS, 0600 Nice, France

⁶Centre for Quantum Technologies, National University of Singapore, 2 Science Drive 3, 117542 Singapore

⁷Department of Physics, National University of Singapore, 2 Science Drive 3, 117542 Singapore

⁸Beijing Computational Science Research Center, Beijing, 100193, China

(Dated: June 25, 2020)

Over the last several years, a new generation of quantum simulations has greatly expanded our understanding of charge density wave phase transitions in Hamiltonians with coupling between local phonon modes and the on-site charge density. A quite different, and interesting, case is one in which the phonons live on the bonds, and hence modulate the electron hopping. This situation, described by the Su-Schrieffer-Heeger (SSH) Hamiltonian, has so far only been studied with quantum Monte Carlo in one dimension. Here we present results for the 2D SSH model, and show that a bond ordered wave (BOW) insulator is present in the ground state at half-filling, and argue that a critical value of the electron-phonon coupling is required for its onset, in contradistinction with the 1D case where BOW exists for any nonzero coupling. We determine the precise nature of the bond ordering pattern, which has hitherto been controversial, and the critical transition temperature, which is associated with a spontaneous breaking of Z_4 symmetry.

Introduction: Su-Schrieffer-Heeger The (SSH) model[1], where lattice vibrations (phonons) modulate the ability of electrons to tunnel between neighboring sites (*i.e.* the hopping parameter), was proposed more than four decades ago as a description of the Peierlscharge density wave (CDW) phase transition to an ordered insulating state, driven by the lowering of the electronic kinetic energy. The SSH model considered this transition in the context of polyacetylene, but the instability has long been known to occur experimentally in other quasi-1D systems, including conjugated polymers^[2], organic charge transfer salts^[3], MX salts^[4], and $CuGeO_3[5]$.

Concurrently with exploring the metal-CDW insulator transition, the SSH paper[1] already recognized the possibility of topological excitations with fractional charge. Over the last decade, tunable cold atom systems have achieved real space superlattices [6, 7], enabling the emulation of the SSH Hamiltonian[8–10] as a simple realization of 1D "BDI" class topological insulators[11, 12] (*i.e.* possessing spin rotation, time reversal, and particle hole symmetries). Understanding the underlying ordered phases and phase transitions in two dimensions (thermal and quantum), as presented here, lays the foundation towards studying the competition between electron-phonon and electron-electron interactions and the possible existence of topological phases.

Early numerical work on the SSH model in 1D addressed whether the Peierls distortion survives the inclusion of fluctuations in the phonon field, and indicated[13] a difference in behavior between the spinless and spinful SSH models, where the latter was argued to

be always ordered (albeit with a reduced order parameter as the phonon frequency increases), and the former to have order-disorder transitions [14–16]. Subsequent numerical and renormalization group studies[17–21] refined this understanding, but generally confirmed that lattice fluctuations do not induce metallic behavior for spinful fermions. In contrast, the original suggestions[13, 19] that a metallic phase is absent in the spinful Holstein model, have been overturned by subsequent large-scale simulations[22–24]. Even so, the precise value of the critical coupling, as well as a quantitative description of the Luttinger liquid parameters of the metallic phase remain open[24, 25]. Polaron and bipolaron formation, along with condensation into superfluid states, has also been an area of considerable activity [21, 26, 27].

These interesting and challenging 1D numerical studies of the SSH model have been extended to the 2D Lieb lattice [28], but not to the single orbital square lattice geometry. One measure of the difficulty of analogous higher dimensional studies is the controversy concerning the optimal bond ordering patterns even when the lattice distortion is frozen and not allowed to fluctuate at all, a free electron problem. Tang and Hirsch[29] argued that a $\mathbf{q} = (\pi, \pi)$ phonon, polarized along the x-axis (or y-axis), provides the largest energy gain when a displacement δ is introduced to the frozen lattice. Subsequent work[30, 31] challenged this result, making the claim that the optimal energy was achieved by a superposition of a broad spectrum of lattice momenta, rather than individual values at the borders of the Brillouin zone.

Here we present our exact quantum Monte Carlo (QMC) results for the 2D SSH model, with full quantum

dynamics of the phonons. We performed the simulations for lattice sizes 8×8 , 10×10 and 12×12 with periodic boundary conditions. Larger sizes are not practical with current algorithms. Our key conclusions are the demonstration, at half filling, of a finite temperature phase transition to an insulating bond ordered wave (BOW) phase, and a quantitative determination of T_c and the associated compressibility gap. Most importantly, we determine the nature of the BOW pattern, thus resolving a long-standing question [29–31]. Furthermore, we present numerical evidence that, in the ground state, the electron-phonon coupling must exceed a finite critical value for BOW to be established, unlike in the Holstein model where the Peierls CDW phase is present for any finite coupling on a square lattice.

Model and method: We study the two-dimensional "optical" SSH model governed by the Hamiltonian,

$$H = -t \sum_{\langle i,j \rangle,\sigma} (1 - \lambda \hat{X}_{ij}) (\hat{c}^{\dagger}_{i\sigma} \hat{c}_{j\sigma} + \hat{c}^{\dagger}_{j\sigma} \hat{c}_{i\sigma}) - \mu \sum_{i,\sigma} \hat{n}_{i\sigma} + \sum_{\langle i,j \rangle} \left[\frac{1}{2M} \hat{P}^2_{ij} + \frac{M}{2} \omega_0^2 \hat{X}^2_{ij} \right], \qquad (1)$$

where $\hat{c}_{i\sigma}$ ($\hat{c}_{i\sigma}^{\dagger}$) destroys (creates) an electron of spin $\sigma = \uparrow, \downarrow$ on site *i* and μ is the electron chemical potential. The bond operators \hat{X}_{ij} and \hat{P}_{ij} , connecting near neighbor sites $\langle ij \rangle$, are the phonon displacement and momentum, M is an effective mass, ω_0 is an oscillation frequency, and $\lambda = (g/t)\sqrt{2M\omega_0/\hbar}$ is the electron-phonon coupling constant. In the following, we work in units for which $\hbar = t = M = 1$ and we do our simulations with $\omega_0 = 1$. It was shown in 1D that this model gives the same results as the traditional "acoustic" SSH model[32] where there is a coupling between the different phonon degrees of freedom.

At half filling, the 1D model is known to be in the BOW phase [18, 32-35], in which the expectation value of the kinetic energy alternates with period π down the chain, for any g > 0. To determine the nature of the ground state phase diagram and the finite temperature transition in 2D, we use the exact determinant quantum Monte Carlo (DQMC) method[36– 38]. Our main interest is the half filled case ($\mu = 0$); we calculate several quantities needed to characterize the phase diagram: $\langle K_{x(y)} \rangle \equiv \langle \hat{c}_{i\sigma}^{\dagger} \hat{c}_{i+\hat{x}(\hat{y})\sigma} \rangle$, (the average kinetic energies (KE) in the x and y directions), $\langle X_{x(y)} \rangle$ (the average phonon displacements in the x and ydirections), which indicate when x-y symmetry is broken. In addition, the KE bond-bond correlation function, $G_{K_{x(y)}}(r) \equiv \langle K_{x(y)}(i)K_{x(y)}(i+r) \rangle$, is calculated; its Fourier transform (the structure factor, $S_{K_{x(y)}}(k_x, k_y)$) indicates the ordering vector of possible long range BOW. Equilibration of DQMC simulations of electronphonon Hamiltonians is known to be challenging [38, 39]. Data shown were typically obtained by averaging over ten independent simulations, each using $\mathcal{O}(10^5)$ sweeps

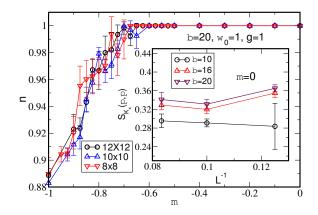


FIG. 1. (Color online) The density, n, versus the chemical potential, μ . The gap is symmetric with respect to $\mu = 0$ due to particle-hole symmetry. The inset shows that long range order, and therefore the gap, achieve their ground state values for these lattice sizes for $\beta \gtrsim 16$.

of the lattice before making measurements, to ensure thermalization had occurred. DQMC simulations scale as $N^3\beta$, where N is the spatial lattice size and β is the inverse temperature. At large β , $N \sim 10^2 \cdot 10^3$ are accessible[40, 41]. Because of long equilibration and autocorrelation times in el-ph models, studies are typically limited to the lower end of this range.

Results: Figure 1 shows, for g = 1, the electron density n versus μ , clearly exhibiting a gapped phase for which the compressibility $\kappa \propto \partial n/\partial \mu = 0$ in the regions $-0.7 \leq \mu \leq +0.7$. The inset shows $S_{K_x}(\pi,\pi)$ for several values of L and β , establishing that finite β effects are negligible for $\beta \geq 16$. The structure factor S provides a more exacting criterion for convergence than a local observable like the density n since it involves long range correlations.

The nature of the gapped phase is exposed by studying $G_{K_{x(y)}}(r)$ (or $G_{X_{x(y)}}(r)$) and the structure factor, $S_{K_{x(y)}}(k_x, k_y)$. In Fig. 2 we plot $S_{K_{x(y)}}(\pi, \pi)$ versus g. At $g \approx 0.75 \pm 0.05$ a quantum phase transition to BOW occurs where $S_{K_x}(\pi, \pi)$ or $S_{K_y}(\pi, \pi)$ acquires nonzero value indicating symmetry breaking. Starting simulations from several random or ordered phonon initial configurations, Fig. 3, the system only develops checkerboard BOW (for $g > g_c$) either for the x or y bonds but not both simultaneously. This excludes all bond order patterns except the one shown in the inset of Fig. 2 and the three equivalent ones; the broken symmetry is \mathcal{Z}_4 . To keep figures uncluttered, we show BOW only for x bonds.

When a BOW forms, the x-y symmetry breaking also manifests itself in the x(y) average kinetic energy, $\langle K_{x(y)} \rangle$, and the average phonon displacements $\langle X_{x(y)} \rangle$.

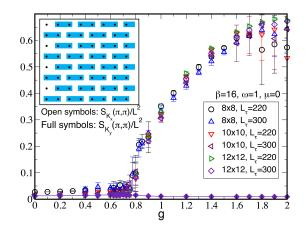


FIG. 2. (Color online) x and y kinetic energy bond-bond structure factors, $S_{K_x}(\pi,\pi)/L^2$ and $S_{K_y}(\pi,\pi)/L^2$, versus g. Long range checkerboard BOW develops for $g \gtrsim 0.75 \pm 0.05$. $S_{K_y}(\pi,\pi)/L^2$ remains very small for all g indicating the order is only in the x bonds. Simulations shown here, and in subsequent figures, were begun in configurations favoring xorder. Other starting points were tested to ensure results were independent of initial state. See text for details.

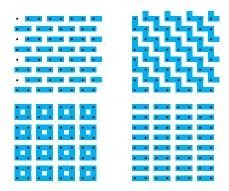


FIG. 3. (Color online) Possible BOW configurations. Top left: (π, π) order of x bonds, top right: (π, π) order of x and y bonds simultaneously, bottom left: (π, π) plaquette order, bottom right: columnar $(\pi, 0)$ of x bonds.

Figure 4 shows $\langle K_{x(y)} \rangle$ versus g for systems with L = 8, 10, 12 and three values of the imaginary time step, $d\tau \equiv \beta/L_{\tau}$ where L_{τ} is the number of imaginary time slices in the DQMC. All $d\tau$ values give similar results indicating that $d\tau$ Trotter errors are smaller than the statistical error bars. Figure 4 also shows that for $g \gtrsim 0.75$, the x-y symmetry breaks with the formation of (π, π) BOW in the x direction indicated by larger absolute values for $\langle K_x \rangle$. These conclusions are supported by Fig. 5 which shows the average x and y phonon displacements for the same systems as in Fig. 4. Again, the x and y values bifurcate for $g \gtrsim 0.75$ signalling

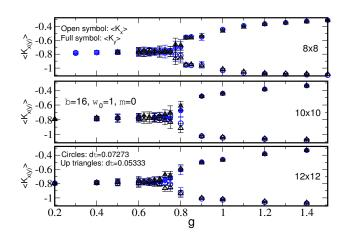


FIG. 4. (Color online) The average kinetic energies in the x and y directions, $\langle K_{x(y)} \rangle$, as functions of g for three system sizes. The bifurcations in the average values indicate the phase transition breaking the \mathcal{Z}_4 symmetry. The inverse temperature $\beta = 16$ ensures that the system is in its ground state for these spatial lattice sizes (see inset to Fig. 1).

the x-y symmetry breaking and the formation of BOW. Extrapolating to the thermodynamic limit the values of $g_c(L)$ from Figs. 4 and 5, we find $g_c = 0.67 \pm 0.02$ (inset Fig.5). This relatively large finite value argues that, unlike the one-dimensional SSH model which always displays BOW for any finite g, in two dimensions a finite critical value of g is needed to establish BOW.

Next we study the transition from a disordered phase at high temperature, T, to a BOW as T is lowered. Figure 6 shows $S_{K_x}(\pi,\pi)/L^2$ versus β for system sizes L = 8, 10, 12. We see rapid increase in the structure factor as β increases, indicating the establishment of a BOW. The transition shifts to smaller β (higher T) as L increases. The inset shows the bifurcation of $\langle K_{x(y)} \rangle$, and thus the symmetry breaking, as β is increased. We note the large error bars in $S_{K_x}(\pi,\pi)/L^2$ in the transition region which are caused by outliers which occur in about 10% of the simulations. We also study the finite Ttransition by examining the specific heat, C = dE/dT, where E is the total energy in the ground state. We show in Fig. 7(a) E/N as a function of T for three sizes, where N is the number of lattice sites. The lines through the symbols are obtained with a third order rational function (Padé) fit. In Fig. 7(b) we show C obtained from the derivative of the Padé fit, the positions of the peaks agree very well with $T_c(L)$ obtained from the inset of Fig. 6. Extrapolating to the thermodynamic limit $T_c(L)$ obtained from Fig. 6 and from the peaks of C yields $T_c = 0.51 \ (\beta_c = 1.96)$ and $T_c = 0.52 \ (\beta_c = 1.92)$ respectively, as shown in Fig. 7(c).

Conclusions: In the past several years, a second

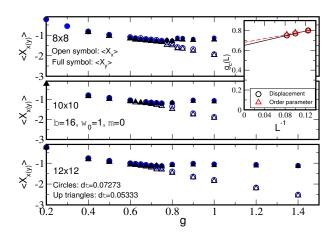


FIG. 5. (Color online) Same as Fig. 4 but for the phonon displacements. The phonon displacement $\langle X_{ij} \rangle$ becomes larger for $j = i + \hat{x}$, than for $j = i + \hat{y}$ at $g > g_c$, indicating a symmetry breaking quantum phase transition. Inset: Circles: extrapolation of the critical coupling from phonon displacement (this figure), $g_c = 0.65$. Triangles: Extrapolation of critical coupling from the order parameter, Fig.4, $g_c = 0.68$.

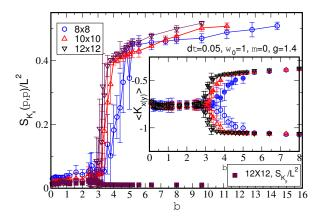


FIG. 6. (Color online) Main panel: BOW structure factor at (π, π) versus β indicating a thermal phase transition. Inset: The average x (open symbols) and y (full symbols) kinetic energies as functions of β showing a bifurcation consistent with the main panel. Finite size extrapolation gives $\beta_c \approx 1.9$ (see text).

generation of QMC has been applied to Hamiltonians coupling phonon modes to the local electron charge density. Critical temperatures and quantum phase transition points for the square and honeycomb Holstein models have been obtained to good accuracy[42–45], building on initial work which established the qualitative

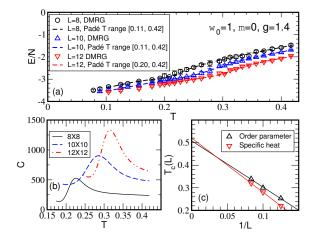


FIG. 7. (Color online) (a) The total energy per site as a function of the temperature, T, at half-filling. The lines are third order rational function (Padé) fits to the data in the corresponding T intervals. (b) The specific heat, C obtained for the derivatives of the Padé fits. (c) Extrapolation to the thremodynamic limit of $T_C(L)$ obtained from the peaks of C and from the order parameter (inset Fig. 6). The specific heat yields $T_C = 0.52$ and the order parameter gives $T_c = 0.51$.

physics[37, 38, 46-49].

In this paper, we have reported the first results of QMC simulations of the two-dimensional single orbital square lattice SSH model including full quantum dynamics, the paradigmatic Hamiltonian describing phonons coupled to electron hopping. Previously, these had been undertaken only in one dimension where they showed the system to be always in the BOW phase for any finite value of the coupling. The "obvious" strong-weak bond alternation pattern in 1D has a multitude of possible generalizations in 2D, including staircase, columnar, staggered, and plaquette arrangements [50], Fig. 3. We have shown here that in the ground state, a $\mathbf{q} = (\pi, \pi)$ order is established for x or y bonds (but not both simultaneously). We also showed that this bond ordering is accompanied by the opening of a compressibility gap, given by a plateau in $\rho(\mu)$. Furthermore, we have exposed an important qualitative difference between the two- and one-dimensional SSH models: In 2D, a critical value of the coupling, g_c , is necessary to trigger the quantum phase transition from a disordered phase to the BOW, in contradistinction with 1D where the BOW is present for any finite q no matter how small [18, 19, 32–34].

In the last year a variant of the 2D SSH model has been realized in a number of new contexts, including acoustic networks[51] and RF circuits[52]. These experiments allow for the observation of edge states and associated topological invariants [53] within the context of the "plaquette" bond ordering pattern (bottom left, Fig. 3). While this configuration can be engineered artificially, our work shows that the low energy ordering pattern which spontaneously arises from the simplest 2D SSH Hamiltonian, Eq. 1, consists instead of a staggered array of dimers. An interesting area of investigation will be modifications to Eq. 1, for example to the hopping parameters, which might lead to the alternate ordering patterns of Fig. 3, including plaquette arrangements.

Acknowledgments: The work of RTS was supported by the grant DE-SC0014671 funded by the U.S. Department of Energy, Office of Science. We thank B. Cohen-Stead and S. Cui for helpful discussions. D. P. acknowledges support from the Singapore Ministry of Education, Singapore Academic Research Fund Tier-II (Project MOE2016-T2-1-065). The computational work for this article was performed on resources of the National Supercomputing Centre, Singapore (NSCC)[54].

- W. P. Su, J. R. Schrieffer, and A. J. Heeger, Phys. Rev. Lett. 42, 1698 (1979).
- [2] H. Keiss, Springer-Verlag Berlin (1992).
- [3] T. Ishiguro and K. Yamaji, Springer-Verlag Berlin (1990).
- [4] H. Toftlund and O. Simonsen, Inorg. Chem. 23, 4261 (1984).
- [5] M. Hase, I. Terasaki, and K. Uchinokura, Phys. Rev. Lett. 70, 3651 (1993).
- [6] S. Fölling, S. Trotzky, P. Chieinet, M. Feld, R. Saers, A. Widera, T. Müller, and I. Bloch, Nature 448, 1029 (2007).
- [7] J. Sebby-Strabley, M. Anderlini, P. S. Jessen, and J. V. Porto, Phys. Rev. A 73, 033605 (2006).
- [8] M. Atala, M. Aidelsburger, J. Barreiro, D. Abanin, T. Kitagawa, E. Demler, and I. Bloch, Nat. Phys. 9, 795 (2013).
- [9] E. Meier, F. An, and B. Gadway, Nat. Comm. 7, 13986 (2016).
- [10] M. Lohse, C. Schweizer, O. Zilberberg, M. Aidelsburger, and I. Bloch, Nat. Phys. 12, 350 (2016).
- [11] X.-L. Qi and S.-C. Zhang, Rev. Mod. Phys. 83, 1057 (2011).
- [12] A. P. Schnyder, S. Ryu, A. Furusaki, and A. W. W. Ludwig, Phys. Rev. B 78, 195125 (2008).
- [13] J. E. Hirsch and E. Fradkin, Phys. Rev. B 27, 4302 (1983).
- [14] H. Zheng, D. Feinberg, and M. Avignon, Phys. Rev. B 39, 9405 (1989).
- [15] R. H. McKenzie, C. J. Hamer, and D. W. Murray, Phys. Rev. B 53, 9676 (1996).
- [16] M. Weber, F. Parisen Toldin, and M. Hohenadler, Phys. Rev. Research 2, 023013 (2020).
- [17] W. Su, Solid State Commun. 42, 497 (1982).
- [18] W. Barford and R. J. Bursill, Phys. Rev. B 73, 045106 (2006).
- [19] H. Bakrim and C. Bourbonnais, Phys. Rev. B 76, 195115 (2007).
- [20] D. Schmeltzer, R. Zeyher, and W. Hanke, Phys. Rev. B 33, 5141 (1986).
- [21] D. J. J. Marchand, G. De Filippis, V. Cataudella,

M. Berciu, N. Nagaosa, N. V. Prokofév, A. S. Mishchenko, and P. C. E. Stamp, Phys. Rev. Lett. 105, 266605 (2010).

- [22] R. T. Clay and R. P. Hardikar, Phys. Rev. Lett. 95, 096401 (2005).
- [23] H. Fehske, G. Hager, and E. Jeckelmann, Europhys. Lett. 84, 57001 (2008).
- [24] J. Greitemann, S. Hesselmann, S. Wessel, F. F. Assaad, and M. Hohenadler, Phys. Rev. B 92, 245132 (2015).
- [25] M. Hohenadler, F. F. Assaad, and H. Fehske, Phys. Rev. Lett. 109, 116407 (2012).
- [26] J. Sous, M. Chakraborty, C. P. J. Adolphs, R. V. Krems, and M. Berciu, Scientific Reports 7 (2017).
- [27] J. Sous, M. Chakraborty, R. V. Krems, and M. Berciu, Phys. Rev. Lett. **121**, 247001 (2018).
- [28] S. Li and S. Johnston, npj Quantum Materials 5, 40 (2020).
- [29] S. Tang and J. E. Hirsch, Phys. Rev. B 37, 9546 (1988).
- [30] Y. Ono and T. Hamano, J. Phys. Soc. Japan 69, 1769 (2000).
- [31] S. Chiba and Y. Ono, J. Phys. Soc. Japan 73, 2473 (2004).
- [32] M. Weber, F. F. Assaad, and M. Hohenadler, Phys. Rev. B 91, 245147 (2015).
- [33] E. Fradkin and J. E. Hirsch, Phys. Rev. B 27, 1680 (1983).
- [34] P. Sengupta, A. W. Sandvik, and D. K. Campbell, Phys. Rev. B 67, 245103 (2003).
- [35] H. Bakrim and C. Bourbonnais, Phys. Rev. B 91, 085114 (2015).
- [36] R. Blankenbecler, D. J. Scalapino, and R. L. Sugar, Phys. Rev. D 24, 2278 (1981).
- [37] R. T. Scalettar, N. E. Bickers, and D. J. Scalapino, Phys. Rev. B 40, 197 (1989).
- [38] R. M. Noack, D. J. Scalapino, and R. T. Scalettar, Phys. Rev. Lett. 66, 778 (1991).
- [39] G. G. Batrouni and R. T. Scalettar, Phys. Rev. B 99, 035114 (2019).
- [40] C. N. Varney, C.-R. Lee, Z. J. Bai, S. Chiesa, M. Jarrell, and R. T. Scalettar, Phys. Rev. B 80, 075116 (2009).
- [41] G. G. Batrouni and R. T. Scalettar, Journal of Physics: Conference Series 1290, 012004 (2019).
- [42] M. Weber and M. Hohenadler, Phys. Rev. B 98, 085405 (2018).
- [43] C. Chen, X. Y. Xu, Z. Y. Meng, and M. Hohenadler, Phys. Rev. Lett. **122**, 077601 (2019).
- [44] Y.-X. Zhang, W.-T. Chiu, N. C. Costa, G. G. Batrouni, and R. T. Scalettar, Phys. Rev. Lett. **122**, 077602 (2019).
- [45] B. Cohen-Stead, N. C. Costa, E. Khatami, and R. T. Scalettar, Phys. Rev. B 100, 045125 (2019).
- [46] M. Vekic, R. M. Noack, and S. R. White, Phys. Rev. B 46, 271 (1992).
- [47] P. Niyaz, J. E. Gubernatis, R. T. Scalettar, and C. Y. Fong, Phys. Rev. B 48, 16011 (1993).
- [48] F. Marsiglio, Phys. Rev. B 42, 2416 (1990).
- [49] M. Hohenadler, H. G. Evertz, and W. von der Linden, Phys. Rev. B 69, 024301 (2004).
- [50] J. E. Hirsch and S. Tang, Phys. Rev. Lett. 62, 591 (1989).
- [51] L.-Y. Zheng, V. Achilleos, O. Richoux, G. Theocharis, and V. Pagneux, Phys. Rev. Applied **12**, 034014 (2019).
- [52] S. Liu, W. Gao, Q. Zhang, S. Ma, L. Zhang, C. Liu, Y. J. Xiang, T. J. Cui, and S. Zhang, Research, 8609875 (2019).
- [53] D. Obana, F. Liu, and K. Wakabayashi, Phys. Rev. B

100, 075437 (2019). [54] https://www.nscc.sg .