arXiv:2005.06737v1 [cond-mat.mes-hall] 14 May 2020

Many-body effects, orbital mixing and cyclotron resonance in bilayer graphene

K. Shizuya

Yukawa Institute for Theoretical Physics Kyoto University, Kyoto 606-8502, Japan

In a magnetic field bilayer graphene supports, at the lowest Landau level, eight characteristic zeroenergy levels with an extra twofold degeneracy in Landau orbitals $n = \{0, 1\}$. They, under general one-body and many-body interactions, evolve into pseudo-zero-mode (PZM) levels. A close look is made into the detailed structure and characteristics of such PZM levels and cyclotron resonance they host, with full account taken of spin splitting, interlayer bias, weak electron-hole asymmetry and Coulomb interactions. It is pointed out that the PZM levels generally undergo orbital level mixing (in one valley or both valleys) as they are gradually filled with electrons and that an observation of interband cyclotron resonance over a finite range of filling provides a direct and sensitive probe for exploring many-body effects and orbital mixing in bilayer graphene.

I. INTRODUCTION

Graphene supports as charge carriers massless Dirac fermions which display unique and fascinating electronic properties. Recently, increasing attention is directed to bilayers [1, 2] and fewlayers of graphene, where the physics and applications of graphene become far richer, with, e.g., a tunable band gap [1, 3] in bilayer graphene.

In a magnetic field, graphene leads to a "relativistic" infinite tower of electron and hole Landau levels, with the lowest Landau level (LLL) consisting of a number of zero-energy levels. The presence of such zero-mode levels has a topological origin in the index of (the leading part of) the Dirac operators, or in the chiral anomaly [4]. Monolayer graphene carries $2_{\text{valley}} \times 2_{\text{spin}} = 4$ zero-mode levels. Bilayer graphene supports an octet of such levels, with an extra twofold degeneracy in Landau orbitals n = 0 and n = 1. In real samples, topological zeroenergy levels evolve, by an interplay of general spin and valley splittings and Coulomb interactions, into a variety of pseudo-zero-mode (PZM) levels, or broken-symmetry quantum Hall states, as discussed theoretically [5–11]. Meanwhile it was noted that orbital degeneracy is also lifted by Coulomb interactions alone [12]: Quantum fluctuations of the valence band split, like the Lamb shift in the hydrogen atom, the n = 0 and n = 1 levels appreciably. The orbital degeneracy and its lifting by the orbital Lamb shift are new features specific to the LLL in fewlayer graphene. Experimentally, partial or full resolution of the eightfold degeneracy of the LLL in bilayer graphene has been observed in transport [13–17] and capacitance [18–20] measurements, but the detailed structure of the LLL remains yet to be clarified.

Graphene supports cyclotron resonance (CR) in a variety of channels, both intraband and interband [21]. Interband resonance is specific to Dirac electrons, with a number of competing resonance channels simultaneously activated over a certain range of the total Landau-level filling factor ν . CR provides a useful means to look into the many-body problem in graphene. In experiment CR has been explored for monolayer [22–24] and bilayer [25, 26] graphene. Many-body effects on CR [27–34] were first detected rather indirectly by a comparison of some leading intraband and interband resonances [22]. Recently, Russell *et al.* [35] have reported a direct signal of manybody effects on CR in high-mobility hBN-encapsulated monolayer graphene; see also ref. [36]. They observed significant variations of resonance energies over a finite range of filling factor ν under a fixed magnetic field B; the point lies in extracting genuine Coulombic effects as a function of ν while controlling the running of the velocity factor with B. The data show a profile nearly symmetric in ν and suggest a small band gap [37] due to weak coupling to the hBN substrate.

No such ν -dependent study of interband CR is yet available for bilayer graphene. The purpose of this paper is to examine, in anticipation of a future experiment, the detailed characteristics of the LLL in bilayer graphene, with full account taken of spin splitting, interlayer bias, weak electron-hole asymmetry and Coulomb interactions, and to show how they are detected by a ν -dependent and fixed-B survey of interband channels of CR. Particular attention is paid to electron-hole (e-h) conjugation and valley-interchange operations which relate the electron and hole bands within a valley or between the two valleys. We clarify how they govern the Landau-level and CR spectra.

In Sec. II we review some basic features of the effective theory of bilayer graphene in a magnetic field. In Sec. III we consider Coulombic corrections to Landau levels and CR. Such corrections inevitably contain ultraviolet divergences and, in Sec. IV, we carry out renormalization to extract observable many-body contributions. In Secs. V and VI, we examine how the PZM level spectra evolve with filling, note the general presence of orbital mixing and discuss how the associated many-body effects are revealed by interband CR. Section VII is devoted to a summary and discussion.

II. BILAYER GRAPHENE

The electrons in bilayer graphene are described by four-component spinor fields on the four inequivalent sites (A, B) and (A', B') in the Bernal-stacked bottom and top layers of honeycomb lattices of carbon atoms. Their low-energy features are governed by the two Fermi points K and K' in the Brillouin zone. The intralayer coupling $\gamma_0 \equiv \gamma_{AB} \sim 3$ eV is related to the Fermi velocity $v = (\sqrt{3}/2) a_{\rm L} \gamma_0 / \hbar \sim 10^6$ m/s $(a_{\rm L} = 0.246$ nm) in monolayer graphene. Interlayer hopping via the dimer coupling $\gamma_1 \equiv \gamma_{A'B} \sim 0.4$ eV makes the spectra quasiparabolic [1] in the low-energy branches $|\epsilon| < \gamma_1$.

The bilayer Hamiltonian with γ_0 and γ_1 leads to *e-h* symmetric energy spectra. Infrared spectroscopy, however, detected weak asymmetry [38, 39] due to the (A, B)sublattice energy difference $\Delta \sim 18$ meV and the nonleading interlayer coupling $\gamma_4 \equiv \gamma_{AA'} \sim 0.04\gamma_0$.

The effective Hamiltonian with such intra- and interlayer couplings is written as [1, 40]

$$H = \int d^{2}\mathbf{x} \left[(\Psi^{K})^{\dagger} \mathcal{H}_{K} \Psi^{K} + (\Psi^{K'})^{\dagger} \mathcal{H}_{K'} \Psi^{K'} \right],$$

$$\mathcal{H}_{K} = \begin{pmatrix} \frac{1}{2}u & 0 & -v_{4} p^{\dagger} & v p^{\dagger} \\ 0 & -\frac{1}{2}u & v p & -v_{4} p \\ -v_{4} p & v p^{\dagger} & \Delta - \frac{1}{2}u & \gamma_{1} \\ v p & -v_{4} p^{\dagger} & \gamma_{1} & \Delta + \frac{1}{2}u \end{pmatrix}, \qquad (1)$$

with $p = p_x + i p_y$, $p^{\dagger} = p_x - i p_y$ and $v_4 \equiv (\gamma_4/\gamma_0) v$. Here $\Psi^K = (\psi_{B'}, \psi_A, \psi_B, \psi_{A'})^{\dagger}$ denotes the electron field in valley K, with A and B referring to the associated sublattices; u stands for an interlayer bias, which opens a tunable valley gap [1, 3]. We ignore the effect of trigonal warping $\propto \gamma_3 \equiv \gamma_{AB'} \sim 0.1 \,\mathrm{eV}$ which, in a strong magnetic field, causes only a negligibly small level shift. \mathcal{H}_K is diagonal in the (suppressed) electron spin.

As a typical set of band parameters we adopt those by recent theoretical calculations [41, 42],

$$v \approx 0.845 \times 10^6 \,\mathrm{m/s}, \ \gamma_1 \approx 361 \,\mathrm{meV},$$

 $v_4/v \equiv \gamma_4/\gamma_0 \approx 0.053, \ \bigtriangleup \approx 15 \,\mathrm{meV},$ (2)

which are also used in an experimental analysis [20].

Let us note that \mathcal{H}_K is unitarily equivalent to $-\mathcal{H}_K$ with the signs of (u, Δ, v_4) reversed,

$$S^{\dagger} \mathcal{H}_K S = -\mathcal{H}_K|_{-u,-\Delta,-v_4},\tag{3}$$

with S = diag(-1, 1, -1, 1); $\mathcal{O}|_{-u, -\Delta, -v_4}$ signifies setting $(u, \Delta, v_4) \to (-u, -\Delta, -v_4)$ in \mathcal{O} . The electron and hole bands are therefore intimately related within a valley.

The Hamiltonian $\mathcal{H}_{K'}$ in another valley is given by \mathcal{H}_K with $(v, v_4, u) \to (-v, -v_4, -u)$, and acts on a spinor of the form $\Psi^{K'} = (\psi_A, \psi_{B'}, \psi_{A'}, \psi_B)^{\text{t}}$. Actually, $\mathcal{H}_{K'}$ is unitarily equivalent to \mathcal{H}_K with the sign of u reversed,

$$\mathcal{H}_{K'} = \mathcal{U}^{\dagger} \mathcal{H}_K|_{-u} \mathcal{U}, \tag{4}$$

with $\mathcal{U} = \text{diag}(1, 1, -1, -1)$. In what follows we adopt $\mathcal{H}_{K}|_{-u}$ for $\mathcal{H}_{K'}$ and simply pass to valley K' by reversing the sign of bias u in valley-K expressions. We also suppose, without loss of generality, that $u \ge 0$ in valley K; thus $u \le 0$ refers to valley K'.

The unitary equivalence

$$\mathcal{H}_{K'} \stackrel{\mathcal{U}}{\sim} \mathcal{H}_K|_{-u} \stackrel{S}{\sim} -\mathcal{H}_K|_{-\Delta, -v_4} \tag{5}$$

implies that the *e*-*h* conjugation symmetry is kept exact only for $\Delta = v_4 = 0$ although, if $u \neq 0$, it is apparently broken within each valley. This symmetry analysis also holds in the presence of Coulomb interactions.

Let us place bilayer graphene in a strong uniform magnetic field $B_z = B > 0$ normal to the sample plane; we set, in \mathcal{H}_K , $p \to \Pi = p + eA$ with $A = A_x + iA_y = -By$, and rescale $\Pi = -(\sqrt{2}/\ell) Z^{\dagger}$ so that $[Z, Z^{\dagger}] = 1$, where $\ell = 1/\sqrt{eB}$ denotes the magnetic length.

The eigenmodes of \mathcal{H}_K are labeled by integers $N \equiv |n| = (0, 1, 2, \cdots)$ and plane waves with momentum p_x , and have the structure

$$\Psi^{n} = \left(\left| N-2 \right\rangle b_{n}^{\prime}, \left| N \right\rangle c_{n}, \left| N-1 \right\rangle b_{n}, \left| N-1 \right\rangle c_{n}^{\prime} \right)^{\mathrm{t}}, \quad (6)$$

where only the orbital modes are shown using the standard harmonic-oscillator basis $\{|N\rangle\}$, with $|N\rangle = 0$ for N < 0. The coefficients $\mathbf{b}_n = (b'_n, c_n, b_n, c'_n)^{\mathrm{t}}$ for each Nare given by the normalized eigenvectors of the reduced Hamiltonian

$$\hat{\mathcal{H}}_{N} = \omega_{c} \begin{pmatrix} \mu & 0 & r\sqrt{N-1} & -\sqrt{N-1} \\ 0 & -\mu & -\sqrt{N} & r\sqrt{N} \\ r\sqrt{N-1} & -\sqrt{N} & d-\mu & g \\ -\sqrt{N-1} & r\sqrt{N} & g & d+\mu \end{pmatrix},$$
(7)

where

$$\omega_c \equiv \sqrt{2} v/\ell \approx 36.3 \times v [10^6 \text{m/s}] \sqrt{B[\text{T}]} \text{ meV}, \qquad (8)$$

is the cyclotron energy for monolayer graphene; $g \equiv \gamma_1/\omega_c$, $\mu \equiv \frac{1}{2} u/\omega_c$, $d \equiv \Delta/\omega_c$ and $r \equiv \gamma_4/\gamma_0$. Numerically, for the set of parameters in Eq. (2) at B = 20 T,

$$\omega_c \approx 137 \,\mathrm{meV}, \ (g, d, r) \approx (2.63, 0.109, 0.053),$$
 (9)

and $\mu \approx 0.073$ for u = 20 meV. In what follows, we employ this set (9) of parameters for numerical estimates at B = 20 T.

The unitary equivalence in Eq. (5) reveals how the spectra ϵ_n and the associated eigenmodes \mathbf{b}_n change via e-h conjugation. Within each valley they read

$$\begin{aligned} \epsilon_{-n} &= -\epsilon_n|_{-u,-\Delta,-v_4}, \\ (b'_{-n},c_{-n},b_{-n},c'_{-n}) &= (-b'_n,c_n,-b_n,c'_n)|_{-u,-\Delta,-v_4}, (10) \end{aligned}$$

while, between the two valleys, they are related as

$$\begin{aligned} (\epsilon_n; b'_n, c_n, b_n, c'_n) |^{K'} &= (\epsilon_n; b'_n, c_n, b_n, c'_n) |^K_{-u} \\ &= (-\epsilon_{-n}; b'_{-n}, c_{-n}, -b_{-n}, c'_{-n}) |^K_{-\Delta, -v_4}. \end{aligned}$$
(11)

Of our particular concern are the n = 0 and n = 1modes. For n = 0, $\hat{\mathcal{H}}_{N=0}$ has an obvious eigenvalue and eigenvector

$$\epsilon_0 = -u/2 = -\omega_c \mu, \quad \mathbf{b}_0 = (0, 1, 0, 0)^{\mathrm{t}}.$$
 (12)

For N = 1, $\hat{\mathcal{H}}_N$ has three solutions $(\epsilon_{-1'}, \epsilon_1, \epsilon_{1'})$, with $\epsilon_{\pm 1'} \sim \pm \gamma_1$ belonging to the higher branches.

The n = 1 mode (with ϵ_1) and the n = 0 mode have zero energy for $(u, \Delta, r) = 0$ and deviate from zero energy as (u, Δ, r) develop. These pseudo-zero modes (PZM) form the LLL in bilayer graphene. The eigenenergy and eigenvector of the n = 1 mode are written as

$$\epsilon_{1} = \omega_{c}(-\mu + \kappa),$$

$$\mathbf{b}_{1} = c_{1}\left(0, 1, -(g\kappa - r)/\tilde{g}, (1 + \kappa d - d^{2})/\tilde{g}\right),$$

$$\tilde{g} = g + (d - \kappa) r.$$
(13)

In what follows, we denote valley and e-h symmetry breaking collectively as $X = (u, \Delta, v_4)$ or $X = (\mu, d, r)$. As seen from the secular equation, the correction $\kappa \equiv$ $\kappa(q;\mu,d,r)$ in ϵ_1 is odd in X, and hence the normalization factor c_1 is even in X,

$$\kappa \approx \frac{2\mu + d + 2rg}{g^2 + 1} + O(X^3),$$

$$c_1 \approx 1/\sqrt{1 + (1/g^2)} + O(X^2).$$
(14)

Numerically, at B = 20 T, $\kappa \approx 0.049 + 0.25 \,\mu$ while $c_1 \approx$ $0.934 - 0.007 \,\mu - 0.02 \,\mu^2$ scarcely depends on μ [for small $\mu \sim O(0.1)$].

Interlayer bias $u \propto \mu$, if nonzero, breaks valley symmetry and shifts the PZM levels $n = \{0, 1\}$ oppositely $(\propto \mp u/2)$ in the two valleys. Accordingly, (ϵ_0, ϵ_1) are nearly degenerate in each valley and are ordered so that $\epsilon_0^K \lesssim \epsilon_1^K < 0 < \epsilon_1^{K'} \lesssim \epsilon_0^{K'} \text{ for } \mu > 0.$

For $N \geq 2$, $\hat{\mathcal{H}}_N$ has rank 4 and we denote the four branches of Landau-level spectra as $\epsilon_{-n'} < \epsilon_{-n} < 0 <$ $\epsilon_n < \epsilon_{n'}$ (with $|\epsilon_{\pm n'}| \gtrsim \gamma_1$) so that the index (n, n')reflects the sign of ϵ_n . Let us denote ϵ_n in units of ω_c ,

$$\epsilon_n = \omega_c e_n \text{ and } \epsilon_{n'} = \omega_c e_{n'}.$$
 (15)

For $X = (\mu, d, r) \to 0$, the (dimensionless) spectra $e_n \equiv$ $e_n(q;\mu,d,r)$ of the lower branches take the form

$$e_n^{(0)} = s_n \sqrt{\frac{2|n|(|n|-1)}{g^2 + a_n + \sqrt{D_n}}} \sim O(1/g),$$
 (16)

where $e_n^{(0)} \equiv e_n|_{X=0}$, $D_n = g^4 + 2a_ng^2 + 1$ and $a_n = 2a_ng^2 + 1$ 2|n|-1; $s_n \equiv \operatorname{sgn}[n] = \pm 1$ is the sign function. The full spectra, to first order in breaking X, are written as

$$e_n \approx e_n^{(0)} + \frac{1}{2} \left(1 - \frac{g^2}{\sqrt{D_n}}\right) d + \frac{\mu + a_n r g}{\sqrt{D_n}}.$$
 (17)

Actually, e-h breaking (d, r), listed in Eq. (9), has a sizable effect and shifts all the spectra, except for ϵ_0 , upwards appreciably [e.g., roughly by 10 % for n = (2, 3)], as seen from Fig. 1, which, for later convenience, is presented in Sec. V. Unlike $e_0 \sim e_1 \sim O(\mu)$, e_n depend on bias u only weakly ~ $O(\mu/g^2)$. The spectra $\epsilon_{n'}$ of the higher branches $n' = \pm 1', \pm 2', \dots$ show similar but partially different dependence on breaking X.

Each $|n| \geq 2$ is associated with a pair of electron and hole modes $\pm n$ (and $\pm n'$). In contrast, the pseudo-zero modes n = 0 and n = 1 stand alone (per spin and valley) and are, in this sense, e-h selfconjugate, with $\pm n \rightarrow n$ in Eqs. (10) and (11). Thus $\epsilon_0 = -\epsilon_0|_{-X} = -\omega_c \mu$ and $\epsilon_1 = -\epsilon_1|_{-X}$; that is, $\epsilon_0 = \epsilon_1 = 0$ for $X \to 0$ and ϵ_1 consists of odd powers of breaking X.

The Landau-level structure is made explicit by passing to the $|n, y_0\rangle$ basis (with $y_0 \equiv \ell^2 p_x$) via the expansion $\Psi^a_{\alpha}(\mathbf{x}) = \sum_{n,y_0} \langle \mathbf{x} | n, y_0 \rangle \, \psi^{n;a}_{\alpha}(y_0),$ where n refers to the Landau level index, $\alpha \in (\uparrow, \downarrow)$ to the spin and $a \in (K, K')$ to the valley. It is tacitly understood that the sum is taken over the higher branches $n' = (\pm 1', \pm 2', \ldots)$ as well. The one-body Hamiltonian is written as

$$H = \int dy_0 \sum_{m,n} \sum_{a,\alpha} \psi_{\alpha}^{m;a\dagger}(y_0) \,\epsilon_n^{a;\alpha} \,\psi_{\alpha}^{n;a}(y_0). \tag{18}$$

The charge density $\rho_{-\mathbf{p}} = \int d^2 \mathbf{x} e^{i\mathbf{p}\cdot\mathbf{x}} \rho$ with $\rho = (\Psi^K)^{\dagger} \Psi^K + (\Psi^{K'})^{\dagger} \Psi^{K'}$ is thereby written as [29]

$$\rho_{-\mathbf{p}} = \gamma_{\mathbf{p}} \sum_{m,n=-\infty}^{\infty} \sum_{a,\alpha} g_{\mathbf{p}}^{mn;a} R_{\alpha\alpha;-\mathbf{p}}^{mn;aa},$$
$$R_{\alpha\beta;-\mathbf{p}}^{mn;ab} \equiv \int dy_0 \,\psi_{\alpha}^{m;a\dagger}(y_0) \, e^{i\mathbf{p}\cdot\mathbf{r}} \,\psi_{\beta}^{n;b}(y_0), \qquad (19)$$

where $\gamma_{\mathbf{p}} = e^{-\ell^2 \mathbf{p}^2/4}$; $\mathbf{r} = (i\ell^2 \partial/\partial y_0, y_0)$ stands for the center coordinate with uncertainty $[r_x, r_y] = i\ell^2$. The charge operators $R_{\alpha\alpha;\mathbf{p}}^{mn;aa}$ obey the W_{∞} algebra [43]. The coefficient matrix $g_{\mathbf{p}}^{mn;a} \equiv g_{\mathbf{p}}^{mn|a}$ in valley $a \in \mathbf{p}^{mn|a}$

(K, K') is constructed from the eigenvectors $\mathbf{b}_n|^a$,

$$g_{\mathbf{p}}^{mn} = c_m c_n f_{\mathbf{p}}^{|m|,|n|} + b'_m b'_n f_{\mathbf{p}}^{|m|-2,|n|-2} + (b_m b_n + c'_m c'_n) f_{\mathbf{p}}^{|m|-1,|n|-1}, \qquad (20)$$

where

$$f_{\mathbf{p}}^{mn} = \sqrt{\frac{n!}{m!}} \left(\frac{-\ell p^{\dagger}}{\sqrt{2}}\right)^{m-n} L_n^{(m-n)} \left(\frac{1}{2}\ell^2 \mathbf{p}^2\right)$$
(21)

for $m \ge n \ge 0$, and $f_{\mathbf{p}}^{nm} = (f_{-\mathbf{p}}^{mn})^{\dagger}$; $f_{\mathbf{p}}^{mn} = 0$ for m < 0or n < 0; $p = p_x + i p_y$. In view of Eqs. (10) and (11), $g_{\mathbf{p}}^{mn}$ have the following property under *e*-*h* conjugation,

$$g_{\mathbf{p}}^{-m,-n;a} = g_{\mathbf{p}}^{m,n;a}|_{-\mu,-d,-r},$$

$$g_{\mathbf{p}}^{mn}|_{K'}^{K'} = g_{\mathbf{p}}^{m,n}|_{-\mu}^{K} = g_{\mathbf{p}}^{-m,-n}|_{-d,-r}^{K}.$$
(22)

For $n, m \in (0, 1)$, $g_{\mathbf{p}}^{m,n;a} = g_{\mathbf{p}}^{m,n;a}|_{-X}$ are even functions of breaking X. They actually take simple form

$$g_{\mathbf{p}}^{00} = 1, \quad g_{\mathbf{p}}^{11} = 1 - c_1^2 \, \frac{1}{2} \ell^2 \mathbf{p}^2, g_{\mathbf{p}}^{01} = c_1 \ell \, p / \sqrt{2}, \quad g_{\mathbf{p}}^{10} = -c_1 \ell \, p^\dagger / \sqrt{2},$$
(23)

in each valley, with $c_1|^{K'} = c_1|_{-\mu}^K$.

The Coulomb interaction $V = \frac{1}{2} \sum_{\mathbf{p}} v_{\mathbf{p}} : \rho_{-\mathbf{p}} \rho_{\mathbf{p}}$: is written as

$$V = \frac{1}{2} \sum_{\mathbf{p}} v_{\mathbf{p}} \gamma_{\mathbf{p}}^2 g_{\mathbf{p}}^{jk;a} g_{-\mathbf{p}}^{mn;b} : R_{\alpha\alpha;-\mathbf{p}}^{jk;aa} R_{\beta\beta;\mathbf{p}}^{mn;bb} :, \qquad (24)$$

with the potential $v_{\mathbf{p}} = 2\pi\alpha_e/(\epsilon_b|\mathbf{p}|)$, $\alpha_e \equiv e^2/(4\pi\epsilon_0)$ and the substrate dielectric constant ϵ_b ; $\sum_{\mathbf{p}} \equiv \int d^2 \mathbf{p}/(2\pi)^2$; : : denotes normal ordering. For simplicity, we ignore a small effect of interlayer separation. Here and from now on, we suppress summations over levels n, valleys a and spins α , with the convention that the sum is taken over repeated indices. The one-body Hamiltonian H is thereby written as

$$H = \epsilon_n^{a;\alpha} R_{\alpha\alpha;\mathbf{p}=\mathbf{0}}^{nn;aa} - \mu_Z (T_3)_{\alpha\beta} R_{\alpha\beta;\mathbf{p}=\mathbf{0}}^{nn;aa}.$$
 (25)

Here the Zeeman term $\mu_{\rm Z} \equiv g^* \mu_{\rm B} B$ is introduced via the spin matrix $T_3 = \sigma_3/2$.

III. COULOMBIC CORRECTIONS

In this section we study Coulombic contributions to the Landau-level and associated CR spectra. In graphene, unlike conventional quantum Hall systems, the electrons and holes are always subject to quantum fluctuations of the infinitely-deep filled valence band (or the Dirac sea), which, being strong, lead to ultraviolet divergences. One first has to handle them properly.

The Coulomb direct interaction leads to a divergent self-energy $\propto v_{\mathbf{p}\to\mathbf{0}}$, which, as usual, is removed when a neutralizing background is taken into account. The exchange interaction, on the other hand, gives rise to corrections to level spectra $\epsilon_n^{a;\alpha}$ of the form

$$\Delta \epsilon_n^{a;\alpha} = -\sum_{\mathbf{p}} v_{\mathbf{p}} \gamma_{\mathbf{p}}^2 \sum_m \nu_m^{a;\alpha} |g_{\mathbf{p}}^{nm;a}|^2.$$
(26)

Here $0 \leq \nu_n^{a;\alpha} \leq 1$ stands for the filling fraction of the (n, a, α) level. The exchange interaction preserves the spin and valley (α, a) . Accordingly, from now on, we suppress them and mainly refer to valley K.

The self-energies $\Delta \epsilon_n$ involve a sum over infinitely many filled levels m in the valence band. Their structure is clarified if one notes the completeness relation

$$\sum_{k=-\infty}^{\infty} |g_{\mathbf{p}}^{nk}|^2 = 1/\gamma_{\mathbf{p}}^2 = e^{\frac{1}{2}\ell^2 \mathbf{p}^2}.$$
 (27)

Actually, this follows from the fact [44] that $G_{\mathbf{p}}^{nk} \equiv \gamma_{\mathbf{p}} g_{\mathbf{p}}^{nk}$ are (W_{∞}) unitary matrices that obey the composition law $G_{\mathbf{p}} G_{\mathbf{q}} = e^{i\frac{1}{2}\ell^{2}\mathbf{p}\times\mathbf{q}} G_{\mathbf{p}+\mathbf{q}}$ with $\mathbf{p} \times \mathbf{q} = p_{x}q_{y} - p_{y}q_{x}$. The half-infinite sum in $\Delta\epsilon_{n}$ is then cast in the form

$$\gamma_{\mathbf{p}}^{2} \sum_{k \leq -2} |g_{\mathbf{p}}^{nk}|^{2} = \frac{1}{2} - \frac{1}{2} F_{n}(z) - \frac{1}{2} \gamma_{\mathbf{p}}^{2} (|g_{\mathbf{p}}^{n0}|^{2} + |g_{\mathbf{p}}^{n1}|^{2}),$$
$$F_{n}(z) \equiv \gamma_{\mathbf{p}}^{2} \sum_{k=2}^{\infty} \{|g_{\mathbf{p}}^{nk}|^{2} - |g_{\mathbf{p}}^{n,-k}|^{2}\},$$
(28)

where $z = \frac{1}{2}\ell^2 \mathbf{p}^2$. Here again it is tacitly understood that the sum is taken over $k' \leq -1$ or $k' \geq 1$ as well.

The self-energies $\Delta \epsilon_n$ are thereby rewritten as

$$\Delta \epsilon_n = \sum_{\mathbf{p}} v_{\mathbf{p}} \left[-\frac{1}{2} + \frac{1}{2} F_n(z) - \sum_k \nu[k] \gamma_{\mathbf{p}}^2 |g_{\mathbf{p}}^{nk}|^2 \right].$$
(29)

Here the last term with the "electron-hole" filling factor,

$$\nu[k] = \nu_k \,\theta_{(k\geq 2)} - (1 - \nu_k)\theta_{(k\leq -2)} + (\nu_1 - \frac{1}{2})\,\delta_{k,1} + (\nu_0 - \frac{1}{2})\,\delta_{k,0}, \qquad (30)$$

where $\theta_{(k\geq 2)} = 1$ for $k \geq 2$ and $\theta_{(k\geq 2)} = 0$ otherwise, etc., refers to a finite number of filled electron or hole levels around the PZM sector $n = \{0, 1\}$.

Now $F_n(z) \equiv F_n(z; g, \mu, d, r)$ involve a sum over infinitely many levels. $F_n(z) \propto 1/\sqrt{z}$ for $z \to \infty$ and yield ultraviolet divergences upon integration over **p** with $v_{\mathbf{p}}$. In view of Eq. (22), $F_{\pm n}(z)$ are related in each valley or between the valleys,

$$F_{-n}(z) = -F_n(z)|_{-\mu,-d,-r},$$

$$F_n(z)|^{K'} = F_n(z)|_{-\mu}^K = -F_{-n}(z)|_{-d,-r}^K.$$
 (31)

For n = (0, 1), $F_n(z) = -F_n(z)|_{-X}$; $F_0(z)$ and $F_1(z)$ are odd in breaking X = (u, d, r). The PZM sector thus has no divergence for X = 0, $(F_0(z), F_1(z))|_{X \to 0} \to 0$.

Let us eliminate from $\Delta \epsilon_n$ a constant, $\sum_{\mathbf{p}} v_{\mathbf{p}} \left[-\frac{1}{2} + \frac{1}{2} F_0(z) \right]_{\mu=0}$ common to all levels, which is safely done by adjusting zero of energy. Via such regularization, self-energies $\Delta \epsilon_n$ are cast in the form

$$\Delta \epsilon_n \stackrel{\text{reg }}{=} \frac{1}{2} \sum_{\mathbf{p}} v_{\mathbf{p}} \mathcal{F}_n(z) - \sum_k \nu[k] \sum_{\mathbf{p}} v_{\mathbf{p}} \gamma_{\mathbf{p}}^2 |g_{\mathbf{p}}^{nk}|^2.$$
(32)

Note that

$$\mathcal{F}_n(z) \equiv F_n(z) - F_0(z)|_{\mu=0}.$$
 (33)

inherit the conjugation property of $F_n(z)$ in Eq. (31).

A key property of the electron-hole filling factor $\nu[k]$ defined in Eq. (30) is that it is odd under *e*-*h* conjugation: $\nu[k]$ changes sign upon interchanging the electron and hole levels $(k \to -k)$ by replacing, in $\nu[-k]$, $\nu_{-k} \to 1-\nu_k$. Noting this feature and rewriting Eq. (32) then allows us to relate, as done earlier [33] for monolayer graphene, $\Delta \epsilon_{\pm n}$ in a valley or between the valleys. In terms of the full spectra to O(V),

$$\hat{\epsilon}_n = \epsilon_n + \Delta \epsilon_n, \tag{34}$$

the result is

$$\hat{\epsilon}_{n}^{K}|_{-\mu,-d,-r}^{N_{\rm f}=m} = -\hat{\epsilon}_{-n}^{K}|_{-\mu,-d,-r}^{N_{\rm f}=2-m} = -\hat{\epsilon}_{-n}^{K'}|_{-d,-r}^{N_{\rm f}=2-m}.$$
 (35)

Here $N_{\rm f}$ specifies filling of the relevant valley; note that $\Delta \epsilon_n$ depend on filling. We assign $N_{\rm f} = 0$ to the empty PZM sector (of a given spin and valley) with levels below it $(n \leq -2)$ all filled, or with the "uppermost filled level" $n_{\rm f} = -2$; accordingly, $N_{\rm f} = (-1, 0; 3, 4)$, e.g., refer to $n_{\rm f} = (-3, -2; 2, 3)$. $N_{\rm f} = 1$ refers to the PZM sector with one filled level and $N_{\rm f} = 2$ to the filled sector. For definiteness, in what follows, we focus on cases of integer filling, in which a distinct band gap is present, and take $N_{\rm f}$ in Eq. (35) to be integers. Let us now imagine, e.g., valley K with $N_{\rm f} = m$. Interchanging electrons and holes (according to $\nu_{-k} \rightarrow 1 - \nu_k$) yields a configuration with

 $N_{\rm f} = 2 - m$, and Eq. (35) implies that the spectra of such *e*-*h* conjugate configurations are intimately related. A typical *e*-*h* conjugate pair are the empty PZM sector $(N_{\rm f} = 0)$ and the filled one $(N_{\rm f} = 2)$.

Some care is needed in handling the $N_{\rm f} = 1$ configuration, which is not uniquely fixed, e.g., $N_{\rm f} = 1$ with $n_{\rm f} = 0$ or $n_{\rm f} = 1$ or with any linear combination of $\{0, 1\}$. Note also that *e*-*h* conjugation reverses the level layout of the PZM sector, e.g., $(0, 1) \rightarrow (1, 0)$. As a result, if, e.g., $\hat{\epsilon}_0 < \hat{\epsilon}_1$ in a valley, Eq. (35) reads

$$(\hat{\epsilon}_0, \hat{\epsilon}_1)|_{-X}^{N_{\rm f}=1, n_{\rm f}=0} = (-\hat{\epsilon}_0, -\hat{\epsilon}_1)|_{-X}^{N_{\rm f}=1, n_{\rm f}=1},$$
 (36)

which means that the filled n = 0 level turns into the filled n = 1 level in the conjugate configuration. In Sec. V, we study the PZM sector over a continuous range $0 \le N_{\rm f} \le 2$ and encounter an interesting case of mixed $\{0, 1\}$ levels at $N_{\rm f} = 1$.

Let us next study CR, namely, optical interlevel transitions at zero momentum transfer, with the selection rule [21] $\Delta |n| = \pm 1$ for graphene, i.e., (i) intraband channels $\{n \leftarrow n-1, -(n-1) \leftarrow -n\}$ and (ii) interband channels $T_n \equiv \{n \leftarrow -(n-1), n-1 \leftarrow -n\}$ for $n = 1, 2, \dots; T_1 = \{1 \leftrightarrow 0\}, T_2 = \{2 \leftarrow 1, 1 \leftarrow -2\}, T_3 = \{3 \leftarrow -2, 2 \leftarrow -3\}$, etc. Interband CR is specific to Dirac electrons. Consider now CR from level *j* to level *n* for each (valley, spin)= (a, α) channel and denote the associated excitation energy as $\epsilon_{\text{exc}}^{n \leftarrow j} = \epsilon_n - \epsilon_j + \Delta \epsilon^{n,j}$; CR preserves the valley and spin so that (a, α) will be suppressed from now on. In the mean-field treatment [29, 45, 46], the corrections

$$\Delta \epsilon^{n,j} = \Delta \epsilon_n - \Delta \epsilon_j - (\nu_j - \nu_n) \mathcal{A}_{n,j},$$
$$\mathcal{A}_{n,j} = \sum_{\mathbf{p}} v_{\mathbf{p}} \gamma_{\mathbf{p}}^2 g_{-\mathbf{p}}^{nn} g_{\mathbf{p}}^{jj}, \qquad (37)$$

consist of the self-energy difference and the Coulombic attraction $\mathcal{A}_{n,j}$ between the excited electron and created hole. The full CR spectra thus differ from the dressed level gaps by attraction energies $\mathcal{A}_{n,j}$,

$$\epsilon_{\text{exc}}^{n \leftarrow j} = \hat{\epsilon}_n - \hat{\epsilon}_j - (\nu_j - \nu_n) \mathcal{A}_{n,j}.$$
 (38)

It will be clear now that, via *e*-*h* conjugation, $\epsilon_{\text{exc}}^{n \leftarrow -j}$ turns into $\epsilon_{\text{exc}}^{j \leftarrow -n}$. In particular, the interband CR channels $T_n \equiv \{n \leftarrow -(n-1), n-1 \leftarrow -n\}$ are intimately related,

$$\epsilon_{\text{exc}}^{n \leftarrow -(n-1)} |_{K;N_{\text{f}}=m}^{K;N_{\text{f}}=m} = \epsilon_{\text{exc}}^{n-1 \leftarrow -n} |_{-\mu,-d,-r}^{K;N_{\text{f}}=2-m},$$
$$= \epsilon_{\text{exc}}^{n-1 \leftarrow -n} |_{-d,-r}^{K';N_{\text{f}}=2-m}; \quad (39)$$

we suppose $N_f \neq 1$ here. Such an "*e-h* conjugate" character of T_n was noticed earlier [33] for monolayer graphene, for which *e-h* conjugation is an exact symmetry. Here for bilayer graphene *e-h* conjugation, though not a symmetry, is an operation that tells us how the CR spectra deviate from the symmetric ones by breaking (μ, d, r) . Experimentally the conjugate channels of a given set T_n are observable as competing signals over a finite range of filling factor ν and are indistinguishable unless polarized light is used.

IV. RENORMALIZATION

The self-energies $\Delta \epsilon_n$ are afflicted with ultraviolet divergences. In this section we consider how to extract physically observable information out of them. To this end, one first defines renormalized parameters by setting $v = Z_v v^{\text{ren}} = v^{\text{ren}} + \delta v$, $\gamma_1 = \gamma_1^{\text{ren}} + \delta \gamma_1$, $\Delta = \Delta^{\text{ren}} + \delta \Delta$, etc., with counterterms $\delta v = (Z_v - 1) v^{\text{ren}} \sim O(\alpha_e)$, $\delta \gamma_1$, etc. The one-body Hamiltonian $H = H^{\text{ren}} + \delta_{\text{ct}}H$ is then divided into the portion H^{ren} involving only the renormalized quantities and the counterterms $\delta_{\text{ct}}H$. One starts with H^{ren} , calculates the Coulombic corrections and encounters divergences. If one could remove them by adjusting $\delta_{\text{ct}}H$, renormalization is done properly.

Fortunately, the renormalization procedure to $O(V) \sim O(\alpha_e)$ for bilayer graphene in a magnetic field *B* has been formulated earlier [31]. The key point is that, since *B* simply acts as a long-wavelength cutoff $\sim \ell$, the short-distance structure of the present theory is known from its free-space (*B* = 0) version: (i) The divergence associated with velocity *v* is the same as that for monolayer graphene,

$$\delta v = -(\alpha_e/8\epsilon_b)\log(\ell\Lambda)^2,\tag{40}$$

with a momentum cutoff Λ . (ii) v_4 and u remain finite,

$$\delta v_4 = \delta u = 0. \tag{41}$$

We thus take $r = v_4/v^{\text{ren}}$ and $\mu = (u/2)/\omega_c^{\text{ren}}$ finite; $\omega_c^{\text{ren}} \equiv \sqrt{2}v^{\text{ren}}/\ell$. (iii) γ_1 and Δ , though mixed under renormalization, are also governed by δv ,

$$\delta\gamma_1 = (\gamma_1^{\text{ren}} + r\,\Delta^{\text{ren}})\,h(r)\,\delta v/v^{\text{ren}},\\\delta\Delta = 2\,(\Delta^{\text{ren}} + r\,\gamma_1^{\text{ren}})\,h(r)\,\delta v/v^{\text{ren}},\tag{42}$$

where $h(r) = 1/(1 - r^2)$.

Let us now rewrite the bare level spectra $\epsilon_n = \omega_c e_n(g; \mu, d, r)$ as $\epsilon_n = \epsilon_n^{\text{ren}} + \delta \epsilon_n$. The renormalized spectra ϵ_n^{ren} are the portion consisting of ω_c^{ren} , $g^{\text{ren}} \equiv \gamma_1^{\text{ren}}/\omega_c^{\text{ren}}$, $d^{\text{ren}} \equiv \Delta^{\text{ren}}/\omega_c^{\text{ren}}$, etc. The associated counterterms $\delta \epsilon_n$, to be written as $\delta \epsilon_n \equiv \lambda_n \, \delta v / v^{\text{ren}}$ with finite coefficients λ_n , are expressed in terms of $(\delta v, \delta \gamma_1, \delta \Delta)$ and are uniquely fixed once one specifies v^{ren} (or, the divergence δv) by referring to a specific observable quantity; see Appendix A for details. The dressed level spectra, rewritten as

$$\hat{\epsilon}_n = \epsilon_n + \Delta \epsilon_n = \epsilon_n^{\text{ren}} + (\Delta \epsilon_n)^{\text{ren}}, \qquad (43)$$

thereby reveal observable self-energies $(\Delta \epsilon_n)^{\text{ren}} \equiv \Delta \epsilon_n + \delta \epsilon_n$, with the divergences in $\Delta \epsilon_n$ removed by $\delta \epsilon_n$. Also the full CR energies $\epsilon_{\text{exc}}^{n \leftarrow j}$ in Eq. (38) take a renormalized form,

$$\epsilon_{\rm exc}^{n \leftarrow j} = \epsilon_n^{\rm ren} - \epsilon_j^{\rm ren} + (\Delta \epsilon^{n,j})^{\rm ren}, \qquad (44)$$

with corrections $(\Delta \epsilon^{n,j})^{\text{ren}}$ free from divergences.

Let us here define v^{ren} by referring to CR in the $-2 \leftarrow -3$ channel, as chosen experimentally [25]. We fix v^{ren} so

TABLE I. Many-body corrections Ω_n in valley K at B = 20T. Setting $\mu \to -\mu$ yields Ω_n in valley K'.

$\Omega_4 \approx \tilde{V}_c \left(0.4758 + 0.0635\mu - 0.0299\mu^2 \right)$
$\Omega_3 \approx \tilde{V}_c \left(0.4363 + 0.0884\mu + 0.157\mu^2 \right)$
$\Omega_2 \approx \tilde{V}_c \left(0.3539 + 0.146\mu + 0.663\mu^2 \right)$
$\Omega_0 \approx \tilde{V}_c \left(\begin{array}{c} 0 & -0.6446\mu - 0.0170\mu^2 \right)$
$\Omega_1 \approx \tilde{V}_c \left(-0.00339 - 0.6109\mu - 0.0317\mu^2 \right)$
$\Omega_{-2} \approx \tilde{V}_c \left(-0.4136 + 0.222\mu - 0.641\mu^2 \right)$
$\Omega_{-3} \approx \tilde{V}_c \left(-0.4995 + 0.114\mu - 0.166\mu^2 \right)$
$\Omega_{-4} \approx \tilde{V}_c \left(-0.5441 + 0.0719\mu + 0.00489\mu^2 \right)$

that $\epsilon_{\text{exc}}^{-2 \leftarrow -3} |_{(\mu,d,r) \to 0}^{n_{\text{f}}=-3}$ takes a naive form $(\epsilon_{-2}^{\text{ren}} - \epsilon_{-3}^{\text{ren}})|_{X=0}$; i.e., $(\Delta \epsilon^{-2,-3})^{\text{ren}}|_{X=0} = 0$. A neat way to handle this prescription is to replace $\mathcal{F}_n(z)$ in $\Delta \epsilon_n$ [of Eq. (32)] by

$$\mathcal{F}_n^{\text{ren}}(z) = \mathcal{F}_n(z) - 2\lambda_n \left[\Gamma^{-2 \leftarrow -3}(z)\right]_{X=0}, \qquad (45)$$

and cast $(\Delta \epsilon_n)^{\text{ren}}$ in the form

$$(\Delta \epsilon_n)^{\rm ren} = \Omega_n - \sum_k \nu[k] \sum_{\mathbf{p}} v_{\mathbf{p}} \gamma_{\mathbf{p}}^2 |g_{\mathbf{p}}^{nk}|^2, \qquad (46)$$

$$\Omega_n = \frac{1}{2} \sum_{\mathbf{p}} v_{\mathbf{p}} \mathcal{F}_n^{\text{ren}}(z).$$
(47)

Here $\Gamma^{-2 \leftarrow -3}(z) = \gamma_p^2 I_z / (\lambda_{-2} - \lambda_{-3})$, with

$$I_{z} = -\sum_{k \leq -3} (|g_{-\mathbf{p}}^{-2,k}|^{2} - |g_{\mathbf{p}}^{-3,k}|^{2}) - g_{\mathbf{p}}^{-2,-2} g_{-\mathbf{p}}^{-3,-3}, \quad (48)$$

is a kernel associated with $\Delta \epsilon^{-2,-3}$. In this renormalized form, $\mathcal{F}_n^{\text{ren}}(z)$ are sizable only for $\ell |\mathbf{p}| \sim O(1)$ and vanish rapidly as $z = \frac{1}{2}\ell^2\mathbf{p}^2 \to \infty$; one can thus calculate many-body corrections Ω_n numerically without handling divergences. Note that we have carried out renormalization in such a way that $\mathcal{F}_n^{\text{ren}}(z)$ and hence Ω_n also share the same conjugation properties as $F_n(z)$ in Eq. (31), i.e.,

$$\Omega_{-n} = -\Omega_n|_{-X}, \quad \Omega_n^{K'} = \Omega_n^K|_{-\mu} = -\Omega_{-n}^K|_{-d,-r}.$$
(49)

Once the eigenmodes \mathbf{b}_n are fixed numerically for a given set of parameters $(v, \gamma_1, u, \Delta, r)$, one can now construct $g_{\mathbf{p}}^{mn}$, (ϵ_n, λ_n) , and $\mathcal{F}_n^{\text{ren}}(z)$ and calculate the spectra $\hat{\epsilon}_n$ and $\epsilon_{\text{exc}}^{n \leftarrow j}$. Table I shows a list of Ω_n of our interest, in units of

$$\tilde{V}_c = \sum_{\mathbf{p}} v_{\mathbf{p}} \gamma_{\mathbf{p}}^2 = \frac{\alpha}{\epsilon_b \ell} \sqrt{\frac{\pi}{2}} \approx \frac{70.3}{\epsilon_b} \sqrt{B[\mathrm{T}]} \,\mathrm{meV}.$$
(50)

For the PZM levels, Ω_0 and Ω_1 are practically linear in μ and are barely modified by e-h breaking (d, r); indeed, $(\Omega_0, \Omega_1)|_{d=r=0} \approx (-0.6457, -0.6120) \mu \tilde{V}_c$. For other levels e-h breaking is evident, $\Omega_n = -\Omega_{-n}|_{-X} \neq -\Omega_{-n}$.

V. ORBITAL MIXING AND CYCLOTRON RESONANCE WITHIN THE PZM SECTOR

In bilayer graphene the LLL consists of $2_{\text{spin}} \times 2_{\text{valley}} = 4$ sets of nearly degenerate $n = \{0, 1\}$ levels. For the empty PZM sector [of a given (spin, valley)] at $N_{\text{f}} = 0$ one can explicitly write down the renormalized spectra by substituting $\nu[k] = -\frac{1}{2}(\delta_{k,0} + \delta_{k,1})$ into Eq. (46),

$$\hat{\epsilon}_{0}^{N_{f}=0} = -\omega_{c}\mu + \Omega_{0} + \frac{1}{2}(1 + \frac{1}{2}c_{1}^{2})\tilde{V}_{c},$$
$$\hat{\epsilon}_{1}^{N_{f}=0} - \omega_{c}(\mu - \kappa) + \Omega_{1} + \frac{1}{2}(1 + \frac{1}{2}c_{1}^{2} - \frac{1}{4}C)\tilde{V}_{c}, \quad (51)$$

with $C = (4 - 3c_1^2) c_1^2$. Here and from now on all quantities refer to renormalized ones. In this section we use $\hat{\epsilon}_n$ to denote the $N_{\rm f} = 0$ spectra, $\hat{\epsilon}_n = \hat{\epsilon}_n |_{N_{\rm f}}^{N_{\rm f}}=0$.

In Eq. (51), the first terms $\ni (\mu, \kappa, \Omega_0, \Omega_1)$ are odd in breaking $X = (\mu, d, r)$ while the last terms $\propto \tilde{V}_c$ are even in X. For X = 0, only the latter remain. The orbital degeneracy is therefore lifted by quantum corrections even for zero breaking X = 0, giving rise to the orbital Lamb shift [12], with $\hat{\epsilon}_1$ lower than $\hat{\epsilon}_0$ by

$$\epsilon_{\rm Ls} \equiv \frac{1}{8} C \,\tilde{V}_c. \tag{52}$$

Numerically, at B = 20 T, $C \approx 1.21 + 0.016\mu + 0.04\mu^2$, $(\hat{\epsilon}_0, \hat{\epsilon}_1)|_{X=0} \approx (0.72, 0.57)\tilde{V}_c$ and $\epsilon_{\text{Ls}} \approx 0.15V_c$, or $\epsilon_{\text{Ls}} \approx 8.3 \text{ meV}$ for a choice of $\tilde{V}_c/\omega_c = 0.4$ or $\epsilon_b \approx 5.7$. The dressed spectra $\hat{\epsilon}_n$ considerably deviate from the one-body spectra ϵ_n , as shown in Fig. 1 for $\tilde{V}_c/\omega_c = 0.4$ and B = 20 T at bias u = 10 meV.

Let us write, for $X \neq 0$, the full (0, 1) shift as

$$\hat{\epsilon}_0 - \hat{\epsilon}_1 = \epsilon_{\rm Ls} + \Omega_0 - \Omega_1 - \omega_c \kappa \equiv (1 - \xi) \,\epsilon_{\rm Ls}. \tag{53}$$

Numerically, at B = 20T,

$$\xi \approx -0.023 + 0.22\mu + (0.325 + 1.7\mu) / (\tilde{V}_c/\omega_c).$$
 (54)

Obviously, $\xi > 0$ for $\mu \ge 0$. The O(X) term in $\hat{\epsilon}_1$, $\kappa \approx 2\mu/(g^2+1)+O(d,r)$, thus tends to reduce the orbital Lamb shift, e.g., $(1-\xi) \epsilon_{\rm Ls} \approx (0.53, 0.21, -0.11) \epsilon_{\rm Ls}$ for u = (-20, 0, 20) meV at B = 20T. At the same time, κ makes $\hat{\epsilon}_1$ slightly less dependent on μ than $\hat{\epsilon}_0$. As a result, the nearly degenerate PZM levels $(\hat{\epsilon}_0, \hat{\epsilon}_1)$, being quasi linear in μ , necessarily have a crossing or level inversion in either valley (per spin) as bias u is varied.

These features are indeed seen from Fig. 2(a), which shows how such $N_{\rm f} = 0$ level spectra (per spin) change with bias u for $\tilde{V}_c/\omega_c = 0.4$; solid curves refer to valley K and long-dashed curves to K'; $\hat{\epsilon}_n|^{K'} = \hat{\epsilon}_n|^{K}_{-\mu}$. Level inversion takes place across $\xi = 1$, or numerically, across $\mu^{\rm cr} \approx 0.0475$ or $u^{\rm cr} \approx 13$ meV. Such a critical bias $u^{\rm cr}$ gets smaller as \tilde{V}_c is made weaker and for higher B, as seen from Figs. 2(b) and 2(c); $u^{\rm cr} > 0$ lies in valley Kwhile $u^{\rm cr} < 0$ lies in valley K'. Level inversion is also present for d = r = 0, with $u^{\rm cr} \approx 62$ meV at B = 20T.

When the PZM sector is gradually filled with electrons, those level spectra come down (via exchange interaction)

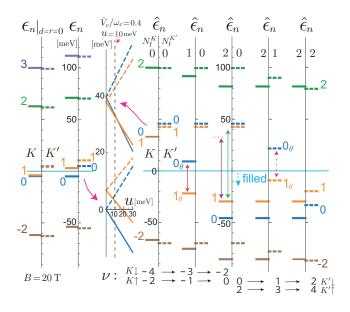


FIG. 1. Landau-level spectra in valleys (K, K') at bias u = 10 meV and B = 20 T; spin splitting is suppressed. (left) One-body spectra $\epsilon_n|_{d=r=0}$ and ϵ_n . *e-h* breaking (d, r) shifts the *e-h* symmetric spectra $\epsilon_n|_{d=r=0}$ upwards appreciably, except for ϵ_0 . (right) Coulomb-corrected spectra $\hat{\epsilon}_n$ for $\tilde{V}_c/\omega_c = 0.4$. Level spectra evolve with filling $(N_{\rm f}^K, N_{\rm f}^{K'})$ of each valley and spin. When bias u dominates over spin splitting μ_Z , filling of the LLL will start with valley K with spin \downarrow at $\nu = -4$, as illustrated in the figure. Green arrows denote possible $\nu = 0$ gaps, purple arrows $\nu = \pm 2$ gaps and red arrows orbital gaps at odd-integer filling.

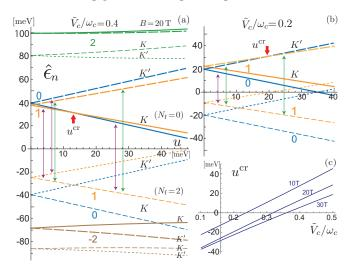


FIG. 2. Level spectra at B = 20 T for (a) $\tilde{V}_c/\omega_c = 0.4$ and (b) $\tilde{V}_c/\omega_c = 0.2$. Bold (solid/long-dashed) curves refer to the spectra (in valley K/K') at $N_{\rm f} = 0$ [with empty n = (0, 1)levels], and thin (dashed/dotted) curves to those at $N_{\rm f} = 2$ [with filled (0, 1) levels]. Level inversion takes place at $N_{\rm f} = 0$ across $u = u^{\rm cr}$; $u^{\rm cr} \approx 13$ meV in (a) and $u^{\rm cr} \approx -19$ meV in (b). The $\nu = 0$ band gaps (green arrows) increase with bias u while possible $\nu = \mp 2$ gaps (purple arrows) barely change. (c) $u^{\rm cr}$ as a function of \tilde{V}_c/ω_c at B = (10,20,30) T.

and, when the sector is filled up, they turn into the ones, depicted with thin dashed and dotted curves in Fig. 2. These $N_{\rm f} = 2$ spectra are *e*-*h* conjugate to the $N_{\rm f} = 0$ spectra,

$$(\hat{\epsilon}_0, \hat{\epsilon}_1)|_{-X}^{N_{\rm f}=2} = (-\hat{\epsilon}_0, -\hat{\epsilon}_1)|_{-X}^{N_{\rm f}=0},$$
 (55)

and are given by

$$\hat{\epsilon}_{0}|^{N_{\rm f}=2} = -\omega_{c}\mu + \Omega_{0} - \frac{1}{2}(1 + \frac{1}{2}c_{1}^{2})\tilde{V}_{c},$$

$$\hat{\epsilon}_{1}|^{N_{\rm f}=2} = -\omega_{c}(\mu - \kappa) + \Omega_{1} - \frac{1}{2}(1 + \frac{1}{2}c_{1}^{2} - \frac{1}{4}C)\tilde{V}_{c}.$$
 (56)

At $N_{\rm f} = 2$, orbital shift $(\hat{\epsilon}_0 - \hat{\epsilon}_1)|^{N_{\rm f}=2} = -(1+\xi) \epsilon_{\rm Ls} < 0$ is reversed in the (0, 1) layout and is considerably enhanced by ξ , as is clear from Fig. 2. Incidentally, for (d, r) = 0, these conjugate $N_{\rm f} = (0, 2)$ spectra look symmetric about the u axis. In this sense, e-h breaking (d, r) is seen as an apparent asymmetry in Fig. 2. [Actually, asymmetry is particularly sizable for the n = 1 level; with $R_n \equiv$ $\hat{\epsilon}_n/(\hat{\epsilon}_n|_{d=r=0})$, one finds $R_1 \approx 1.2$, $R_0 \approx 1$ and $R_n \approx 1.07$ $(n = \pm 2 \sim \pm 6)$ for $\tilde{V}_c/\omega_c = 0.4$ and $u \sim 0$.]

Let us now consider what will happen when we pass from $N_{\rm f} = 0$ to $N_{\rm f} = 2$ in valley K with bias u kept fixed in the range $0 < u < u^{\rm cr}$. It is the n = 1 level that starts to be filled, getting lower in energy. The n = 0 level also follows but, when $N_{\rm f} = 2$ is reached, it gets even lower than the n = 1 level. This signals a level crossing or instability with filling, which actually is avoided via mixing of $n = \{0, 1\}$ levels [12]. For $u > u^{\rm cr}$ no such mixing takes place. Orbital mixing is therefore triggered by level inversion in the PZM spectra. (i) When $u^{\rm cr} \ge 0$, orbital mixing arises in both valleys for $0 \le u < u^{\rm cr}$ and in one valley (K') for $u > u^{\rm cr}$. (ii) When $u^{\rm cr} < 0$, mixing takes place only in one valley (K') for $u > |u^{\rm cr}|$, as seen from Fig. 2(b). (Here we suppose no level inversion in the $N_{\rm f} = 2$ spectra and take, e.g., $u \lesssim 50$ meV.)

To see how level mixing proceeds let us rotate $\hat{\psi} = (\psi^0, \psi^1)^{\text{t}}$ to $\hat{\Phi} = (\Phi^0, \Phi^1)^{\text{t}} = U\hat{\psi}$ in the orbital space,

$$\hat{\psi} = U\hat{\Phi} = \begin{pmatrix} c_{\theta} & -s_{\theta} \\ s_{\theta} & c_{\theta} \end{pmatrix} \begin{pmatrix} \Phi^0 \\ \Phi^1 \end{pmatrix}, \quad (57)$$

where $c_{\theta} \equiv \cos(\theta/2)$ and $s_{\theta} \equiv \sin(\theta/2)$; we refer to the levels associated with Φ^n as $n = (0_{\theta}, 1_{\theta})$. We also define the rotated charges $S_{\mathbf{p}}^{mn}$ by $g_{-\mathbf{p}}^{mn} R_{\mathbf{p}}^{mn} = G_{-\mathbf{p}}^{mn} S_{\mathbf{p}}^{mn}$, where $G_{-\mathbf{p}}^{mn} = (U^{\dagger}g_{-\mathbf{p}}U)^{mn}$ for $n, m \in (0, 1)$, $G_{-\mathbf{p}}^{mn} = (U^{\dagger}g_{-\mathbf{p}})^{mn}$ for $m \in (0, 1)$ and $n \notin (0, 1)$, etc.; $S_{-\mathbf{p}}^{mn}$ are written with (Φ^0, Φ^1) and ψ^j with $j \notin (0, 1)$.

The PZM sector for $0 \leq N_{\rm f} \leq 2$ is now governed by the one-body Hamiltonian [with the $N_{\rm f} = 0$ spectra $(\hat{\epsilon}_0, \hat{\epsilon}_1)$ for (ψ^0, ψ^1)] plus Coulomb interaction $V^{\rm pzm}$ [with $g_{\rm p}R_{-\rm p} \rightarrow G_{\rm p}S_{-\rm p}$ in Eq. (24)] acting within this sector. One can readily diagonalize it using the Hartree-Fock approximation: The rotated levels $(0_{\theta}, 1_{\theta})$ have the spectra [12],

$$\hat{\epsilon}_{0\theta} = \hat{\epsilon}_{+} + \hat{\epsilon}_{-} \cos\theta + N_0 E^{00}(\theta) + N_1 E^{01}(\theta),
\hat{\epsilon}_{1\theta} = \hat{\epsilon}_{+} - \hat{\epsilon}_{-} \cos\theta + N_1 E^{11}(\theta) + N_0 E^{01}(\theta),$$
(58)

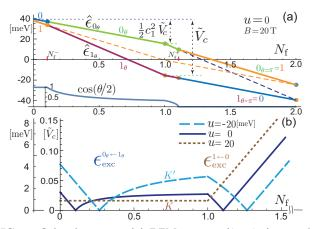


FIG. 3. Orbital mixing. (a) PZM spectra $(\hat{e}_{0_{\theta}}, \hat{e}_{1_{\theta}})$ over the range $0 \leq N_{\rm f} \leq 2$ for $\tilde{V}_c/\omega_c = 0.4$ at u = 0 and B = 20 T. Dashed lines refer to the level spectra with no rotation $\theta = 0$. (b) Cyclotron resonance within the PZM sector at bias $u = (0, \pm 20)$ meV.

where
$$\hat{\epsilon}_{+} = \frac{1}{2} (\hat{\epsilon}_{0} + \hat{\epsilon}_{1}), \, \hat{\epsilon}_{-} = \frac{1}{2} (1 - \xi) \, \epsilon_{\text{Ls}}$$
 and
 $E^{00}(\theta) = -\tilde{V}_{c} \left[1 - \frac{1}{16} C \left(1 - \cos \theta \right)^{2} \right],$
 $E^{11}(\theta) = -\tilde{V}_{c} \left[1 - \frac{1}{16} C \left(1 + \cos \theta \right)^{2} \right],$
 $E^{01}(\theta) = -\tilde{V}_{c} \left[\frac{1}{2} c_{1}^{2} - \frac{1}{16} C \{ 1 - (\cos \theta)^{2} \} \right];$ (59)

 (N_0, N_1) denote the filling fractions of the $(0_{\theta}, 1_{\theta})$ levels, with $0 \leq N_0 \leq 1$, etc. Note that $(\hat{\epsilon}_{0_{\theta}}, \hat{\epsilon}_{1_{\theta}})$ enjoy the reciprocal relation

$$\hat{\epsilon}_{1\theta} = \hat{\epsilon}_{0\theta} |_{N_0 \leftrightarrow N_1, \theta \to \pi - \theta}.$$
(60)

Diagonalization of the PZM spectra is achieved for θ that obeys the relation

$$\partial_{\theta} \left[\epsilon_0(\theta) + \frac{1}{2} \left\{ N_0 E^{00}(\theta) - N_1 E^{11}(\theta) \right\} \right] \\ \propto \sin \theta \left[N_0 + N_1 - (1 - \xi) + (N_1 - N_0) \cos \theta \right] = 0, \ (61)$$

i.e., $\sin \theta = 0$ or $\cos \theta = (1 - \xi + N_0 - N_1)/(N_1 - N_0)$, where $\epsilon_0(\theta) = c_{\theta}^2 \hat{\epsilon}_0 + s_{\theta}^2 \hat{\epsilon}_1 = \hat{\epsilon}_+ + \hat{\epsilon}_- \cos \theta$. Figure 3(a) depicts how the $(\hat{\epsilon}_{0_{\theta}}, \hat{\epsilon}_{1_{\theta}})$ spectra change

Figure 3(a) depicts how the $(\hat{e}_{0_{\theta}}, \hat{e}_{1_{\theta}})$ spectra change with filling factor $N_{\rm f} = N_1 + N_0$ for $u = 0 < u^{\rm cr}$ and $B = 20 \,\mathrm{T}$. For $u < u^{\rm cr}$ critical changes arise at three points $(N_{\rm f}^-, 1, N_{\rm f}^+ = 1 + N_{\rm f}^-)$ with $N_{\rm f}^- = \frac{1}{2}(1-\xi) < 0.5$, and orbital mixing takes place in the range $(N_{\rm f}^-, N_{\rm f}^+)$: (i) The 1_{θ} level first gets filled. θ deviates from zero at $N_{\rm f}(=N_1) = N_{\rm f}^-$, and changes as

$$\cos\theta = (1 - \xi)/N_{\rm f} - 1,$$
 (62)

until $\cos \theta = -\xi < 0$ is reached at $N_{\rm f} = 1$. (ii) Filling of the 0_{θ} level then starts, and θ changes according to

$$\cos\theta = (1 - \xi - N_{\rm f})/(2 - N_{\rm f}).$$
 (63)

 $\cos\theta$ attains -1 or $\theta = \pi$ at $N_{\rm f} = N_{\rm f}^+$ and ceases to change. Via mixing the $\{0, 1\}$ levels are interchanged,

$$(\psi^0, \psi^1))|_{\theta=0} \to (\Phi^0, \Phi^1)|_{\theta=\pi} = (\psi^1, -\psi^0).$$
 (64)

Actually, noting Eq. (61), one can simplify the level spectra when θ is moving, i.e., for $N_{\rm f}^- \leq N_{\rm f} \leq N_{\rm f}^+$,

$$\hat{\epsilon}_{0_{\theta}} = \hat{\epsilon}_{0} - \tilde{V}_{c} \left(N_{0} + \frac{1}{2} c_{1}^{2} N_{1} \right), \\ \hat{\epsilon}_{1_{\theta}} = \hat{\epsilon}_{0} - \tilde{V}_{c} \left(N_{1} + \frac{1}{2} c_{1}^{2} N_{0} \right).$$
(65)

The $N_{\rm f} = 1$ spectra $(\hat{\epsilon}_{0_{\theta}}, \hat{\epsilon}_{1_{\theta}})|^{N_{\rm f}=1} = (\hat{\epsilon}_0 - \frac{1}{2}c_1^2\tilde{V}_c, \hat{\epsilon}_0 - \tilde{V}_c)$ then obey the relation

$$(\hat{\epsilon}_{0_{\theta}}, \hat{\epsilon}_{1_{\theta}})|_{X_{\mathrm{f}}}^{N_{\mathrm{f}}=1} = (-\hat{\epsilon}_{1_{\theta}}, -\hat{\epsilon}_{0_{\theta}})|_{-X}^{N_{\mathrm{f}}=1},$$
 (66)

which implies that, via *e*-*h* conjugation, the filled 1_{θ} level turns into the filled 0_{θ} within a valley. The small gap $\hat{\epsilon}_0 - \hat{\epsilon}_1 = (1 - \xi) \epsilon_{\text{Ls}}$ at $N_{\text{f}} = 0$ develops into a sizable orbital gap $(1 - \frac{1}{2}c_1^2) \tilde{V}_c$ at $N_{\text{f}} = 1$, as seen from Fig. 3(a).

On the other hand, for $u > u^{cr}$, no such mixing arises, but $(\hat{\epsilon}_0, \hat{\epsilon}_1)$ show similar behavior with filling. At $N_{\rm f} = 1$, $(\hat{\epsilon}_0, \hat{\epsilon}_1)|^{N_{\rm f}=1} = (\hat{\epsilon}_0 - \tilde{V}_c, \hat{\epsilon}_1 - \frac{1}{2}c_1^2\tilde{V}_c)$ correctly obey the relation in Eq. (36) and have again a sizable gap.

In bilayer graphene the empty LLL (at $\nu = -4$) consists of four sets of empty PZM sectors. Let us now consider how the LLL is filled over the range $-4 \le \nu \le 4$. As an illustration we focus on some typical cases in which the eightfold degeneracy of the LLL is fully lifted. Suppose first that bias u is chosen so that the valley gap $\sim O(u)$ dominates over the spin gap μ_Z . Filling of the LLL will then starts in valley K with a spin component of the lowest energy, and each {valley, spin} set of PZM sectors will be filled in the following order

$$\stackrel{\nu=-4}{\to} \{K\downarrow\} \stackrel{\nu=-2}{\to} \{K\uparrow\} \stackrel{\nu=0}{\to} \{K'\downarrow\} \stackrel{\nu=2}{\to} \{K'\uparrow\}.$$
(67)

Figure 1 illustrates such a sequence of level spectra $\{\hat{\epsilon}_n\}$ for $u = 10 \text{meV} < u^{\text{cr}}$. There the total filling factor ν increases with each valley-filling factor $\{N_f^{K\downarrow}, N_f^{K\uparrow}, \cdots\}$, and a sizable band gap emerges at each integer filling: (i) The $\nu = \pm 3$ and $\nu = \pm 1$ gaps are orbital gaps (in red) of width $(1 - \frac{1}{2}c_1^2)\tilde{V}_c$ (~ $0.56\tilde{V}_c$). (ii) The $\nu = \mp 2$ gaps are enhanced spin gaps (in purple), $\hat{\epsilon}_1|_{-\mu}^{N_f=0} - \hat{\epsilon}_0|^{N_f=2} \approx$ $(1 + \frac{1}{2}c_1^2 - \frac{1}{4}C)\tilde{V}_c$ (~ $1.13\tilde{V}_c$), associated with full filling of one valley. (iii) Most prominent is the $\nu = 0$ gap, which is a valley (+ orbital) gap (in green), $\hat{\epsilon}_1|_{-\mu}^{K';N_f=0} - \hat{\epsilon}_1|^{K;N_f=2}$ $\sim u + (1 + \frac{1}{2}c_1^2 - \frac{1}{4}C)\tilde{V}_c$. As seen from Figs. 2(a) and 2(b), the $\nu = 0$ gap and $\nu = \pm 2$ gaps are essentially the same at zero bias u = 0, but the former increases rapidly with u while the latter barely change.

On the other hand, when the spin gap dominates over the valley gap in high field B, i.e., $\mu_Z \gg u \sim +0$, filling of the LLL will proceed in the following order

$$\stackrel{\nu = -4}{\to} \{K \downarrow\} \stackrel{\nu = -2}{\to} \{K' \downarrow\} \stackrel{\nu = 0}{\to} \{K \uparrow\} \stackrel{\nu = 2}{\to} \{K' \uparrow\}, \quad (68)$$

and the $\nu = 0$ gap $\propto \mu_Z + (1 + \frac{1}{2}c_1^2 - \frac{1}{4}C) \tilde{V}_c$ will open as an enhanced spin gap. Two such filling sequences (67) and (68) appear consistent with part of the (*u*-dependent) layer-charge pattern observed in a recent capacitance measurement [19].

Let us next consider CR supported by the PZM sector (per spin and valley). Consider a time-dependent uniform electric potential $A(t) = A = A_x(t) + iA_y(t)$, coupled to the PZM sector via the currents R^{01} and $R^{1,\pm 2}$, with the Hamiltonian

$$H_A = ev\,\zeta_1 A_\theta\,S^{01}_{\mathbf{p}=\mathbf{0}} + ev\zeta_n A\,(c_\theta S^{1n}_{\mathbf{0}} + s_\theta S^{0n}_{\mathbf{0}}) + \cdots, \ (69)$$

where $A_{\theta} = c_{\theta}^2 A - s_{\theta}^2 A^{\dagger}$, $\zeta_1 = b_1 - r c_1' \approx -\kappa c_1$ and $\zeta_{\pm 2} \approx b_{\pm 2}' c_1' + b_{\pm 2} c_1$. Accordingly, CR takes place in channels $0_{\theta} \leftarrow 1_{\theta}, 2 \leftarrow (1_{\theta}, 0_{\theta}), (1_{\theta}, 0_{\theta}) \leftarrow -2$, etc.

Notably, intra PZM resonance is possible [5]. When orbital mixing is present ($u < u^{cr}$), CR arises in the $0_{\theta} \leftarrow 1_{\theta}$ channel, with excitation energy

$$\begin{aligned} & \sum_{\text{exc}}^{0,\theta \leftarrow 1_{\theta}} = \hat{\epsilon}_{0,\theta} - \hat{\epsilon}_{1,\theta} - (N_1 - N_0) \mathcal{A}_{01}, \\ & = \epsilon_{\text{Ls}} \left\{ (1 - \xi)x + N_0 q[x] - N_1 q[-x] \right\}, \\ & q[x] = (1/2)(1 + x)(1 - 3x), \end{aligned}$$
(70)

where $x \equiv \cos \theta$, $\epsilon_{\rm Ls} = \frac{1}{8} C \tilde{V}_c$ and

$$\mathcal{A}_{01} = \sum_{\mathbf{p}} v_{\mathbf{p}} \gamma_{\mathbf{p}}^2 G_{-\mathbf{p}}^{00} G_{\mathbf{p}}^{11} = (1 - \frac{1}{2}c_1^2) \, \tilde{V}_c - \frac{1}{2} \epsilon_{\mathrm{Ls}} \, \sin^2 \theta.$$
(71)

On the other hand, when orbital mixing is absent $(u > u^{cr})$, the $1 \leftarrow 0$ channel is activated, with

$$\epsilon_{\rm exc}^{1\leftarrow 0} = \hat{\epsilon}_1 - \hat{\epsilon}_0 + \frac{1}{4}C\tilde{V}_c N_1 = \epsilon_{\rm Ls} \{\xi - 1 + 2N_1\}.$$
 (72)

Interestingly, for $0 < N_{\rm f}(=N_0) \le 1$, there is no correction to CR since $|g_{\bf p}^{10}|^2 - |g_{\bf p}^{00}|^2 + g_{\bf p}^{11}g_{-{\bf p}}^{00} = 0$ holds; see Eq. (23).

Figure 3(b) shows how the excitation spectra evolve with filling $N_{\rm f}$ at bias u = 0, u = -20 meV $< u^{\rm cr}$ (thus in valley K') and u = 20 meV $> u^{\rm cr}$. While a sizable level gap opens around $N_{\rm f} \sim 1$, it is almost cancelled by Coulombic attraction, leaving $\epsilon_{\rm exc}^{0_{\theta} \leftarrow 1_{\theta}}$ and $\epsilon_{\rm exc}^{1 \leftarrow 0}$ of magnitude of the Lamb shift $\epsilon_{\rm Ls} \sim O(0.15 \tilde{V}_c)$ or even smaller.

Such an intra-PZM channel of CR is activated when an orbital band gap develops around $\nu \sim (\pm 3, \pm 1)$. The coupling $\zeta_1 \approx -\kappa c_1$ to the S^{01} charge, however, is weak. It will therefore be a challenge to detect CR within the LLL in experiment. On the contrary, CR from or into the LLL serves as a practical probe into the LLL, as discussed in the next section.

VI. INTERBAND CYCLOTRON RESONANCE

A. $T_2 = \{2 \leftarrow \mathbf{PZM}, \mathbf{PZM} \leftarrow -2\}$

Figure 4(a) shows how the level spectra evolve as the PZM sector is gradually filled over $0 \leq N_{\rm f} \leq 2$ (per spin and valley). The PZM spectra are shifted almost uniformly with bias u while the $n = \pm 2$ spectra are barely affected. As a result, the associated T_2 channels of CR sensitively depend on u.

For $0 \leq u < u^{cr}$ orbital mixing is present in both valleys and CR arises in four channels, $2 \leftarrow (1_{\theta}, 0_{\theta})$

and $(1_{\theta}, 0_{\theta}) \leftarrow -2$ over the range $N_{\rm f}^- < N_{\rm f} < N_{\rm f}^+$; see Appendix B for details of the CR spectra. The resonance spectra change in composition and strength in a characteristic way with filling $N_{\rm f}$, as depicted in Fig. 4(b) for $\tilde{V}_c/\omega_c = 0.4$ at u = 0 and B = 20 T. The strength of each response (function) is proportional to $(\nu_1 - \nu_{\rm f}) \times w_{\rm mix}$, i.e, the filling-factor difference between the initial and final levels \times mixing weight $w_{\rm mix}$ read from H_A in Eq. (69). In Fig. 4(b) we also plot such relative weights, $\{N_1 c_{\theta}^2, N_0 s_{\theta}^2\}$ for $2 \leftarrow \{1_{\theta}, 0_{\theta}\}$ and $\{(1 - N_1) c_{\theta}^2, (1 - N_0) s_{\theta}^2\}$ for $\{1_{\theta}, 0_{\theta}\} \leftarrow -2$. In the spectra red circles indicate the most prominent signal at each integer filling.

The $1 \leftarrow -2$ and $2 \leftarrow 1$ channels remain active even for $-1 < N_{\rm f} < 0$ and $2 < N_{\rm f} < 3$, respectively, i.e., when either the n = -2 or n = 2 level is partially filled. The associated CR spectra slightly rise there, because Coulombic attraction diminishes as $N_{\rm f} \rightarrow -1$ or $N_{\rm f} \rightarrow 3$; the CR signals themselves also vanish in this limit.

When bias u is increased, e.g., to $u = 20 \text{ meV} > u^{\text{cr}}$, orbital mixing disappears in valley K, with only the $1 \leftarrow -2$ and $2 \leftarrow 1$ channels of CR activated, while orbital mixing continues in valley K', as depicted in Fig. 4(c).

From these spectra one can visualize how the $2_{\rm spin} \times 2_{\rm valley} = 4$ channels (or more) of T_2 compete as the LLL is filled over the range $-4 \leq \nu \leq 4$ under a given bias u. Figure 4(e) illustrates such resonance spectra of u = 20 meV at each integer filling, with the valley-dominant filling sequence $(u \gg \mu_Z)$ of Eq. (67) assumed. Also Fig. 4(d) shows the T_2 spectra, with the spin-dominant filling sequence $(\mu_Z > u \sim +0)$ of Eq. (68) assumed. It is clear that, with increasing bias u, the spectra get split in the valley. Remarkably, the resonance spectra look nearly e-h symmetric, i.e., symmetric in ν . An asymmetry is apparent at odd integers $\nu = (\pm 1, \pm 3)$ in Fig. 4(e), where orbital mixing only arises in valley K'.

It is illuminating here to look into some numbers. From Figs. 4(a)~(c) one can read off the following set of level gaps $\delta \hat{\epsilon}_{m,n} \equiv \hat{\epsilon}_m - \hat{\epsilon}_n$ and excitation energies,

$$|\delta \hat{\epsilon}_{1,-2}, \epsilon_{\text{exc}}^{1 \leftarrow -2})|^{N_{\text{f}}=0} \stackrel{u=0}{\approx} (105.95, 76.92),$$
(73)

$$(\delta \hat{\epsilon}_{2,1}, \epsilon_{\text{exc}}^{2 \leftarrow 1})|^{N_{\text{f}}=2} \stackrel{u=0}{\approx} (105.08, 75.91), (74)$$

$$\left[\delta \hat{\epsilon}_{1,-2}, \epsilon_{\text{exc}}^{1 \leftarrow -2} \right] \stackrel{N_{\text{f}}=0}{\approx} \stackrel{u=20}{\approx} (93.31, 64.51),$$
(75)

(

$$(\delta \hat{\epsilon}_{2,1}, \epsilon_{\text{exc}}^{2 \leftarrow 1})|^{N_{\text{f}}=2} \stackrel{u=-20}{\approx} (93.43, 64.51)|^{K'}, \quad (76)$$

$$\begin{aligned} (\delta \hat{\epsilon}_{1,-2}, \epsilon_{\text{exc}}^{1 \leftarrow -2}) |^{N_{\text{f}}=0} &\approx^{u=-20} (119.54, 90.28) |^{K'}, \quad (77) \\ (\delta \hat{\epsilon}_{2,1}, \epsilon_{\text{exc}}^{2 \leftarrow 1}) |^{N_{\text{f}}=2} &\approx^{u=20} (117.75, 88.94), \quad (78) \end{aligned}$$

in units of meV. These level gaps and CR spectra at $N_{\rm f} = (0,2)$ are related via *e*-*h* conjugation,

$$(\delta\hat{\epsilon}_{1,-2}, \epsilon_{\rm exc}^{1\leftarrow-2})|^{N_{\rm f}=0} = (\delta\hat{\epsilon}_{2,1}, \epsilon_{\rm exc}^{2\leftarrow1})|^{N_{\rm f}=2}_{-\mu,-d,-r}.$$
 (79)

In view of this, Eqs. (73) and (74) imply that the effect of e-h breaking (d, r) is on the order of 1% in these level and CR spectra. This is further confirmed by the approximate equality between the $u = \pm 20$ meV expressions. It

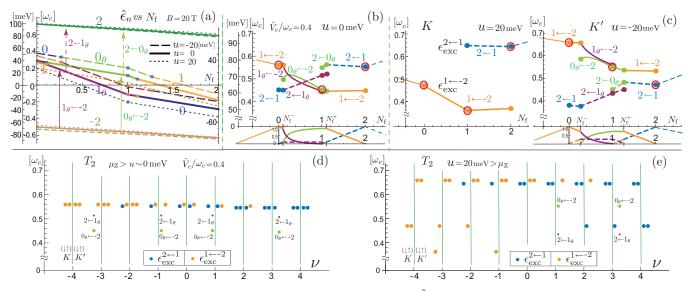


FIG. 4. Cyclotron resonance $T_2 = \{2 \leftarrow \text{PZM}, \text{PZM} \leftarrow -2\}$, with the choice $\tilde{V}_c/\omega_c = 0.4$ at B=20 T. (a) Evolution of the level spectra with filling of the PZM sector $(N_f = 0 \rightarrow 2)$. Vertical arrows denote the associated CR channels at zero bias u = 0. (b) Resonance spectra, in units of ω_c and meV, over the range $0 \leq N_f \leq 2$ at zero bias u = 0; also shown in scale $(0 \sim 1.0)$ is the relative strength of each resonance signal. Red circles indicate the most prominent signal at each integer filling. (c) Resonance spectra at bias $u = 20 \text{ meV} > u^{\text{cr}} (\approx 13 \text{ meV})$ in valley K, and at $u|^{K'} = -20 \text{ meV} < u^{\text{cr}}$ in valley K'. (d) Evolution of the full T_2 spectra in four {spin,valley} channels with filling of the LLL according to the spin-dominant filling sequence of Eq. (68). (e) Evolution of the T_2 spectra according to the valley-dominant filling sequence of Eq. (67).

is somewhat surprising that the level gaps and CR spectra are only slightly affected by *e*-*h* breaking (d, r) while the level spectra $\{\hat{\epsilon}_n\}$ themselves are considerably modified (by a few % generally, and much more for $\hat{\epsilon}_1$), as noted in a paragraph below Eq. (56). Accordingly, in experiment, the CR signals of T_2 will look nearly symmetric in ν at even-integer fillings. A shift or splitting of signals with ν around odd-integer filling $\nu \sim \pm 1$ and $\nu \sim \pm 3$ will reveal the presence or absence of orbital mixing.

It is seen from Eq. (73) that Coulombic attraction accounts for roughly 30% of the relevant level gap here for T_2 . It diminishes rapidly for higher T_n ; it amounts to about 12% for T_3 and 8% for T_4 .

B. Interband resonance $T_3 \sim T_5$

Let us next consider other interband CR, $T_3 \sim T_5$. Figure 5(a) shows how the competing T_3 spectra $(\epsilon_{\rm exc}^{3\leftarrow-2}, \epsilon_{\rm exc}^{2\leftarrow-3})$ evolve with filling $N_{\rm f}$ of the relevant valley at bias $u = (0, \pm 20)$ meV. Thin dotted lines guide the spectra of the (d, r) = 0 case; they are symmetric about $N_{\rm f} = 1$ at zero bias u = 0. As *e*-*h* breaking (d, r) is turned on, $\epsilon_{\rm exc}^{3\leftarrow-2}$ and $\epsilon_{\rm exc}^{2\leftarrow-3}$ deviate upward and downward, respectively, by roughly 2 % from the symmetric spectra, making the spectra split more on the $N_{\rm f} > 1$ side and less on the other.

Figure 5(b) illustrates how the $2 \times 2_{\text{spin}} \times 2_{\text{valley}} = 8$ channels of T_3 spectra evolve over the range $-4 \le \nu \le 4$ at bias u = 20 meV, with the valley-dominant filling sequence of Eq. (67) assumed. Splittings among the

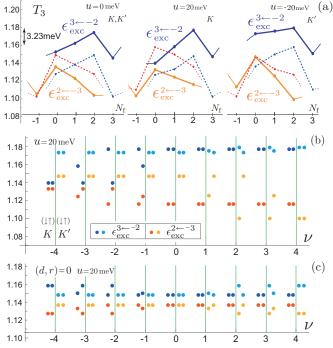


FIG. 5. T_3 spectra $(\epsilon_{\text{exc}}^{3\leftarrow-2}, \epsilon_{\text{exc}}^{2\leftarrow-3})$, normalized to the zero-*th* level gap $(\epsilon_3^{(0)} - \epsilon_{-2}^{(0)}) \approx 1.18 \,\omega_c$, for $\tilde{V}_c/\omega_c = 0.4$ at B = 20 T. (a) Evolution of the T_3 spectra with filling $N_{\rm f}$ at bias $u = (0, \pm 20)$ meV. Thin dotted lines guide the spectra of the *e*-*h* symmetric case (d, r) = 0. (b) Evolution of the full T_3 spectra in eight {spin,valley} channels with filling of the LLL according to Eq. (67). (c) For (d, r) = 0 the T_3 spectra are naturally symmetric in ν .

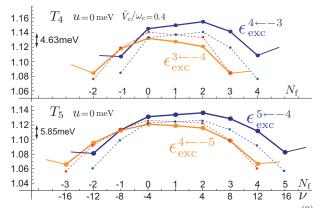


FIG. 6. Resonance spectra T_4 and T_5 , normalized to $(\epsilon_4^{(0)} - \epsilon_{-3}^{(0)}, \epsilon_5^{(0)} - \epsilon_{-4}^{(0)}) \approx (1.69, 2.13) \omega_c$, for $\tilde{V}_c/\omega_c = 0.4$ at B=20 T. ν refers to the total filling factor, $4(N_{\rm f} - 1)$, to be realized when $N_{\rm f}$ is common to all spins and valleys.

 $(\epsilon_{\text{exc}}^{3 \leftarrow -2}, \epsilon_{\text{exc}}^{2 \leftarrow -3})$ spectra, unlike T_2 , develop with ν noticeably, and e-h breaking (d, r) makes the full spectra visibly asymmetric in ν , in contrast to the e-h symmetric [(d, r) = 0] spectra, depicted in Fig. 5(c).

Figure 6 shows the CR spectra of $T_4 = (\epsilon_{\text{exc}}^{4\leftarrow-3}, \epsilon_{\text{exc}}^{4\leftarrow-3})$ and $T_5 = (\epsilon_{\text{exc}}^{5\leftarrow-4}, \epsilon_{\text{exc}}^{4\leftarrow-5})$ per spin and valley. Included in the figure are the values of total filling factor ν to be realized when $N_{\rm f}$ (except $N_{\rm f} = 1$) is common to all valleys and spins, i.e., $\nu = 4(N_{\rm f} - 1)$. These higher-energy resonances are practically insensitive to the detailed structure of the LLL and to a bias of $u \sim 20$ meV. Again the CR spectra are less affected by $(d, r) \neq 0$ than level shifts $\Delta \epsilon_n$, but are made visibly asymmetric in ν . The competing spectra overlap around $N_{\rm f} \sim -1$ or $\nu \sim -8$ and split more and more as $\nu \to 6$ for T_4 and $\nu \to 12$ for T_5 .

Presumably, when ν changes over a wide range as in Fig. 6, screening of the Coulomb potential $v_{\mathbf{p}}$ will become important, as noted [33, 34] for monolayer graphene. Via screening $v_{\mathbf{p}}$ will get weaker with increasing $|\nu|$, making the spectra decrease faster for larger $|\nu|$.

VII. SUMMARY AND DISCUSSION

Characteristic to bilayer graphene in a magnetic field is an octet of PZM levels nearly degenerate in orbitals $n = \{0, 1\}$ as well as in spins and valleys. In this paper we have studied some basic characteristics of such PZM levels and shown that they generally undergo mixing in orbitals $\{0, 1\}$ as they are gradually filled with electrons. We have examined possible consequences of orbital mixing and how they are detected by an observation of some leading competing channels of interband CR over a finite range of filling factor ν .

It will be illuminating to summarize here why and how orbital mixing arises. Let us first suppose an e-h symmetric setting with $(d, r) \rightarrow 0$ and $u \rightarrow 0$. Coulomb interactions then lead to the orbital Lamb shift. The resulting shift $\hat{\epsilon}_0 - \hat{\epsilon}_1$ is odd under e-h conjugation and changes sign as one goes from the empty to filled PZM sector, $(\hat{\epsilon}_0 - \hat{\epsilon}_1)|^{N_f=0} = -(\hat{\epsilon}_0 - \hat{\epsilon}_1)|^{N_f=2} = \epsilon_{Ls} = \frac{1}{8}C\tilde{V}_c$; this is because the zero-modes are *e*-*h* selfconjugate [so that $\hat{\epsilon}_n|^{N_f=0} = -\hat{\epsilon}_n|^{N_f=2}_{-X}$ for n = (0,1)]. It is this level inversion that drives orbital mixing with filling of the PZM sector, as discussed in Sec. V. When valley and *e*-*h* breaking (u, d, r) is turned on, the level shift takes a modified form $(\hat{\epsilon}_0 - \hat{\epsilon}_1)|^{N_f} = (\pm 1 - \xi)\epsilon_{Ls}$ at $N_f = (0,2)$, with $\xi = O(\mu, d, r)$, and begins to change with bias *u* slightly and almost linearly. The bias *u* thereby acquires a critical value u^{cr} , beyond which orbital mixing disappears. In this way, orbital mixing is driven by the orbital Lamb shift, and generally takes place in either valley or both (per spin) as bias *u* is varied.

In our analysis, special attention has been paid to e-h conjugation and valley-interchange operations, which govern, as in Eqs. (35) and (39), the level and CR spectra in bilayer graphene. In experiment, Coulombic corrections will be seen as variations of the interband CR spectra with filling ν , e-h breaking as an asymmetry of the spectra about $\nu = 0$, and valley breaking as variations or splitting of the spectra with bias u. Orbital mixing will be detected by an opening of some additional channels of CR. The T_2 channels of interband CR, in particular, will serve as a direct and most sensitive probe to explore the novel characteristics of the LLL in bilayer graphene.

Appendix A: Counterterms $\delta \epsilon_n$

In Sec. IV the bare level spectra are written as $\epsilon_n = \epsilon_n^{\text{ren}} + \delta \epsilon_n$. In this appendix we outline how to calculate the counterterms $\delta \epsilon_n$ numerically. For given ϵ_n^{ren} , one can write the associated counterterms as

$$\delta \epsilon_n = \delta_{\rm ct} \epsilon_n^{\rm ren} \equiv \lambda_n \, \delta v / v^{\rm ren}, \tag{A1}$$

with the differential operator

$$\delta_{\rm ct} = \delta v \frac{\partial}{\partial v^{\rm ren}} + \delta \gamma_1 \frac{\partial}{\partial \gamma_1^{\rm ren}} + \delta \Delta \frac{\partial}{\partial \Delta^{\rm ren}} \tag{A2}$$

acting on ϵ_n^{ren} and with $(\delta v, \delta \gamma_1, \delta \Delta)$ defined in Eq. (42). This formula allows one to evaluate λ_n analytically. Alternatively, one can let δ_{ct} act on the reduced matrix $\hat{\mathcal{H}}_N$ in Eq. (7), and write

$$\delta \epsilon_n = (\mathbf{b}_n)^{\dagger} \cdot \delta_{\mathrm{ct}} \hat{\mathcal{H}}_N \cdot \mathbf{b}_n = \lambda_n \, \delta v / v^{\mathrm{ren}}.$$
 (A3)

Actually, $\Lambda_N \equiv \delta_{\rm ct} \hat{\mathcal{H}}_N / (\delta v / v^{\rm ren})$ is given by $\hat{\mathcal{H}}_N$ with substitution $(\mu, r) \to 0$ first and subsequently $g \to (g + r d) h(r)$ and $d \to 2(d + r g)h(r)$. In this way one can directly calculate $\lambda_n = \mathbf{b}_n^{\dagger} \cdot \Lambda_N \cdot \mathbf{b}_n$ from eigenmodes \mathbf{b}_n .

Appendix B: Resonance Spectra T_2

In this Appendix, we outline the derivation of the CR spectra $T_2 = \{2 \leftarrow \text{PZM}, \text{PZM} \leftarrow -2\}$ examined in

Sec. VI. Let us first write the renormalized level spectra as $\hat{\epsilon}_n = \hat{\epsilon}_n |^{N_{\rm f}=0} + \delta \epsilon_n^{\rm SE}$. As the PZM sector is gradually filled over the range $0 \leq N_{\rm f} = N_1 + N_0 \leq 2$, each level *n* acquires an additional self-energy correction

$$\delta \epsilon_n^{\rm SE} = -\sum_{\mathbf{p}} v_{\mathbf{p}} \gamma_{\mathbf{p}}^2 \{ N_1 | G_{\mathbf{p}}^{n1} |^2 + N_0 | G_{\mathbf{p}}^{n0} |^2 \}.$$
(B1)

Direct calculation of $\delta \epsilon_0^{\text{SE}}$ and $\delta \epsilon_1^{\text{SE}}$ leads to $(\hat{\epsilon}_{0_{\theta}}, \hat{\epsilon}_{1_{\theta}})$ in Eq. (58). Adding Coulombic attraction terms

$$\mathcal{A}_{nj} = \sum_{\mathbf{p}} v_{\mathbf{p}} \gamma_{\mathbf{p}}^2 G_{\mathbf{p}}^{nn} G_{-\mathbf{p}}^{jj}$$
(B2)

then yields the CR spectra $\epsilon_{\text{exc}}^{n \leftarrow j} = \hat{\epsilon}_n - \hat{\epsilon}_j - (\nu_j - \nu_n) \mathcal{A}_{n,j}.$

- E. McCann and V. I. Fal'ko, Phys. Rev. Lett. 96, 086805 (2006).
- [2] K. S. Novoselov, E. McCann, S. V. Morozov, V. I. Fal'ko, M. I. Katsnelson, U. Zeitler, D. Jiang, F. Schedin, and A. K. Geim, Nat. Phys. 2, 177 (2006).
- [3] T. Ohta, A. Bostwick, T. Seyller, K. Horn, and E. Rotenberg, Science **313**, 951 (2006).
- [4] A. J. Niemi and G. W. Semenoff, Phys. Rev. Lett. 51, 2077 (1983).
- [5] Y. Barlas, R. Côté, K. Nomura, and A. H. MacDonald, Phys. Rev. Lett. **101**, 097601 (2008).
- [6] K. Shizuya, Phys. Rev. B **79**, 165402 (2009).
- [7] Y. Barlas, R. Côté, J. Lambert, and A. H. MacDonald, Phys. Rev. Lett. **104**, 096802 (2010).
- [8] R. Côté, J. Lambert, Y. Barlas, and A. H. MacDonald, Phys. Rev. B 82, 035445 (2010).
- [9] R. Côté, W. Luo, B. Petrov, Y. Barlas, and A. H. Mac-Donald, Phys. Rev. B 82, 245307 (2010).
- [10] R. Nandkishore and L. Levitov, Phys. Rev. B 82, 115124 (2010).
- [11] M. Mucha-Kruczyński, I. L. Aleiner, and V. I. Fal'ko, Phys. Rev. B 84, 041404(R) (2011).
- [12] K. Shizuya, Phys. Rev. B 86, 045431 (2012).
- [13] B. E. Feldman, J. Martin and A. Yacoby, Nature Phys. 5, 889 (2009).
- [14] Y. Zhao, P. Cadden-Zimansky, Z. Jiang, and P. Kim, Phys. Rev. Lett. 104, 066801 (2010).
- [15] R. T. Weitz, M. T. Allen, B. E. Feldman, J. Martin and A. Yacoby, Science **330**, 812 (2010).
- [16] A. S. Mayorov, D. C. Elias, M.Mucha-Kruczynski, R. V. Gorbachev, T. Tudorovskiy, A. Zhukov, S. V. Morozov, M. I. Katsnelson, V. I. Fal'ko, A. K. Geim, K. S. Novoselov, Science **333**, 860 (2011).
- [17] J. Velasco Jr., et al., Nat. Nanotechnol. 7, 156 (2012).
- [18] J. Martin, B. E. Feldman, R. T. Weitz, M. T. Allen, and A. Yacoby, Phys. Rev. Lett. **105**, 256806 (2010).
- [19] A. Kou, B. E. Feldman, A. J. Levin, B. I. Halperin, K. Watanabe, T. Taniguchi, and A. Yacoby, Science **345**, 55 (2014).
- [20] B. M. Hunt, J. I. A. Li, A. A. Zibrov, L. Wang,

12

When orbital mixing is present, i.e., for $u < u^{\rm cr}$, interband CR, T_2 , hosts four active channels (per spin and valley) over the range $N_{\rm f}^- < N_{\rm f} < N_{\rm f}^+$. Associated with the $n = 1_{\theta}$ level are the excitation spectra,

$$\epsilon_{\text{exc}}^{2\leftarrow 1_{\theta}} = \hat{\epsilon}_2 - \hat{\epsilon}_{1_{\theta}} - N_1 \,\mathcal{A}_{21},\tag{B3}$$

$$\epsilon_{\text{exc}}^{1_{\theta} \leftarrow -2} = \hat{\epsilon}_{1_{\theta}} - \hat{\epsilon}_{-2} - (1 - N_1) \mathcal{A}_{1,-2}, \qquad (B4)$$

and those associated with the $n = 0_{\theta}$ level are

$$\epsilon_{\text{exc}}^{2 \leftarrow 0_{\theta}} = \hat{\epsilon}_2 - \hat{\epsilon}_{0_{\theta}} - N_0 \,\mathcal{A}_{20},\tag{B5}$$

$$\epsilon_{\text{exc}}^{0_{\theta} \leftarrow -2} = \hat{\epsilon}_{0_{\theta}} - \hat{\epsilon}_{-2} - (1 - N_0) \mathcal{A}_{0,-2}.$$
 (B6)

In actual calculations one can simplify, for $n \neq (0, 1)$, $|G^{n1}|^2 \rightarrow c_{\theta}^2 |g^{n1}|^2 + s_{\theta}^2 |g^{n0}|^2$, $G^{nn}G^{11} \rightarrow g^{nn}(c_{\theta}^2 g^{11} + s_{\theta}^2 g^{00})$, etc., under symmetric integration $\sum_{\mathbf{p}}$. Evaluating Eqs. (B3) ~ (B6) numerically leads to the excitation spectra depicted in Fig. 4.

- T. Taniguchi, K. Watanabe, J. Hone, C. R. Dean, M. Zaletel, R. C. Ashoori, and A. F. Young, Nat. Commun. 8, 948 (2017).
- [21] D. S. L. Abergel and V. I. Fal'ko, Phys. Rev. B 75, 155430 (2007).
- [22] Z. Jiang, E. A. Henriksen, L. C. Tung, Y.-J. Wang, M. E. Schwartz, M. Y. Han, P. Kim, and H. L. Stormer, Phys. Rev. Lett. 98, 197403 (2007).
- [23] R. S. Deacon, K.-C. Chuang, R. J. Nicholas, K. S. Novoselov, and A. K. Geim, Phys. Rev. B 76, 081406(R) (2007).
- [24] E. A. Henriksen, P. Cadden-Zimansky, Z. Jiang, Z. Q. Li, L.-C. Tung, M. E. Schwartz, M. Takita, Y.-J. Wang, P. Kim, and H. L. Stormer, Phys. Rev. Lett. **104**, 067404 (2010).
- [25] E. A. Henriksen, Z. Jiang, L.-C. Tung, M. E. Schwartz, M. Takita, Y.-J.Wang, P. Kim, and H. L. Stormer, Phys. Rev. Lett. **100**, 087403 (2008).
- [26] M. Orlita, C. Faugeras, J. Borysiuk, J. M. Baranowski, W. Strupiński, M. Sprinkle, C. Berger, W. A. de Heer, D. M. Basko, G. Martinez, and M. Potemski, Phys. Rev. B 83, 125302 (2011).
- [27] A. Iyengar, J. Wang, H. A. Fertig, and L. Brey, Phys. Rev. B 75, 125430 (2007).
- [28] Yu. A. Bychkov, and G. Martinez, Phys. Rev. B 77, 125417 (2008).
- [29] K. Shizuya, Phys. Rev. B 81, 075407 (2010).
- [30] R. Roldán, J.-N. Fuchs, and M. O. Goerbig, Phys. Rev. B 82, 205418 (2010).
- [31] K. Shizuya, Phys. Rev. B 84, 075409 (2011).
- [32] J. Sári and C. Töke, Phys. Rev. B 87, 085432 (2013).
- [33] K. Shizuya, Phys. Rev. B 98, 115419 (2018).
- [34] A. A. Sokolik and Y. E. Lozovik, Phys. Rev. B 99, 085423 (2019).
- [35] B. J. Russell, B. Zhou, T. Taniguchi, K. Watanabe, and E. A. Henriksen, Phys. Rev. Lett. **120**, 047401 (2018).
- [36] J. Pack, B. J. Russell, Y. Kapoor, J. Balgley, J. Ahlers, T. Taniguchi, K. Watanabe, and E. A. Henriksen, preprint arXiv:2001.08879 [cond-mat.mes-hall].
- [37] B. Hunt, J. D. Sanchez-Yamagishi, A. F. Young, M.

Yankowitz, B. J. Leroy, K. Watanabe, T. Taniguchi, P. Moon, M. Koshino, P. Jarillo-Herrero, and R. C. Ashoori, Science **340**, 1427 (2013).

- [38] L. M. Zhang, Z. Q. Li, D. N. Basov, and M. M. Fogler, Z. Hao, and M. C. Martin, Phys. Rev. B 78, 235408 (2008).
- [39] Z. Q. Li, E. A. Henriksen, Z. Jiang, Z. Hao, M. C. Martin, P. Kim, H. L. Stormer, and D. N. Basov, Phys. Rev. Lett. 102, 037403 (2009).
- [40] J. Nilsson, A. H. Castro Neto, F. Guinea, and N. M. R. Peres, Phys. Rev. B 78, 045405 (2008).
- [41] J. Jung and A. H. MacDonald, Phys. Rev. B 89, 035405 (2014).
- [42] In ref. [31] we adopted a slightly different set of band parameters. All our numerical analysis in the present paper has also been made with it and essentially the same conclusion has been reached.
- [43] S. M. Girvin, A. H. MacDonald, and P. M. Platzman, Phys. Rev. B 33, 2481 (1986).
- [44] K. Shizuya, Int. J. Mod. Phys. B 33, 1950171 (2019).
- [45] C. Kallin and B. I. Halperin, Phys. Rev. B 30, 5655 (1984).
- [46] A. H. MacDonald, H. C. A. Oji, and S. M. Girvin, Phys. Rev. Lett. 55, 2208 (1985).