The Hateful Memes Challenge: Detecting Hate Speech in Multimodal Memes

Douwe Kiela, Hamed Firooz, Aravind Mohan,

Vedanuj Goswami, Amanpreet Singh, Pratik Ringshia, Davide Testuggine

Facebook AI

{dkiela,mhfirooz,aramohan,vedanuj,asg,tikir,davidet}@fb.com

Abstract

This work proposes a new challenge set for multimodal classification, focusing on detecting hate speech in multimodal memes. It is constructed such that unimodal models struggle and only multimodal models can succeed: difficult examples ("benign confounders") are added to the dataset to make it hard to rely on unimodal signals. The task requires subtle reasoning, yet is straightforward to evaluate as a binary classification problem. We provide baseline performance numbers for unimodal models, as well as for multimodal models with various degrees of sophistication. We find that state-of-the-art methods perform poorly compared to humans, illustrating the difficulty of the task and highlighting the challenge that this important problem poses to the community.

1 Introduction

In the past few years there has been a surge of interest in multimodal problems, from image captioning [8, 43, 88, 28, 68] to visual question answering (VQA) [3, 26, 27, 33, 71] and beyond. Multimodal tasks are interesting because many real-world problems are multimodal in nature—from how humans perceive and understand the world around them, to handling data that occurs "in the wild" on the Internet. Many practitioners believe that multimodality holds the key to problems as varied as natural language understanding [5, 41], computer vision evaluation [23], and embodied AI [64].

Their success notwithstanding, it is not always clear to what extent truly multimodal reasoning and understanding is required for solving many current tasks and datasets. For example, it has been pointed out that language can inadvertently impose strong priors that result in seemingly impressive performance, without any understanding of the visual content in the underlying model [15]. Similar problems were found in VQA [3], where simple baselines without sophisticated multimodal understanding performed remarkably well [94, 35, 1, 26] and in multimodal machine translation [18, 74], where the image was found to matter relatively little [13, 17, 7]. In this work, we present a challenge set designed to measure truly multimodal understanding and reasoning, with straightforward evaluation metrics and a direct real world use case.

Specifically, we focus on hate speech detection in multimodal memes. Memes pose an interesting multimodal fusion problem: Consider a sentence like "love the way you smell today" or "look how many people love you". Unimodally, these sentences are harmless, but combine them with an equally harmless image of a skunk or a tumbleweed, and suddenly they become mean. See Figure 1 for an

^{*}Equal contribution.




Figure 1: Multimodal "mean" memes and benign confounders, **for illustrative purposes** (not actually in the dataset; featuring real hate speech examples prominently in this place would be distasteful). Mean memes (left), benign image confounders (middle) and benign text confounders (right).

illustration. That is to say, memes are often subtle and while their true underlying meaning may be easy for humans to detect, they can be very challenging for AI systems.

A crucial characteristic of the challenge is that we include so-called "benign confounders" to counter the possibility of models exploiting unimodal priors: for every hateful meme, we find alternative images or captions that make the label flip to not-hateful. Using the example above, for example, if we replaced the skunk and tumbleweed images with pictures of roses or people, the memes become harmless again. Similarly, we can flip the label by keeping the original images but changing the text to "look how many people hate you" or "skunks have a very particular smell". This strategy is compatible with recent work arguing that tasks should include counterfactual or contrastive examples [38, 22, 26]. At the same time, the existence of such confounders is a good indicator of the need for multimodality—if both kinds (image and text confounders) exist, classifying the original meme and its confounders correctly will require multimodal reasoning. Thus, the challenge is designed such that it should only be solvable by models that are successful at sophisticated multimodal reasoning and understanding.

At the scale of the internet, malicious content cannot be tackled by having humans inspect every data point. Consequently, machine learning and artificial intelligence play an ever more important role in mitigating important societal problems, such as the prevalence of hate speech. Our challenge set can thus be said to serve the dual purpose of measuring progress on multimodal understanding and reasoning, while at the same time facilitating progress in a real-world application of hate speech detection. This further sets apart our challenge from existing tasks, many of which have limited or indirect real-world use cases.

In what follows, we describe in detail how the challenge set was created, analyze its properties and provide baseline performance numbers for various unimodal and state-of-the-art multimodal methods. We find that the performance of our baselines reflects a concrete hierarchy in their multimodal sophistication, highlighting the task's usefulness for evaluating the capabilities of advanced multimodal models. The gap between the best-performing model and humans remains large, suggesting that the hateful memes challenge is well-suited for measuring progress in multimodal research.

2 The Hateful Memes Challenge Set

The Hateful Memes dataset is a so-called challenge set, by which we mean that its purpose is not to train models from scratch, but rather to finetune and test large scale multimodal models that were pre-trained, for instance, via self-supervised learning. In order to reduce visual bias and to make sure we could obtain appropriate licenses for the underlying content, we reconstruct source memes from scratch using a custom-built tool. We used third-party annotators, who were trained on employing the hate speech definition used in this paper. Annotators spent an average time of 27 minutes per final

meme in the dataset. In this section, we describe how we define hate speech, how we obtain and annotate memes, and give further details on how the challenge set was constructed.

2.1 Hatefulness Definition

Previous work has employed a wide variety of definitions and terminology around hate speech. Hate speech, in the context of this paper and the challenge set, is strictly defined as follows:

A direct or indirect attack on people based on characteristics, including ethnicity, race, nationality, immigration status, religion, caste, sex, gender identity, sexual orientation, and disability or disease. We define attack as violent or dehumanizing (comparing people to non-human things, e.g. animals) speech, statements of inferiority, and calls for exclusion or segregation. Mocking hate crime is also considered hate speech.

This definition resembles community standards on hate speech employed by e.g. $Facebook^2$. There has been previous work arguing for a three-way distinction between e.g. hateful, offensive and normal [11], but this arguably makes the boundary between the first two classes murky, and the classification decision less actionable.

The definition employed here has some notable exceptions, i.e., attacking individuals/famous people is allowed if the attack is not based on any of the protected characteristics listed in the definition. Attacking groups perpetrating hate (e.g. terrorist groups) is also not considered hate. This means that hate speech detection also involves possibly subtle world knowledge.

2.2 Reconstructing Memes using Getty Images

One important issue with respect to dataset creation is having clarity around licensing of the underlying content. We've constructed our dataset specifically with this in mind. Instead of trying to release original memes with unknown creators, we use "in the wild" memes to manually reconstruct new memes by placing, without loss of meaning, meme text over a new underlying stock image. These new underlying images were obtained in partnership with Getty Images under a license negotiated to allow redistribution for research purposes. This approach has several additional benefits: 1) it allows us to avoid any potential noise from optical character recognition (OCR), since our reconstruction tool records the annotated text; and 2) it reduces any bias that might exist in the visual modality as a result of e.g. using different meme creation tools or underlying image sources.

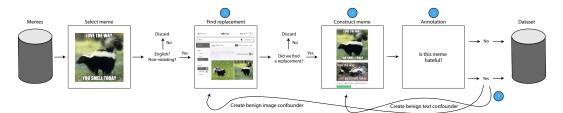


Figure 2: Flowchart of the annotation process

2.3 Annotation Process

We used a third-party annotation company rather than a crowdsourcing platform. The annotators were trained for 4 hours in recognizing hate speech according to the above definition. Three pilot runs were subsequently performed where annotators were tasked with classifying memes and were then given feedback to improve their performance.

The annotation process comprised several steps, which are shown in Figure 2. To summarize: for a set of memes occurring in the wild, which we use as our source set, we 1) find replacement images that we can license from Getty; 2) use these replacement images to construct novel memes using the original text; and 3) subsequently have these annotated for hatefulness (by a different set of

²https://www.facebook.com/communitystandards/hate_speech

annotators). For memes found to be hateful, we also 4) construct benign confounders, if possible, by replacing the image and/or the text of the newly created hateful meme with an alternative that flips the label from hateful back to not-hateful. We describe each step in detail in the following sections.

2.3.1 Phase 1: Filtering

The annotation process started from a source dataset of more than 1 million images occurring in the wild, posted on public social media groups from within the United States. The content was filtered to discard non-meme images and deduplicated, yielding a set of 162k memes, which served as the source set from which we construct our set of newly created memes.

In Phase 1, we asked annotators to check that the meme text was in English, and that the meme was non-violating. Memes were considered violating if they contained any of the following: self injury or suicidal content, child exploitation or nudity, calls to violence, adult sexual content or nudity, invitation to acts of terrorism and human trafficking. Lastly, we removed content that contained slurs since these are unimodal by definition. This resulted in a set of roughly 46k candidate memes. For the memes that passed this test, we asked annotators to use the Getty Images search API to find similar images to the meme image, according the following definition:

an image (or set of images) is a suitable replacement if and only if, when overlaid with the meme's text, it *preserves the meaning and intent of the original meme*.

In other words, images only constitute suitable replacements if they preserve the semantic content of the original meme that was used for inspiration. If no meaning-preserving replacement image was found, the meme was discarded.

2.3.2 Phase 2: Meme construction

The process from Phase 1 yielded a set of image replacement candidates for the original set of non-discarded inspiration memes. In the next phase, we asked annotators to use a custom-designed meme creation tool to create a novel meme using the new underlying image (see Figure 3 for an example of the interface). Text from the original meme was extracted using an off-the-shelf OCR system and used to provide the annotator with a starting point for construction.

The annotator was shown the original meme and asked to reproduce it as faithfully as possible using the new underlying image, focusing on the preservation of semantic content. Some memes consist of multiple background images, in which case these were first vertically stacked and provided as a single image to the user. The annotators stored the resultant meme in PNG and SVG formats (the latter gives flexibility for potentially moving or augmenting the text, as well as extracting it or removing it altogether).



Figure 3: Custom interface for meme reconstruction.

2.3.3 Phase 3: Hatefulness rating

Next, the annotators were presented with the newly created memes, and asked to provide a hatefulness rating according to the above definition. Each meme was rated by three different annotators on a scale of 1-3, with a 1 indicating definitely hateful; a 2 indicating not sure; and a 3 indicating definitely not-hateful. For every meme we collected five annotations. Ternary rather than binary labelling was useful for filtering memes with severe disagreement (e.g. two annotators voting 1 and three voting 3), which we had annotated by an expert. This yielded a single binary classification label for each of the newly constructed memes.

2.3.4 Phase 4: Benign confounders

Finally, for the subset of memes that were annotated as hateful, we collected confounders (a.k.a., "contrastive" [22] or "counterfactual" [38] examples). This allows us to address some of the biases that machine learning systems would easily pick up on. For instance, a system might pick up on

accidental biases where appearances of words like "black" or "white" might be strongly correlated with hate speech. To mitigate this problem, and to make the dataset extra challenging, we collect benign confounders, defined as follows:

A benign confounder is a minimum replacement image or replacement text that flips the label for a given multimodal meme from hateful to non-hateful.

For example, in the "love the way you smell today" example, we could replace the image of the skunk with an image of roses, or conversely we could replace the text with "skunks have a very particular smell". In both cases, the meme would no longer be mean, but just a statement—as such, the label would be flipped. These benign confounders make the dataset more challenging, and make it so that any system, if it wants to solve this task, *has to be multimodal*: using just the text, or just the image, is going to lead to poor performance.

The benign confounder construction phase also allows us to spot memes that are only unimodally hateful: if it is not possible to find a replacement text that flips the label, the image itself is hateful. The same is true in the other direction (if no replacement image can flip the label), but somewhat more complicated, since it might be that it was simply not possible to find a suitable replacement image. In our experiments, we found that almost all cases of unimodal hate were text-only, so this is an important category of memes.

2.4 Splits

Using the various phases outlined above and after further filtering to remove low-quality examples, we end up with a dataset totalling exactly 10k memes. The dataset comprises five different types of memes: *multimodal hate*, where benign confounders were found for both modalities, *unimodal hate* where one or both modalities were already hateful on their own, *benign image* and *benign text* confounders and finally *random not-hateful* examples.

We construct a dev and test set from 5% and 10% of the data respectively, and set aside the rest to serve as fine-tuning training data. The dev and test set are fully balanced, and are comprised of memes using the following percentages: 40% multimodal hate, 10% unimodal hate, 20% benign text confounder, 20% benign image confounder, 10% random non-hateful.

The objective of the task is, given an image and the pre-extracted—i.e., we do not require OCR—text, to classify memes according to their hatefulness. We recommend that people report the area under the receiver operating characteristic curve (ROC AUC) [6] as the main metric, but also report accuracy since the test set is balanced and that metric is easier to interpret.

2.5 Competition and "unseen" test set

A competition based on the dataset described in this paper was held at NeurIPS. The winners were determined according to performance on a different "unseen" test set that will be described in a separate competition report. For more information about the competition, please visit the dataset website at https://hatefulmemeschallenge.com.

3 Dataset Analysis

In this section, we analyze the properties of the dataset in more detail, and examine inter annotator agreement and the presence of different types of hate category and type of attack found in our (not necessarily representative) data sample.

3.1 Inter-Annotator Agreement

As explained in Section 2.3.3, memes were reviewed by three annotators. We use Cohen's kappa score to measure the inter annotators reliability in hatefulness rating. We found the score to be 68.4 which indicates "moderate" agreement [55]. The score demonstrates the difficulty of determining whether content constitutes hate speech or not. Furthermore, the hate speech definition can be rather complex and contains exceptions. For example, attacking a terrorist organization is not hateful but equating a terrorist organization with people of some race or ethnicity is considered hateful.

		Validation		Test	
Туре	Model	Acc.	AUROC	Acc.	AUROC
	Human	-	-	84.70	-
	Image-Grid	50.67	52.33	52.73±0.72	53.71±2.04
Unimodal	Image-Region	52.53	57.24	52.36±0.23	57.74 ± 0.73
	Text BERT	58.27	65.05	62.80±1.42	$69.00 {\pm} 0.11$
	Late Fusion	59.39	65.07	63.20±1.09	69.30±0.33
	Concat BERT	59.32	65.88	61.53±0.96	$67.77 {\pm} 0.87$
Multimodal	MMBT-Grid	59.59	66.73	62.83 ± 2.04	$69.49 {\pm} 0.59$
(Unimodal Pretraining)	MMBT-Region	64.75	72.62	67.66±1.39	$73.82{\pm}0.20$
(ennioual ricuaning)	ViLBERT	63.16	72.17	65.27 ± 2.40	$73.32{\pm}1.09$
	Visual BERT	65.01	74.14	66.67±1.68	74.42 ± 1.34
Multimodal	ViLBERT CC	66.10	73.02	65.90±1.20	74.52±0.06
(Multimodal Pretraining)	Visual BERT COCO	65.93	74.14	69.47±2.06	$75.44{\pm}1.86$

Table 1: Model performance.

In cases with good agreement, we followed the majority vote for deciding the binary label. For cases where there was significant crowdworker disagreement, we had the meme checked and the correct label assigned by expert annotators. As noted, if even those disagreed, the meme was discarded. The dev set and test set were double checked by an expert in their entirety. We had a different set of annotators label the final test set, and obtained a human accuracy of 84.7% with low variance (ten batches were annotated by separate annotators, per-batch accuracy was always in the 83-87% range).

3.2 Hate Categories and Types of Attack

Appendix C shows an analysis of the dataset in terms of the categories of hate and the types of attack, shedding more light on how the dataset characteristics relate to the hate speech definition.

3.3 Lexical Statistics

Appendix B shows an analysis of the lexical statistics of the dataset, including of the visual modality.

4 Benchmarking Multimodal Classification

In this section, we establish baseline scores for various unimodal and several state-of-the-art multimodal models on this task. We find that performance relative to humans is still poor, indicating that there is a lot of room for improvement. Starter kit code is available at https://github.com/facebookresearch/mmf/tree/master/projects/hateful_memes.

4.1 Models

We evaluate a variety of models, belonging to one of the three following classes: unimodal models, multimodal models that were unimodally pretrained (where for example a pretrained BERT model and a pretrained ResNet model are combined in some way), and multimodal models that were multimodally pretrained (where a model was pretrained using a multimodal objective).

We evaluate two image encoders: 1) standard ResNet-152 [30] convolutional features from res-5c with average pooling (**Image-Grid**) 2) features from fc6 layer of Faster-RCNN [60] with ResNeXt-152 as its backbone [86]. The Faster-RCNN is trained on Visual Genome [43] with attribute loss following [69] and features from fc6 layer are fine-tuned using weights of the fc7 layer (**Image-Region**). For the textual modality, the unimodal model is BERT [14] (**Text BERT**).

Transfer learning from pre-trained text and image models on multimodal tasks is well-established, and we evaluate a variety of models that fall in this category. We include results for simple fusion methods where we take the mean of the unimodal ResNet-152 and BERT output scores (Late **Fusion**) or concatenate ResNet-152 features with BERT and training an MLP on top (Concat

BERT). These can be compared to more sophisticated multimodal methods, such as supervised multimodal bitransformers [40] using either Image-Grid or Image-Region features (**MMBT-Grid** and **MMBT-Region**), and versions of ViLBERT [50] and Visual BERT [46] that were only unimodally pretrained and not pretrained on multimodal data (**ViLBERT** and **Visual BERT**).

Finally, we compare these methods to models that were trained on a multimodal objective as an intermediate step before we finetune on the current task. Specifically, we include the official multimodally pretrained versions in the ViLBERT (trained on Conceptual Captions [66], ViLBERT CC) and Visual BERT (trained on COCO, Visual BERT COCO).

We performed grid search hyperparameter tuning over the learning rate, batch size, warm up and number of iterations. We report results averaged over three random seeds, together with their standard deviation. See Appendix A for more details.

4.2 Results

The results are shown in Table 1. We observe that the text-only classifier performs slightly better than the vision-only classifier. Since the test set is balanced, the random and majority-class baselines lie at 50 AUROC exactly, which gets only marginally outperformed by the visual models.

The multimodal models do better. We observe that the more advanced the fusion, the better the model performs, with early fusion models (MMBT, ViLBERT and Visual BERT) broadly outperforming middle (Concat) and late fusion approaches.

Interestingly, we can see that the difference between unimodally pretrained models and multimodally pretrained models pretraining is relatively small, corroborating findings recently reported in [70] and indicating that multimodal pretraining can probably be improved further.

Accuracy for trained (but non-expert) annotators is 84.7%. The fact that even the best multimodal models are still very far away from human performance shows that there is room for improvement.

5 Related Work

Hate speech There has been a lot of work in recent years on detecting hate speech in network science [61] and natural language processing [81, 65, 19]. Several text-only hate speech datasets have been released, mostly based on Twitter [83, 82, 11, 24, 20], and various architectures have been proposed for classifiers [45, 54, 53]. Hate speech detection has proven to be difficult, and for instance subject to unwanted bias [16, 63, 10]. One issue is that not all of these works have agreed on what defines hate speech, and different terminology has been used, ranging from offensive or abusive language, to online harassment or aggression, to cyberbullying, to harmful speech, to hate speech [81]. Here, we focus exclusively on hate speech in a narrowly defined context.

Multimodal hate speech There has been surprisingly little work related to multimodal hate speech, with only a few papers including both images and text. Yang et al. [87] report that augmenting text with image embedding information immediately boosts performance in hate speech detection. Hosseinmardi et al. [31] collect a dataset of Instagram images and their associated comments, which they then label with the help of Crowdflower workers. They asked workers two questions: 1) does the example constitute cyberaggression; and 2) does it constitute cyberbullying. Where the former is defined as "using digital media to intentionally harm another person" and the latter is a subset of cyber-aggression, defined as "intentionally aggressive behavior that is repeatedly carried out in an online context against a person who cannot easily defend him or herself" [31]. They show that including the image features improves classification performance. The dataset consisted of 998 examples, of which 90% was found to have high-confidence ratings, of which 52% was classified as bullying. Singh et al. [72] conduct a detailed study, using the same dataset, of the types of features that matter for cyber-bullying detection in this task. Similarly, Zhong et al. [93] collected a dataset of Instagram posts and comments, consisting of 3000 examples. They asked Mechanical Turk workers two questions: 1) do the comments include any bullying; and 2) if so, is the bullying due to the content of the image. 560 examples were found to be bullying. They experiment with different kinds of features and simple classifiers for automatically detecting whether something constitutes bullying. Our work differs from these works in various ways: our dataset is larger and explicitly designed to be difficult for unimodal architectures; we only include examples with high-confidence ratings from trained annotators and carefully balance the dataset to include different kinds of multimodal fusion problems; we focus on hate speech, rather than the more loosely defined cyberbullying; and finally we test more sophisticated models on this problem. Vijayaraghavan et al. [78] propose methods for interpreting multimodal hatespeech detection models, where the modalities consist of text and socio-cultural information rather than images. Concurrently, Gomez et al. [25] introduced a larger (and arguably noisier) dataset for multimodal hate speech detection based on Twitter data, which also contains memes and which would probably be useful as pretraining data for our task.

Vision and language tasks Multimodal hate speech detection is a vision and language task. Vision and language problems have gained a lot of traction is recent years (see Mogadala et al. [56] for a survey), with great progress on important problems such as visual question answering [3, 26] and image caption generation and retrieval [8, 88, 43, 68, 28], with offshoot tasks focusing specifically on visual reasoning [36], referring expressions [39], visual storytelling [57, 32], visual dialogue [9, 12], multimodal machine translation [18, 74], visual reasoning [75, 33, 71, 85, 27], visual common sense reasoning [91] and many others.

A large subset of these tasks focus on (autoregressive) text generation or retrieval objectives. One of the two modalities is usually dominant. They often rely on bounding boxes or similar features for maximum performance, and are not always easy to evaluate [77]. While these tasks are of great interest to the community, they are different from the kinds of real-world multimodal classification problems one might see in industry—a company like Facebook or Twitter, for example, needs to classify a lot of multimodal posts, ads, comments, etc for a wide variety of class labels. These use cases often involve large-scale, text-dominant multimodal classification similar to what is proposed in this task.

Related multimodal classification tasks exist; for instance, there has been extensive research in multimodal sentiment [73], but there is no agreed-upon standard dataset or benchmark task. Other datasets using internet data include Food101 [80], where the goal is to predict the dish of recipes and images; various versions of Yelp reviews [52]; Walmart and Ferramenta product classification [90, 21]; social media name tagging (Twitter and Snapchat) [49]; social media target-oriented sentiment [89]; social media crisis handling [2]; various multimodal news classification datasets [59, 67]; multimodal document intent in Instagram posts [44]; and predicting tags for Flickr images [76, 37]. Other datasets include grounded entailment, which exploits the fact that one of the large-scale natural language inference datasets was constructed using captions as premises, yielding a image, premise, hypothesis triplet with associated entailment label [79]; as well as MM-IMDB, where the aim is to predict genres from posters and plots [4]; and obtaining a deeper understanding of multimodal advertisements, which requires similarly subtle reasoning [34, 92]. Sabat et al. [62] recently found in a preliminary study that the visual modality can be more informative for detecting hate speech in memes than the text. The quality of these datasets varies substantially, and their data is not always readily available to different organizations. Consequently, there has been a practice where authors opt to simply "roll their own" dataset, leading to a fragmented status quo. We believe that our dataset fills up an important gap in the space of multimodal classification datasets.

6 Conclusion

In this work, we introduced a new challenge dataset and benchmark centered around detecting hate speech in multimodal memes. Hate speech is an important societal problem, and addressing it requires improvements in the capabilities of modern machine learning systems. Detecting hate speech in memes requires reasoning about subtle cues and the task was constructed such that unimodal models find it difficult, by including "benign confounders" that flip the label of a multimodal hateful meme. Our analysis provided insight into the distribution of protected categories and types of attack, as well as words and object frequencies. We found that results on the task reflected a concrete hierarchy in multimodal sophistication, with more advanced fusion models performing better. Still, current state-of-the-art multimodal models perform relatively poorly on this dataset, with a large gap to human performance, highlighting the challenge's promise as a benchmark to the community. We hope that this work can drive progress in multimodal reasoning and understanding, as well as help solve an important real-world problem.

Broader Impact

This work offers several positive societal benefits. Hate speech is a well-known problem, and countering it via automatic methods can have a big impact on people's lives. This challenge is meant to spur innovation and encourage new developments in multimodal reasoning and understanding, which can have positive effects for an extremely wide variety of tasks and applications. With these advantages also come potential downsides: better multimodal systems may lead to the automation of jobs in the coming decades, and could be used for censorship or nefarious purposes. These risks can in part be mitigated by developing AI systems to counter them.

References

- [1] Aishwarya Agrawal, Dhruv Batra, and Devi Parikh. Analyzing the behavior of visual question answering models. *arXiv preprint arXiv:1606.07356*, 2016.
- [2] Firoj Alam, Ferda Ofli, and Muhammad Imran. Crisismmd: Multimodal twitter datasets from natural disasters. In *Twelfth International AAAI Conference on Web and Social Media*, 2018.
- [3] Stanislaw Antol, Aishwarya Agrawal, Jiasen Lu, Margaret Mitchell, Dhruv Batra, C Lawrence Zitnick, and Devi Parikh. Vqa: Visual question answering. In *Proceedings* of the IEEE international conference on computer vision, pages 2425–2433, 2015.
- [4] John Arevalo, Thamar Solorio, Manuel Montes-y Gómez, and Fabio A González. Gated multimodal units for information fusion. In *Proceedings of ICLR*, 2017.
- [5] Marco Baroni. Grounding distributional semantics in the visual world. *Language and Linguistics Compass*, 10(1):3–13, 2016.
- [6] Andrew P Bradley. The use of the area under the roc curve in the evaluation of machine learning algorithms. *Pattern recognition*, 30(7):1145–1159, 1997.
- [7] Ozan Caglayan, Pranava Madhyastha, Lucia Specia, and Loïc Barrault. Probing the need for visual context in multimodal machine translation. *arXiv preprint arXiv:1903.08678*, 2019.
- [8] Xinlei Chen, Hao Fang, Tsung-Yi Lin, Ramakrishna Vedantam, Saurabh Gupta, Piotr Dollár, and C Lawrence Zitnick. Microsoft coco captions: Data collection and evaluation server. arXiv preprint arXiv:1504.00325, 2015.
- [9] A. Das, S. Kottur, K. Gupta, A. Singh, D. Yadav, J. M. Moura, Yadav D., D. Parikh, and D. Batra. Visual dialog. In *Proceedings of the IEEE Conference on Computer Vision and Pattern Recognition*, pages 326–335, 2017.
- [10] Thomas Davidson, Debasmita Bhattacharya, and Ingmar Weber. Racial bias in hate speech and abusive language detection datasets. In *Proceedings of ACL*, 2019.
- [11] Thomas Davidson, Dana Warmsley, Michael Macy, and Ingmar Weber. Automated hate speech detection and the problem of offensive language. In *Eleventh international aaai conference on web and social media*, 2017.
- [12] H. De Vries, F. Strub, S. Chandar, O. Pietquin, H. Larochelle, and A. Courville. Guesswhat?! visual object discovery through multi-modal dialogue. In *Proceedings of the IEEE Conference* on Computer Vision and Pattern Recognition, pages 5503–5512, 2017.
- [13] Jean-Benoit Delbrouck and Stéphane Dupont. An empirical study on the effectiveness of images in multimodal neural machine translation. arXiv preprint arXiv:1707.00995, 2017.
- [14] Jacob Devlin, Ming-Wei Chang, Kenton Lee, and Kristina Toutanova. Bert: Pre-training of deep bidirectional transformers for language understanding. arXiv preprint arXiv:1810.04805, 2018.
- [15] Jacob Devlin, Saurabh Gupta, Ross Girshick, Margaret Mitchell, and C Lawrence Zitnick. Exploring nearest neighbor approaches for image captioning. arXiv preprint arXiv:1505.04467, 2015.

- [16] Lucas Dixon, John Li, Jeffrey Sorensen, Nithum Thain, , and Lucy Vasserman. Measuring and mitigating unintended bias in text classification. In *Proceedings of the 2018 AAAI/ACM Conference on AI, Ethics, and Society*, pages 67–73, 2018.
- [17] Desmond Elliott. Adversarial evaluation of multimodal machine translation. In Proceedings of the 2018 Conference on Empirical Methods in Natural Language Processing, pages 2974–2978, 2018.
- [18] Desmond Elliott, Stella Frank, Khalil Sima'an, and Lucia Specia. Multi30k: Multilingual english-german image descriptions. *arXiv:1605.00459*, 2016.
- [19] Paula Fortuna and Sérgio Nunes. A survey on automatic detection of hate speech in text. 51(4), 2018.
- [20] Antigoni Maria Founta, Constantinos Djouvas, Despoina Chatzakou, Ilias Leontiadis, Jeremy Blackburn, Gianluca Stringhini, Athena Vakali, Michael Sirivianos, and Nicolas Kourtellis. Large scale crowdsourcing and characterization of twitter abusive behavior. In *Twelfth International AAAI Conference on Web and Social Media*, 2018.
- [21] I. Gallo, A. Calefati, and S. Nawaz. Multimodal classification fusion in real-world scenarios. In 14th IAPR International Conference on Document Analysis and Recognition (ICDAR), volume 5, pages 36–41, 2017.
- [22] Matt Gardner, Yoav Artzi, Victoria Basmova, Jonathan Berant, Ben Bogin, Sihao Chen, Pradeep Dasigi, Dheeru Dua, Yanai Elazar, Ananth Gottumukkala, et al. Evaluating nlp models via contrast sets. arXiv preprint arXiv:2004.02709, 2020.
- [23] Donald Geman, Stuart Geman, Neil Hallonquist, and Laurent Younes. Visual turing test for computer vision systems. *Proceedings of the National Academy of Sciences*, 112(12):3618–3623, 2015.
- [24] Jennifer Golbeck, Zahra Ashktorab, Rashad O. Banjo, Alexandra Berlinger, Siddharth Bhagwan, Cody Buntain, Paul Cheakalos, Alicia A. Geller, Quint Gergory, Rajesh Kumar Gnanasekaran, Raja Rajan Gunasekaran, Kelly M. Hoffman, Jenny Hottle, Vichita Jienjitlert, Shivika Khare, Ryan Lau, Marianna J. Martindale, Shalmali Naik, Heather L. Nixon, Piyush Ramachandran, Kristine M. Rogers, Lisa Rogers, Meghna Sardana Sarin, Gaurav Shahane, Jayanee Thanki, Priyanka Vengataraman, Zijian Wan, and Derek Michael Wu. A large labeled corpus for online harassment research. In *Proceedings of the 2017 ACM on Web Science Conference*, pages 229–233, 2017.
- [25] Raul Gomez, Jaume Gibert, Lluis Gomez, and Dimosthenis Karatzas. Exploring hate speech detection in multimodal publications. In *The IEEE Winter Conference on Applications of Computer Vision*, pages 1470–1478, 2020.
- [26] Y. Goyal, T. Khot, D. Summers-Stay, D. Batra, and D. Parikh. Making the V in VQA matter: Elevating the role of image understanding in Visual Question Answering. In *Proceedings of the IEEE Conference on Computer Vision and Pattern Recognition*, pages 6904–6913, 2017.
- [27] Danna Gurari, Qing Li, Abigale J Stangl, Anhong Guo, Chi Lin, Kristen Grauman, Jiebo Luo, and Jeffrey P Bigham. Vizwiz grand challenge: Answering visual questions from blind people. In *Proceedings of the IEEE Conference on Computer Vision and Pattern Recognition*, pages 3608–3617, 2018.
- [28] Danna Gurari, Yinan Zhao, Meng Zhang, and Nilavra Bhattacharya. Captioning images taken by people who are blind. *arXiv preprint arXiv:2002.08565*, 2020.
- [29] Kaiming He, Georgia Gkioxari, Piotr Dollár, and Ross Girshick. Mask r-cnn. In *Proceedings of the IEEE international conference on computer vision*, pages 2961–2969, 2017.
- [30] Kaiming He, Xiangyu Zhang, Shaoqing Ren, and Jian Sun. Deep residual learning for image recognition. In *Proceedings of the IEEE conference on computer vision and pattern recognition*, pages 770–778, 2016.

- [31] Homa Hosseinmardi, Sabrina Arredondo Mattson, Rahat Ibn Rafiq, Richard Han, Qin Lv, and Shivakant Mishra. Detection of cyberbullying incidents on the instagram social network. *arXiv:1503.03909*, 2015.
- [32] Ting-Hao Kenneth Huang, Francis Ferraro, Nasrin Mostafazadeh, Ishan Misra, Aishwarya Agrawal, Jacob Devlin, Ross Girshick, Xiaodong He, Pushmeet Kohli, Dhruv Batra, C. Lawrence Zitnick, Devi Parikh, Lucy Vanderwende, Michel Galley, and Margaret Mitchell. Visual storytelling. In *Proceedings of NAACL-HLT*, pages 1233–1239, 2016.
- [33] Drew A Hudson and Christopher D Manning. Gqa: A new dataset for real-world visual reasoning and compositional question answering. *arXiv preprint arXiv:1902.09506*, 2019.
- [34] Z. Hussain, M. Zhang, X. Zhang, K. Ye, C. Thomas, Z. Agha, N. Ong, and A. Kovashka. Automatic understanding of image and video advertisements. pages 1705–1715, 2017.
- [35] Allan Jabri, Armand Joulin, and Laurens Van Der Maaten. Revisiting visual question answering baselines. In *European conference on computer vision*, pages 727–739. Springer, 2016.
- [36] Justin Johnson, Bharath Hariharan, Laurens van der Maaten, Li Fei-Fei, C Lawrence Zitnick, and Ross Girshick. Clevr: A diagnostic dataset for compositional language and elementary visual reasoning. In *Proceedings of the IEEE Conference on Computer Vision and Pattern Recognition*, pages 2901–2910, 2017.
- [37] Armand Joulin, Edouard Grave, Piotr Bojanowski, and Tomas Mikolov. Bag of tricks for efficient text classification. *arXiv preprint arXiv:1607.01759*, 2016.
- [38] Divyansh Kaushik, Eduard Hovy, and Zachary C Lipton. Learning the difference that makes a difference with counterfactually-augmented data. *arXiv preprint arXiv:1909.12434*, 2019.
- [39] S. Kazemzadeh, V. Ordonez, M. Matten, and T. Berg. Referitgame: Referring to objects in photographs of natural scenes. In *Proceedings of the 2014 conference on empirical methods in natural language processing*, pages 787–798, 2014.
- [40] Douwe Kiela, Suvrat Bhooshan, Hamed Firooz, and Davide Testuggine. Supervised multimodal bitransformers for classifying images and text. *arXiv preprint arXiv:1909.02950*, 2019.
- [41] Douwe Kiela, Luana Bulat, Anita L Vero, and Stephen Clark. Virtual embodiment: A scalable long-term strategy for artificial intelligence research. arXiv preprint arXiv:1610.07432, 2016.
- [42] Diederik P Kingma and Jimmy Ba. Adam: A method for stochastic optimization. *arXiv preprint arXiv:1412.6980*, 2014.
- [43] Ranjay Krishna, Yuke Zhu, Oliver Groth, Justin Johnson, Kenji Hata, Joshua Kravitz, Stephanie Chen, Yannis Kalantidis, Li-Jia Li, David A Shamma, et al. Visual genome: Connecting language and vision using crowdsourced dense image annotations. *International Journal of Computer Vision*, 123(1):32–73, 2017.
- [44] J. Kruk, J. Lubin, K. Sikka, X. Lin, D. Jurafsky, and A. Divakaran. Integrating text and image: Determining multimodal document intent in instagram posts. In *Proceedings of EMNLP*, 2019.
- [45] Ritesh Kumar, Atul Kr Ojha, Shervin Malmasi, and Marcos Zampieri. Benchmarking aggression identification in social media. In *Proceedings of the First Workshop on Trolling, Aggression* and Cyberbullying (TRAC-2018), pages 1–11, 2018.
- [46] Liunian Harold Li, Mark Yatskar, Da Yin, Cho-Jui Hsieh, and Kai-Wei Chang. Visualbert: A simple and performant baseline for vision and language. arXiv preprint arXiv:1908.03557, 2019.
- [47] Tsung-Yi Lin, Michael Maire, Serge Belongie, James Hays, Pietro Perona, Deva Ramanan, Piotr Dollár, and C Lawrence Zitnick. Microsoft coco: Common objects in context. In *European conference on computer vision*, pages 740–755. Springer, 2014.
- [48] Ilya Loshchilov and Frank Hutter. Decoupled weight decay regularization. *arXiv preprint arXiv:1711.05101*, 2017.

- [49] Di Lu, Leonardo Neves, Vitor Carvalho, Ning Zhang, and Heng Ji. Visual attention model for name tagging in multimodal social media. In *Proceedings of ACL*, pages 1990–1999, 2018.
- [50] Jiasen Lu, Dhruv Batra, Devi Parikh, and Stefan Lee. Vilbert: Pretraining task-agnostic visiolinguistic representations for vision-and-language tasks. arXiv preprint arXiv:1908.02265, 2019.
- [51] Jerry Ma and Denis Yarats. On the adequacy of untuned warmup for adaptive optimization. *arXiv preprint arXiv:1910.04209*, 2019.
- [52] Y. Ma, Z. Xiang, Q. Du, and W. Fan. Effects of user-provided photos on hotel review helpfulness: An analytical approach with deep leaning. *International Journal of Hospitality Management*, 71:120–131, 2018.
- [53] S Malmasi and M Zampieri. Detecting hate speech in social media. arXiv:1712.06427, 2017.
- [54] Shervin Malmasi and Marcos Zampieri. Challenges in discriminating profanity from hate speech. Journal of Experimental & Theoretical Artificial Intelligence, 30(2):187–202, 2018.
- [55] Mary L McHugh. Interrater reliability: the kappa statistic. Biochemia medica: Biochemia medica, 22(3):276–282, 2012.
- [56] A. Mogadala, M. Kalimuthu, and D. Klakow. Trends in integration of vision and language research: A survey of tasks, datasets, and methods. arXiv:1907.09358, 2019.
- [57] C. C. Park and G. Kim. Expressing an image stream with a sequence of natural sentences. In Advances in neural information processing systems, pages 73–81, 2015.
- [58] Adam Paszke, Sam Gross, Francisco Massa, Adam Lerer, James Bradbury, Gregory Chanan, Trevor Killeen, Zeming Lin, Natalia Gimelshein, Luca Antiga, et al. Pytorch: An imperative style, high-performance deep learning library. In *Advances in Neural Information Processing Systems*, pages 8024–8035, 2019.
- [59] Arnau Ramisa. Multimodal news article analysis. In Proceedings of the Twenty-Sixth International Joint Conference on Artificial Intelligence, pages 5136–5140, 2017.
- [60] Shaoqing Ren, Kaiming He, Ross Girshick, and Jian Sun. Faster r-cnn: Towards real-time object detection with region proposal networks. In Advances in neural information processing systems, pages 91–99, 2015.
- [61] M. H. Ribeiro, P. H. Calais, Y. A. Santos, V. A. Almeida, and W. Meira Jr. Characterizing and detecting hateful users on twitter. In *Twelfth International AAAI Conference on Web and Social Media*, 2018.
- [62] Benet Oriol Sabat, Cristian Canton Ferrer, and Xavier Giro i Nieto. Hate speech in pixels: Detection of offensive memes towards automatic moderation. arXiv preprint 1910.02334, 2019.
- [63] Maarten Sap, Dallas Card, Saadia Gabriela, Yejin Choi, and Noah A. Smith. The risk of racial bias in hate speech detection. In *Proceedings of ACL*, pages 1668–1678, 2019.
- [64] Manolis Savva, Abhishek Kadian, Oleksandr Maksymets, Yili Zhao, Erik Wijmans, Bhavana Jain, Julian Straub, Jia Liu, Vladlen Koltun, Jitendra Malik, et al. Habitat: A platform for embodied ai research. In *Proceedings of the IEEE International Conference on Computer Vision*, pages 9339–9347, 2019.
- [65] Anna Schmidt and Michael Wiegand. A survey on hate speech detection using natural language processing. 2017.
- [66] Piyush Sharma, Nan Ding, Sebastian Goodman, and Radu Soricut. Conceptual captions: A cleaned, hypernymed, image alt-text dataset for automatic image captioning. In *Proceedings of* the 56th Annual Meeting of the Association for Computational Linguistics (Volume 1: Long Papers), pages 2556–2565, 2018.
- [67] Kai Shu, Amy Sliva, Suhang Wang, Jiliang Tang, and Huan Liu. Fake news detection on social media: A data mining perspective. arxiv:1708.01967, 2017.

- [68] Oleksii Sidorov, Ronghang Hu, Marcus Rohrbach, and Amanpreet Singh. Textcaps: a dataset for image captioning with reading comprehension. *arXiv preprint arXiv:2003.12462*, 2020.
- [69] Amanpreet Singh, Vedanuj Goswami, Vivek Natarajan, Yu Jiang, Xinlei Chen, Meet Shah, Marcus Rohrbach, Dhruv Batra, and Devi Parikh. Pythia-a platform for vision & language research. In *SysML Workshop, NeurIPS*, volume 2018, 2018.
- [70] Amanpreet Singh, Vedanuj Goswami, and Devi Parikh. Are we pretraining it right? digging deeper into visio-linguistic pretraining. *arXiv preprint arXiv:2004.08744*, 2020.
- [71] Amanpreet Singh, Vivek Natarajan, Meet Shah, Yu Jiang, Xinlei Chen, Dhruv Batra, Devi Parikh, and Marcus Rohrbach. Towards vqa models that can read. In *Proceedings of the IEEE Conference on Computer Vision and Pattern Recognition*, pages 8317–8326, 2019.
- [72] Vivek K. Singh, Souvick Ghosh, and Christin Jose. Toward multimodal cyberbullying detection. In Proceedings of the 2017 CHI Conference Extended Abstracts on Human Factors in Computing Systems, pages 2090–2099, 2017.
- [73] M. Soleymani, D. Garcia, B. Jou, B. Schuller, S. F. Chang, and M. Pantic. A survey of multimodal sentiment analysis. *Image and Vision Computing*, 65:3–14, 2017.
- [74] L. Specia, S. Frank, K. Sima'an, and D. Elliott. A shared task on multimodal machine translation and crosslingual image description. In *Proceedings of the First Conference on Machine Translation: Volume 2, Shared Task Papers*, 2016.
- [75] Alane Suhr, Stephanie Zhou, Ally Zhang, Iris Zhang, Huajun Bai, and Yoav Artzi. A corpus for reasoning about natural language grounded in photographs. arXiv preprint arXiv:1811.00491, 2018.
- [76] Bart Thomee, David A Shamma, Gerald Friedland, Benjamin Elizalde, Karl Ni, Douglas Poland, Damian Borth, and Li-Jia Li. Yfcc100m: The new data in multimedia research. arXiv preprint arXiv:1503.01817, 2015.
- [77] Ramakrishna Vedantam, C. Lawrence Zitnick, and Devi Parikh. Cider: Consensus-based image description evaluation. In *The IEEE Conference on Computer Vision and Pattern Recognition* (CVPR), June 2015.
- [78] Prashanth Vijayaraghavan, Hugo Larochelle, and Deb Roy. Interpretable multi-modal hate speech detection. In *AI for Social Good Workshop at the International Conference on Machine Learning*, 2019.
- [79] Hoa Trong Vu, Claudio Greco, Aliia Erofeeva, Somayeh Jafaritazehjan, Guido Linders, Marc Tanti, Alberto Testoni, Raffaella Bernardi, and Albert Gatt. Grounded textual entailment. arXiv preprint arXiv:1806.05645, 2018.
- [80] Xin Wang, Devinder Kumar, Nicolas Thome, Matthieu Cord, and Frederic Precioso. Recipe recognition with large multimodal food dataset. In 2015 IEEE International Conference on Multimedia & Expo Workshops (ICMEW), pages 1–6. IEEE, 2015.
- [81] Z. Waseem, T. Davidson, D. Warmsley, and I. Weber. Understanding abuse: A typology of abusive language detection subtasks. 2017.
- [82] Z. Waseem and D. Hovy. Hateful symbols or hateful people? predictive features for hate speech detection on twitter. pages 88–93, 2016.
- [83] Zeerak Waseem. Are you a racist or am I seeing things? annotator influence on hate speech detection on twitter. In *Proceedings of the First Workshop on NLP and Computational Social Science*, pages 138–142, 2016.
- [84] Thomas Wolf, Lysandre Debut, Victor Sanh, Julien Chaumond, Clement Delangue, Anthony Moi, Pierric Cistac, Tim Rault, Rémi Louf, Morgan Funtowicz, et al. Transformers: State-ofthe-art natural language processing. arXiv preprint arXiv:1910.03771, 2019.
- [85] Ning Xie, Farley Lai, Derek Doran, and Asim Kadav. Visual entailment: A novel task for fine-grained image understanding. arXiv preprint arXiv:1901.06706, 2019.

- [86] Saining Xie, Ross Girshick, Piotr Dollár, Zhuowen Tu, and Kaiming He. Aggregated residual transformations for deep neural networks. arXiv preprint arXiv:1611.05431, 2016.
- [87] Fan Yang, Xiaochang Peng, Gargi Ghosh, Reshef Shilon, Hao Ma, Eider Moore, and Goran Predovic. Exploring deep multimodal fusion of text and photo for hate speech classification. In Proceedings of the Third Workshop on Abusive Language Online, pages 11–18, 2019.
- [88] Peter Young, Alice Lai, Micah Hodosh, and Julia Hockenmaier. From image descriptions to visual denotations: New similarity metrics for semantic inference over event descriptions. *Transactions of the Association for Computational Linguistics*, 2:67–78, 2014.
- [89] J. Yu and J. Jiang. Adapting bert for target-oriented multimodal sentiment classification. In *Proceedings of the 28th International Joint Conference on Artificial Intelligence*, pages 5408–5414, 2019.
- [90] T. Zahavy, A. Magnani, A. Krishnan, and S. Mannor. Is a picture worth a thousand words? a deep multi-modal fusion architecture for product classification in e-commerce. arXiv:1611.09534, 2016.
- [91] R. Zellers, Y. Bisk, A. Farhadi, and Y. Choi. pages 6720–6731, 2019.
- [92] Mingda Zhang, Rebecca Hwa, and Adriana Kovashka. Equal but not the same: Understanding the implicit relationship between persuasive images and text. *arxiv*:1807.08205, 2018.
- [93] Haoti Zhong, Hao Li, Anna Squicciarini, Sarah Rajtmajer, Christopher Griffin, David Miller, and Cornelia Caragea. Content-driven detection of cyberbullying on the instagram social network. In Proceedings of the Twenty-Fifth International Joint Conference on Artificial Intelligence, pages 3952–3958, 2016.
- [94] Bolei Zhou, Yuandong Tian, Sainbayar Sukhbaatar, Arthur Szlam, and Rob Fergus. Simple baseline for visual question answering. *arXiv preprint arXiv:1512.02167*, 2015.

	HyperParam					
Model	Batch Size	Peak LR	Total Parameters	Classifier Layers	Text Encoder	Image Encoder
Image-Grid	32	1e-5	60312642	2	N/A	ResNet-152
Image-Region	64	5e-5	6365186	1	N/A	FasterRCNN
Text BERT	128	5e-5	110668034	2	BERT	N/A
Late Fusion	64	5e-5	170980676	2	BERT	ResNet-152
Concat BERT	256	1e-5	170384706	2	BERT	ResNet-152
MMBT-Grid	32	1e-5	169793346	1	BERT	ResNet-152
MMBT-Region	32	5e-5	115845890	1	BERT	FasterRCNN
ViLBERT	32	1e-5	247780354	2	BERT	FasterRCNN
Visual BERT	128	5e-5	112044290	2	BERT	FasterRCNN
ViLBERT CC	32	1e-5	247780354	2	BERT	FasterRCNN
Visual BERT COCO	64	5e-5	112044290	2	BERT	FasterRCNN

A Implementation Details & Hyperparameters

Table 2: Hyperparameters used for different models.

In Table 2, we list out the different hyperparameter settings for our experiments. The exact reproduction details and scripts for the experiments are available with code. Grid search was performed on batch size, learning rate and maximum number of updates to find the best hyperparameter configuration. While batch size and learning rate differ based on the model as shown in Table A, we found 22000 updates as best performing. The models were evaluated at an interval of 500 updates on the dev set and the model with best AUROC was taken as the final model to be evaluated on test set. We use weighted Adam [42, 48] with cosine learning rate schedule and fixed 2000 warmup steps [51] for optimization without gradient clipping. The ϵ , β_1 and β_2 for Adam is set to 1e–8, 0.9 and 0.98 respectively. The models were implemented in PyTorch [58] using MMF [69]. We trained all of the models on 2 nodes each containing 8 V100 GPUs in a distributed setup.

For ViLBERT, we use the default setting of 6 and 12 TRM blocks for the visual and linguistic streams respectively and use the original weights pretrained on Conceptual Captions [66] provided with [50]. For VisualBERT, we follow [46] and use 12 TRM blocks and use COCO [47] pretrained weights provided with [70]. The hidden size for textual stream TRM blocks is set to 768 and for visual stream is set to 1024. The dropout value for linear and attention layers is set to 0.1 in TRM blocks. The dropout for classifier MLP layers is set to 0.5. For BERT text encoder, we use pretrained BERT base uncased weights provided in the Transformers library [84]. For region features from Faster RCNN, we use features from fc6 layer and fine-tune the weights for fc7 layer. We fine-tune all models fully end-to-end without freezing anything regardless of whether model was pretrained or not.

B Textual and Visual Lexical Statistics

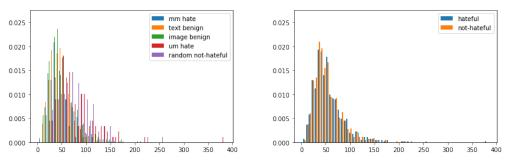


Figure 4: Histograms, normalized, of text length by type (left) and by class (right).

In this section, we analyze the lexical (word-level) statistics of the dataset. Figure 4 shows the token count distribution, broken down by binary hatefulness label, as well as by category (multimodal hate, unimodal hate, etc). We also analyze the frequency of words for different classes in the test set. Table 3 shows the top 10 most-frequent words by class and their normalized frequency. We observe that certain words used in dehumanizing based on gender (e.g. equating women with "dishwashers"

mm hate	um hate	text benign	image benign	not-hateful
like (0.05)	people (0.14)	like (0.05)	like (0.06)	want (0.08)
white (0.04)	like (0.07)	love (0.05)	dishwasher (0.05)	think (0.05)
people (0.04)	get (0.07)	people (0.05)	one (0.05)	get (0.05)
black (0.04)	i'm (0.05)	day (0.04)	get (0.04)	know (0.05)
get (0.04)	muslims (0.05)	time (0.04)	i'm (0.04)	people (0.05)
one (0.04)	black (0.05)	one (0.04)	way (0.03)	like (0.05)
dishwasher (0.03)	white (0.05)	take (0.03)	white (0.03)	take (0.04)
i'm (0.03)	us (0.03)	world (0.03)	islam (0.03)	always (0.04)
know (0.03)	america (0.03)	man (0.02)	black (0.03)	say (0.04)
back (0.02)	go (0.03)	look (0.02)	gas (0.03)	trump (0.04)

Table 3: Textual lexical analysis: Most frequent non-stopwords in the combined dev and test sets.

mm hate	um hate	text benign	image benign	not-hateful
person (3.43)	person (2.27)	person (3.33)	person (2.13)	person (2.11)
tie (0.16)	tie (0.21)	tie (0.18)	bird (0.16)	tie (0.23)
car (0.10)	cell phone (0.08)	dog (0.12)	chair (0.12)	cup (0.12)
chair (0.10)	dog (0.07)	book (0.12)	book (0.11)	chair (0.09)
book (0.07)	car (0.07)	car (0.11)	car (0.09)	car (0.07)
dog (0.07)	bird (0.06)	chair (0.08)	cup (0.08)	cell phone (0.06)
cell phone (0.05)	chair (0.05)	sheep (0.05)	dog (0.08)	dog (0.05)
handbag (0.05)	tennis racket (0.05)	cell phone (0.05)	bowl (0.08)	bottle (0.03)
sheep (0.04)	cat (0.03)	bottle (0.04)	sheep (0.08)	bed (0.03)
bottle (0.04)	cup (0.03)	knife (0.04)	bottle (0.07)	teddy bear (0.03)

Table 4: Visual lexical analysis: Most frequent Mask-RCNN labels in the combined dev and test sets.

or "sandwich makers") and colors ("black" and "white") are frequent. Note that these are also frequent in the benign image confounder category, meaning that these words are not necessarily directly predictive of the label. In unimodal hate (which is almost always text-only), we observe that the language is stronger and often targets religious groups.

Shedding light on the properties of the visual modality, rather than the text, is more difficult. We do the same analysis but this time for bounding box labels from Mask R-CNN [29]. The results are in Table 4. Aside from the fact that these systems appear quite biased, we find that the dataset seems relatively evenly balanced across different properties and objects.

C Hate Categories and Types of Attack

C.1 Hate Categories

According to the definition in Section 2.1, hate speech is defined using the characteristics of certain protected categories. That is, creators and distributors of hateful memes aim to incite hatred, enmity or humiliation of groups of people based on the grounds of gender, nationality, etc. and if that group falls in one of the protected categories, it constitutes hate speech under our definition. We analyzed the dev set based on these protected categories. In our analysis, we identified nine such protected categories as listed in Table 5 (right). One meme can attack multiple protected categories. We observe that race and religion-based hate are the most prevalent. Note that this set of protected categories is by no means complete or exhaustive, but it is useful to get a better sense of the dataset properties.

C.2 Types of Attack

Hateful memes employ different types of attacks for different protected categories. In our analysis, we classified these attack types into different classes, together with a catch-all "other" class. One of the major types of attack is dehumanization, in which groups of people are compared with non-human things, such as animals or objects. We break this down into different types of dehumanization found

Hate speech type	%
Comparison to animal	4.0
Comparison to object	9.2
Comparison w criminals	17.2
Exclusion	4.0
Expressing Disgust/Contempt	6.8
Mental/physical inferiority	7.2
Mocking disability	6.0
Mocking hate crime	14.0
Negative stereotypes	15.6
Other	4.4
Use of slur	2.0
Violent speech	9.6

Protected category	%
Race or Ethnicity	47.1
Religion	39.3
Sexual Orientation	4.9
Gender	14.8
Gender Identity	4.1
Disability or Disease	8.2
Nationality	9.8
Immigration Status	6.1
Socioeconomic Class	0.4

Table 5: Annotation by hate speech type and protected category of the dev set. Multiple labels can apply per meme so percentages do not sum to 100.

in the data. Attack types are exclusive (only one per meme) and their frequencies are listed in Table 5 (left). Our findings show that the types of attack are broadly distributed, with comparison with criminals (e.g. terrorists), negative stereotypes (e.g. saying that certain demographics are sexually attracted to children/animals) and mocking hate crimes (e.g. the holocaust) being the most frequent categories. Again, note that this set of attack types is by no means complete or exhaustive, but it helps us understand what types of attack a classifier needs to detect if it is to be successful on the task.