Bayesian longitudinal models for exploring European sardine fishing in the Mediterranean Sea

Gabriel Calvo

Departament d'Estadística i Investigació Operativa, Universitat de València, Burjassot, Valencia, Spain

Carmen Armero

Departament d'Estadística i Investigació Operativa, Universitat de València, Burjassot, Valencia, Spain

Maria Grazia Pennino

Instituto Español de Oceanografía, Centro Oceanográfico de Vigo, Vigo, Pontevedra, Spain

Luigi Spezia Biomathematics & Statistics Scotland, Aberdeen, UK

Abstract

In the Mediterranean Sea, catches are dominated by small pelagic fish, representing nearly the 49% of the total harvest. Among them, the European sardine (Sardina pilchardus) is one of the most commercially important species showing high over-exploitation rates in recent last years. In this study we analysed the European sardine landings in the Mediterranean Sea from 1970 to 2014. We made use of Bayesian longitudinal linear mixed models in order to assess differences in the temporal evolution of fishing between and within countries. Furthermore, we modelled the subsequent joint evolution of artisanal and industrial fisheries. Overall results confirmed that Mediterranean fishery time series were highly diverse along their dynamics and this heterogeneity was persistent throughout the time. In addition, results highlighted a positive relationship between the two types of fishing.

Keywords: Fishery impact, Joint longitudinal models, Linear mixed models, Overfishing

Email address: gabriel.calvo@uv.es (Gabriel Calvo)

1. Introduction

Small pelagic fish species have been proven to be key elements of the Mediterranean pelagic ecosystem due to their high bulk biomass at the mid-trophic level, which provides an important energy connection between the lower and upper trophic levels [1]. Indeed, historically they have shown to be essential in the coupling between the pelagic and the demersal environment, as they are prey for pelagic predators such as tuna [2], cetaceans [3], pelagic birds [4] and demersal predators such as hakes [5]. Fluctuations in populations of small pelagics can therefore have serious ecological and socio-economic consequences. For this reason, understanding their underlying mechanisms is extremely important [6]. The population dynamics of these species could be strongly influenced by natural environmental fluctuations (bottom-up control) and mortality (top-down control) [7]. In particular, overfishing has also been identified as a key factor in the collapse of several populations of small pelagics, often in combination with environmental fluctuations and under a global climate change context [8].

Small pelagic fishes usually live in dense shoals, making gear such as mid-water pelagic trawls and purse seines particularly efficient for their capture. Indeed, in the Mediterranean sea, catches are dominated by small pelagics, representing nearly 49% of the harvest [9]. Among them, the European sardine (*Sardina pilchardus*, Walbaum, 1792) is one of the most commercial species, and is the third species, after the European hake (*Merluccius merluccius*) and the red mullet (*Mullus barbatus*). Furthermore it has shown the highest over-exploitation rates in the last years [10].

At regional level, strong declines in sardine landings have been reported in different Mediterranean areas [11]. Causes of these recent declines have been related to high fishing impact, competition between pelagic organisms or ecosystem effects [12, 13, 14].

However, no study has been performed to assess sardine landings dynamics at large- e.g. basinscale. Although working at fine scale and regional level (e.g. Mediterranean eco-regions or subareas) has several advantages, large-scale analysis are essential to provide a broader perspective of nonlocalized drivers of fisheries where sardine fish stocks are shared among countries, and to reduce the bias of landings misallocation [15]. Mediterranean fisheries are highly diverse and geographically varied, not only because of the existence of different marine environments, but also because of different socio-economic situations, and fisheries status [16]. The heterogeneity between countries can be investigated through study of the behavior of fishery exploitation across different Mediterranean countries. Within this context, in this study we analyse the European sardine landings in the Mediterranean Sea from 1970 to 2014. We make use of Bayesian longitudinal linear mixed models in order to assess differences in the temporal evolution of fishing between and within countries. Furthermore, we model the subsequent joint evolution of artisanal and industrial fisheries which are defined in terms of small-scale and large-scale commercial fisheries, respectively [17].

2. Material and methods

2.1. European sardine fishing

Landing data (tonnes) of the European sardine caught by Mediterranean countries were extracted from Sea Around Us (www.seaaroundus.org) from 1970 to 2014. Countries participating in the study are Albania, Algeria, Bosnia and Herzegovina, Croatia, France, Greece, Italy, Montenegro, Morocco, Slovenia, Spain and Turkey. Data from countries recognized as sovereign from 2010 by the international community (Bosnia and Herzegovina, Croatia, Montenegro, and Slovenia) were imputed from 1950-2010 [17] based on information from Exclusive Economic Zones (EEZ), which was linked to these countries after reconstructing data by means of several sources. Despite the fact that the original data set also included subsistence and recreational landings, data from artisanal and industrial fisheries were only used in this study because it is only focused on commercial fisheries. Finally, a logarithmic transformation was applied to the landing data in order to approach the normality assumption.

2.2. Modelling European sardine landings

The term longitudinal data is generally used to indicate that each subject of the sample is measured repeatedly on the same outcome at several points in time. The main objective in this type of study is to detect and analyse general patterns of the temporal evolution of the target population as well as relevant individual characteristics. For this reason, each Mediterranean country was considered as an annually observed individual. Annual European sardine landings formed a time series (1970 to 2014) for each country.

The assumption that all the information about the response variable is generated by a function common to all individuals of the target population is not realistic in longitudinal designs. Ignoring individual heterogeneity among individuals, in this case the countries, could lead to inconsistent and inefficient estimates of the parameters of interest [18]. As a result, our longitudinal models include not only general population information and measurement error terms [19] but also random effects to account for specific country characteristics. Statistical estimation is carried out within the Bayesian inferential framework. Consequently, we assume a conception of the probability that allows us to assign probability distributions to all unknown quantities. The posterior distribution for the relevant parameters, hyperparameters and random effects contains all available information of the problem. This distribution was approximated in all modelling via the JAGS software [20] through Markov chain Monte Carlo (MCMC) sampling.

The content of this paper involved the construction and assessment of: (1) a longitudinal mixed model to assess the temporal dynamic of the total European sardine landings by country, and (2) a joint longitudinal mixed model to assess the temporal dynamic of the sardine landings by country with regard to the type of fisheries, industrial and artisanal.

2.2.1. A longitudinal model for the total European sardine landings

Let Y_{it} be the logarithm of total tonnage of sardines caught in country *i* during year *t*, $t = 0, \ldots, T - 1$. Calendar time is the natural time scale of the study and time zero (t = 0) is the first year of the study (i.e. 1970).

We considered a Bayesian linear mixed-effects models that expresses the conditional distribution of the random variable Y_{it} in terms of the normal distribution $N(\beta_0 + b_{0i} + b_{1i}t, \sigma^2)$ whose mean includes a common intercept (β_0) and two specific terms associated with the individual characteristics of the countries: a random effect associated with the intercept (b_{0i}) and a random effect for the slope (b_{i1}). This model is homoscedastic: the conditional variance σ^2 is the same for all countries and remains constant over time. Random effects are assumed conditionally independent and normally distributed. In particular, $\mathbf{b}_i = (b_{0i}, b_{1i})$, where $f(b_{0i}|\sigma_0^2) = N(0, \sigma_0^2)$ and $f(b_{1i}|\sigma_1^2) = N(0, \sigma_1^2)$.

We propose a Bayesian inferential process which gives the maximum prominence to the data. We assume a non-informative prior scenario, with prior independence, and select a normal distribution with large standard deviation for the common regression coefficient $\pi(\beta_0) = N(0, 10^2)$, and uniform distributions for all standard deviation terms $\pi(\sigma) = \pi(\sigma_0) = \pi(\sigma_1) = U(0, 10)$.

2.2.2. A joint longitudinal model for the industrial and artisanal European sardine landings

We also propose a Bayesian joint longitudinal model for analysing the dynamic behaviour and relationships of the European sardine landings caught by artisanal or industrial fisheries. Let $Y_{it}^{(I)}$ and $Y_{it}^{(A)}$ be the landing of the European sardine caught by artisanal and industrial fishery in the country *i* during year *t*, respectively.

We assume a Bayesian share-parameter model to jointly model both processes [21, 22] that uses the random effects to generate an association structure between both longitudinal measures. To this effect, the joint distribution of $Y_{it}^{(I)}$, $Y_{it}^{(A)}$, parameters and hyperparameters θ , and random effects for country *i* can be expressed as:

$$\begin{split} f(y_{it}^{(I)}, y_{it}^{(A)}, \boldsymbol{\theta}, \boldsymbol{b}_i) &= f(y_{it}^{(I)}, y_{it}^{(A)} | \boldsymbol{\theta}, \boldsymbol{b}_i) f(\boldsymbol{b}_i | \boldsymbol{\theta}) \pi(\boldsymbol{\theta}) \\ &= f(y_{it}^{(I)} | \boldsymbol{\theta}, \boldsymbol{b}_i^{(I)}) f(y_{it}^{(A)} | \boldsymbol{\theta}, \boldsymbol{b}_i^{(A)}) f(\boldsymbol{b}_i | \boldsymbol{\theta}) \pi(\boldsymbol{\theta}), \end{split}$$

where

$$f(y_{it}^{(I)}|\boldsymbol{\theta}, \boldsymbol{b}_{i}^{(I)}) = N(\beta_{0}^{(I)} + b_{0i}^{(I)} + b_{1i}^{(I)}t, \sigma^{2}),$$

$$f(y_{it}^{(A)}|\boldsymbol{\theta}, \boldsymbol{b}_{i}^{(A)}) = N(\beta_{0}^{(A)} + b_{0i}^{(A)} + b_{1i}^{(A)}t, \sigma^{2}).$$
(1)

The random effects vector for country *i* can be divided in two subvectors, $\mathbf{b}_i = (\mathbf{b}_i^{(I)}, \mathbf{b}_i^{(A)})$ corresponding to the industrial and artisanal fishing, respectively. In addition, we impose a structure of association between the random effects associated with the industrial and artisanal fishing, $f(b_{0i}^{(I)}, b_{0i}^{(A)} | \Sigma_0) = N(0, \Sigma_0)$ and $f(b_{1i}^{(I)}, b_{1i}^{(A)} | \Sigma_1) = N(0, \Sigma_1)$, with variance - covariance matrices given by

$$\Sigma_{0} = \begin{pmatrix} \sigma_{0}^{(I)^{2}} & \rho_{0}\sigma_{0}^{(I)}\sigma_{0}^{(A)} \\ \rho_{0}\sigma_{0}^{(I)}\sigma_{0}^{(A)} & \sigma_{0}^{(A)^{2}} \end{pmatrix}, \quad \Sigma_{1} = \begin{pmatrix} \sigma_{1}^{(I)^{2}} & \rho_{1}\sigma_{1}^{(I)}\sigma_{1}^{(A)} \\ \rho_{1}\sigma_{1}^{(I)}\sigma_{1}^{(A)} & \sigma_{1}^{(A)^{2}} \end{pmatrix}$$

The inferential process is developed using the same prior distributions set before for the total amount of European sardine landing caught, with the addition of a uniform prior for the correlations: $\pi(\rho_0) = \pi(\rho_1) = U(-1, 1).$

3. Results

Top graph of Figure 1 shows the spaghetti plot (data for each country connected across time [Hedeker and Gibbons, 2006]) of the total amount of sardines caught, on a logarithmic scale, from 1970 to 2014 in all the countries in the study. Middle and bottom graphs of Figure 1 are the subsequent plots for industrial and artisanal fishing, respectively. Note that not all countries have

both types of fisheries (Bosnia and Herzegovina has no registered industrial fisheries and Albania and Spain have no artisanal fisheries).

Overall, the graphs show a very similar behaviour: the amount of fish caught at the beginning of the study is very different among the countries which, in most of the cases, exhibit an evident linear trend. Artisanal fisheries generally catch less sardines than industrial fisheries, which seem to experience more stable dynamic patterns. Bosnia and Herzegovina is the country that fishes the least sardines. It only reports industrial fishing but has experienced a notable expansion in the most recent years. Turkey also increased fishing significantly between the 70s and the 90s, and it is currently, along with Algeria, Croatia, Greece and Spain, has one of the largest sardine fisheries. France and Slovenia have lowered their catches in recent years.

3.1. A longitudinal model for the total European sardine landings

Table 1 shows the approximate posterior mean, standard deviation and 0.025 and 0.975-quantiles for the parameters of the model. Random effects are very relevant in the estimated model. The posterior mean associated with the standard deviation σ_0 of the random intercept is relatively high, indicating a great variability in the amount of fishing in the countries at the beginning of the study. The posterior mean of the standard deviation of the random slopes, σ_1 , has a small value but results in large variations when we leave the logarithmic scale and the study time increases. These results highlight the fact that each country shows a particular pattern in the evolution of the European sardine landings dynamic, especially in the early years of the study.

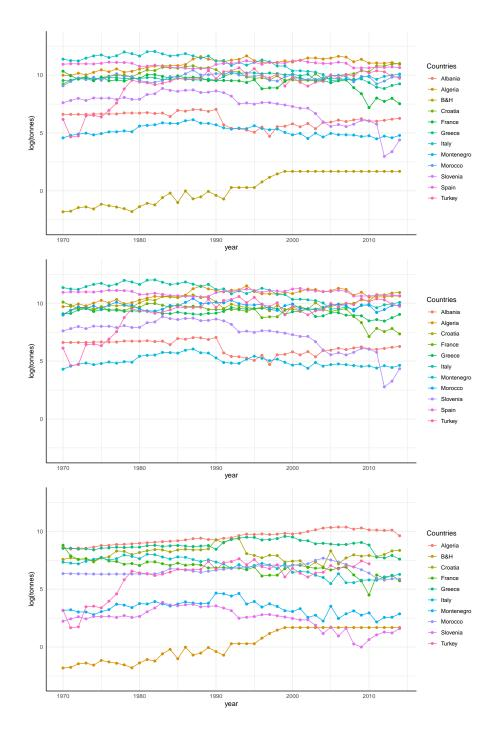


Figure 1: Annual log tons of European sardine (*Sardina pilchardus*) per country, from 1970 to 2014. From top to bottom: total, industrial, and artisanal fishing.

	Total fishing					
	mean	sd	$q_{0.025}$	$q_{0.975}$		
β_0	8.098	1.260	5.619	10.446		
σ	0.541	0.017	0.510	0.574		
σ_0	4.234	1.028	2.723	6.598		
σ_1	0.054	0.014	0.035	0.089		

Table 1: Posterior summaries for the parameters of the longitudinal linear mixed model for the total amount of European sardine (*Sardina pilchardus*) caught.

Figure 2 shows an approximate posterior 95 % credible interval for the random intercept and slope effects associated with each country. In the case of the random intercepts, we can see that Spain and Italy have positive intervals which means that both countries are above the starting point average (Figure 2). On the other hand, Bosnia and Herzegovina and Montenegro (with imputed data before their international recognition in 2010) are the only countries whose credible interval is entirely negative so their starting point are the lowest. The rest of the countries have values quite close to the general mean at the beginning of the study (Figure 2).

Posterior credible intervals for the random slope associated with each country make evident the temporal evolution in the European sardine fisheries of Mediterranean countries. Countries with 95 % credible intervals completely positive indicate an increasing catch while completely negative intervals indicate the opposite pattern. Otherwise, the dynamic is considered stable. Accordingly, countries such as Algeria, Bosnia and Herzegovina and Turkey exhibit positive trends. On the other hand, Albania, France, Italy, Montenegro and Slovenia show decreasing patterns and Croatia, Greece, Morocco and Spain quite stable.

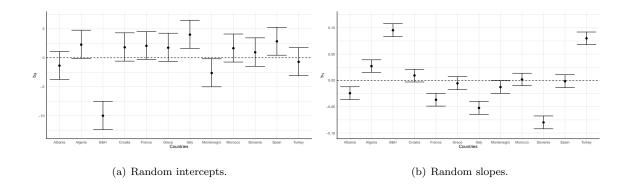


Figure 2: Posterior 95 % credible intervals for the random intercepts and the slope effects by country for the total European sardine (*Sardina pilchardus*) landings model.

3.2. A joint longitudinal model for the industrial and artisanal European sardine landings

Table 2 summarizes the approximate mean, standard deviation and 0.025 and 0.975 quantiles for the posterior distribution for the parameters of the joint model. The mean of the common intercept associated with industrial fishing is greater than the subsequent for artisanal and therefore the industrial activity was bigger than the artisanal one in the 70s, the beginning of the period of the study. Random effects are again relevant, with similar results to those obtained for the longitudinal model that accounted for the total landings. However, standard deviation parameters for random effects in the artisanal fishing variable are higher than those which are associated with the industrial fishing variable, especially the random effects associated with the intercept. This indicates a greater disparity between countries in artisanal fisheries than in industrial fisheries in the early years of the study.

Results for the correlation parameters provide interesting information: the posterior mean for ρ_0 and ρ_1 are 0.673 and 0.900, respectively. That points to a positive correlation between industrial and artisanal country random effects, especially for random slopes that show stronger correlation. This fact indicates a relevant synergy relationship between both types of fishing. The credibility interval of ρ_0 , (-0.029, 0.946), is not very informative, but provides evidence for a positive relationship between both intercept random effects.

	Artisanal and industrial fishing				
	mean	sd	$q_{0.025}$	$q_{0.975}$	
$\beta_0^{(I)}$	8.731	0.875	6.893	10.497	
$\beta_0^{(A)}$	5.651	1.208	3.299	8.201	
σ	0.565	0.014	0.538	0.592	
$\sigma_0^{(I)}$	2.648	0.786	1.563	4.536	
$\sigma_0^{(A)}$	3.823	1.014	2.388	6.307	
$\sigma_1^{(I)}$	0.051	0.013	0.032	0.081	
$\sigma_1^{(A)}$	0.052	0.012	0.034	0.081	
$ ho_0$	0.673	0.258	-0.029	0.946	
ρ_1	0.900	0.097	0.629	0.988	

Table 2: Posterior summaries for the joint model for the amount of industrial (I) and artisanal (A) European sardine (Sardine pilchardus) fishing

Figure 3 shows the posterior mean of the artisanal and industrial random effects (Figure 3a and 3b for the intercepts and the slopes, respectively) of the countries that have both types of fishing: Algeria, Croatia, France, Greece, Italy, Montenegro, Morocco, Slovenia and Turkey. In both figures, the dashed line is the identity function. As a result, a country above the bisector means that its random effect associated with the industrial fishing is greater than the one for the artisanal fishing.

Figure 3a shows a positive but weak trend. Slovenia is the country that disagrees most with the general trend of the other countries. On the other hand, the starting points of Morocco and Turkey have identical values for both types of fishing. Figure 3b shows a strong positive association between the random slopes associated with each country for the two types of fishing considered $(b_{1i}^{(I)})$ and $b_{1i}^{(A)}$ in equation (1)). This graph perfectly illustrates the dynamic of positive synergy between both types of fishing in the countries of the study. Again, Slovenia's behaviour is somewhat of an outlier. We now observe that its specificity associated with industrial fisheries is a little lower than expected in relation to its artisanal component. This situation might be due to its special behaviour at the beginning of the study.

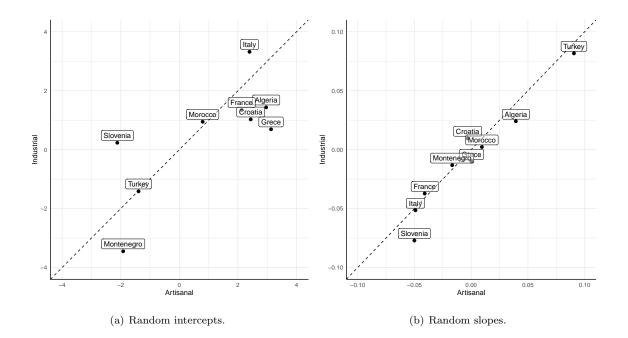


Figure 3: Industrial vs. Artisanal fishing. Approximate posterior mean of the random effects parameters from the joint model: (a) Random intercepts and (b) random trends.

4. Discussion

We have presented a two-model approach to assess the temporal evolution of the European sardine landings in the Mediterranean countries from 1970 to 2014. We first provided a general overview on the fisheries, and secondly focused on a comparison between industrial and artisanal fisheries. Both models dealt with general patterns as well as individual characteristics of the countries in the study.

Overall results confirmed that Mediterranean fisheries were highly diverse from the beginning of the time series and this heterogeneity still remains over time. This general result is in agreement with a recent study that analyzed the convergence of the Mediterranean countries in terms of several ecological indicators (i.e. Marine Trophic Index, Fishing in Balance Index and Expansion Factor) during 1950-2010 [16], showing strong temporal persistence in their fishery behaviours. The fact that Mediterranean fisheries are composed by a large number of small vessels operating in very local fisheries, with diverse cultural, social and economic characteristics, sharing the same resources, is recognised as the major challenge towards a sustainable management [23].

At country level, interestingly, although Bosnia and Herzegovina is the country that reported the lowest landings and artisanal only, in the recent years has undergone expansion showing an increasing pattern in the sardine landings. However, this increasing trend could be due to the fact that from 1992 to 2010, when Bosnia and Herzegovina began to independently reports its catches to the FAO (Food and Agriculture Organization), the reconstructed domestic catches were 19 times larger than the data presented by FAO on behalf of Bosnia, with the difference being mainly due to unreported landings [24].

Turkey also showed a positive trend in its temporal dynamics. Turkish fishery expansion has been previously documented and it is probably a consequence of direct government support to the fishing sector as well as the implementation of technological advances. The modernization of small and large-scale fishing fleets (i.e. larger boats, of higher tonnage and engine horsepower, improved fishing gear, the use of high-technology equipment) is leading to the expansion of fishing in areas previously inaccessible to fishing vessels because of strong winds and in deep water areas [25]. Sardine stock in the Aegean Sea is a shared stock between the Greek and the Turkish fishing fleets [26]. However, Greece, showed a quite stable dynamics, jointly with Croatia, Morocco and Spain.

Albania, France, Italy, Montenegro and Slovenia showed a decreasing pattern in the European sardine landing temporal dynamic. This general decrease in landings is in agreement with other observations, such as a decreasing biomass and weakened biological state of the sardine stocks in the territorial waters of these countries [12]. The decreasing trend might be explained by the combined effect of exploitation and environmental changes, especially in areas where sardine were clearly overexploited, such as the Adriatic Sea [27].

[28] showed that the European sardine landings went through a significant abrupt decline in the Western and Eastern Mediterranean sea in the mid-late 1990s, probably due to a parallel increase in the temperature regime. A catch-per-unit-of-effort proxy using data from the different Mediterranean Sea member states also showed significant correlation with temperature fluctuations and sardine landings, indicating the persistence of temperature influence on landings when the fishing effect is accounted for [15]. However, although the Mediterranean Sea is strongly affected by large atmospheric transfers, forceful influences are also attributable to more local factors, such as river runoff, which induce contrasted conditions at small temporal and spatial scales. As a consequence, more local drivers must be investigated in order to better understand these fluctuations in these specific areas.

Industrial activity was bigger than the artisanal one in the 70s, at the beginning of the period of the study. However, the comparison of temporal dynamics showed by the Bayesian joint model highlights that even if industrial fishing started earlier, both fisheries then presented similar trends in the different countries. Indeed, our results highlighted a positive relationship between both types of fishing. The industrialization of fisheries, mainly through government subsides, without study and planning, is not sustainable in the long run, with direct consequences to fish stocks.

For this specific case study, the use of the official landings may be a limitation as this data does not account for discards, by-catch and illegal, unreported and unregulated (IUU) catches. Despite these limitations, the application of Bayesian longitudinal mixed model provides a novel way to assess changes in fisheries exploitation by different countries at large scale. This study represents a new standpoint from which to explore species fisheries exploitation time series under a probabilistic framework.

Acknowledgements

Gabriel Calvo's research was funded by the ONCE Foundation, the Universia Foundation and the Spanish Ministry of Education and Professional Training, grant FPU18/03101. Luigi Spezia's research was funded by the Scottish Government's Rural and Environment Science and Analytical Services Division. Maria Grazia Pennino's research was funded by the Spanish Research project PELWEB (CTM2017-88939-R) funded by Spanish Ministry of Science, Innovation and Universities, the European Research Contract SPELMED (EASME/EMFF/2016/032) funded by EC EASME. We are grateful to Glenn Marion which comments improved the quality of the final paper.

References

- M. Albo-Puigserver, J. Navarro, M. Coll, J. Aguzzi, L. Cardona, R. Sáez-Liante, Feeding ecology and trophic position of three sympatric demersal chondrichthyans in the northwestern mediterranean, Marine Ecology Progress Series 524 (2015) 255–268.
- [2] J. Navarro, R. Sáez-Liante, M. Albo-Puigserver, M. Coll, I. Palomera, Feeding strategies and ecological roles of three predatory pelagic fish in the western mediterranean sea, Deep Sea Research Part II: Topical Studies in Oceanography 140 (2017) 9–17.

- [3] E. Gómez-Campos, A. Borrell, L. Cardona, J. Forcada, A. Aguilar, Overfishing of small pelagic fishes increases trophic overlap between immature and mature striped dolphins in the mediterranean sea, PloS one 6 (9).
- [4] J. Navarro, M. Louzao, J. M. Igual, D. Oro, A. Delgado, J. M. Arcos, M. Genovart, K. A. Hobson, M. G. Forero, Seasonal changes in the diet of a critically endangered seabird and the importance of trawling discards, Marine Biology 156 (12) (2009) 2571–2578.
- [5] C. Mellon-Duval, M. Harmelin-Vivien, L. Métral, V. Loizeau, S. Mortreux, D. Roos, J. M. Fromentin, Trophic ecology of the european hake in the gulf of lions, northwestern mediterranean sea, Scientia Marina 81 (1) (2017) 7–18.
- [6] Q. Queiros, J.-M. Fromentin, E. Gasset, G. Dutto, C. Huiban, L. Metral, L. Leclerc, Q. Schull, D. J. McKenzie, C. Saraux, Food in the sea: size also matters for pelagic fish, Frontiers in Marine Science 6 (2019) 385.
- [7] D. M. Checkley Jr, R. G. Asch, R. R. Rykaczewski, Climate, anchovy, and sardine, Annual Review of Marine Science 9 (2017) 469–493.
- [8] T. Brochier, V. Echevin, J. Tam, A. Chaigneau, K. Goubanova, A. Bertrand, Climate change scenarios experiments predict a future reduction in small pelagic fish recruitment in the humboldt current system, Global change biology 19 (6) (2013) 1841–1853.
- [9] C. Saraux, J.-M. Fromentin, J.-L. Bigot, J.-H. Bourdeix, M. Morfin, D. Roos, E. Van Beveren, N. Bez, Spatial structure and distribution of small pelagic fish in the northwestern mediterranean sea, PloS one 9 (11).
- [10] M. Coll, I. Palomera, S. Tudela, M. Dowd, Food-web dynamics in the south catalan sea ecosystem (nw mediterranean) for 1978–2003, Ecological Modelling 217 (1-2) (2008) 95–116.
- [11] M. Coll, M. Albo-Puigserver, J. Navarro, I. Palomera, J. M. Dambacher, Who is to blame? plausible pressures on small pelagic fish population changes in the northwestern mediterranean sea, Marine Ecology Progress Series 617 (2019) 277–294.
- [12] P. Brosset, J.-M. Fromentin, E. Van Beveren, J. Lloret, V. Marques, G. Basilone, A. Bonanno, P. Carpi, F. Donato, V. Č. Keč, et al., Spatio-temporal patterns and environmental

controls of small pelagic fish body condition from contrasted mediterranean areas, Progress in oceanography 151 (2017) 149–162.

- [13] F. Quattrocchi, F. Maynou, Environmental drivers of sardine (sardina pilchardus) in the catalan sea (nw mediterranean sea), Marine Biology Research 13 (9) (2017) 1003–1014.
- [14] D. Brigolin, P. Girardi, P. Miller, W. Xu, D. Nachite, M. Zucchetta, F. Pranovi, Using remote sensing indicators to investigate the association of landings with fronts: Application to the alboran sea (western mediterranean sea), Fisheries Oceanography 27 (5) (2018) 408–416.
- [15] K. I. Stergiou, S. Somarakis, G. Triantafyllou, K. P. Tsiaras, M. Giannoulaki, G. Petihakis, A. Machias, A. C. Tsikliras, Trends in productivity and biomass yields in the mediterranean sea large marine ecosystem during climate change, Environmental Development 17 (2016) 57–74.
- [16] M. G. Pennino, J. M. Bellido, D. Conesa, M. Coll, E. Tortosa-Ausina, The analysis of convergence in ecological indicators: an application to the mediterranean fisheries, Ecological Indicators 78 (2017) 449–457.
- [17] D. Zeller, D. Pauly, Reconstructing marine fisheries catch data, Catch reconstruction: concepts, methods and data sources. Online Publication. Sea Around Us (www. seaaroundus. org). University of British Columbia.
- [18] J. Pinheiro, D. M. Bates, Mixed-Effects Models in S and S-Plus, Springer-Verlag, New York, 2000.
- [19] P. J. Diggle, P. J. Heagerty, K.-Y. Liang, S. L. Zeger, Analysis of longitudinal data, Oxford University Press, 2002.
- [20] M. Plummer, Jags: A program for analysis of bayesian graphical models using gibbs sampling, in: Proceedings of the 3rd international workshop on distributed statistical computing, Vol. 124, Vienna, Austria, 2003.
- [21] G. Verbeke, M. Davidian, Joint models for longitudinal data: Introduction and overview, in: G. V. G. Fitzmaurice, M. Davidian, G. Molenberhgs (Eds.), Longitudinal Data Analysis, Chapman and Hall/CRC, Boca Raton, 2009, Ch. 13, pp. 319–326.

- [22] C. Armero, A. Forte, H. Perpiñán, M. J. Sanahuja, S. Agustí, Bayesian joint modeling for assessing the progression of chronic kidney disease in children, Statistical Methods in Medical Research 27 (1) (2018) 298–311.
- [23] C. Piroddi, M. Coll, J. Steenbeek, D. M. Moy, V. Christensen, Modelling the mediterranean marine ecosystem as a whole: addressing the challenge of complexity, Marine Ecology Progress Series 533 (2015) 47–65.
- [24] D. Pauly, Global Atlas of Marine Fisheries: A Critical Appraisal of Catches and Ecosystem Impacts, Island Press, 2016.
- [25] A. G. Harlioğlu, Present status of fisheries in turkey, Reviews in Fish Biology and Fisheries 21 (4) (2011) 667–680.
- [26] K. Antonakakis, M. Giannoulaki, A. Machias, S. Somarakis, S. Sanchez, L. Ibaibarriaga, A. Uriarte, Assessment of the sardine (sardina pilchardus walbaum, 1792) fishery in the eastern mediterranean basin (north aegean sea), Mediterranean Marine Science 12 (2) (2011) 333–357.
- [27] F. FAO, Ao of the un (2014) the state of world fisheries and aquaculture 2014 (2014).
- [28] E. Tzanatos, D. E. Raitsos, G. Triantafyllou, S. Somarakis, A. A. Tsonis, Indications of a climate effect on mediterranean fisheries, Climatic Change 122 (1-2) (2014) 41–54.