Extracing the number of short-range corerlated nucleon pairs from inclusive electron scattering data

R. Weiss,^{1,*} A.W. Denniston,^{2,*} J.R. Pybus,² O. Hen,² E.

Piasetzky,³ A. Schmidt,⁴ L.B. Weinstein,⁵ and N. Barnea^{1,†}

¹ The Racah Institute of Physics, The Hebrew University, Jerusalem 9190401, Israel

²Massachusetts Institute of Technology, Cambridge, Massachusetts 02139, USA

³School of Physics and Astronomy, Tel Aviv University, Tel Aviv 69978, Israel

⁴George Washington University, Washington, D.C., 20052, USA

⁵Old Dominion University, Norfolk, Virginia 23529, USA

The extraction of the relative abundances of short-range correlated (SRC) nucleon pairs from inclusive electron scattering is studied using the generalized contact formalism (GCF) with several nuclear interaction models. GCF calculations can reproduce the observed scaling of the crosssection ratios for nuclei relative to deuterium at high- x_B and large- Q^2 , $a_2 = (\sigma_A/A)/(\sigma_d/2)$. In the non-relativistic instant-form formulation, the calculation is very sensitive to the model parameters and only reproduces the data using parameters that are inconsistent with ab-initio many-body calculations. Using a light-cone GCF formulation significantly decreases this sensitivity and improves the agreement with ab-initio calculations. The ratio of similar mass isotopes, such as ⁴⁰Ca and ⁴⁸Ca, should be sensitive to the nuclear asymmetry dependence of SRCs, but is found to also be sensitive to low-energy nuclear structure. Thus the empirical association of SRC pair abundances with the measured a_2 values is only accurate to about 20%. Improving this will require crosssection calculations that reproduce the data while properly accounting for both nuclear structure and relativistic effects.

To a good approximation, neutrons and protons with momentum below the Fermi sea can be considered as independently moving in well-defined quantum orbits of the average, mean-field, nuclear interaction. Above the Fermi sea, short-range correlated (SRC) pairs dominate [1-10]. Therefore, quantifying the number of correlated pairs is important for obtaining a complete picture of the atomic nucleus.

A description of correlations in complex nuclear systems can be done in the spirit of the successful atomic theory, in which various properties of a unitary gas are connected to a single parameter, the *contact* [11–14]. In essence, the contact counts the number of SRC pairs in the system. The importance of this quantity to nuclear systems was demonstrated by the success of the generalized contact formalism (GCF), which takes into account the complicated nature of the nuclear force [8, 15–20]. SRC pair abundances are also used in modeling the effective impact of SRCs on the nuclear symmetry energy and neutron-star properties [21–24], and in studies of the modification of quark distributions in nuclei [1, 25–29], the flavor dependence of the EMC effect [30–32], and lowenergy QCD symmetry breaking mechanisms [33, 34].

Inclusive electron scattering (e, e') measurements are commonly used to estimate SRC pair abundances in nuclei. In kinematics sensitive to SRCs, the cross-section ratio $\sigma_A/A / \sigma_d/2$, between nucleus A and the deuterium "scales", reaching a constant value independent of the momentum and energy transfer [30, 35–39]. The value of this constant, $a_2(A/d)$ or simply a_2 , is traditionally interpreted as the number of neutron-proton (np)deuteron-like SRC pairs in nucleus A relative to deuterium [1, 30, 35–39].

This scaling is seen at kinematic of $Q^2 \gtrsim 1.4 \text{ GeV}^2$ and $1.5 \le x_B \le 1.9$, where $x_B = Q^2/2m\omega$, $Q^2 = q^2 - \omega^2$, \boldsymbol{q} and $\boldsymbol{\omega}$ are the three-momentum and energy transfer respectively, and m is the nucleon mass. The value of $x_B \ge 1.5$ determines that the minimum allowed initial momenta k_{min} of the struck nucleon is very close to the typical nuclear Fermi momentum for medium to heavy nuclei, $k_F \approx 250 \text{ MeV/c}$ [36]. Nucleons with higher momenta are predominantly part of deuteron-like SRC pairs [3–10]. The scaling then naturally arises in a simplistic SRC picture where the struck nucleon belongs to a stationary deuteron-like pair. In this picture the recoil momentum is carried by a single nucleon and the A-2residual nucleus does not recoil. Therefore, k_{min} of the struck nucleon and its ground-state momentum distribution are similar in deuterium and heavier nuclei, resulting in cross-section ratio scaling that should be proportional to the number of SRC pairs [35, 36].

However, this intuitive interpretation of a_2 in terms of SRC abundances neglects important effects: (1) the presence of non-deuteron-like SRCs (proton-proton (pp), neutron-neutron (nn), and pn pairs with $s \neq 1$), (2) pair center-of-mass (CM) motion [40], and (3) possible excitation of the residual A - 2 system. CM motion and A - 2excitation can dramatically affect k_{min} (see Fig. 1) which can significantly affect the simplistic interpretation of a_2 .

In addition, final-state interaction (FSI) can contribute to the measured (e, e') cross-sections and disrupt this simplistic interpretation of a_2 . While such contributions grow with x_B and can reach up to 50%, it was argued by several calculations [35, 41–46] (but not all [45]) that they

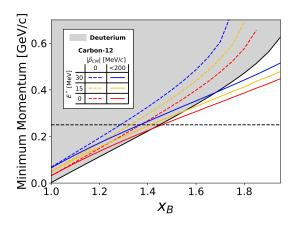


FIG. 1. The minimum possible momentum of the nucleon absorbing the virtual photon, k_{min} , in inclusive scattering as a function of x_B , for $Q^2 = 2 \text{ GeV}^2$. The black line shows k_{min} for the deuteron, while the colored lines show k_{min} for SRC pairs in ¹²C, for different A - 2 excitation energies, E_{A-2}^* , and for different pair center-of-mass momenta, denoted by $|\vec{p}_{CM}|$. The gray region shows the initial momentum range, $k \ge k_{min}$, for d(e, e'). The horizontal dashed line corresponds to the Fermi momentum for heavy nuclei, $k_F \approx 0.25 \text{ GeV/c}$.

are confined to within SRC pairs and cancel to first approximation in the A/d ratio. The main input for the FSI calculations are measured NN scattering cross-sections and these calculations are done in a high-resolution reaction model using one-body reaction operators, similar to the reaction scheme employ by our GCF calculations.

As more and better a_2 data are becoming available [47], and as studies utilizing a_2 values as SRC abundances demand higher precision [39], it is timely to examine the quantitative impact of realistic SRC modeling on the classical interpretation of a_2 . Such modeling is also important for establishing a direct connection between inclusive electron scattering and ab-initio manybody structure calculations [5, 18, 48–53].

Here we study the interpretation of a_2 scaling using the GCF to calculate high- x_B high- Q^2 inclusive scattering cross-sections. By comparing measured and GCFcalculated cross-sections using different model parameters we provide a new, quantitative, understanding of the model dependence of SRC pair abundance extraction.

The GCF is a realistic effective model of SRCs, used to connect experimental data and ab-initio nuclear structure calculations [8, 16, 18]. Building on the scale-separation of nucleons in SRC pairs from the surrounding nuclear environment, it models nucleons in SRC pairs using universal (i.e., nucleus independent) two-particle functions, and system- and state-dependent *contact* terms that describe the abundance of SRC pairs. This scale-separated approach successfully reproduced ab-initio calculated nucleon distributions at shortdistance and high-momentum, enabling a meaningful extraction of nuclear contact terms [8, 16, 18]. More recently, it was extended to model nuclear spectral and correlation functions [17, 19], enabling a successful reproduction of a wide range of (e, e'N) and (e, e'NN) measurements [8, 9, 15, 19, 20, 54]. The GCF thus provides an established and robust formalism to describe experimental data using effective parameters obtained from many-body calculations.

To quantify the impact of these effects we perform GCF calculations of inclusive cross-section ratios using various parameters and compare them to each other and to experimental data. We used both non-relativistic instant-form (IF) and light-cone (LC) GCF formulations, to see the effect of relativistic corrections for these high-momentum nucleons. We integrated the previously derived the GCF (e, e'N) and (e, e'NN) cross-sections over the knocked-out nucleons, to obtain the inclusive (e, e') cross-section.

Within the plane-wave impulse approximation (PWIA), the IF GCF (e, e'NN) cross-section for the breakup of an SRC pair is given by [54]

$$\frac{d^{8}\sigma_{A}}{dE_{e}d\Omega_{e}d^{3}\vec{p}_{CM}d\Omega_{rel}} = \kappa_{IF}\sum_{N_{1}N_{2},\beta}s\sigma_{eN_{1}}C^{A,\beta}_{N_{1}N_{2}}|\tilde{\varphi}^{\beta}_{N_{1}N_{2}}(\vec{p}_{rel})|^{2}n^{A,\beta}_{N_{1}N_{2}}(\vec{p}_{CM}) \\ \equiv \sum_{N_{1}N_{2},\beta}C^{A,\beta}_{N_{1}N_{2}}\times\sigma^{\beta}_{N_{1}N_{2},IF},$$
(1)

where E_e and Ω_e are the energy and solid angle of the scattered electron, and $\vec{p}_{\rm CM}$ and $\vec{p}_{\rm rel}$ are the CM and relative momenta of the initial-state SRC pair, respectively. σ_{eN_1} is the off-shell electron-nucleon cross section, s is a symmetry factor (s = 1 for np and pn and s = 2 for nn and pp), and $\kappa_{IF} \equiv \frac{1}{32\pi^4} \frac{p_{\rm rel}^{32}E_1'E_2}{|(E_2\vec{p}_1'+E_1'\vec{p}_2)\cdot\vec{p}_{\rm rel}|}$ is a phase-space factor, where (\vec{p}_1', E_1') and (\vec{p}_2, E_2) are the knockedout and spectator nucleon four-momenta, respectively. $|p_{rel}|$ is fixed by energy-momentum conservation.

 $C_{N_1N_2}^{A,\beta}$ are nucleus-dependent nuclear contacts, measuring the probability to find an N_1N_2 SRC pair (pp, nn, np or pn) in nucleus A with quantum numbers β . $\beta = 1$ denotes spin-one deuteron-like pairs, and $\beta = 0$ is for the spin-zero s-wave pairs. $n_{N_1N_2}^{A,\beta}(\vec{p}_{\text{CM}})$ is the SRC pairs CM momentum distribution, approximated by a three-dimensional Gaussian with an A-dependent width σ_{CM} [40, 44, 55]. $\tilde{\varphi}_{N_1N_2}^{\beta}$ are the universal two-body functions of the relative momentum distribution of nucleons in SRC pairs, obtained by solving the zero-energy two-body Schrödinger equation with a given NN interaction model (e.g., AV18, N2LO etc.).

We stress that the contact values are fixed by comparison with ab-initio calculations [18] and σ_{CM} was measured in Ref. [40]. The unmeasured average excitation energy of the residual system E_{A-2}^* is limited by the typical excitation energy of the system ($0 \le E_{A-2}^* \le 30$ MeV). The uncertainties of these parameters are used to evaluate the uncertainties of the GCF calculations.

Light-cone four-momentum vectors are expressed in terms of longitudinal (along the q direction) plus- and minus-momentum $p^{\pm} \equiv p^0 \pm p^3$ and transverse momentum $\vec{p}^{\perp} \equiv (p^1, p^2)$. The light-cone momentum fraction is $\alpha \equiv p^-/\bar{m}$, where $\bar{m} = m_A/A$. The advantages of studying inclusive reactions using LC are discussed in [35].

The PWIA LC GCF (e, e'NN) cross section is given by [54]

$$\frac{d^8 \sigma_A}{dE_e d\Omega_e d^3 \vec{p}_{\rm CM} d\Omega_{rel}} = \sum_{\beta} C_{N_1 N_2}^{A,\beta} \times \sigma_{N_1 N_2,LC}^{\beta}, \quad (2)$$

where

$$\sigma_{N_1N_2,LC}^{\beta} = s\kappa_{LC}\sigma_{eN_1}\psi_{N_1N_2}^{\beta}(\alpha_{\rm rel},\vec{p}_{\rm rel}^{\perp})\rho_{N_1N_2}^{A,\beta}(\alpha_{\rm CM},\vec{p}_{\rm CM}^{\perp}).$$
(3)

Here $\alpha_{\rm CM}$, $\vec{p}_{\rm CM}^{\perp}$, $\alpha_{\rm rel}$, and $\vec{p}_{\rm rel}^{\perp}$ are the LC longitudinal, LC transverse, CM, and relative momenta of the SRC pair, respectively. $\kappa_{LC} = \kappa_{IF} \frac{8\pi^3 \alpha_{A-2}}{\alpha_1 \alpha_{\rm CM} E_{A-2}}$ is a phase-space factor. $\rho_{N_1 N_2}^{A,\beta}(\alpha_{\rm CM}, \vec{p}_{\rm CM})$ is a three-dimensional gaussian of width $\sigma_{\rm CM}$ and $\psi_{N_1 N_2}^{\beta}(\alpha_{\rm rel}, \vec{p}_{\rm rel}^{\perp}) = \frac{\sqrt{m_N^2 + k^2}}{2 - \alpha_{\rm rel}} \frac{|\vec{\varphi}_{N_1 N_2}^{\beta}(k)|^2}{(2\pi)^3}$ is the LC equivalent of the IF universal function [3] where $k = \frac{m^2 + k_{\perp}^2}{\alpha_{rel}(2 - \alpha_{rel})} - m^2$.

By integrating Eqs. (1) or (2) we obtain the IF or LC GCF inclusive cross section:

$$\frac{d^3\sigma_A}{dE_{k'}d\Omega_{k'}} = \sum_{N_1N_2,\beta} C^{A,\beta}_{N_1N_2} \int \sigma^{\beta}_{N_1N_2} d^3\vec{p}_{\rm CM}d\Omega_{\rm rel}, \quad (4)$$

where the sum spans s = 1 *np*-SRC and s = 0 *np*-, *pp*and *nn*-SRC pairs and includes the electron coupling to either nucleon of the pair. The integration is limited by energy-momentum conservation and depends on σ_{CM} and E_{A-2}^* .

For the simple case of interacting with standing (i.e. no pair c.m. motion) on-shell (i.e. no E_{A-2}^* effects) SRC pairs, the cross-section ratio for nucleus A relative to deuterium is given by:

$$\frac{\sigma_A}{\sigma_d} = \frac{C_{pn}^{A,s=1}}{C_{pn}^{d,s=1}} \times \left[1 + \frac{C_{pn}^{A,s=0}}{C_{pn}^{A,s=1}} \frac{\Psi_{pn}^{s=0}}{\Psi_{pn}^{s=1}} + 2 \frac{C_{pp}^{A,s=0}}{C_{pn}^{A,s=1}} \frac{\Psi_{pn}^{s=0}}{\Psi_{pn}^{s=1}} \right],\tag{5}$$

where the factor of 2 before the pp term accounts for nn pairs assuming isospin symmetry and $\Psi_{N_1N_2}^{\beta}$ represent the phase-space integral over the universal functions $\tilde{\varphi}_{N_1N_2}^{\beta}$ (instant form) or $\tilde{\psi}_{N_1N_2}^{\beta}$ (light-cone). As $\frac{C_{N_1N_2}^{A,s=0}}{C_{pn}^{A,s=1}} \ll 1$ for any NN interactions with a tensor force (for all N_1N_2 pairs), the cross-section ratio in this simplistic case will approximately equal $\frac{C_{pn}^{A,s=1}}{C_{pn}^{d}}$. The latter

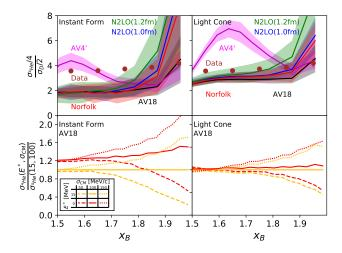


FIG. 2. Top: Measured per-nucleon (e, e') cross-section ratios $\sigma_{^{4}He}/^{4}/\sigma_{d}/^{2}$ as a function of x_{B} . The data [38] are compared with GCF calculations using both instant form (left) and light cone (right) GCF formulations with different NN interaction models and using $\sigma_{CM} = 100 \pm 20$ MeV/c [7, 40], $E_{A-2}^{*} = 0 - 30$ MeV, and contact parameters from Ref. [18]. The width of the bands show their 68% confidence interval due to the uncertainties in the model parameters. Bottom: Ratio of the GCF calculated ⁴He cross section with different excitation energies (E_{A-2}^{*}) and CM momentum distribution widths (σ_{CM}) to the cross section calculated for $E_{A-2}^{*} = 15$ MeV and $\sigma_{CM} = 100$ MeV/c. Calculations were done using both instant form (left) and light cone (right) GCF formulations with AV18 [56] NN interaction model.

was previously shown [18] to be insensitive to the NN interaction model. It is thus expected for the A/d cross-section ratio to be dominated by mean-field properties of the nucleus and thus be largely insensitive to the NN interaction model [18, 28, 53, 57].

Fig. 2 (top panels) shows the measured [38] and GCFcalculated $\sigma_{^4He}/4 / \sigma_D/2$ cross-section ratio, using nuclear contacts and c.m. width from refs. [7, 18, 40], $E_{A-2}^* = 0 - 30$ MeV, and universal functions calculated with several NN interaction models, including the phenomenological AV18 [56] and AV4' [58], and the chiral NV2+3-Ia* (Norfolk) [59–61] and N2LO [62–64] interaction with 1.0 and 1.2 fm cutoffs. Both IF and LC ratios show scaling plateaus (i.e. are constant for $1.4 \leq x_B \leq 1.9$), but the IF ratio is almost a factor of two too low. Calculations for additional nuclei are shown in the supplementary materials.

The calculations are largely insensitive to the NN interaction model, except for the special case of AV4' which does not include a tensor force and is therefore not dominated by deuteron-like pairs. This sensitivity of the GCF calculation to the Tensor force stands in contrast with the EFT analysis of Ref. [53] where the calculation does not directly employ high-resolution one-body reaction operators and the nature of the two-body interaction com-

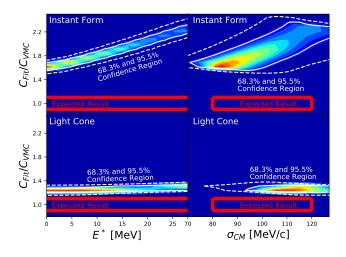


FIG. 3. GCF parameter confidence intervals for fitting ${}^{4}\text{He}(e,e')/d(e,e')$ data of ref. [38] using instant form (top) and light cone (bottom) GCF formulations with the AV18 NN interaction [56]. The color scale represents the likelihood of the fit parameters given the data, with the white solid (dashed) contours indicating the 68.3% (95.5%) confidence regions. Red lines show the expected parameter values from previous measurements and/or ab-initio calculations [18]. The contact value $C_{np}^{s=1}$ is shown as a ratio to its value extracted from many-body Variational Monte-Carlo (VMC) calculations. See text for details.

pletely cancels in the cross-section ratio.

The marginal performance of the IF calculations is very surprising as they reproduce (e, e'N) and (e, e'NN) data at similar kinematics remarkably well [20, 54]. The LC ratios are better, but are still $\approx 25\%$ lower than the data. This might point to an issue with the contact extraction from ab-initio calculations, becasue the results of Ref. [20, 54] are not sensitive to the A/d contact ratio. In the LC case, a 10–20% relativistic correction to the contact extraction could explain the data.

To better understand this discrepancy we examined the impact of varying σ_{CM} by ± 50 MeV/c and E_{A-2}^* from 0 to 30 MeV using the AV18 interaction (see Fig. 2 (bottom)). The IF calculation is very sensitive to both parameters. A 15 MeV change in E_{A-2}^* changes the cross-section by ~ 20%. A 50 MeV/c change in σ_{CM} changes the cross section dramatically starting at $x_B =$ 1.7. Ref. [65] also predicted large effects (up to 70%) due to pair CM motion, which is very different than the $19\pm 6\% x_B$ -independent correction used by Ref. [38], motivated by a simplistic one-dimensional gaussian smearing of the deuteron momentum distribution [66].

This sensitivity indicates that different effects, such as A-dependent FSIs [45], or contributions from 3N-SRCs that are missing in the current GCF calculations and are estimated to be a $\sim 10\%$ correction to the leading 2N-SRC contribution [8, 10, 37, 67], might explain the disagreement seen in Fig. 2. The study of such cor-

rections is ongoing and extends beyond the scope of the present work. It also raises concerns about the ability to study the mass and asymmetry dependence of SRC pair abundances using pairs abundances extracted from (e, e') measurements of light nuclei where σ_{CM} and E^*_{A-2} vary significantly.

Lastly we studied what parameter values are needed to describe the data. We varied σ_{CM} , E_{A-2}^* , and the spin-1 contact ratio $C_{np}^{A,s=1}/C_{np}^{d,s=1}$, to fit the ⁴He/d [38] and ¹²C/d data [30]. We kept the $C_{np}^{s=1}/C_{NN}^{s=0}$ ratio fixed. The IF and LC results both described the data well. See online supplementary materials for details.

The resulting ⁴He AV18 parameters and their correlations are shown in Fig. 3. Results for the other NNinteraction models and different nuclei are shown in the online supplementary materials Table I. The fitted contacts have much larger uncertainties (up to 30% for IF and just under 10% for LC) than the typical 2% experimental uncertainties in a_2 . For the LC case this comes primarily from σ_{CM} , but IF is also sensitive to $E_{A=2}^*$.

The fitted IF contact ratios for deuteron-like np pairs are higher than the VMC calculation results by 50-150%for both NN interactions and both nuclei, as expected from the results of Fig. 2. The fitted LC contacts are only 20-30% higher than the VMC calculations for both NNinteractions, which is not much more than the $\sim 10\%$ uncertainties on both the calculated and fitted contacts. For 12 C the same holds true for AV18 but a larger 80% disagreement is observed for N2LO.

Comparing with a_2 , that are traditionally interpreted as a measure of deuteron-like np pairs, the fitted values are within 10 - 15% of the data for both ⁴He and ¹²C, except for IF N2LO, which is within ~ 30%. However, this is an accidental result of the cancellation between the effects of σ_{CM} and the contribution of non-deuteron-like pairs, which increase the ratio, and the effect of E^*_{A-2} , which decreases the ratio. This cancellation should be quite different in light and asymmetric nuclei where σ_{CM} , E^*_{A-2} and the np/pp-pair ratio can change rapidly with A.

To examine the effect of the nuclear asymmetry, we analyzed recent measurements of $a_2({}^{48}\text{Ca}/{}^{40}\text{Ca})$ [39]. The calculation used ${}^{40}\text{Ca}$ contacts from Ref. [18] and assumed the same spin-0 contact for ${}^{48}\text{Ca}$. We varied the spin-1 ${}^{48}\text{Ca}$ contact and the values of E^*_{A-2} and σ_{CM} for each nucleus.

The calculation was relatively insensitive to E_{A-2}^* and σ_{CM} . However, it could not place a stringent constraint on the important ⁴⁸Ca/⁴⁰Ca spin-1 contact ratio, because that is extremely sensitive to the parameter differences between ⁴⁸Ca and ⁴⁰Ca, $\Delta \sigma_{CM} = \sigma_{CM}^{48Ca} - \sigma_{CM}^{40Ca}$ and $\Delta E^* = E_{46K}^* - E_{38K}^*$ (see Figure 4). A 10 MeV change in either parameter difference induces a large change in the extracted contact ratio. This few-MeV nuclear structure difference could plausibly be caused by the neutron-skin of ⁴⁸Ca and the very different energy levels of ³⁸K and

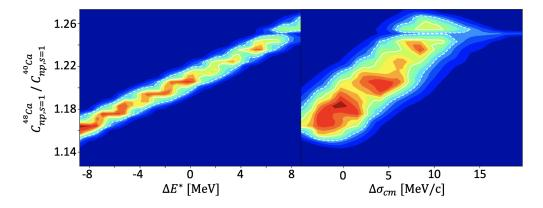


FIG. 4. Likelihood map for the correlation between the extracted ratio of spin-1 pn contacts in ⁴⁸Ca over ⁴⁰Ca, $C_{pn,s=1}^{48Ca}/C_{pn,s=1}^{40Ca}/$

 46 K.

This again emphasizes the large model dependence of interpretations of the measured nuclear asymmetry dependence of a_2 , even in similar mass nuclei. This has direct implications for studies that use the asymmetry dependence of a_2 , e.g., for understanding the flavor dependence of the EMC effect [31] and the properties of nucleons in dense neutron-rich matter [21, 23, 24, 68, 69].

For completeness we note that the inclusive crosssections can also be analyzed in a complementary lowresolution picture with many-body operators and no SRCs [70]. This has not been implemented in the GCF and goes beyond the scope of the current work. In addition, calculations in Effective Field Theory (EFT) approximate a_2 using the ratio of two-nucleon densities at short distance for nucleus A and the deuteron [28, 53]. This approach reproduces a_2 values, but cannot model the x_B or Q^2 dependences of the ratio or provide insight into specific pair characteristics such as σ_{CM} and the relation between a_2 values and low-energy nuclear structure (i.e. impact of E_{A-2}^*).

To conclude, a_2 measurements are widely used to extract SRC abundances, with wide ranging implications. Our calculations suggest that the traditional interpretation of a_2 as an empirical measure of the abundance of deuteron-like np-SRC pairs in nucleus A relative to the deuteron is accurate to about 20%. This has significant implications for planned precision measurements [47] of the nuclear mass and asymmetry dependence of a_2 , especially for light nuclei. While the cross section ratio a_2 can be measured precisely, supplemental (e, e'N) and (e, e'NN) measurements and detailed cross section calculations are needed for its accurate interpretation.

We thank M. Strikman, M. Sargsian, W. Cosyn, J. Ryckebusch and C. Weiss for insightful discussions. This

work was supported by the U.S. Department of Energy, Office of Science, Office of Nuclear Physics under Award Numbers DE-FG02-94ER40818, de-sc0020240, DE-FG02-96ER-40960, DE-FG02-93ER40771, and DE-AC05-06OR23177 under which Jefferson Science Associates operates the Thomas Jefferson National Accelerator Facility, the Israeli Science Foundation (Israel) under Grants Nos. 136/12 and 1334/16, the Pazy foundation, and the Clore Foundation.

- * Equal Contribution
- [†] Contact Author (nir@phys.huji.ac.il)
- O. Hen, G. A. Miller, E. Piasetzky, and L. B. Weinstein, Rev. Mod. Phys. 89, 045002 (2017).
- [2] C. Ciofi degli Atti, Phys. Rept. **590**, 1 (2015).
- [3] E. Piasetzky, M. Sargsian, L. Frankfurt, M. Strikman, and J. W. Watson, Phys. Rev. Lett. 97, 162504 (2006).
- [4] R. Subedi *et al.*, Science **320**, 1476 (2008), arXiv:0908.1514 [nucl-ex].
- [5] M. Alvioli, C. C. degli Atti, and H. Morita, Phys. Rev. Lett. 100, 162503 (2008).
- [6] O. Hen et al., Science 346, 614 (2014), arXiv:1412.0138 [nucl-ex].
- [7] I. Korover, N. Muangma, O. Hen, et al., Phys. Rev. Lett. 113, 022501 (2014).
- [8] R. Weiss, R. Cruz-Torres, N. Barnea, E. Piasetzky, and O. Hen, Phys. Lett. B 780, 211 (2018).
- [9] M. Duer *et al.* (CLAS Collaboration), Phys. Rev. Lett. 122, 172502 (2019), arXiv:1810.05343 [nucl-ex].
- [10] I. Korover *et al.* (CLAS), (2020), arXiv:2004.07304 [nuclex].
- [11] S. Tan, Annals of Physics **323**, 2952 (2008).
- [12] S. Tan, Annals of Physics **323**, 2971 (2008).
- [13] S. Tan, Annals of Physics **323**, 2987 (2008).
- [14] E. Braaten, in *The BCS-BEC Crossover and the Uni*tary Fermi Gas, edited by W. Zwerger (Springer, Berlin,

2012).

- [15] R. Weiss, B. Bazak, and N. Barnea, Phys. Rev. Lett. 114, 012501 (2015).
- [16] R. Weiss, B. Bazak, and N. Barnea, Phys. Rev. C92, 054311 (2015), arXiv:1503.07047 [nucl-th].
- [17] R. Cruz-Torres, A. Schmidt, G. A. Miller, L. B. Weinstein, N. Barnea, R. Weiss, E. Piasetzky, and O. Hen, Phys. Lett. **B785**, 304 (2018), arXiv:1710.07966 [nuclth].
- [18] R. Cruz-Torres, D. Lonardoni, R. Weiss, N. Barnea, D. W. Higinbotham, E. Piasetzky, A. Schmidt, L. B. Weinstein, R. B. Wiringa, and O. Hen, Nature Physics (2020), arXiv:1907.03658 [nucl-th].
- [19] R. Weiss, I. Korover, E. Piasetzky, O. Hen, and N. Barnea, Phys. Lett. **B791**, 242 (2019), arXiv:1806.10217 [nucl-th].
- [20] A. Schmidt *et al.* (CLAS), Nature **578**, 540 (2020), arXiv:2004.11221 [nucl-ex].
- [21] O. Hen, B.-A. Li, W.-J. Guo, L. B. Weinstein, and E. Piasetzky, Phys. Rev. C 91, 025803 (2015).
- [22] B.-J. Cai and B.-A. Li, Phys. Rev. C93, 014619 (2016).
- [23] B.-A. Li, B.-J. Cai, L.-W. Chen, and J. Xu, Prog. Part. Nucl. Phys. 99, 29 (2018), arXiv:1801.01213 [nucl-th].
- [24] L. A. Souza, R. Negreiros, M. Dutra, D. P. Menezes, and O. Lourenço, (2020), arXiv:2004.10309 [nucl-th].
- [25] L. B. Weinstein, E. Piasetzky, D. W. Higinbotham, J. Gomez, O. Hen, and R. Shneor, Phys. Rev. Lett. 106, 052301 (2011).
- [26] O. Hen, E. Piasetzky, and L. B. Weinstein, Phys. Rev. C 85, 047301 (2012).
- [27] O. Hen, D. W. Higinbotham, G. A. Miller, E. Piasetzky, and L. B. Weinstein, Int. J. Mod. Phys. **E22**, 1330017 (2013), arXiv:1304.2813 [nucl-th].
- [28] J.-W. Chen, W. Detmold, J. E. Lynn, and A. Schwenk, Phys. Rev. Lett. **119**, 262502 (2017), arXiv:1607.03065 [hep-ph].
- [29] C. Ciofi degli Atti, L.L. Frankfurt, L.P. Kaptari and M.I. Strikman, Phys. Rev. C 76, 055206 (2007).
- [30] B. Schmookler *et al.* (CLAS Collaboration), Nature 566, 354 (2019).
- [31] J. Arrington and N. Fomin, Phys. Rev. Lett. **123**, 042501 (2019), arXiv:1903.12535 [nucl-ex].
- [32] O. Hen, F. Hauenstein, D. W. Higinbotham, G. A. Miller, E. Piasetzky, A. Schmidt, E. P. Segarra, M. Strikman, and L. B. Weinstein, (2019), arXiv:1905.02172 [nucl-ex].
- [33] O. Hen, A. Accardi, W. Melnitchouk, and E. Piasetzky, Phys. Rev. D 84, 117501 (2011).
- [34] E. P. Segarra, A. Schmidt, T. Kutz, D. W. Higinbotham, E. Piasetzky, M. Strikman, L. B. Weinstein, and O. Hen, Phys. Rev. Lett. **124**, 092002 (2020).
- [35] L. Frankfurt, M. Strikman, D. Day, and M. Sargsyan, Phys. Rev. C 48, 2451 (1993).
- [36] K. Egiyan *et al.* (CLAS Collaboration), Phys. Rev. C 68, 014313 (2003).
- [37] K. Egiyan *et al.* (CLAS Collaboration), Phys. Rev. Lett. 96, 082501 (2006).
- [38] N. Fomin et al., Phys. Rev. Lett. 108, 092502 (2012).
- [39] D. Nguyen et al., (2020), arXiv:2004.11448 [nucl-ex].
- [40] E. O. Cohen *et al.* (CLAS Collaboration), Phys. Rev. Lett. **121**, 092501 (2018), arXiv:1805.01981 [nucl-ex].
- [41] L. L. Frankfurt and M. I. Strikman, Phys. Rep. 76, 215 (1981).
- [42] L. Frankfurt and M. Strikman, Phys. Rep. 160, 235 (1988).

- [43] C. Ciofi degli Atti and S. Simula, Phys. Lett. B 325, 276 (1994), arXiv:nucl-th/9403001.
- [44] C. Ciofi degli Atti and S. Simula, Phys. Rev. C 53, 1689 (1996).
- [45] O. Benhar, A. Fabrocini, S. Fantoni, and I. Sick, Phys. Lett. B 47, 343 (1995).
- [46] L. Frankfurt, M. Sargsian, and M. Strikman, Int. J. Mod. Phys. A 23, 2991 (2008), arXiv:0806.4412 [nucl-th].
- [47] N. Fomin, D. Higinbotham, M. Sargsian, and P. Solvignon, Ann. Rev. Nucl. Part. Sci. 67, 129 (2017), arXiv:1708.08581 [nucl-th].
- [48] R. Schiavilla, R. B. Wiringa, S. C. Pieper, and J. Carlson, Phys. Rev. Lett. 98, 132501 (2007).
- [49] H. Feldmeier, W. Horiuchi, T. Neff, and Y. Suzuki, Phys. Rev. C 84, 054003 (2011), arXiv:1107.4956 [nucl-th].
- [50] T. Neff, H. Feldmeier, and W. Horiuchi, Phys. Rev. C 92, 024003 (2015).
- [51] J. Carlson, S. Gandolfi, and A. Gezerlis, Prog. Theor. Exp. Phys. 01A, 209 (2012).
- [52] R. B. Wiringa, R. Schiavilla, S. C. Pieper, and J. Carlson, Phys. Rev. C 89, 024305 (2014).
- [53] J. Lynn, D. Lonardoni, J. Carlson, J. Chen, W. Detmold, S. Gandolfi, and A. Schwenk, J. Phys. G 47, 045109 (2020), arXiv:1903.12587 [nucl-th].
- [54] J. Pybus, I. Korover, R. Weiss, A. Schmidt, N. Barnea, D. Higinbotham, E. Piasetzky, M. Strikman, L. Weinstein, and O. Hen, Phys. Lett. B 805, 135429 (2020), arXiv:2003.02318 [nucl-th].
- [55] C. Colle, W. Cosyn, J. Ryckebusch, and M. Vanhalst, Phys. Rev. C89, 024603 (2014).
- [56] R. B. Wiringa, V. G. J. Stoks, and R. Schiavilla, Phys. Rev. C 51, 38 (1995).
- [57] J. Ryckebusch, W. Cosyn, T. Vieijra, and C. Casert, Phys. Rev. C 100, 054620 (2019), arXiv:1907.07259 [nucl-th].
- [58] R. B. Wiringa and S. C. Pieper, Phys. Rev. Lett. 89, 182501 (2002).
- [59] M. Piarulli, L. Girlanda, R. Schiavilla, A. Kievsky, A. Lovato, L. E. Marcucci, S. C. Pieper, M. Viviani, and R. B. Wiringa, Phys. Rev. C94, 054007 (2016).
- [60] M. Piarulli et al., Phys. Rev. Lett. 120, 052503 (2018).
- [61] A. Baroni, R. Schiavilla, L. E. Marcucci, L. Girlanda, A. Kievsky, A. Lovato, S. Pastore, M. Piarulli, S. C. Pieper, M. Viviani, and R. B. Wiringa, Phys. Rev. C 98, 044003 (2018).
- [62] A. Gezerlis, I. Tews, E. Epelbaum, M. Freunek, S. Gandolfi, K. Hebeler, A. Nogga, and A. Schwenk, Phys. Rev. C 90, 054323 (2014).
- [63] J. E. Lynn, I. Tews, J. Carlson, S. Gandolfi, A. Gezerlis, K. E. Schmidt, and A. Schwenk, Phys. Rev. Lett. 116, 062501 (2016).
- [64] D. Lonardoni, S. Gandolfi, J. E. Lynn, C. Petrie, J. Carlson, K. E. Schmidt, and A. Schwenk, Phys. Rev. C 97, 044318 (2018).
- [65] M. Vanhalst, J. Ryckebusch, and W. Cosyn, Phys. Rev. C 86, 044619 (2012).
- [66] J. Arrington, A. Daniel, D. B. Day, N. Fomin, D. Gaskell, and P. Solvignon, Phys. Rev. C 86, 065204 (2012).
- [67] M. M. Sargsian, D. B. Day, L. L. Frankfurt, and M. I. Strikman, Phys. Rev. C 100, 044320 (2019), arXiv:1910.14663 [nucl-th].
- [68] M. M. Sargsian, Phys. Rev. C 89, 034305 (2014).
- [69] M. McGauley and M. M. Sargsian, (2011), arXiv:1102.3973 [nucl-th].

[70] S. N. More, S. K. Bogner, and R. J. Furnstahl, Phys. Rev. C 96, 054004 (2017), arXiv:1708.03315 [nucl-th].