# Data center top of rack switch to multiple spine switches optical wireless uplinks

Abrar S. Alhazmi<sup>1</sup>, Osama Zwaid Alsulami<sup>1</sup>, T. E. H. El-Gorashi<sup>1</sup>,
Mohammed T. Alresheedi<sup>2</sup> and Jaafar M. H. Elmirghani<sup>1</sup>

School of Electronic and Electrical Engineering, University of Leeds, LS2 9JT, United Kingdom

Department of Electrical Engineering, King Saud University, Riyadh, Kingdom of Saudi Arabia elasal@leeds.ac.uk, ml15ozma@leeds.ac.uk, t.e.h.elgorashi@leeds.ac.uk,
malresheedi@ksu.edu.saj m.h.elmirghani@leeds.ac.uk

#### **ABSTRACT**

Infrared (IR) uplinks can achieve high data rates, which are essential in a range of applications. This paper introduces a novel approach to enable data centre uplink communication. We introduce a novel method to enable communication between racks and spine switches. In our proposed data centre, we consider three racks, each of which has its own angle diversity transmitter (ADT) that is located on top of the rack. Four wide field of view receivers are fixed to the ceiling of the data centre. Each such receiver is connected to a spine switch. We evaluate the performance of our proposed system when each link operates at a data rate above 2.8 Gb/s. Multiple links can be used to achieve higher data rates using the space or wavelength dimensions. The results show that our proposed system has the ability to work at a high data rate with good performance while using simple on-off-keying.

Keywords: Angle diversity receivers; Data centers; Uplink design; Optical wireless

## 1. INTRODUCTION

Optical wireless communication (OWC) systems were proposed more than 30 years ago as a type of broadband technology [1]. Wireless information transmission through OWC links uses the optical spectrum to unlock higher information rates, which can be used for six-generation (6G) communication frameworks. OWC is a promising solution that can permit much higher information rates in 6G. OWC systems have gained the interest of many researchers [2], [3]. In OWC, infrared (IR) or visible light (VL) can be used to send the data from the transmitter to the receiver [4].

OWC systems use laser diodes, or light-emitting diodes, to transfer light from a transmitter through free space to an optical receiver and finally to fiber optic systems [5], [6]. More benefits can be obtained using IR compared with radio frequency (RF) [7], [8]. These advantages include immunity against interference caused by nearby electrical devices and a wider transmission bandwidth. In addition, IR systems have shorter transmission ranges compared with RF systems [9]. This makes IR systems ideal for indoor environments. Moreover, IR systems offer a higher data rate compared with RF systems, making them suitable for systems that intrinsically require high data rates, such as data centers. Many studies have demonstrated that OWC frameworks can transmit data at rates reaching 25 Gb/s in indoor environments [10] – [21]. Nevertheless, OWC have only recently been considered as candidates for commercial applications when the data requirements increased and the cost of both the transmitter and the receiver components became affordable [22] – [24].

It should be noted that in data center uplinks, transmitters are located on top of the racks, whereas receivers are placed on the ceiling. Uplink OWC systems were studied in [23], [24]. Spot diffusing schemes can be used to improve the signal to noise ratio [25] – [29]. In addition, the performance of the system can be more improved by using diversity approaches [30] – [33].

In this paper, we propose and design an angle diversity transmitter (ADT) to achieve high data rate links for uplink communication in the data center. In the data center, we considered three racks, each of which had its own ADT. In addition, four wide field of view (WFOV) receivers were installed on the ceiling of the data center linking to the four spine switches.

The remainder of this paper is organized as follows: Section 2 presents the data center structure and Section 3 describes the optical receiver design. Section 4 presents the optical transmitter structure. Section 5 discusses the simulation environment and results. The paper's conclusions are given in Section 6.

## 2. DATA CENTER STRUCTURE

In our simulation, the data center is divided into pods and each pod has dimensions  $8 \text{ m} \times 8 \text{ m} \times 3 \text{ m}$  (length  $\times$  width  $\times$  height), which are similar to the pod dimensions in [34], as shown in Figure 1. As the figure illustrates, the simulation uses a vacant pod without any windows or doors, and the pod is assumed to be unfurnished. In this work, the data center comprises three racks located at (1 m, 1 m, and 0.25 m), (4 m, 4 m, and 0.25 m), and (4 m, 7 m, and 0.25 m). The rack dimensions are 0.6 m x 1.2 m x 1.75 m, and each rack has a top-of-rack (ToR) switch. In addition, the data center has four equally spaced spine switches fixed to the room's ceiling. An ADT is located on top of each rack.

An ADT is located at the top of each rack, directing its line-of-sight beams to the receivers. Figure 1 illustrates the data center with multiple racks, and each rack has a ToR switch. There are multiple spine switches linking to the receivers in the ceiling. The racks are raised 0.25 m above the main floor.

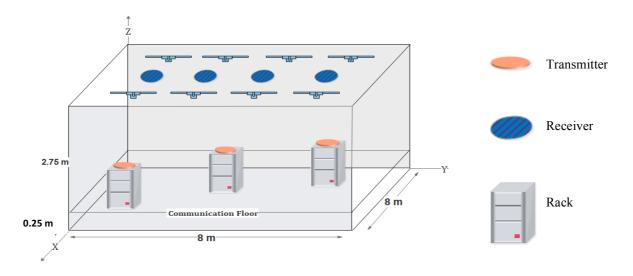


Figure 1. The data center setup.

#### 3. OPTICAL RECEIVER DESIGN

In this paper, a row of optical receivers is located along the middle of the ceiling (see Figure 1) at four equally spaced locations, namely, (4, 1, 3), (4, 3, 3), (4, 5, 3), and (4, 7, 3). We used a WFOV receiver in the present work, which has a 90° field of view (FOV), with an area equal to 20 mm<sup>2</sup> to support high data rates. In addition, the responsivity of the optical receiver was 0.6 A/W [35], [36].

## 4. OPTICAL TRANSMITTER DESIGN

In this study, we employed an ADT, as used in [37] - [39]. The ADT consisted of four branches. Two angles were used to assign the direction of each branch of the ADT, namely, azimuth and elevation. In our ADT, the azimuth angles of the branches of the ADT at the corner of the data center (1.3 m, 1.6 m, 2 m), are set to  $348^{\circ}$ ,  $27^{\circ}$ ,  $51^{\circ}$ , and  $63^{\circ}$ ; and the elevation angles are set at  $20^{\circ}$ ,  $18^{\circ}$ ,  $13^{\circ}$ , and  $9^{\circ}$ . The azimuth angles of the second ADT at the center of the data center (4 m, 4 m, 2 m) are set to  $270^{\circ}$ ,  $270^{\circ}$ ,  $90^{\circ}$ , and  $90^{\circ}$ ; and the elevation angles are set to  $18^{\circ}$ ,  $45^{\circ}$ ,  $45^{\circ}$ , and  $18^{\circ}$ . The azimuth angles of the third ADT transmitter at the data center pod corner, ie at (4 m, 6.7 m, 2 m) are set to  $270^{\circ}$ ,  $270^{\circ}$ ,  $270^{\circ}$ , and  $90^{\circ}$ , and elevation angles sare et to  $10^{\circ}$ ,  $15^{\circ}$ ,  $30^{\circ}$ , and  $73^{\circ}$ . In addition, the semi-angle at half power of each branch is set to  $2^{\circ}$ . It should be noted that the azimuth, elevation, and semi-angle at half power of the ADT were selected to enable each branch of the ADT to serve one receiver. Each branch of each ADT emits 150 mW [40], [41] optical power.

#### 5. SIMULATION SETUP AND RESULTS

In this section, we evaluate the performance of our proposed ADT for the data center links. The simulation was carried out using ray tracing [42]. The results are presented in terms of the signal-to-noise ratio (SNR) and data rate. Every individual receiver was served by one branch of an ADT.

Observing the rack locations in Figure 1, a rack at the center of the data center has a very short link to the spine switch just above it but has longer links to the spine switches at the edges of the room. Similarly, the racks at the edges of the room have short links to the spine switches just above them but have very long links to the spine switches at the other edge of the room.

The SNR should be high in order to enable high data rates and to reduce the bit error rate (BER). For on-off keying (OOK), the BER is given as [43]:

$$BER = Q\sqrt{SNR} \tag{1}$$

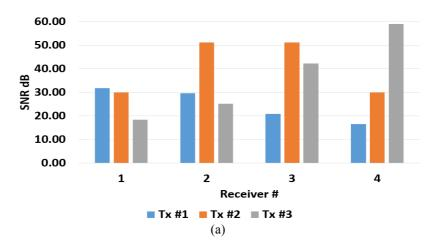
The SNR assuming OOK modulation was computed using [44]:

$$SNR = \frac{(R(P_{S1} - P_{S0})^2)}{\sigma_t^2} \tag{2}$$

where R is the photodetector responsivity (R = 0.6A/W),  $P_{S1}$  is the power associated with logic 1,  $P_{S0}$  is the power associated with logic 0, and  $\sigma_t^2$  is the total noise due to the received signal and receiver noise current spectral density. The receiver input noise current was 4.47 pA/ $\sqrt{\text{Hz}}$  for the 5 GHz receiver used [45]. The calculation of  $\sigma_t^2$  can be found in [46], [47]:

$$\sigma_t^2 = \sigma_{pr}^2 + \sigma_{bn}^2 + \sigma_{sig}^2 \tag{3}$$

where  $\sigma_{pr}^2$  is the mean square receiver preamplifier noise,  $\sigma_{bn}^2$  is the mean square background shot noise and  $\sigma_{sig}^2$  is the mean signal induced shot noise. Figure 2a provides a comparison of the SNR (dB) of the three ADT links, quoted as the SNR at each receiver (R1, R2, R3, and R4). As can be seen, our proposed data center links can provide a good data rate with a acceptable SNR. The SNR of each receiver (R1, R2, R3 and R4) when the links operate at a data rate of at least 2.8 Gb/s, is illustrated in Figure 2a. As can be seen, our proposed data center links can provide SNR not less than 15.6 dB, which is needed to achieve a BER of  $10^{-9}$ . Receiver one (R1) has the lowest performance. This is due to the fact that the distance between this receiver and its ADT is high. In addition, R2 and R3 have the same performance for transmitter 2, and R1 and R4 have the same performance for transmitter 2. It should be noted that a shorter communication distance leads to reduced power loss and, as a result, a higher SNR, while the links operate at a high data rate. Figure 2b shows the achievable data rate of our proposed uplink communication data center system, which is 7 Gb/s for all receiver from different racks except receiver 1 from rack 3 and receiver 4 from rack 1 which support around 2.8 Gb/s due to the long distance between the rack and receiver. This data rate can be increased by utilizing higher transmit powers for these links as the data centre pods are enclosed and eye safety can be handled by restricting access and by switching off the lasers when the doors open to allow human access.



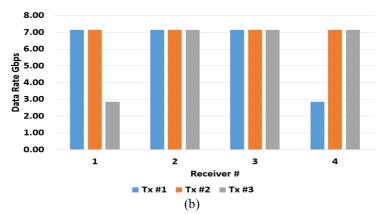


Figure 2. The optical wireless data centre system. (a) signal-to-noise ratio (SNR) and (b) data rate of angle diversity transmitter (ADT) with wide field of view receiver (WFOVR).

## 6. CONCLUSIONS

In this paper, we proposed, designed, and evaluated an ADT for high-data-rate data center links. The data center setup considered had three racks, and each rack has its own ADT located at the top of the rack. Four receivers were located on the ceiling linking to spine switches, and each receiver was served by one branch of the ADT. The results showed that our proposed data center links worked at a data rate of 7 Gb/s while some receivers achieved just 2.8 Gb/s, with SNR not less than 15.6 dB.

#### **ACKNOWLEDGEMENTS**

The authors would like to acknowledge funding from the Engineering and Physical Sciences Research Council (EPSRC) INTERNET (EP/H040536/1), STAR (EP/K016873/1) and TOWS (EP/S016570/1) projects. The authors extend their appreciation to the deanship of Scientific Research under the International Scientific Partnership Program ISPP at King Saud University, Kingdom of Saudi Arabia for funding this research work through ISPP#0093. ASA would like to thank Taibah University in the Kingdom of Saudi Arabia for funding her PhD scholarship, OZA would like to thank Umm Al-Qura University in the Kingdom of Saudi Arabia for funding his PhD scholarship, all data are provided in full in the results section of this paper.

#### REFERENCES

- 1. J. M. Kahn and J. R. Barry, "Wireless infrared communications," Proceedings of the IEEE, vol. 85, no. 2, pp. 265-298, 1997.
- A. T. Hussein and J. M. H. Elmirghani, "Mobile Multi-Gigabit Visible Light Communication System in Realistic Indoor Environment," *IEEE/OSA Journal of Lightwave Technology*, vol. 33, no. 15, pp. 3293–3307, 2015.
- A. T. Hussein, M. T. Alresheedi, and J. M. H. Elmirghani, "20 Gb/s Mobile Indoor Visible Light Communication System Employing Beam Steering and Computer Generated Holograms," *IEEE/OSA Journal of Lightwave Technology*, vol. 33, no. 24, pp. 5242–5260, 2015
- 4. T. Komine and M. Nakagawa, "Fundamental analysis for visible-light communication system using LED lights," IEEE transactions on Consumer Electronics, vol. 50, no. 1, pp. 100-107, 2004.
- Z. Ghassemlooy, W. Popoola, and S. Rajbhandari, Optical wireless communications: system and channel modelling with Matlab®. 2012.
- 6. Zafar, M. Bakaul, and R. Parthiban, "Laser-diode-based visible lightcommunication: Toward gigabit class communication," IEEE Commun.Mag., vol. 55, no. 2, pp. 144–151, Feb. 2017.
- A. T. Hussein and J. M. H. Elmirghani, "10 Gbps Mobile Visible Light Communication System Employing Angle Diversity, Imaging Receivers, and Relay Nodes," IEEE/OSA Journal of Optical Communications and Networking, vol. 7, no. 8, pp. 718–735, 2015
- 8. F. E. Alsaadi, M. Nikkar, and J. M. H. Elmirghani, "Adaptive mobile optical wireless systems employing a beam clustering method, diversity detection, and relay nodes," IEEE Trans. Commun., vol. 58, no. 3, pp. 869–879, 2010.
- 9. G. Einarsson, Principles of lightwave communications. Wiley, 1996.
- 10. F. E. Alsaadi, M. A. Alhartomi, and J. M. Elmirghani, "Fast and efficient adaptation algorithms for multi-gigabit wireless infrared systems," *IEEE/OSA Journal of Lightwave Technology*, vol. 31, no. 23, pp. 3735-3751, 2013.
- 11. A. T. Hussein, M. T. Alresheedi, and J. M. Elmirghani, "25 Gbps mobile visible light communication system employing fast adaptation techniques," in 2016 18th International Conference on Transparent Optical Networks (ICTON), 2016: IEEE, pp. 1-7.
- 12. A. T. Hussein, M. T. Alresheedi and J. M. H. Elmirghani, "Fast and Efficient Adaptation Techniques for Visible Light Communication Systems," *IEEE/OSA Journal of Optical Communications and Networking*, vol. 8, No. 6, pp. 382-397, 2016.
- 13. Younus SH, Al-Hameed AA, Hussein AT, Alresheedi MT, Elmirghani JMH. Parallel Data Transmission in Indoor Visible Light Communication Systems. IEEE Access. 2019;7:1126 –1138.
- F. E. Alsaadi and J. M. H. Elmirghani, "Adaptive mobile line strip multibeam MC-CDMA optical wireless system employing imaging detection in a real indoor environment," *IEEE Journal on Selected Areas in Communications*, vol. 27, no. 9, pp. 1663– 1675, 2009
- 15. F. E. Alsaadi and J. M. H. Elmirghani, "High-speed spot diffusing mobile optical wireless system employing beam angle and power adaptation and imaging receivers," *IEEE/OSA Journal of Lightwave Technology*, vol. 28, no. 16, pp. 2191–2206, 2010.

- 16. F. E. Alsaadi and J. M. H. Elmirghani, "Mobile Multi-gigabit Indoor Optical Wireless Systems Employing Multibeam Power Adaptation and Imaging Diversity Receivers," IEEE/OSA Journal of Optical Communications and Networking, vol. 3, no. 1, pp.
- F. E. Alsaadi and J. M. H. Elmirghani, "Performance evaluation of 2.5 Gbit/s and 5 Gbit/s optical wireless systems employing a two dimensional adaptive beam clustering method and imaging diversity detection," IEEE Journal on Selected Areas in Communications, vol. 27, no. 8, pp. 1507-1519, 2009.
- M. T. Alresheedi and J. M. H. Elmirghani, "Performance evaluation of 5 Gbit/s and 10 Gbit/s mobile optical wireless systems employing beam angle and power adaptation with diversity receivers," IEEE Journal on Selected Areas in Communications, vol. 29, no. 6, pp. 1328-1340, 2011.
- J.M.H. Elmirghani, and R.A. Cryan, "New PPM CDMA hybrid for indoor diffuse infrared channels," Electron. Lett, vol 30, No 20, pp. 1646-1647, 29 Sept. 1994.

  M. T. Alresheedi and J. M. H. Elmirghani, "10 Gb/s indoor optical wireless systems employing beam delay, power, and angle
- adaptation methods with imaging detection," IEEE/OSA Journal of Lightwave Technology, vol. 30, no. 12, pp. 1843–1856, 2012.
- F. E. Alsaadi and J. M. H. Elmirghani, "Adaptive mobile spot diffusing angle diversity MC-CDMA optical wireless system in a real indoor environment," IEEE Transactions on Wireless Communications, vol. 8, no. 4, pp. 2187–2192, 2009.
- F. H. Fitzek and M. D. Katz, Cognitive wireless networks: concepts, methodologies and visions inspiring the age of enlightenment of wireless communications. Springer Science & Business Media, 2007.
- M. T. Alresheedi, A. T. Hussein, and J. M. H. Elmirghani, "Uplink design in VLC systems with IR sources and beam steering," IET Communications, vol. 11, no. 3, pp. 311-317, 2017.
- O. Z. Alsulami, M. T. Alresheedi, and J. M. Elmirghani, "Infrared uplink design for visible light communication (VLC) systems with beam steering," in 2019 IEEE International Conference on Computational Science and Engineering (CSE) and IEEE International Conference on Embedded and Ubiquitous Computing (EUC), 2019: IEEE, pp. 57-60.
- A. G. Al-Ghamdi and J. M. H. Elmirghani, "Spot diffusing technique and angle diversity performance for high speed indoor diffuse infra-red wireless transmission," IEE Proc. Optoelectron., vol. 151, no. 1, pp. 46-52, 2004.
- A. Al-Ghamdi, and J.M.H. Elmirghani, "Line Strip Spot-diffusing Transmitter Configuration for Optical Wireless systems Influenced by Background Noise and Multipath Dispersion," *IEEE Transactions on communication*, vol. 52, No. 1, pp. 37-45, 2004.
- A. Al-Ghamdi, and J.M.H. Elmirghani, "Analysis of diffuse optical wireless channels employing spot diffusing techniques, diversity receivers, and combining schemes," IEEE Transactions on communication, Vol. 52, No. 10, pp. 1622-1631, 2004.
- A. G. Al-Ghamdi and J. M. H. Elmirghani, "Characterization of mobile spot diffusing optical wireless systems with receiver diversity," ICC'04 IEEE International Conference on Communications, vol. 1, pp. 133-138, Paris, 20-24 June 2004.
- K. L. Sterckx, J. M. H. Elmirghani, and R. A. Cryan, "Pyramidal fly-eye detection antenna for optical wireless systems," Optical Wireless Communication (Ref. No. 1999/128), IEE Colloq., pp. 5/1-5/6, 1999.
- K.L. Sterckx, J.M.H. Elmirghani, and R.A. Cryan, "Sensitivity assessment of a three-segment pyrimadal fly-eye detector in a semidisperse optical wireless communication link," IEE Proceedings Optoelectronics, vol. 147, No. 4, pp. 286-294, 2000.
- A. Al-Ghamdi, and J.M.H. Elmirghani, "Optimisation of a PFDR antenna in a fully diffuse OW system influenced by background noise and multipath propagation," IEEE Transactions on Communication, vol. 51, No. 12, pp. 2103-2114, 2003.
- H.H. Chan, H.H., K.L. Sterckx, J.M.H. Elmirghani, and R.A. Cryan, "Performance of optical wireless OOK and PPM systems under the constraints of ambient noise and multipath dispersion," IEEE Communications Magazine, Vol. 36, No. 12, pp. 83-87,
- A. Al-Ghamdi, and J.M.H. Elmirghani, "Performance evaluation of a triangular pyramidal fly-eye diversity detector for optical wireless communications," IEEE Communications Magazine, vol. 41, No. 3, pp. 80-86, 2003.
- O. Z. Alsulami, M. O. I. Musa, M. T. Alresheedi, and J. M. H. Elmirghani, "Visible light optical data centre links," in 2019 21st International Conference on Transparent Optical Networks (ICTON), 2019, pp. 1-5.
- F. E. S. Alsaadi, MIMO MC-CDMA Systems over indoor optical wireless communication channels. University of Leeds, 2011.
- M. T. Alresheedi and J. M. Elmirghani, "Hologram selection in realistic indoor optical wireless systems with angle diversity receivers," IEEE/OSA Journal of Optical Communications and Networking, vol. 7, no. 8, pp. 797-813, 2015
- O. Z. Alsulami, M. T. Alresheedi, and J. M. Elmirghani, "Transmitter diversity with beam steering," in 2019 21st International Conference on Transparent Optical Networks (ICTON), 2019: IEEE, pp. 1-5.
- S. H. Younus and J. M. Elmirghani, "WDM for high-speed indoor visible light communication system," in 2017 19th International Conference on Transparent Optical Networks (ICTON), 2017: IEEE, pp. 1-6.
- S. H. Younus, A. T. Hussein, M. T. Alresheedi, and J. M. Elmirghani, "CGH for indoor visible light communication system," IEEE Access, vol. 5, pp. 24988-25004, 2017.
- I. E. Commission, "Safety of laser products-Part 1: Equipment classification, requirements and user's guide," 2001.
- 41. J. B. Carruthers, Wireless infrared communications. Encyclopedia of telecommunications, 2003.
- J. R. Barry, J. M. Kahn, W. J. Krause, E. A. Lee, and D. G. Messerschmitt, "Simulation of multipath impulse response for indoor wireless optical channels," IEEE Journal Selected Areas Communication, vol.11, no.3, pp.367379, 1993
- A. Al-Ghamdi and J. M. Elmirghani, "Optimization of a triangular PFDR antenna in a fully diffuse OW system influenced by background noise and multipath propagation," IEEE transactions on communications, vol. 51, no. 12, pp. 2103-2114, 2003.
- F. E. Alsaadi, M. A. Alhartomi, and J. M. Elmirghani, "Fast and efficient adaptation algorithms for multi-gigabit wireless infrared systems," Journal of Lightwave Technology, vol. 31, no. 23, pp. 3735-3751, 2013.
- O. Z. Alsulami et al., "Optimum resource allocation in optical wireless systems with energy-efficient fog and cloud architectures," Philosophical Transactions of the Royal Society A, vol. 378, no. 2169, p. 20190188, 2020.
- O. Z. Alsulami, M. T. Alresheedi, and J. M. Elmirghani, "Optical Wireless cabin communication system," in 2019 IEEE Conference on Standards for Communications and Networking (CSCN), 2019: IEEE, pp. 1-4.
- S. H. Younus and J. M. H. Elmirghani, "WDM for high-speed indoor visible light communication system," in *International* Conference on Transparent Optical Networks, 2017, pp. 1–6.