Scalable Mining of Maximal Quasi-Cliques: An Algorithm-System Codesign Approach

Guimu Guo*, Da Yan*, M. Tamer Özsu[†], Zhe Jiang[‡], Jalal Majed Khalil*

Guimu Guo and Da Yan are parallel first authors

*Department of Computer Science, The University of Alabama at Birmingham {guimuguo, yanda, jalalk}@uab.edu [†]David R. Cheriton School of Computer Science, University of Waterloo [‡]Department of Computer Science, University of Alabama zjiang@cs.ua.edu

ABSTRACT

Given a user-specified minimum degree threshold γ , a γ -quasiclique is a subgraph $g = (V_g, E_g)$ where each vertex $v \in V_g$ connects to at least γ fraction of the other vertices (i.e., $\lceil \gamma \cdot (|V_g| - 1) \rceil$ vertices) in g. Quasi-clique is one of the most natural definitions for dense structures useful in finding communities in social networks and discovering significant biomolecule structures and pathways. However, mining maximal quasi-cliques is notoriously expensive.

In this paper, we design parallel algorithms for mining maximal quasi-cliques on G-thinker, a recent distributed framework targeting divide-and-conquer graph mining algorithms that decomposes the mining into compute-intensive tasks to fully utilize CPU cores. However, we found that directly using G-thinker results in the straggler problem due to (i) the drastic load imbalance among different tasks and (ii) the difficulty of predicting the task running time and the time growth with task-subgraph size. We address these challenges by redesigning G-thinker's execution engine to prioritize long-running tasks for mining, and by utilizing a novel timeout strategy to effectively decompose the mining workloads of long-running tasks to improve load balancing. While this system redesign applies to many other expensive dense subgraph mining problems, this paper verifies the idea by adapting the state-of-theart quasi-clique algorithm, Quick, to our redesigned G-thinker. We improve Quick by integrating new pruning rules, and fixing some missed boundary cases that could lead to missed results. Extensive experiments verify that our new solution scales well with the number of CPU cores, achieving 201× runtime speedup when mining a graph with 3.77M vertices and 16.5M edges in a 16-node cluster.

PVLDB Reference Format:

Guimu Guo, Da Yan, M. Tamer Özsu, Zhe Jiang, . Scalable Mining of Maximal Quasi-Cliques: An Algorithm-System Codesign Approach. *PVLDB*, 12(xxx): xxxx-yyyy, 2019.

1. INTRODUCTION

Given a degree threshold γ and an undirected graph G, a γ -quasiclique is a subgraph of G, denoted by $g = (V_g, E_g)$, where each

Proceedings of the VLDB Endowment, Vol. 12, No. xxx ISSN 2150-8097.

DOI: https://doi.org/10.14778/xxxxxxxxxxxxxxx

vertex connects to at least $\lceil \gamma \cdot (|V_g| - 1) \rceil$ other vertices in g. Quasiclique is a natural generalization of clique that is useful in mining various networks, such as finding protein complexes or biologically relevant functional groups [8, 28, 5, 10, 20, 34], and social communities [24, 19] that can correspond to cybercriminals [36], botnets [33, 36] and spam/phishing email sources [35, 32].

Mining maximal quasi-cliques is notoriously expensive [31] and the state-of-the-art algorithms [25, 30, 38] were only tested on small graphs. For example, Quick [25], the best among existing algorithms, was only tested on graphs with thousands of vertices [25]. This has hampered its use in real applications involving big graphs.

In this paper, we design parallel algorithms for mining maximal quasi-cliques that scale to big graphs. Our algorithms follow the idea of divide and conquer which partitions the problem of mining a big graph into tasks that mine smaller subgraphs for concurrent execution, which has been made possible recently by the G-thinker [37] framework for distributed graph mining that avoids the IO bottleneck for data movement that exists in other existing data-intensive systems. In fact, it is found that using conventional IO-bound data-intensive systems could result in a throughput comparable or even less than a single-threaded program [2, 13], making it a must to use a compute-intensive framework like G-thinker.

However, we found that porting such a divide-and-conquer algorithm (hereafter called divisible algorithm for simplicity) directly to the current G-thinker implementation still leads to the straggler problem. This is because the state-of-the-art divisible algorithms for mining dense subgraphs such as quasi-cliques and k-plexes [15] are much more difficult than the applications that G-thinker already implemented, such as maximum clique finding and triangle counting [37]. Specifically, [31] showed that even the problem of detecting whether a given quasi-clique in a graph is maximal is NPhard, while [15] showed that "(i) maximal k-plexes are even more numerous than maximal cliques", and that "(ii) the most efficient algorithms in the literature for computing maximal k-plexes can only be used on small-size graphs". Unlike those simpler problems considered in [37] where the runtimes of individual tasks are relatively short compared with the entire mining workloads, quasiclique mining generates tasks of drastically different running time which was not sufficiently handled by the G-thinker engine.

We remark that while the existing execution engine of G-thinker is insufficient, its graph-divisible computing paradigm is a perfect fit for dense subgraph mining problems, and all we need to do is to redesign G-thinker's engine to address the straggler problem. After all, before G-thinker, such parallelization was not easy: [31] makes it a future work "Can the algorithms for quasi-cliques be parallelized effectively?", while [15] indicated that "We are not aware of parallel techniques for implementing the all_plexes() sub-routine, and we leave this for future work". Addressing the load balanc-

This work is licensed under the Creative Commons Attribution-NonCommercial-NoDerivatives 4.0 International License. To view a copy of this license, visit http://creativecommons.org/licenses/by-nc-nd/4.0/. For any use beyond those covered by this license, obtain permission by emailing info@vldb.org. Copyright is held by the owner/author(s). Publication rights licensed to the VLDB Endowment.

ing issue of G-thinker would not only benefit parallel quasi-clique mining, but also the parallelization of many other graph-divisible algorithms for mining dense subgraphs [7, 15, 16, 27, 11, 26, 17].

We adopt an algorithm-system codesign approach to parallelize quasi-clique mining, and the main contributions are as follows:

- We redesigned G-thinker's execution engine to prioritize the execution of big tasks that tend to be stragglers. Specifically, we add a global task queue to keep big tasks which is shared by all mining threads in a machine for prioritized fetching; task stealing is used to balance big tasks among machines.
- We improved Quick by integrating new pruning rules that are highly effective, and fixing some missed boundary cases in Quick that could lead to missed results. The new algorithm, called Quick+, is then parallelized using G-thinker API.
- We achieve effective and early decomposition of big tasks by a novel timeout strategy, without the need to predict task running time which is very difficult.

The efficiency of our parallel solution has been extensively verified over various real graph datasets. For example, in our 16-node cluster, we are able to obtain $201 \times$ speedup when mining 0.89quasi-cliques on the *Patent* graph with 3.77M vertices and 16.5M edges in a 16-node cluster: the total serial mining time of 25,369 seconds are computed by our parallel solution in 126 seconds.

The rest of this paper is organized as follows. Section 2 reviews those related work closely related to quasi-clique mining and graph computing time prediction. Section 3 formally defines our notations, the general divisible algorithmic framework for dense subgraph mining which is also adopted by Quick and our Quick+, and which is amenable to parallelization in G-thinker. Section 4 then demonstrates that the tasks of Quick+ can have drastically different running time, and describes the straggler problem that we faced. Section 5 then reviews the original execution engine of G-thinker and describes our redesign to prioritize big tasks for execution. Section 6 then outlines our Quick+ algorithm and Section 7 presents its adaptation on G-thinker as well as another version of it using timeout-based task decomposition. Finally, Section 8 reports our experiments and Section 9 concludes this paper.

2. RELATED WORK

A few seminal works devised branch-and-bound subgraph searching algorithms for mining quasi-cliques, such as Crochet [30, 21] and Cocain [38] which finally led to the Quick algorithm [25] that integrated all previous search space pruning techniques and added new effective ones. However, we find that some pruning techniques are not utilized or fully utilized by Quick. Even worse, Quick may miss results. We will elaborate on these weaknesses in Section 6.

Sanei-Mehri et al. [31] noticed that if γ' -quasi-cliques ($\gamma' > \gamma$) are mined first using Quick which are faster to find, then it is more efficient to expand these "kernels" to generate γ -quasi-cliques than to mine them from the original graph. Their kernel expansion is conducted only on those largest γ' -quasi-cliques extracted by postprocessing, in order to find big γ -quasi-cliques as opposed to all of them to keep time tractable. However, this work does not fundamentally address the scalability issue: (1) it only studies the problem of enumerating k big maximal quasi-cliques containing kernels rather than all valid ones, and these subgraphs can be clustered in one region (e.g., they overlap on a smaller clique) while missing results on other parts of the data graph, compromising result diversity; (2) the method still needs to first find some γ' -quasi-cliques to grow from and this first step is still using Quick; and (3) the method is not guaranteed to return exactly the set of top-k maximal quasicliques. We remark that the kernel-based acceleration technique is

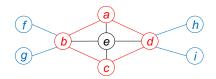


Figure 1: An Illustrative Graph

orthogonal to our parallel algorithm and can be easily incorporated; however, as Section 8 shall show, the performance of this solution is only faster than our exact solution when k is very small.

Other than [31], quasi-cliques have seldom been considered in a big graph setting. Quick [25] was only tested on two small graphs: one with 4,932 vertices and 17,201 edges, and the other with 1,846 vertices and 5,929 edges. In fact, earlier works [30, 21, 38] formulate quasi-clique mining as frequent pattern mining problems where the goal is to find quasi-clique patterns that appear in a significant portion of small graph transactions in a graph database. Some works consider big graphs but not the problem of finding all valid quasi-cliques, but rather those that contain a particular vertex or a set of query vertices [23, 12, 14] to aggressively narrow down the search space by sacrificing result diversity, with some additional pruning rules beyond Quick, some in the query-vertex context.

There is another definition of quasi-clique based on edge density [4, 29, 14] rather than vertex degree, but it is essentially a different kind of dense subgraph definition. As [14] indicates, the edge-density based quasi-cliques are less dense than our degreebased quasi-cliques, and thus we focus on degree-based quasi-cliques in this paper as in [14]. Brunato et al. [9] further consider both vertex degree and edge density. There are also many other definitions of dense subgraphs [7, 15, 16, 27, 11, 26, 17], and they all follow a similar divisible algorithmic framework as Quick (c.f. Section 3).

A recent work proposed to use machine learning to predict the running time of graph computation for workload partitioning [18], but the graph algorithms considered there are iterative algorithms that do not have unpredictable pruning rules and thus the running time can be easily estimated. This is not the case in quasi-clique mining (c.f. Section 4), and dense subgraph mining in general which adopts divide-and-conquer (and often recursive) algorithms, calling for a new solution for effective task workload partitioning.

3. PRELIMINARIES

Graph Notations. We consider an undirected graph G = (V, E)where V (resp. E) is the set of vertices (resp. edges). The vertex set of a graph G can also be explicitly denoted as V(G). We use G(S) to denote the subgraph of G induced by a vertex set $S \subseteq V$, and use |S| to denote the number of vertices in S. We also abuse the notation and use v to mean the singleton set $\{v\}$. We denote the set of neighbors of a vertex v in G by N(v), and denote the degree of v in G by d(v) = |N(v)|. Given a vertex subset $V' \subseteq V$, we define $N_{V'}(v) = \{u \mid (u, v) \in E, u \in V'\}$, i.e., $N_{V'}(v)$ is the set of v's neighbors inside V', and we also define $d_{V'}(v) = |N_{V'}(v)|$.

To illustrate the notations, consider the graph G shown in Figure 1. Let us use v_a to denote Vertex (a) (the same for other vertices), thus we have $N(v_d) = \{v_a, v_c, v_e, v_h, v_i\}$ and $d(v_d) = 5$. Also, let $S = \{v_a, v_b, v_c, v_d, v_e\}$, then G(S) is the subgraph of G consisting of the vertices and edges in red and black.

Given two vertices $u, v \in V$, we define $\delta(u, v)$ as the number of edges on the shortest path between u and v. We call G as connected if $\delta(u, v) < \infty$ for any $u, v \in V$. We further define $N_k(v) = \{u \mid \delta(u, v) = k\}$ and define $N_k^+(v) = \{u \mid \delta(u, v) \leq k\}$. In a nutshell, $N_k^+(v)$ are the set of vertices reachable from v within k hops, and $N_k(v)$ are the set of vertices reachable from v in k

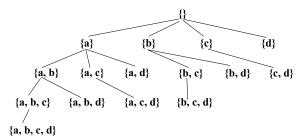


Figure 2: Set-Enumeration Tree

hops but not in (k-1) hops. Then, we have $N_0(v) = v$ and $N_1(v) = N(v)$, and $N_k^+(v) = N_0(v) + N_1(v) + \ldots + N_k(v)$. For 2-hop neighbors, we define $B(v) = N_2(v)$ and $\mathbb{B}(v) = N_2^+(v)$.

To illustrate using Figure 1, we have $N(v_e) = \{v_a, v_b, v_c, v_d\}, B(v_e) = \{v_f, v_g, v_h, v_i\}, \text{ and } \mathbb{B}(v_e) \text{ consisting of all vertices.}$

Problem Definition. We next formally define our problem.

DEFINITION 1 (γ -QUASI-CLIQUE). A graph G = (V, E) is a γ -quasi-clique ($0 \le \gamma \le 1$) if G is connected, and for every vertex $v \in V$, its degree $d(v) \ge \lceil \gamma \cdot (|V| - 1) \rceil$.

If a graph is a γ -quasi-clique, then its subgraphs usually become uninteresting, so we only mine maximal γ -quasi-clique as follows:

DEFINITION 2 (MAXIMAL γ -QUASI-CLIQUE). Given graph G = (V, E) and a vertex set $S \subseteq V$, G(S) is a maximal γ -quasiclique of G if G(S) is a γ -quasi-clique, and there does not exist a superset $S' \supset S$ such that G(S') is a γ -quasi-clique.

To illustrate using Figure 1, consider $S_1 = \{v_a, v_b, v_c, v_d\}$ (i.e., vertices in red) and $S_2 = S_1 \cup v_e$. If we set $\gamma = 0.6$, then both S_1 and S_2 are γ -quasi-cliques: every vertex in S_1 has at least 2 neighbors in $G(S_1)$ among the other 3 vertices (and 2/3 > 0.6), while every vertex in S_2 has at least 3 neighbors in $G(S_2)$ among the other 4 vertices (and 3/4 > 0.6). Also, since $S_1 \subset S_2$, $G(S_1)$ is not a maximal γ -quasi-clique.

In the literature of dense subgraph mining, researchers usually only strive to find big dense subgraphs, such as the largest dense subgraph [27, 15, 26, 23], the top-k largest ones [31], and those larger than a predefined size threshold [15, 16, 25]. There are two reasons. (i) Small dense subgraphs are common and thus statistically insignificant and not interesting. For example, a single vertex itself is a quasi-clique for any γ , and so is an edge with its two endvertices. (ii) The number of dense subgraphs grows exponentially with the graph size and is thus intractable unless we focus on finding large ones. In fact, it has been shown that even the problem of detecting if a given quasi-clique is maximal is NP-hard [31], and it is well recognized that those clique relaxation definitions (aka. pseudo-clique) are much more expensive than clique mining [31, 7, 15, 16] which is already NP-hard per se. In fact, there are algorithms that simply guess the maximum pseudo-clique size in order to utilize effective size-based pruning, and adjust the guess if the search fails [15, 26]. Following [25], we use a minimum size threshold τ_{size} to return only large quasi-cliques.

DEFINITION 3 (PROBLEM STATEMENT). Given a graph G = (V, E), a minimum degree threshold $\gamma \in [0, 1]$ and a minimum size threshold τ_{size} , we aim to find all the vertex sets S such that G(S) is a maximal γ -quasi-cliques of G, and that $|S| \ge \tau_{size}$.

For ease of presentation, when G(S) is a valid quasi-clique, we simply say that S is a valid quasi-clique.

Framework for Recursive Mining. In general pseudo-clique mining problems (including ours), the giant search space of a graph G = (V, E), i.e., V's power set, can be organized as a set-enumeration tree [25]. Figure 2 shows the set-enumeration tree T for a graph G with four vertices $\{a, b, c, d\}$ where a < b < c < d (ordered by ID). Each tree node represents a vertex set S, and only vertices larger than the largest vertex in S are used to extend S. For example, in Figure 2, node $\{a, c\}$ can be extended with d but not b as b < c; in fact, $\{a, b, c\}$ is obtained by extending $\{a, b\}$ with c.

Let us denote T_S as the subtree of the set-enumeration tree T rooted at a node with set S. Then, T_S represents a search space for all possible pseduo-cliques that contain all vertices in S. In other words, let Q be a pseduo-clique found by T_S , then $Q \supseteq S$.

We represent the task of mining T_S as a pair $\langle S, ext(S) \rangle$, where S is the set of vertices assumed to be already included, and $ext(S) \subseteq (V - S)$ keeps those vertices that can extend S further into a γ -quasi-clique. As we shall see, many vertices cannot form a γ -quasi-clique together with S and can thus be safely pruned from ext(S); therefore, ext(S) is usually much smaller than (V - S).

Note that the mining of T_S can be recursively decomposed into the mining of the subtrees rooted at the children of node S in T_S , denoted by $S' \supset S$. Note that since $ext(S') \subset ext(S)$, the subgraph induced by nodes of a child task $\langle S', ext(S') \rangle$ is smaller.

This set-enumeration approach typically requires postprocessing to remove non-maximal pseudo-cliques from the set of valid pseudo-cliques found [25]. For example, when processing task that mines $T_{\{b\}}$, vertex *a* is not considered and thus the task has no way to determine that $\{b, c, d\}$ is not maximal, even if $\{b, c, d\}$ is invalidated by $\{a, b, c, d\}$ which happens to be a valid pseudoclique, since $\{a, b, c, d\}$ is processed by the task mining $T_{\{a\}}$. But this postprocessing is efficient especially when the number of valid pseudo-cliques is not big (as we only find large pseduo-cliques).

4. CHALLENGES IN LOAD BALANCING

We explain the straggler problem using two large graphs *YouTube* and *Patent* shown in Table 3 of Section 8. We show that (1) the running time of tasks spans a wide range, (2) even tasks with subgraphs of similar size- and degree-related features can have drastically different running time, and hence (3) expensive tasks cannot be effectively predicted using regression models in machine learning.

To conduct these experiments, we run quasi-clique mining using G-thinker where each task is spawned from a vertex v and mines the entire set-enumeration subtree $T_{\{v\}}$ (i.e., $S = \{v\}$) in serial without generating any subtasks. As we shall see from pruning rules (P1) and (P2) in Section 6, vertices with low degrees can be pruned using a k-core algorithm, and vertices in ext(S) have to be within $f(\gamma)$ hops from v. Our reported experiments has applied these pruning rules so that (i) low-degree vertices are directly pruned without generating tasks, (ii) the subgraphs have been pruned not to include low-degree vertices and vertices beyond $f(\gamma)$ hops.

Also, we only report the actual time of mining $T_{\{v\}}$ for each task, not including any system-level overheads for task scheduling and vertex data requesting, though the latter cost is never a bottle-neck: when some tasks are being scheduled or waiting for vertex data needed, other ready-tasks are being mined so almost all mining threads are busy on the actual mining workloads when there are enough tasks to process (i.e., not near the end of a job) [37].

Table 1 (resp. Table 2) shows the task-subgraph features of the top-10 longest-running tasks on *YouTube* with $\gamma = 0.9$ (resp. *Patent* with $\gamma = 0.89$) including the number of vertices and edges, the maximum and average vertex degree, the k-core number (aka. degeneracy) of the subgraph, the actual serial mining time on the subgraph, along with the predicted time using support vector regression. The tasks are listed in ascending order of the running time (c.f. Column "Task Time"), and the time unit is millisecond (ms).

In Table 1, the last task takes more than 1 hour (3645.9 seconds) to complete, while the entire G-thinker job only takes 61 minutes

Table 1: Features of the 10 Most Expensive Tasks on YouTube

 V	E	Max Degree	<i>E</i> / <i>V</i>	Core #	Task Time	Predicted Time
2,570	72,678	1,583	28.28	43	13,033	899.67
3,588	82,727	1,417	23.06	37	13,407	1,128.13
3,228	100,177	2,127	31.04	49	13,623	1,505.75
2,646	75,747	1,646	28.63	44	13,893	969.04
2,755	78,375	1,597	28.45	45	15,011	1,028.77
5,074	162,249	2,721	31.98	50	15,015	1,924.41
3,177	101,008	1,850	31.80	49	15,267	1,521.73
2,321	55,094	1,320	23.74	38	15,584	529.61
3,723	113,828	1,849	30.58	46	16,881	1,745.78
26,235	694,686	7,105	26.48	51	3,645,905	1,015.08

Table 2: Features of the 10 Most Expensive Tasks on Patent

V	<i>E</i>	Max Degree	E / V	Core #	Task Time	Predicted Time
109	4,232	93	38.83	64	729,769	5.53
93	3,197	80	34.38	60	1,006,208	3.84
104	3,914	88	37.63	64	1,053,326	4.99
95	3,332	82	35.07	60	1,083,755	4.07
69	1,786	65	25.88	43	1,198,085	1.48
78	2,282	69	29.26	48	1,220,241	2.32
72	1,950	66	27.08	45	1,411,622	1.75
79	2,346	69	29.70	49	1,757,738	2.43
88	2,873	75	32.65	55	2,658,704	3.32
76	2,167	68	28.51	47	2,878,700	2.11

and 33.2 seconds, clearly indicating that this task is a straggler. In fact, even if we sum the mining time of all tasks, the total is just 5.5 times that of this straggler task, meaning that the speedup ratio is locked at $5.5 \times$ if we do not further decompose an expensive task.

In Table 2, the last 9 tasks all take more than 1000 seconds, so unlike *YouTube* with one particularly expensive tasks, *Patent* has a few of them, so the computing thread that gets assigned most of those tasks will become a straggler. In fact, the job takes only 55 minutes and 25.4 seconds, but the last task alone takes 2878.7 seconds, clearly a straggler. In fact, on both graphs, there are tasks taking less than 1 ms, so the task time spans 8 orders of magnitude!

Note that in the tables, we already have size- and degree-based features of a task-subgraph, as well as the more advanced feature of the *k*-core number of the subgraph that reflects the graph density. We have extensively tested the various machine learning models for task-time regression using the above input features along with the top-10 highest vertex degrees and top-10 vertex core indices (computed by core decomposition), but none of the models can effectively predict the time-consuming tasks. In both Tables 1 and 2, the last column shows the predicted time using a support vector regression model trained using all the task statistics, and we can see that the predicted times are way off the ground truth.

We remark that this difficulty is because the set-enumeration search is exponential in nature, and the timing when pruning rules are applicable changes dynamically during the mining depending on the vertex connections, and cannot be effectively predicted other than conducting the actual divisible mining. This is different from the existing work of [18] that considers low-order polynomial-time graph computation problems that do not use pruning rules and the polynomial coefficients can be easily learned from the job profile.

To visualize how each subgraph feature impacts the task running time, we plot the impacts of |V|, |E|, maximum degree, average degree, and core # in the five subplots in Figure 3 for the *YouTube* graph, where we excluded the sole straggler task that takes 3645.9 seconds which would otherwise flatten other points to near 0 on the y-axis. We can see that for about the same feature values, the time can vary a lot along the vertical direction, and this happens unless the subgraph is very small (e.g., less than 1000 vertices or average degree less than 20). No wonder that the expensive tasks cannot be predicted from these features.

For *Patent*, we plot the impacts of |V|, |E|, maximum degree, average degree, and core # in the five subplots in Figure 4. Similar to Figure 3, we can see that for about the same feature values, the time can vary a lot along the vertical direction. The difference is that the task time varies even more where some tasks are so much more time-consuming that most other tasks have their time flatten to be close to 0 along the y-axis. To mitigate this issue, we also plot the diagrams by making the time in log scale. The plots are shown in Figure 5, where we can observe that the time still varies a lot along the vertical direction for similar feature values.

All the relevant analyses are shared as jupyter notebook files at https://github.com/yanlab19870714/gthinkerQC_taskTimeDistribution.

Solution Overview. We address the above challenges from both the algorithmic and the system perspectives. **Algorithmically**, straggler tasks need to be divided into subtasks with controllable running time even though the actual running time needed by a task is difficult to predict; this will be addressed in Section 7. However, even with effective task decomposition algorithms, the **system** still needs to have a mechanism to schedule straggler tasks early so that its workloads can be partitioned and concurrently processed as early as possible; we address this in Section 5 below.

5. G-THINKER AND ITS REDESIGN

G-thinker API. The distributed system G-thinker [37] computes in the unit of tasks. A task t maintains a subgraph g that it constructs and then mines. Each initial task is spawned from an individual vertex v and requests for the adjacency lists of its surrounding vertices (whose IDs are in v's adjacency list). When the one-hop neighbors of v are received, t can continue to grow its subgraph g by requesting the second-hop neighbors. When g is fully constructed, t can then mine it or decompose it to generate smaller tasks.

To avoid double-counting, a vertex v only requests those vertices with ID > v. In Figure 2, each level-1 singleton node $\{v\}$ corresponds to a G-thinker task spawned from v, and it only examines those vertices with ID > v, so that a quasi-clique whose smallest vertex is v is found exactly in the set-enumeration subtree $T_{\{v\}}$ (recall Figure 2) by the task spawned from v.

To write a G-thinker algorithm, a user only implements 2 userdefined functions (UDFs): (1) spawn(v) indicating how to spawn a task from each individual vertex of the input graph; (2) compute(t, frontier) indicating how a task t processes an iteration where frontier keeps the adjacency lists of the requested vertices in the previous iteration. In a UDF, users may request for the adjacency list of a vertex u to expand the subgraph g of a task t, or even to decompose g by creating multiple new tasks with smaller subgraphs, which corresponds to branching a node into its children in Figure 2.

UDF *compute*(t, *frontier*) is called in iterations for growing task t's subgraph in a breadth-first manner. If some requested vertices are not locally available, t will be suspended so that its mining thread

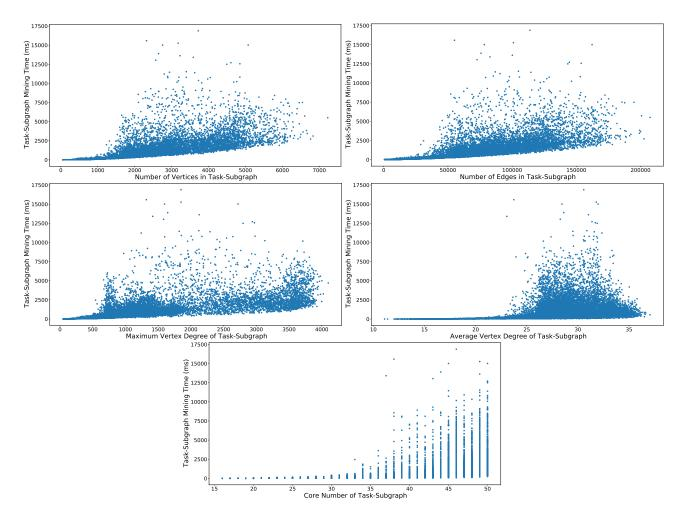


Figure 3: Subgraph Features v.s. Task Time on YouTube

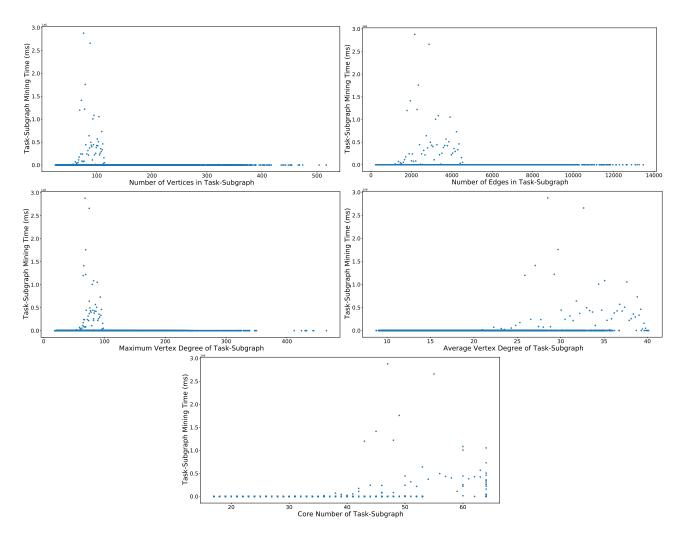


Figure 4: Subgraph Features v.s. Task Time on Patent

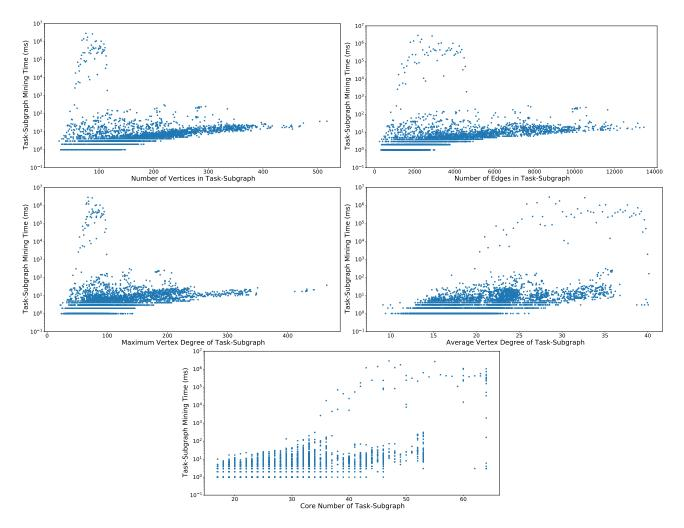


Figure 5: Subgraph Features v.s. Logarithmic Task Time on Patent

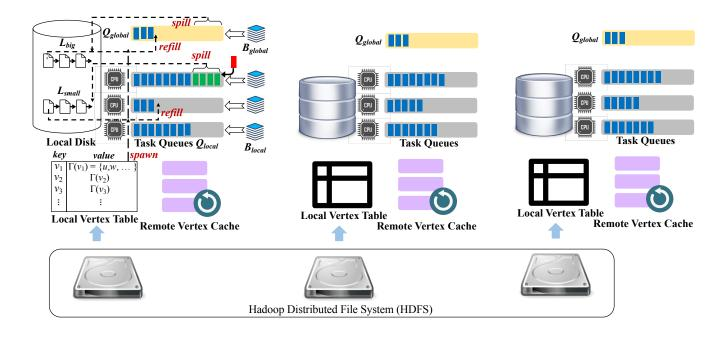


Figure 6: G-thinker Architecture Overview

can continue to process other tasks; *t* will be scheduled to call *compute*(.) again once all its requested data become locally available.

UDF *compute*(t, *frontier*) returns *true* if the task t needs to call *compute*(.) for more iterations for further processing; it returns *false* if t is finished so that G-thinker will delete t to release space.

In this paper, we maintain G-thinker's programming interface as described above while redesigning its parallel execution engine so that big tasks can be scheduled early to partition its computations.

The Original System Architecture. Figure 6 shows the architecture (components) of G-thinker on a cluster of machines (yellow global task queues are the new additions by our redesign).

We assume that a graph is stored as a set of vertices, where each vertex v is stored with its adjacency list N(v) that keeps its neighbors. G-thinker loads an input graph from HDFS. As Figure 6 shows, each machine only loads a fraction of vertices along with their adjacency lists into its memory, kept in a local vertex table. Vertices are assigned to machines by hashing their vertex IDs, and the aggregate memory of all machines is used to keep a big graph. The local vertex tables of all machines constitute a distributed keyvalue store where any task can request for N(v) using v's ID.

G-thinker spawns initial tasks from each individual vertex v in the local vertex table. As Figure 6 shows, each machine also maintains a remote vertex cache to keep the requested vertices (and their adjacency lists) that are not in the local vertex table, for access by tasks via the input argument *frontier* to UDF *compute(t, frontier)*. This allows multiple tasks to share requested vertices to minimize redundancy. In *compute(t, frontier)*, task t is supposed to save the needed vertices and edges in *frontier* into its subgraph, as G-thinker releases t's hold of those vertices in *frontier* right after *compute(t, frontier)* returns, and they may be evicted from the vertex cache.

Our distributed vertex store and cache are designed to allow a graph to be processed even if it cannot fit entirely in the memory of a machine. But if the machine memory is large enough, a pulled vertex will never be evicted, so every vertex will be pulled for at most once, the cost of which is no larger than if we pre-load the entire graph into the memory of every machine. If compute(t, frontier) returns true, t is added to a task queue to be scheduled to call compute(.) for more iterations; while if it returns *false*, t is finished and thus deleted to release space.

In the original G-thinker, each mining thread keeps a task queue Q_{local} of its own to stay busy and to avoid contention. Since tasks are associated with subgraphs that may overlap, it is infeasible to keep all tasks in memory. G-thinker only keeps a pool of active tasks in memory at any time by controlling the pace of task spawning. If a task is waiting for its requested vertices, it is suspended so that the mining thread can continue to process the next task in its queue; the suspended task will be added to a task buffer B_{local} by the data serving module once all its requested vertices become locally available, to be fetched by the mining thread for calling *compute*(.), and adding it to Q_{local} if *compute*(.) returns *true*.

Note that a task queue can become full if a task generates many subtasks into its queue, or if many tasks that are waiting for data become ready all at once. To keep the number of in-memory tasks bounded, if a task queue is full but a new task is to be inserted, we spill a batch of C tasks at the end of the queue as a file to local disk to make room. As the upper-left corner of Figure 6 shows, each machine maintains a list \mathcal{L}_{small} of task files spilled from the task queues of mining threads. To minimize the task volume on disks, when a thread finds that its task queue is about to become empty, it will first refill tasks into the queue from a task file (if it exists), before choosing to spawn more tasks from vertices in local vertex table. Note that tasks are spilled to disks and loaded back in batches to be IO-efficient. For load balancing, machines about to become idle will steal tasks from busy ones by prefetching a batch of tasks and adding them as a file to \mathcal{L}_{small} . These tasks will be loaded by a mining thread for processing when its task queue needs a refill.

Note that while we materialize subgraphs for tasks, the above design ensures that only a pool of tasks are in memory and spilled tasks are temporarily kept on local disks. This is important to keep memory usage bounded as the number of tasks can grow exponentially with graph size. Moreover, since the computations over subgraphs are the bottleneck rather than IO for subgraph creAlgorithm 1 Old Execution Procedure of a Computing Thread

1:	while job end	tag is not	set by the	main thread do
----	---------------	------------	------------	-----------------------

- 2: if memory capacity permits then
- 3: **if** Q_{local} does not have enough tasks **then** refill Q_{local}
- 4: pop a task t from Q_{local} and provide requested vertices
- 5: if all vertices are ready, repeat compute(t, frontier)
- 6: if t is not finished, suspend t to wait for data
- 7: obtain a task t' from B_{local}
- 8: repeat compute(t', frontier) till some vertex is not available
- 9: if t' is not finished, append t' to Q_{local}

ation/moving, G-thinker is designed to be distributed mainly to use the CPU cores on all machines in a cluster, rather than to use the aggregate IO bandwidth as in a conventional data-intensive system. The IO and locking operations are well overlapped with and thus hidden by task computations [37].

System Redesign. Recall that a task in pseduo-clique mining can be very time consuming. If we only let each mining thread to buffer pending tasks in its own local queue, big tasks in the queue cannot be moved around to idle threads in time until they reach the queue head, and they can be stuck by other time-consuming big tasks located earlier in the queue, causing the straggler problem. We now describe how we redesign the execution engine to allow big tasks to be scheduled as soon as possible, always before small tasks.

We maintain separate task containers for big tasks and small ones, and always prioritize the containers for big tasks for processing. Note that for the new engine to function, we also need our new task decomposition algorithms in Section 7 to ensure that a big task will not be computed for a long time before being decomposed, so that later big tasks can be timely scheduled for processing.

Specifically, we use the local task queues of the respective mining threads and the associated task containers (i.e., file list \mathcal{L}_{small} and ready-task buffer B_{local}) to keep small tasks only. We similarly maintain a global task queue Q_{global} to keep big tasks shared by all computing threads, along with its associated task containers as shown in Figure 6, including file list \mathcal{L}_{big} to buffer big tasks spilled from Q_{global} , and task buffer B_{global} to hold those big tasks that have their requested data ready for computation.

We define a user-specified threshold τ_{split} so that if a task $t = \langle S, ext(S) \rangle$ has a subgraph with potentially more than τ_{split} vertices to check, it is appended to Q_{global} ; otherwise, it is appended to Q_{local} of the current thread. Here, it is difficult to decide the subgraph size of t as it is changing. So when t is still requesting vertices to construct its subgraph, we consider t as a big task iff the number of vertices to pull in the current iteration of compute(.) is at least τ_{split} , which prioritizes its execution to construct the potentially big subgraph early; while when t is mining its constructed subgraph, we consider t as a big task iff $|ext(S)| > \tau_{split}$, since there are |ext(S)| vertices to check to expand S.

In the original G-thinker, each thread loops two operations:

- Algorithm 1 Lines 4-6 "pop": to fetch a task t from Q_{local} and to feed its requested vertices; if any remote vertex is not in the vertex cache, t will be suspended to wait for data;
- Algorithm 1 Lines 7-9 "push": to fetch a task from the thread's local ready-buffer *B*_{local} for computation, which is then appended to *Q*_{local} if further processing is needed.

"Pop" is only done if there is enough space left in the vertex cache and task containers, otherwise only "push" is conducted to process partially computed tasks so that their requested vertices can be released to make room, which is necessary to keep tasks flowing. Task refill is conducted right before "pop" if the number of tasks in Q_{local} < task batch size C, with the priority order of getting a task batch from \mathcal{L}_{small} , then from B_{local} , and then spawning from vertices in the local vertex table that have not spawned tasks yet. This order is to digest old/spilled tasks before spawning new tasks.

In our redesigned G-thinker engine, we prioritize big tasks for execution and the procedure in Algorithm 1 has three major changes.

The first change is with "push": a mining thread keeps flowing those tasks that have their requested data ready to compute, by (i) first fetching a big task from B_{global} for computing. The task may need to be appended back to Q_{global} , or may be decomposed into smaller tasks to be appended either to Q_{global} or the thread's Q_{local} . (ii) If B_{global} is, however, found to be empty, the thread will instead fetch a small task from its B_{local} for computing.

The second change is with "pop": a computing thread always fetches a task from Q_{global} first. If (I) Q_{global} is locked by another thread (i.e., a try-lock failure), or if (II) Q_{global} is found to be empty, the thread will then pop a task from its local queue Q_{local} .

In Case (I) if Q_{global} is successfully locked, if its number of tasks is below a batch size C, the thread will try to refill a batch of tasks from \mathcal{L}_{big} . We do not check B_{global} for refill since it is shared by all mining threads which will incur frequent locking overheads. Note that "push" already keeps flowing big tasks with data ready.

In Case (II) when there is no big task to pop, a mining thread will check its Q_{local} to pop, before which if the number of tasks therein is below a batch, task refill happens where lies our third change.

Specifically, the thread will refill tasks from \mathcal{L}_{small} , and then from its B_{local} in this prioritized order to minimize the number of partially processed tasks buffered on local disk tracked by \mathcal{L}_{small} .

If both \mathcal{L}_{small} and B_{local} are still empty, the computing thread will then spawn a batch of new tasks from vertices in the local vertex table for refill. However, we stop as soon as a spawned task is big, which is then added to Q_{global} (previous tasks are added to Q_{local}). This avoids generating many big tasks out of one refill.

Finally, since the main performance bottleneck is caused by big tasks, task stealing is conducted only on big tasks to balance them among machines. The number of pending big tasks (in Q_{global} plus \mathcal{L}_{big}) in each machine is periodically collected by a master (every 1 second), which computes the average and generates stealing plans to make the number of big tasks on every machine close to this average. If a machine needs to take (resp. give) less than a batch of C tasks, these tasks are taken from (resp. appended to) the global task queue Q_{global} ; otherwise, we allow at most one task file (containing C tasks) to be transmitted to avoid frequent task thrashing that overloads the network bandwidth. Note that in one load balancing cycle (i.e., 1 second) at most C tasks are moved at each machine.

6. PROPOSED RECURSIVE ALGORITHM

It has been pointed out that "the key to an efficient set-enumeration search is the pruning strategies that are applied to remove entire branches from consideration" [22]. Without pruning, the search space is exponential and thus intractable. Different pseudo-clique mining algorithms propose different sophisticated pruning rules, and in the context of quasi-clique, Quick [25] uses the most complete set of pruning rules. To further improve the efficiency, this section presents our Quick+ algorithm that integrates Quick with new pruning rules. We also fix some missed boundary cases that could lead to missed results in the original Quick algorithm.

6.1 Pruning Rules

Recall the set-enumeration tree in Figure 2, where each node represents a mining task, denoted by $t_S = \langle S, ext(S) \rangle$. Task t_S mines the set-enumeration subtree T_S : it assumes that vertices in S

are already included in a result quasi-clique to find, and continues to expand G(S) with vertices of $ext(S) \subseteq (V - S)$ into a valid quasi-clique. Task t_S that mines T_S can be recursively decomposed into the mining of the subtrees $\{T_{S'}\}$ where $S' \supset S$ are child nodes of node S. Our recursive serial algorithm basically examines the set-enumeration search tree in depth-first order, while the parallel algorithm in the next section will utilize the concurrency among child nodes $\{S'\}$ of node S in the set-enumeration tree.

To reduce search space, we consider two categories of pruning rules that can effectively prune either candidate vertices in ext(S)from expansion, or simply the entire subtree T_S . Formally, we have

- Type I: Pruning ext(S). In such a rule, if a vertex $u \in ext(S)$ satisfies certain conditions, u can be pruned from ext(S) since there must not exist a vertex set S' such that $(S \cup u) \subseteq S' \subseteq (S \cup ext(S))$ and G(S') is a γ -quasi-clique.
- Type II: Pruning S. In such a rule, if a vertex v ∈ S satisfies certain conditions, there must not exist a vertex set S' such that S ⊆ S' ⊆ (S ∪ ext(S)) and G(S') is a γ-quasi-clique, and thus there is no need to extend S further.

Type-II pruning invalidates the entire T_S . A variant invalidates G(S'), $S \subset S' \subseteq (S \cup ext(S))$ from being a valid quasi-clique, but node S is not pruned (i.e., G(S) may be a valid quasi-clique).

We identify 7 groups of pruning rules that are utilized by our algorithm, where each rule either belongs to Type I, or Type II, or sometimes both. Below we summarize these groups as (P1)–(P7), respectively.

(P1) Graph-Diameter Based Pruning. Theorem 1 of [30] defines the upper bound of the diameter of a γ -quasi-clique as a function $f(\gamma)$. Often, we only consider the case where $\gamma \ge 0.5$, in which case the diameter is bounded by 2. To see this, consider any two vertices $u, v \in V$ in a quasi-clique G that are not direct neighbors: since both u and v can be adjacent to at least $[0.5 \cdot (|V| - 1)]$ other vertices, they must share a neighbor (and thus are within 2 hops) or otherwise, there exist $2 \cdot [0.5 \cdot (|V| - 1)] = [|V| - 1]$ vertices in V other than u and v, leading to a contradiction since there will be more than |V| vertices in G when adding u and v.

Without loss of generality, we use 2 as the diameter upper bound in our algorithm description, but it is straightforward to generalize it to the case $\gamma < 0.5$ by considering vertices $f(\gamma)$ hops away. Since a vertex $u \in ext(S)$ must be within 2 hops from any $v \in S$, i.e., $u \in \mathbb{B}(v)$, we obtain the following theorem:

THEOREM 1 (DIAMETER PRUNING). Given a mining task $\langle S, ext(S) \rangle$, we have $ext(S) \subseteq \bigcap_{v \in S} \mathbb{B}(v)$.

This is a Type-I pruning since if $u \notin \bigcap_{v \in S} \mathbb{B}(v)$, u can be pruned from ext(S).

(P2) Size-Threshold Based Pruning. A valid γ -quasi-clique $Q \subseteq V$ should contain at least τ_{size} vertices (i.e., $|Q| \geq \tau_{size}$), and therefore for any $v \in Q$, its degree $d(v) \geq \lceil \gamma \cdot (|Q| - 1) \rceil \geq \lceil \gamma \cdot (\tau_{size} - 1) \rceil$. We thus have:

THEOREM 2 (SIZE THRESHOLD PRUNING). If a vertex u has $d(u) < \lceil \gamma \cdot (\tau_{size} - 1) \rceil$, then u cannot appear in any quasi-clique Q with $|Q| \ge \tau_{size}$.

In other words, we can prune any such vertex u from G. It is a Type-I pruning as $u \notin ext(S)$, and also a Type-II pruning as $u \notin S$. Note that a higher τ_{size} significantly reduces the search space. Let us define $k = \lceil \gamma \cdot (\tau_{size} - 1) \rceil$, this rule essentially shrinks G into its k-core, which is defined as the maximal subgraph of G where

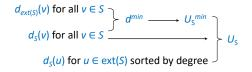


Figure 7: Upper Bound Derivation

every vertex has degree $\geq k$. The k-core of a graph G = (V, E) can be computed in O(|E|) time using a peeling algorithm [6], which repeatedly deletes vertices with degree < k until there is no such vertex. We thus always shrink a graph G into its k-core before running our mining algorithm, which effectively reduces the search space.

(P3) Degree-Based Pruning. There are two degree-based pruning rules, which belong to Type I and Type II, respectively. Recall that $d_{V'}(v) = |N_{V'}(v)|$, and thus $d_S(v)$ denotes the number of v's neighbors inside S, and $d_{ext(S)}(v)$ denotes the number of v's neighbors inside ext(S). These two degrees are frequently used in our pruning rules to be presented subsequently.

THEOREM 3 (TYPE I DEGREE PRUNING). Given a vertex $u \in ext(S)$, if Condition (i): $d_S(u)+d_{ext(S)}(u) < \lceil \gamma \cdot (|S|+d_{ext(S)}(u)) \rceil$ holds, then u can be pruned from ext(S).

This theorem is a result of the following lemma proved by [39]:

LEMMA 1. If $a + n < \lceil \gamma \cdot (b + n) \rceil$ where $a, b, n \ge 0$, then $\forall i \in [0, n]$, we have $a + i < \lceil \gamma \cdot (b + i) \rceil$.

Theorem 3 follows since for any valid quasi-clique $Q = S \cup V'$ where $u \in V'$ and $V' \subseteq ext(S)$, according to Condition (i) and Lemma 1 we have $d_S(u) + d_{V'}(u) < \lceil \gamma \cdot (|S| + d_{V'}(u)) \rceil \le \lceil \gamma \cdot (|Q| - 1) \rceil$ (since $d_{V'}(u) \le |V'| - 1$ and $Q = S \cup V'$), which contradicts with the fact that Q is a γ -quasi-clique.

THEOREM 4 (TYPE II DEGREE PRUNING). Given vertex $v \in S$, if (i) $d_S(v) < \lceil \gamma \cdot |S| \rceil$ and $d_{ext(S)}(v) = 0$, or (ii) if $d_S(v) + d_{ext(S)}(v) < \lceil \gamma(|S| - 1 + d_{ext(S)}(v)) \rceil$, then for any S' such that $S \subset S' \subseteq (S \cup ext(S)), G(S')$ cannot be a γ -quasi-clique.

If Condition (ii) applies for any $v \in S$, then for any S' such that $S \subseteq S' \subseteq (S \cup ext(S)), G(S')$ cannot be a γ -quasi-clique.

Theorem 4 Condition (ii) also follows Lemma 1: $d_S(v) + d_{V'}(v) < [\gamma \cdot (|S| - 1 + d_{V'}(v))] \leq [\gamma \cdot (|Q| - 1)]$ (since $d_{V'}(v) \leq |V'|$ and $Q = S \cup V'$). Note that as long as we find one such $v \in S$, there is no need to extend S further. If $d_{ext(S)}(v) = 0$ in Condition (ii), then we obtain $d_S(v) < [\gamma(|S| - 1)]$ which is contained in Condition (i). Note that Condition (ii) applies to the case S' = S since *i* can be 0 in Lemma 1.

Condition (i) allows more effective pruning and is correct since for any valid quasi-clique $Q \supset S$ extended from S, we have $d_Q(v) \leq d_S(v) + d_{ext(S)}(v) = d_S(v) < \lceil \gamma(|Q| - 1) \rceil$ (since $d_S(v) < \lceil \gamma \cdot |S| \rceil$ and $|S| \leq |Q| - 1$), which contradicts with the fact that Q is a γ -quasi-clique. Note that the pruning of Condition (i) does not include the case where S' = S.

(P4) Upper Bound Based Pruning. We next define an upper bound on the number of vertices in ext(S) that can be added to S concurrently to form a γ -quasi-clique, denoted by U_S . The definition of U_S is based on $d_S(v)$ and $d_{ext(S)}(v)$ of all vertices $v \in S$ and on $d_S(u)$ of vertices $u \in ext(S)$ as summarized by Figure 7, which we describe next.

We first define d^{min} as the minimum degree of any vertex in S:

$$d^{min} = \min_{v \in S} \{ d_S(v) + d_{ext(S)}(v) \}.$$
 (1)

Now consider any S' such that $S \subseteq S' \subseteq (S \cup ext(S))$. For any $v \in S$, we have $d_S(v) + d_{ext(S)}(v) \ge d_{S'}(v) \ge \lceil \gamma(|S'|-1) \rceil$, and therefore, $d^{min} \ge \lceil \gamma(|S'|-1) \rceil$. As a result, $\lfloor d^{min}/\gamma \rfloor \ge \lfloor \gamma(|S'|-1) \rceil/\gamma \rfloor \ge \lfloor \gamma(|S'|-1)/\gamma \rfloor = |S'|-1$, which gives the following upper bound on |S'|:

$$|S'| \le \lfloor d^{\min}/\gamma \rfloor + 1.$$
⁽²⁾

Since |S| vertices are already included, we obtain an upper bound U_S^{min} on the number of vertices from ext(S) that can further extend S to form a valid quasi-clique:

$$U_{S}^{min} = |d^{min}/\gamma| + 1 - |S|.$$
(3)

We next tighten this upper bound using vertices in $ext(S) = \{u_1, u_2, \ldots, u_n\}$, assuming that the vertices are listed in non-increasing order of $d_S(u)$. Then, we have:

LEMMA 2. Given an integer k such that $1 \le k \le n$, if $\sum_{v \in S} d_S(v) + \sum_{i:1 \le i \le k} d_S(u_i) < |S| \cdot \lceil \gamma(|S| + k - 1) \rceil$, then for any vertex set $Z \subseteq ext(S)$ with $|Z| = k, S \cup Z$ is not a γ -quasi-clique.

Note that if S' is a γ -quasi-clique, then $d_{S'}(v) \geq \lceil \gamma(|S'| - 1) \rceil$ for any $v \in S'$, and therefore, for any $S \subseteq S'$, we have $\sum_{v \in S} d_{S'}(v) \geq |S| \cdot \lceil \gamma(|S'| - 1) \rceil$. Thus, to prove Lemma 2, we only need to show that $\sum_{v \in S} d_{S \cup Z}(v) < |S| \cdot \lceil \gamma(|S| + |Z| - 1) \rceil$, which is because:

$$\sum_{v \in S} d_{S \cup Z}(v) = \sum_{v \in S} d_S(v) + \sum_{v \in S} d_Z(v)$$
$$= \sum_{v \in S} d_S(v) + \sum_{u \in Z} d_S(u)$$
$$\leq \sum_{v \in S} d_S(v) + \sum_{i:1 \leq i \leq |Z|} d_S(u_i)$$
$$< |S| \cdot \lceil \gamma(|S| + |Z| - 1) \rceil.$$

Based on Lemma 2, we define a tightened upper bound U_S as follows:

$$U_{S} = \max \left\{ t \mid \left(1 \leq t \leq U_{S}^{min} \right) \land \left(\sum_{v \in S} d_{S}(v) + \sum_{i:1 \leq i \leq t} d_{S}(u_{i}) \geq |S| \cdot \lceil \gamma(|S| + t - 1) \rceil \right) \right\}.$$
 (4)

If such a t cannot be found, then S cannot be extended to generate a valid quasi-clique, which is a Type II pruning. Otherwise, we further consider two pruning rules based on U_S .

THEOREM 5 (TYPE I UPPER BOUND PRUNING). Given a vertex $u \in ext(S)$, if $d_S(u) + U_S - 1 < \lceil \gamma \cdot (|S| + U_S - 1) \rceil$, then u can be pruned from ext(S).

Consider any valid quasi-clique $Q = S \cup V'$ where $u \in V'$ and $V' \subseteq ext(S)$. If the condition in Theorem 5 holds, i.e., $d_S(u) + U_S - 1 < \lceil \gamma \cdot (|S| + U_S - 1) \rceil$, then based on Lemma 1 and the fact that $|V'| \leq U_S$, we have:

$$d_S(u) + |V'| - 1 < \left[\gamma \cdot (|S| + |V'| - 1)\right] = \left[\gamma \cdot (|Q| - 1)\right],$$
(5)

and therefore, $d_Q(u) = d_S(u) + d_{V'}(u) \le d_S(u) + |V'| - 1 < [\gamma \cdot (|Q| - 1)]$, which contradicts with the fact that Q is a γ -quasiclique.



Figure 8: Lower Bound Derivation

THEOREM 6 (TYPE II UPPER BOUND PRUNING). Given a vertex $v \in S$, if $d_S(v) + U_S < [\gamma \cdot (|S| + U_S - 1)]$, then for any S' such that $S \subseteq S' \subseteq (S \cup ext(S))$, G(S') cannot be a γ -quasi-clique.

Theorem 6 follows Lemma 1 and the fact that $d_{V'}(v) \leq |V'|$, as can be proved similarly to Eq (5). Note that as long as we find one such $v \in S$, there is no need to extend S further. Since *i* can be 0 in Lemma 1, the pruning of Theorem 6 includes the case where S' = S, which is different from Theorem 4.

(P5) Lower Bound Based Pruning. Given a vertex set S, if some vertex $v \in S$ has $d_S(v) < [\gamma \cdot (|S| - 1)]$, then at least a certain number of vertices need to be added to S to increase the degree of v in order to form a γ -quasi-clique. We denote this lower bound as L_{min} , which is defined based on $d_S(v)$ of all vertices $v \in S$ and on $d_S(u)$ of vertices $u \in ext(S)$ as summarized by Figure 8, which we describe next.

We first define d_S^{min} as the minimum degree of any vertex in S:

$$d_S^{min} = \min_{v \in S} \, d_S(v). \tag{6}$$

Then, a straightforward lower bound is given by:

$$L_S^{min} = \min\{t \mid d_S^{min} + t \ge \lceil \gamma \cdot (|S| + t - 1) \rceil\}.$$
(7)

To find such L_S^{min} , we check $t = 0, 1, \dots, |ext(S)|$, and if none of them satisfies the inequality, S and its extensions cannot produce a valid quasi-clique, which is a Type II pruning.

Otherwise, we further tighten the lower bound into L_S below using Lemma 2, assuming that vertices in $ext(S) = \{u_1, u_2, \ldots, u_n\}$ are listed in non-increasing order of $d_S(u)$:

$$L_{S} = \min\left\{t \mid \left(L_{S}^{\min} \leq t \leq n\right) \land \left(\sum_{v \in S} d_{S}(v) + \sum_{i:1 \leq i \leq t} d_{S}(u_{i}) \geq |S| \cdot \lceil \gamma(|S| + t - 1) \rceil\right)\right\}$$
(8)

If such a t cannot be found, then S cannot be extended to generate a valid quasi-clique, which is a Type II pruning. Otherwise, we further consider two pruning rules based on L_S whose proofs are straightforward.

THEOREM 7 (TYPE I LOWER BOUND PRUNING). Given a vertex $u \in ext(S)$, if $d_S(u) + d_{ext(S)}(u) < \lceil \gamma \cdot (|S| + L_S - 1) \rceil$, then u can be pruned from ext(S).

THEOREM 8 (TYPE II LOWER BOUND PRUNING). Given a vertex $v \in S$, if $d_S(v) + d_{ext(S)}(v) < \lceil \gamma \cdot (|S| + L_S - 1) \rceil$, then for any S' such that $S \subseteq S' \subseteq (S \cup ext(S))$, G(S') cannot be a γ -quasi-clique.

(P6) Critical-Vertex Based Pruning. We next define the concept of *critical vertex* using the lower bound L_S defined before.

DEFINITION 4 (CRITICAL VERTEX). Let S be a vertex set. If there exists a vertex $v \in S$ such that $d_S(v) + d_{ext(S)}(v) = \lceil \gamma \cdot (|S| + L_S - 1) \rceil$, then v is called a critical vertex of S.

Then, we have the following theorem:

THEOREM 9 (CRITICAL VERTEX PRUNING). If $v \in S$ is a critical vertex, then for any vertex set S' such that $S \subset S' \subseteq (S \cup ext(S))$, if G(S') is a γ -quasi-clique, then S' must contain every neighbor of v in ext(S), i.e., $N_{ext(S)}(v) \subseteq S'$.

This is because if $u \in N_{ext(S)}(v)$ is not in S', then $d_{S'}(v) < d_S(v) + d_{ext(S)}(v) = \lceil \gamma \cdot (|S| + L_S - 1) \rceil \leq \lceil \gamma \cdot (|S'| - 1) \rceil$, which contradicts with the fact that S' is a γ -quasi-clique. Therefore, when extending S, if we find $v \in S$ is a critical vertex, we can directly add all vertices in $N_{ext(S)}(v)$ to S for further mining.

(P7) Cover-Vertex Based Pruning. Given a vertex $u \in ext(S)$, we will define a vertex set $C_S(u) \subseteq ext(S)$ such that for any γ quasi-clique Q generated by extending S with vertices in $C_S(u)$, $Q \cup u$ is also a γ -quasi-clique. In other words, Q is not maximal and can thus be pruned. We say that $C_S(u)$ is the set of vertices in ext(S) that are covered by u, and that u is the cover vertex.

To utilize $C_S(u)$ for pruning, we put vertices of $C_S(u)$ after all the other vertices in ext(S) when checking the next level in the set-enumeration tree (see Figure 2), and only check until vertices of $ext(S) - C_S(u)$ are examined (i.e., the extension of S using $V' \subseteq C_S(u)$ is pruned). To maximize the pruning effectiveness, we find $u \in ext(S)$ to maximize $|C_S(u)|$.

We compute $C_S(u)$ as the intersection of (1) ext(S), (2) N(u), and (3) N(v) of any $v \in S$ that is not a neighbor of u:

$$C_S(u) = N_{ext(S)}(u) \cap \bigcap_{v \in S \land v \notin N(u)} N(v)$$
(9)

We compute $C_S(u)$ only if $d_S(u) \ge \lceil \gamma \cdot |S| \rceil$ and for any $v \in S$ that are not adjacent to u, it holds that $d_S(v) \ge \lceil \gamma \cdot |S| \rceil$; otherwise, we deem this pruning inapplicable as they are pruned by Theorems 3 and 4.

For any γ -quasi-clique Q that extends S with vertices in $C_S(u)$, we now explain why $Q \cup u$ is also a γ -quasi-clique by showing that for any vertex $v \in Q \cup u$, it holds that $d_{Q \cup u}(v) \ge \lceil \gamma \cdot |Q| \cup u \rceil - 1) \rceil = \lceil \gamma \cdot |Q| \rceil$. There are 4 cases for v: (1) v = u: then since u is adjacent to all the vertices in $C_S(u)$ and we require $d_S(u) \ge \lceil \gamma \cdot |S| \rceil$, we have $d_{Q \cup u}(u) = d_S(u) + |Q| - |S| \ge \lceil \gamma \cdot |S| \rceil + |Q| - |S| \ge \lceil \gamma \cdot |Q| \rceil + |Q| - |Q| \ge \lceil \gamma \cdot |Q| \rceil$; (2) $v \in S$ and $v \notin N(u)$: then since v is adjacent to all the vertices in $C_S(u)$ and we require $d_S(v) \ge \lceil \gamma \cdot |S| \rceil$, we have $d_{Q \cup u}(v) = d_S(v) + |Q| - |S| \ge \lceil \gamma \cdot |S| \rceil$; (3) $v \in S$ and $v \in N(u)$: then we have $d_{Q \cup u}(v) = d_Q(v) + 1 \ge \lceil \gamma \cdot |Q| \rceil$; (4) $v \in (Q - S)$: then we have $d_{Q \cup u}(v) = d_Q(v) + 1 \ge \lceil \gamma \cdot |Q| \rceil$. In summary, $Q \cup u$ is a γ -quasi-clique and Q is not maximal.

As a degenerate special case, initially when $S = \emptyset$, Eq (9) is essentially $C_S(u) = N_{ext(S)}(u) = N(u)$, i.e., we only need to find u as the vertex with the maximum degree. Note that for any γ -quasi-clique Q constructed out of vertices in $C_S(u) = N(u)$, adding u to Q still produces a γ -quasi-clique. We find u as the vertex the maximum degree after k-core pruning by (P2) above, since otherwise, we may find a high-degree vertex without much pruning power (e.g., the center of a sparse star graph).

6.2 The Recursive Algorithm

We have summarized 7 categories of pruning rules (P1)–(P7). Next, we present our recursive algorithm for mining maximal quasicliques in topics (T1)–(T6) below, which effectively utilizes the pruning rules.

(T1) Size Threshold Pruning as a Preprocessing. First consider the size-threshold based pruning established by Theorem 2, which says that any vertex with degree less than $k = \lceil \gamma \cdot (\tau_{size} - 1) \rceil$ cannot be in a valid quasi-clique. This rule essentially shrinks an input graph G into its k-core, which is defined as the maximal subgraph of G where every vertex has degree $\geq k$. The k-core of G can be computed in O(|E|) time using a peeling algorithm [6], which repeatedly deletes vertices with degree < k until there is no such vertex. We thus always shrink a graph G into its k-core before running the mining algorithm to be described next, and since the k-core of G is much smaller than G itself, this pruning effectively reduces the search space.

(T2) Degree Computation. Since we are growing G(S) into a valid quasi-clique by including more vertices in ext(S), when we say we maintain S, we actually maintain G(S): every vertex $v \in S$ is associated with an adjacency list in G(S). Whenever we add a new vertex $u \in ext(S)$ to G(S), for each $v \in N(u) \cap S$, we add u (resp. v) to v's (resp. u's) adjacency list in G(S).

Recall that our pruning rules use 4 kinds of vertex degrees:

- SS-degrees: $d_S(v)$ for all $v \in S$;
- SE-degrees: $d_S(u)$ for all $u \in ext(S)$;
- ES-degrees: $d_{ext(S)}(v)$ for all $v \in S$;
- EE-degrees: $d_{ext(S)}(u)$ for all $u \in ext(S)$.

As Figure 7 shows, computing U_S requires the first 3 kinds of degrees; and as Figure 8 shows, computing L_S requires the first 2 kinds of degrees. The EE-degrees are only used by Type I pruning rules of Theorems 3 and 7.

SS-degrees can be obtained from the adjacency list sizes of G(S). SE-degrees and ES-degrees can be calculated together: for each $u \in ext(S)$, and for each $v \in N(u) \cap S$, (u, v) is an edge crossing S and ext(S) and thus we increment both $d_S(u)$ and $d_{ext(S)}(v)$. Finally, EE-degrees can be computed from adjacency lists of vertices in ext(S), and since it is only needed by Type I pruning rather than computing U_S and L_S , we can delay its computation to right before checking Type I pruning rules.

(T3) Type II Pruning Rules. We have described 3 major Type II pruning rules in Theorems 4, 6 and 8, which share the following common feature: every vertex $v \in S$ is checked and if the pruning condition is met for any v, S along with any of its extensions cannot be a valid quasi-clique and are thus pruned.

The only exception is Theorem 4 Condition (i), which prunes S's extensions but not S itself. Of course, if any of the other Type II pruning condition is met, S is also pruned. Therefore, only when all Type II pruning conditions except for Theorem 4 Condition (i) are not met, will we consider S as a candidate for a valid quasi-clique.

Also note that the computation of bounds U_S and L_S may also trigger Type II pruning. For example, in Eq (4), if a valid t cannot be found, then any extension of S can be pruned though G(S) is still a candidate to check. In contrast, in Eq (7), if a valid t cannot be found (including t = 0), then S and its extensions are pruned; this also applies to Eq (8).

(T4) Iterative Nature of Type I Pruning. Recall that we have 3 major Type I pruning rules in Theorems 3, 5 and 7, which share the following common feature: every vertex $u \in ext(S)$ is checked and if the pruning condition is met for u, u is pruned from ext(S).

Note that removing a vertex u_i from ext(S) reduces $d_{ext(S)}(v)$ of every $v \in N(u_i) \cap S$, which will further update U_S (see Figure 7), as well as L_S (see Eq (8)). This essentially means that the Type I pruning is iterative: each pruned u may change degrees and bounds, which affects the various pruning rules (including Type I ones), which should be checked again and new vertices in ext(S)may be pruned due to Type I pruning. As this process is repeated, U_S and L_S become tighter until no more vertex can be pruned from ext(S), which consists of 2 cases: Algorithm 2 Iterative Bound-Based Pruning

Function: *iterative_bounding*(S, ext(S), γ , τ_{size}) **Output:** true iff the case of extending S (excluding S itself) is pruned; ext(S) is passed as a reference, and some elements may be pruned when the function returns

- 1: repeat
- 2: Compute $d_S(v)$ and $d_{ext(S)}(v)$ for all v in S and ext(S)
- 3: Compute upper bound U_S and lower bound L_S (Type II pruning may apply)
- 4: if $\forall v \in S$ that is a critical vertex then

```
5: I \leftarrow ext(S) \cap N(v)
```

- $6: \qquad S \leftarrow S \cup I$
- 7: $ext(S) \leftarrow ext(S) I$
- 8: Update degree values, U_S and L_S (Type II pruning may apply)
- 9: for each vertex $v \in S$ do
- 10: Check Type II pruning conditions: Theorems 4, 6 and 8
- 11: **if** some condition other than Theorem 4 Condition (i) holds for v **then**
- 12: return true

13: **if** Theorem 4 Condition (i) holds for some
$$v \in S$$
 then

- 14: if $|S| \ge \tau_{size}$ and G(S) is a γ -quasi-clique then
- 15: Append S to the result file
- 16: **return** *true*
- 17: for each vertex $u \in ext(S)$ do
- 18: Check Type I pruning conditions: Theorems 3, 5 and 7
- 19: **if** some Type I pruning condition holds for *u* **then**
- 20: $ext(S) \leftarrow ext(S) u$

21: **until** $ext(S) = \emptyset$ or no vertex in ext(S) was Type-I-pruned 22: **if** $ext(S) = \emptyset$ **then**

- 22: If $ext(S) \equiv \emptyset$ then
- 23: if $|S| \ge \tau_{size}$ and G(S) is a γ -quasi-clique then
- 24: Append S to the result file
- 25: return true
- 26: return false
 - C1: *ext*(*S*) becomes empty. In this case, we only need to check if *G*(*S*) is a valid quasi-clique;
 - C2: ext(S) is not empty but cannot be shrunk further by pruning rules. Then, we need to check S and its extensions.

(T5) The Iterative Pruning Subprocedure. Given a vertex set S, and the set of vertices ext(S) to extend S into valid quasi-cliques, Algorithm 2 shows how to apply our pruning rules to (1) shrink ext(S) and to (2) determine if S can be further extended to form a valid quasi-clique. In Algorithm 2, the return value is of a boolean type indicating whether S's extensions (but not S itself) are pruned, and the input ext(S) is passed as a reference and may be shrunk by Type I pruning when the function returns.

As (T4) indicates, the application of pruning rules is intrinsically iterative since the shrinking of ext(S) may trigger more pruning. This iterative process is described by Lines 1–21, and the loop ends if the condition in Line 21 is met which corresponds to the two cases C1 and C2 described in (T4).

We design function *iterative_bounding*(S, ext(S), γ , τ_{size}) to guarantee that it returns false only if $ext(S) \neq \emptyset$. Therefore, if the loop of Lines 1–21 exits due to ext(S) becoming \emptyset , we have to return true (Line 25) as there is no vertex to extend S, but we need to first examine if G(S) itself is a valid quasi-clique in Lines 23–24; note that here, G(S) is not pruned by Type II pruning as otherwise, the loop will directly return true (see Lines 10–12).

Now let us focus on the loop body in Lines 2–20 about one pruning iteration, which can be divided into 3 parts: (1) Lines 2–

8: critical vertex pruning, (2) Lines 9–16: Type II pruning, and (3) Lines 17–20: Type I pruning. To keep Algorithm 2 short, we omit some details but they are included in our descriptions.

First, consider Part 1. We compute the degrees in Line 2, which are then used to compute U_S and L_S in Line 3. In Line 2, we do not need to compute EE-degrees since they are only used by Type I pruning; we actually compute it right before Part 3, since if any Type II pruning applies, the function returns and the computation of EE-degrees is saved. In Line 3, Type II pruning may apply when computing U_S and L_S (see the paragraphs below Eqs (4) and (8), respectively), in which case we return true to prune S's extensions. Note that for U_S 's case, we still need to examine G(S), and the actions are the same as in Lines 23–25. In Line 3, after we obtain U_S and L_S , if $U_S < L_S$ we also directly return true to prune S and its extensions; note that since $L_S \ge 1$, S is not a valid quasiclique as it needs to add at least L_S vertices to be valid.

Then, Lines 4–7 then apply the critical-vertex pruning of Theorem 9. Line 4 first checks the condition of a critical vertex in Definition 4 which uses L_S . Lines 5–7 then performs the movement of $N(v) \cap ext(S)$, which will change the degrees and hence bounds and so they are recomputed in Line 8. Similar to Line 3, Line 8 may trigger type II pruning so that the function returns *true*. Also similar to Line 3, after we obtain U_S and L_S in Line 8, if $U_S < L_S$ we also directly return *true* to prune S and its extensions.

In our actual implementation, if ext(S) is found to be empty after running Line 7, we directly exit the loop of Lines 1–21, to skip the execution of Lines 8–21.

In Quick, each iteration only finds one critical vertex and moves its neighbors from ext(S) to S. We propose to find all critical vertices in S and move their neighbors from ext(S) to S. Such movement will update degrees and bounds in Line 8 which may generate new critical vertices in the updated S, therefore, we actually loop Lines 4–8 until there is no more critical vertex in S.

Recall that Theorem 9 does not prune S itself, and it is possible that the expanded S leads to no valid quasi-cliques, making G(S)a maximal quasi-clique. We therefore actually first check G(S)as in Lines 23–24 before expanding S with $N(v) \cap ext(S)$. The original Quick does not examine G(S) and thus may miss results. While our algorithm may output S while G(S) is not maximal, but just like in Quick, we require a postprocessing phase to remove non-maximal quasi-cliques anyway.

Next, consider Part 2 on Type II pruning. Lines 9–12 first check the pruning conditions of Theorems 4, 6 and 8 on every vertex $v \in$ S. If any condition other than Theorem 4 Condition (i) applies, Salong with its extensions are pruned and thus Line 12 returns *true*. Otherwise, if Theorem 4 Condition (i) applies for some $v \in S$, then extensions of S are pruned but G(S) itself is not, and it is examined in Lines 14–16.

Finally, Part 3 on Type I pruning checks every vertex $u \in ext(S)$ and tries to prune u using a condition of Theorems 3, 5 and 7, as shown in Lines 17–20. The shrinking of ext(S) may create new pruning opportunities for the next iteration.

To summarize, Quick+ improves Quick for iterative bounding in 3 aspects. (1) In Quick, each iteration only finds one critical vertex and moves its neighbors from ext(S) to S, while we find all critical vertices to move their neighbors to S to improve pruning. (2) Type-II pruning may apply when computing U_S and L_S (c.f., (P4 & P5)), and Quick+ handles these boundary cases and returns true to prune S's extensions. (3) in both critical vertex pruning and degree-based Type-II pruning, G(S) itself should not be pruned which is properly handled by Quick+, but not Quick.

(T6) The Recursive Main Algorithm. Given a vertex set S, and

Algorithm 3 Mining Valid Quasi-Cliques Extended from S

Function: recursive_mine(S, $ext(S), \gamma, \tau_{size}$) S is **Output:** true iff some valid quasi-clique Q \supset found 1: $\mathcal{T}_{Q_{-found}} \leftarrow false$ 2: Find cover vertex $u \in ext(S)$ with the largest $C_S(u)$ 3: {If not found, $C_S(u) \leftarrow \emptyset$ } 4: Move vertices of $C_S(u)$ to the tail of the vertex list of ext(S)5: for each vertex v in the sub-list $(ext(S) - C_S(u))$ do if $|S| + |ext(S)| < \tau_{size}$ then 6: 7: return $\mathcal{T}_{Q_{-found}}$ 8: if $G(S \cup ext(S))$ is a γ -quasi-clique then 9: Append $S \cup ext(S)$ to the result file 10: return true $S' \leftarrow S \cup v, \ ext(S) \leftarrow ext(S) - v$ 11: $ext(S') \leftarrow ext(S) \cap \mathbb{B}(v)$ 12: if $ext(S') = \emptyset$ then 13: if $|S'| \ge \tau_{size}$ and G(S') is a γ -quasi-clique then 14: $\mathcal{T}_{Q_{-found}} \leftarrow true$ 15: Append S' to the result file 16: 17: else $\mathcal{T}_{pruned} \leftarrow iterative_bounding(S', ext(S'), \gamma, \tau_{size})$ 18: 19: {here, ext(S') is Type-I-pruned and $ext(S') \neq \emptyset$ } if $\mathcal{T}_{pruned} = false$ and $|S'| + |ext(S')| \ge \tau_{size}$ then $\mathcal{T}_{found} \leftarrow recursive_mine(S', ext(S'), \gamma, \tau_{size})$ 20: 21: $\mathcal{T}_{Q\text{-}found} \leftarrow \mathcal{T}_{Q\text{-}found} \text{ or } \mathcal{T}_{found}$ if $\mathcal{T}_{found} = false \text{ and } |S'| \geq \tau_{size} \text{ and } G(S') \text{ is a}$ 22: 23: γ -quasi-clique **then** $\mathcal{T}_{Q_found} \leftarrow true$ 24: 25: Append S' to the result file 26: return $\mathcal{T}_{Q-found}$

the set of vertices ext(S) to extend S into valid quasi-cliques, Algorithm 3 shows our algorithm for mining valid quasi-cliques extended from S (including G(S) itself). This algorithm is recursive (see Line 21) and starts by calling $recursive_mine(v, \mathbb{B}_{>v}(v), \gamma, \tau_{size})$ on every $v \in V$ where $\mathbb{B}_{>v}(v)$ denotes those vertices in $\mathbb{B}(v)$ whose IDs are larger than v, as according to Figure 1, we should not consider the other vertices in $\mathbb{B}(v)$ to avoid double counting.

Recall from (P7) that we have a degenerate cover-vertex pruning method that finds the vertex v_{max} with the maximum degree, so that any quasi-clique generated from only v_{max} 's neighbors cannot be maximal (as it can be extended with v_{max}). To utilize this pruning rule, we need to recode the vertex IDs so that v_{max} has ID 0, while vertices of $N(v_{max})$ have larger IDs than all other vertices, i.e., they are listed at the end in the first level of the set-enumeration tree illustrated in Figure 2 (as they only extend with vertices in $N(v_{max})$). If we enable ID recoding, *recursive_mine*($v, \mathbb{B}_{>v}(v)$, γ, τ_{size}) only needs to be called on every $v \in V - N(v_{max})$.

Algorithm 3 keeps a boolean tag $\mathcal{T}_{Q,found}$ to return (see Line 26), which indicates whether some valid quasi-clique Q extended from S (but $Q \neq S$) is found. Line 1 initializes $\mathcal{T}_{Q,found}$ as false, but it will be set as true if any valid quasi-clique Q is found.

Algorithm 3 examines S, and it decomposes this problem into the subproblems of examining $S' = S \cup v$ for all $v \in ext(S)$, as described by the loop in Line 5. Before the loop, we first apply cover vertex pruning as described in (P7) of Section 6.1: for the selected cover vertex $u \in ext(S)$ (Line 2), we move its cover set $C_S(u)$ to the tail of the vertex list of ext(S) (Line 4), so that the loop in Line 5 ends when v reaches a vertex in $C_S(u)$. This is correct since Line 11 excludes an already examined v from ext(S)and so the loop in Line 5 with v scanning $C_S(u)$ corresponds to the case of extending S' using $ext(S') \subseteq ext(S) \subseteq C_S(u)$ (see Lines 11-12) which should be pruned. If we cannot find a cover vertex (see Line 2), then Line 5 iterates over all vertices of ext(S).

Note that in Line 2, we need to check every $u \in ext(S)$ and keep the current maximum value of $|C_S(u)|$; if for a vertex u we find when evaluating Eq (9) that $|N_{ext(S)}(u)|$ is already less than the current maximum, u can be skipped without further checking N(v) for $v \in S - N(u)$.

Now let us focus on the loop body in Lines 6–25. Line 6 first checks if S extended with every vertex not yet considered in ext(S) can generate a subgraph larger than τ_{size} (note that already-considered vertices v are removed from ext(S) by Line 11 in previous iterations which automatically guarantees the ID-based deduplication illustrated in Fig 2); if so, current and future iterations cannot generate a valid quasi-clique and are thus pruned, and Line 7 directly returns $\mathcal{T}_{Q_{-}found}$ which indicates if a valid quasi-clique is found by previous iterations.

For a vertex $v \in ext(S)$, the current iteration creates $S' = S \cup v$ for examination in Line 11. Before that, Lines 8–10 first checks if S extended with the entire current ext(S) creates a valid quasiclique; if so, this is a maximal one and is thus output in Line 9, and further examination can be skipped (Line 10). This pruning is called the lookahead technique in [25]. Note that $G(S \cup ext(S))$ must satisfy the size threshold requirement as Line 6 is passed, and thus Line 8 does not need to check that condition again.

Now assume that lookahead technique does not prune the search, then Line 11 creates $S' = S \cup v$ (the implementation actually updates G(S) into G(S')), and excludes v from ext(S). The latter also has a side effect of excluding v from ext(S) of all subsequent iterations, which matches exactly how the set-enumeration tree illustrated in Figure 2 avoids generating redundant nodes for S.

Then, Line 12 shrinks ext(S) into ext(S') by ruling out vertices more than 2 hops away from v according to (P1) of Section 6.1, which is then used to extend S'. If $ext(S') = \emptyset$ after shrinking, then S' has nothing to extend, but G(S') itself may still be a candidate for a valid quasi-clique and is thus examined in Lines 14–16. We remark that [25]'s original Quick algorithm misses this check and thus may miss results.

If $ext(S') \neq \emptyset$, Line 18 then calls *iterative_bounding*(S', ext(S'), γ , τ_{size}) (i.e., Algorithm 2) to apply the pruning rules. Recall that the function either returns $\mathcal{T}_{pruned} = false$ indicating that we need to further extend S' using its shrunk ext(S'); or it returns $\mathcal{T}_{pruned} = true$ to indicate that the extensions of S' should be pruned, which will also output G(S') if it is a valid quasi-clique (see Lines 22–25 and 14–16 in Algorithm 2).

If Line 18 decides that S' can be further extended (i.e., $\mathcal{T}_{pruned} = false$) and extending S' with all vertices in ext(S') still has the hope of generating a subgraph with τ_{size} vertices or larger (Line 20), we then recursively call our algorithm to examine S' in Line 21, which returns \mathcal{T}_{found} indicating if some valid maximal quasi-cliques $Q \supset S'$ are found (and output). If $\mathcal{T}_{found} = true$, Line 22 will update the return value $\mathcal{T}_{Q-found}$ as true, but G(S') is not maximal. Otherwise (i.e., $\mathcal{T}_{found} = false$), G(S') is a candidate for a valid maximal quasi-clique and is thus examined in Lines 23–25.

Finally, as in Quick, Quick+ also requires a postprocessing step to remove non-maximal quasi-cliques from the results of Algorithm 3. Also, we only run Quick+ after the input graph is shrunk by the kcore pruning of (P2). To summarize, besides Quick's cover vertex pruning, Quick+ also supports a top-level degenerate pruning using v_{max} as mentioned in (P7), and checks if G(S') is a valid quasiclique when ext(S') becomes empty after the diameter-based pruning of (P1). Quick misses this check and may miss results.

Additionally, we find that the vertex order in ext(S) matters (Algorithm 3 Line 7) and can significantly impact the running time. Algorithm 4 UDF task_spawn(v)Define $k = \lceil \gamma \cdot (\tau_{size} - 1) \rceil$. 1: if $|N(v)| \ge k$ then 2: Create a task t3: $t.iteration \leftarrow 1$ 4: $t.root \leftarrow v \ \{\text{spawning vertex}\}\$ 5: $t.S \leftarrow v$ for each $u \in N(v)$ with u > v do 6: 7: t.pull(u) $add_task(t)$ 8:

Algorithm 5 UDF compute(*t*, *frontier*)

Define $k = \lceil \gamma \cdot (\tau_{size} - 1) \rceil$ 1: if *t.iteration* = 1 then 2: iteration_1(*t*, *frontier*) 3: else if *t.iteration* = 2 then 4: iteration_2(*t*, *frontier*) 5: else 6: iteration_3(*t*)

To maximize the success probability of the lookahead technique in Lines 8–10 of Algorithm 3 that effectively prunes the entire T_S , we propose to sort the vertices in ext(S) in ascending order of $d_S(v)$ (tie broken by $d_{ext(S)}(v)$) following [22] so that high-degree vertices tend to appear in ext(S) of more set-enumeration tree nodes.

7. PARALLEL G-THINKER ALGORITHMS

Divide-and-Conquer Algorithm. We next adapt Algorithm 3 to run on the redesigned G-thinker, where a big task (judged by |ext(S)|) is divided into smaller subtasks for concurrent processing. If a task $t = \langle S, ext(S) \rangle$ is spawned from a vertex v, we only pull vertices with ID > v into S and ext(S), which avoids redundancy (recall Figure 2). Whenever we say a task t pulls a vertex u hereafter, we implicitly mean that we only do so when u > v that spawns t.

Recall from Theorem 2 that any vertex with degree less than $k = \lceil \gamma \cdot (\tau_{size} - 1) \rceil$ cannot be in a valid quasi-clique. Therefore, our implementation shrinks the subgraph g of any task t into the k-core of g before mining. We adopt the O(|E|)-time peeling algorithm [6] for this purpose.

Recall that users write a G-thinker program by implementing two UDFs, and here we spawn a task from each vertex v by pulling vertices within two hops from v, to construct v's two-hop ego-network from $\mathbb{B}(v)$. Of course, we only pull vertices with ID > v here and prune vertices with degree < k, so that the resulting subgraph to mine is effectively a k-core. Moreover, if we would like to use the initial degenerate cover-vertex pruning described in (P7), we need to recode the vertex IDs. Specifically, we load the ID and degree (or, |N(v)|) into memory, find v_{max} and assign it ID 0, and assign vertices in N(v) IDs $(|V| - |N(v)|), \cdots, (|V| - 2), (|V| - 1)$; for the other vertices, we sort them in ascending order of degree and assign IDs $1, 2, \cdots, (|V| - |N(v)| - 1)$ to allow effective lookahead pruning. We can then use the old-to-new ID mapping table to recode the IDs in the adjacency lists.

We first consider UDF task_spawn(v) as given by Algorithm 4. Specifically, we only spawn a task for a vertex v if its degree $\geq k$ (Lines 1–2). The task is initialized to be at iteration 1 (Line 3, to be used by Line 1 of Algorithm 5 later), with spawning vertex v(Line 4, recorded so that future iterations only pull vertices larger than it) and $S = \{v\}$ (Line 5). The task then pulls the adjacency lists of v's neighbors (Lines 6–7) and gets itself added to the system for further processing (Line 8).

Algorithm 6 iteration_1(t, frontier)

1: $v \leftarrow t.root$

2: $t.\mathbb{N} \leftarrow V(frontier) \cup v$

3: $V_1 \leftarrow$ vertices in *frontier* with degree $\geq k$

4: $V_2 \leftarrow$ vertices in *frontier* with degree < k

5: Construct subgraph t.g to include vertices $V_1 \cup v$

6: for each vertex $u ext{ in } t.g ext{ do}$

- 7: for each vertex $w \in N(u)$ do
- 8: **if** $w \ge v$ and $w \notin V_2$ **then**
- 9: Add w to u's adjacency list in t.g

10: $t.g \leftarrow k$ -core(t.g)11: if $v \notin V(t.g)$ then return false

12: for each vertex $u ext{ in } t.q ext{ do}$

- 13: for each vertex $w \in N(u)$ do
- 14: **if** $w \ge v$ and $w \notin t.\mathbb{N}$ then
- 15: t.pull(w)
- 16: $t.iteration \leftarrow 2$
- 17: **return** $true \{ continue | teration 2 \}$

Next, UDF compute(t, frontier) runs 3 iterations as shown in Algorithm 5. The first iteration adds the pulled first-hop neighbors of v into the task's subgraph t.g with proper size-threshold based pruning, and then pulls the second-hop neighbors of v. The second iteration adds the pulled second-hop neighbors into t.g with proper size-threshold based pruning, and since t does not need to pull any more vertices, t will not be suspended but rather run the third iteration immediately. The third iteration then mines quasi-cliques from t.g using our recursive algorithm (Algorithm 3), but if the task is big, it will create smaller subtasks for concurrent computation. We next present the algorithms of Iterations 1–3, respectively.

The algorithm of Iteration 1 is given by Algorithm 6, where v is the task-spawning vertex (Line 1). In Line 2, we collect v and its neighbors already pulled inside *frontier* into a set \mathbb{N} which records all vertices within 1 hop to v, which will be used in Line 14 to filter them when pulling the second-hop neighbors. Then, we divide the pulled vertices into two sets: V_1 containing those with degree $\geq k$ (Line 3) and V_2 containing those with degree < k (Line 4) which should be pruned.

We then construct the task's subgraph t.g to include vertices $V_1 \cup v$ in Line 5, and Lines 6–9 prune the adjacency lists of vertices in t.g by removing a destination w if it is smaller than v or if it is in V_2 (i.e., has degree < k). Note that the adjacency list of a vertex u in t.g may contain a destination w that is 2 hops away from v; since we do not have N(w) yet, we cannot compare the degree of w with k for pruning.

After the adjacency list pruning, a vertex u in t.g may have its adjacency list shorter than k, and therefore we run the peeling algorithm over t.g to shrink t.g into its k-core (Line 10); here, a destination w that is 2 hops away from v in an adjacency list stays untouched and we only remove vertices in $V_1 \cup v$ (though w is counted for degree checking). If v becomes pruned from t.g, compute(t, frontier) returns false to terminate t since t is to find quasi-cliques that contain v (Line 11).

Next, Lines 12–15 pull all second-hop vertices (away from v) in the adjacency lists of vertices of t.g. Note that Line 14 makes sure that a vertex w to pull is not within 1 hop (i.e., $w \notin \mathbb{N}$) and w > v. In the actual implementation, we add all such vertices into a set and then pull them to avoid pulling the same vertex twice when checking $N(v_a)$ and $N(v_b)$ of different $v_a, v_b \in V(t.g)$. Finally, Line 16 sets *t.iteration* to 2 so that when compute(t, frontier)is called again, it will execute iteration_2(t, frontier).

Algorithm 7 gives the computation in Iteration 2. Line 2 first collects \mathbb{B} as all vertices within 2 hops from v, which is used in

Algorithm 7 iteration 2(t, frontier)

1: $v \leftarrow t.root$ 2: $\mathbb{B} \leftarrow V(frontier) \cup t.\mathbb{N}$ 3: for each vertex u in frontier do if $|N(u)| \ge k$ then 4: 5: Add u into t.gfor each vertex $w \in N(u)$ do 6: if $w \ge v$ and $w \in \mathbb{B}$ then 7: 8: Add w to u's adjacency list in t.g9: $t.g \leftarrow k$ -core(t.g)10: if $v \notin t.g$ then return false 11: t.iteration $\leftarrow 3$ 12: $t.S \leftarrow \{v\}, t.ext(S) \leftarrow V(g) - v$ 13: return *true* {continue Iteration 3}

Algorithm 8 iteration 3(t)

1: if $|t.ext(S)| \leq \tau_{split}$ then 2: recursive_mine(t.S, t.ext(S), γ , τ_{size}) 3: else Find cover vertex $u \in t.ext(S)$ with the largest $C_S(u)$ 4: 5: {If not found, $C_S(u) \leftarrow \emptyset$ } Move vertices of $C_S(u)$ to the tail of vertex list t.ext(S)6: for each vertex v in the sub-list $(t.ext(S) - C_S(u))$ do 7: if $|t.S| + |t.ext(S)| < \tau_{size}$ then 8: **return** false 9: if $G(t.S \cup t.ext(S))$ is a γ -quasi-clique then 10: Append $t.S \cup t.ext(S)$ to the result file 11: **return** *false* 12: Create a task t' $t'.S \leftarrow t.S \cup v, \ t.ext(S) \leftarrow t.ext(S) - v$ 13: 14: $t'.ext(S) \leftarrow t.ext(S) \cap \mathbb{B}(v)$ 15: if $|t'.S| \ge \tau_{size}$ and G(t'.S) is a γ -quasi-clique then 16: Append t'.S to the result file 17: $\mathcal{T}_{pruned} \leftarrow iterative_bounding(t'.S, t'.ext(S), \gamma, \tau_{size})$ 18: if $\mathcal{T}_{pruned} = false$ and $|t'.S| + |t'.ext(S)| \geq \tau_{size}$ then 19: $t'.g \leftarrow$ subgraph of t.g induced by $t'.S \cup t'.ext(S)$ 20: $t'.iteration \leftarrow 3$ $add_task(t')$ 21: 22: else 23: Delete t'24: **return** $false \{ task is done \}$

Line 7 to filter out adjacency list items of those vertices in *frontier* that are 3 hops from v. Recall that $t.\mathbb{N}$ is collected in Line 2 of Algorithm 6 to contain the vertices within 1 hop from v, and that we are finding γ -quasi-cliques with $\gamma \geq 0.5$ and hence the quasi-clique diameter is upper bounded by 2.

Lines 3–8 then add all second-hop vertices in *frontier* with degree $\geq k$ into t.g (Lines 4–5), but prunes a destination w in an adjacency list if w < v or w is not within 2 hops from v (i.e., $w \notin \mathbb{B}$). Since adjacency lists may become shorter than k after pruning, Line 9 then shrinks t.g into its k-core, and if v is no longer in t.g, compute(t, frontier) returns *false* to terminate the task (Line 10). Finally, Line 11 sets t.iteration to 3 so that when compute(t, frontier) is called again, it will execute iteration_3(t) which we present next. Since t does not pull any vertex in Iteration 2, G-thinker will schedule t to run Iteration 3 right away.

Now that t.g contains the k-core of the spawning vertex's 2hop ego-network, Algorithm 8 gives the computation in Iteration 3 which mines quasi-cliques from t.g. Since the task can be prohibitive when t.g and ext(S) are big, we only directly process the task using Algorithm 3 when |ext(S)| is small enough (Lines 1–

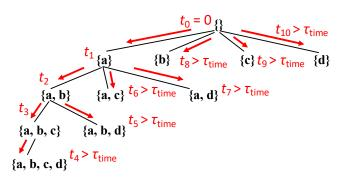


Figure 9: Timeout-Based Divide and Conquer

Algorithm 9 iteration_ $3(t)$ with Timeout Strategy	
 time_delayed(t.S, t.ext(S), initial_time) return false {task is done} 	

2); otherwise, we divide it into smaller subtasks to be scheduled for further processing (Lines 3–23), though the execution flow is very similar to Algorithm 3.

Recall that Algorithm 3 is recursive where Line 21 extends S with another vertex $v \in ext(S)$ for recursive processing, and here we will instead create a new task t' with $t'.S = t.S \cup v$ (Lines 12–13). However, we still want to apply all our pruning rules to see if t' can be pruned first; if not, we will add t' to the system (Line 21) with t'.iteration = 3 so that when t' is scheduled for processing, it will directly enter iteration_3(t'). Here, we shrink t''s subgraph to be induced by $t'.S \cup t'.ext(S)$ so that the subtask is on a smaller graph, and since t'.ext(S) shrinks (due to pruning) at each recursion and t'.g also shrinks, the computation cost becomes smaller.

Another difference is with Line 23 of Algorithm 3, where we only check if G(S') is a valid quasi-clique when $\mathcal{T}_{found} = false$, i.e., the recursive call in Line 21 verifies that S' fails to be extended to produce a valid quasi-clique. In Algorithm 8, however, the recursive call now becomes an independent task t' in Line 12, and the current task t has no clue of its results. Therefore, we check if G(t'.S) is a valid quasi-clique right away in Line 15 in order to not miss it. A subtask may later find a larger quasi-clique containing t'.S, rendering G(t'.S) not maximal, and we resort to the postprocessing phase to remove non-maximal quasi-cliques.

Due to cover-vertex pruning, a task t can generate at most $|t.ext(S) - C_S(u)|$ subtasks (see Line 7) where u is the cover vertex found.

Timeout-Based Task Decomposition. So far, we decompose a task $\langle S, ext(S) \rangle$ as long as $|ext(S)| > \tau_{split}$ but due to the large time variance caused by the many pruning rules, some of those tasks might not be worth splitting as they are fast to compute, while others might not be sufficiently decomposed and need an even smaller τ_{split} . We, therefore, improve our UDF *compute(t, frontier)* further by a timeout strategy where we guarantee that each task spends at least a duration of τ_{time} on the actual mining of its subgraph by backtracking (which does not materialize subgraphs) before dividing the remaining workloads into subtasks (which needs to materialize their subgraphs). Figure 9 illustrates how our algorithm works. The algorithm recursively expands the set-enumeration tree in depth-first order, processing 3 tasks until entering $\{a, b, c, d\}$ for which we find the entry time t_4 times out; we then wrap $\{a, b, c, d\}$ as a subtask to be added to our system, and backtrack the upperlevel nodes to also add them as subtasks (due to timeout). Note that subtasks are at different granularity and not over-decomposed.

Table 3: Graph Datasets

Data	 1	E	E / V	Max Degree	URL			
CX_GSE1730	998	5,096	5.11	197	https://www.ncbi.nlm.nih.gov/geo/query/acc.cgi?acc=GSE1730			
CX_GSE10158	1,621	7,079	4.37	110	https://www.ncbi.nlm.nih.gov/geo/query/acc.cgi?acc=GSE10158			
Ca-GrQc	5,242	14,496	2.77	81	https://snap.stanford.edu/data/ca-GrQc.html			
Enron	36,692	183,831	5.01	1,383	https://snap.stanford.edu/data/email-Enron.html			
Amazon	334,863	925,872	2.76	549	https://snap.stanford.edu/data/com-Amazon.html			
Hyves	1,402,673	2,777,419	1.98	31,883	http://konect.cc/networks/hyves/			
YouTube	1,134,890	2,987,624	2.63	28,754	https://snap.stanford.edu/data/com-Youtube.html			
Patent	3,774,768	16,518,947	4.38	793	https://snap.stanford.edu/data/cit-Patents.html			
kmer	67,716,231	69,389,281	1.02	35	https://graphchallenge.s3.amazonaws.com/synthetic/gc6/U1a.tsv			
USA Road	23,947,347	28,854,312	1.20	9	9 http://users.diag.uniroma1.it/challenge9/download.shtml			
			(a)	Statistics of	graph datasets			

Data	Tsize	Y	k	 V	<i>E</i>	<i>E</i> / <i>V</i>	Max Degree
CX_GSE1730	30	0.9	27	55	1,168	21.24	54
CX_GSE10158	29	0.8	23	45	784	17.42	44
Ca-GrQc	10	0.8	8	405	4,674	11.54	64
Enron	23	0.9	20	2,276	68,430	30.06	623
Amazon	12	0.5	6	173	667	3.86	13
Hyves	22	0.9	19	2,700	72,242	26.75	586
YouTube	18	0.9	16	26,901	707,751	26.31	7,109
Patent	20	0.9	18	19,078	359,840	18.86	471
kmer	10	0.5	5	55	177	3.22	12
USA Road	7	0.5	3	1,937	3,107	1.60	8

Algorithm 10 time_delayed(S, ext(S), initial_time) 1: $\mathcal{T}_{Q_found} \leftarrow false$

2: Find cover vertex $u \in ext(S)$ with the largest $C_S(u)$

3: {If not found, $C_S(u) \leftarrow \emptyset$ }

4: Move vertices of $C_S(u)$ to the tail of the vertex list of ext(S)

5: for each vertex v in the sub-list $(ext(S) - C_S(u))$ do

6: if $|S| + |ext(S)| < \tau_{size}$ then: return false

7: if $G(S \cup ext(S))$ is a γ -quasi-clique then

Append $S \cup ext(S)$ to the result file; return false 8:

9: $S' \leftarrow S \cup v, \ ext(S) \leftarrow ext(S) - v$

10: $ext(S') \leftarrow ext(S) \cap \mathbb{B}(v)$

if $ext(S') = \emptyset$ then 11:

22:

12: if $|S'| \ge \tau_{size}$ and G(S') is a γ -quasi-clique then $\mathcal{T}_{Q_found} \leftarrow true$ 13: Append S' to the result file 14:

15: else $\mathcal{T}_{pruned} \leftarrow iterative_bounding(S', ext(S'), \gamma, \tau_{size})$ 16:

17: {here, ext(S') is Type-I-pruned and $ext(S') \neq \emptyset$ } if current_time – initial_time > τ_{time} then 18:

if $\mathcal{T}_{pruned} = false$ and $|S'| + |ext(S')| \ge \tau_{size}$ then 19: Create a task t'; $t'.S \leftarrow S'$ 20: 21:

 $t'.ext(S) \leftarrow ext(S'); t'.iteration \leftarrow 3$ $add_task(t')$ if $|t'.S| \ge \tau_{size}$ and G(t'.S) is a γ -quasi-clique then

23: 24: Append t'.S to the result file 25: else if $\mathcal{T}_{pruned} = false$ and $|S'| + |ext(S')| \ge \tau_{size}$

then $\mathcal{T}_{found} \leftarrow time_delayed(S', ext(S'), initial_time)$ 26: 27: $\mathcal{T}_{Q_{-found}} \leftarrow \mathcal{T}_{Q_{-found}} \text{ or } \mathcal{T}_{found}$ if $\mathcal{T}_{found} = false$ and $|S'| \ge \tau_{size}$ and G(S') is a 28: γ -quasi-clique then 29.

 $\mathcal{T}_{Q_found} \leftarrow true$ 30: Append S' to the result file 31: return $\mathcal{T}_{Q_{found}}$

With the timeout strategy, the third iteration of our UDF compute(t, t)frontier) is given by Algorithm 9. Line 1 calls our recursive backtracking function *time_delayed*(S, ext(S), *inital_time*) detailed in Algorithm 10, where *inital_time* is the time when Iteration 3 begins. Line 2 then returns *false* to terminate this task.

Algorithm 10 now considers 2 cases. (1) Lines 18-24: if timeout happens, we wrap $\langle S', ext(S') \rangle$ into a task t' to be added for processing just like in Algorithm 8, and since the current task cannot track whether t' will find a valid quasi-clique that extends S', we have to check if G(S') itself is a valid quasi-clique (Lines 23–24) in order not to miss it if it is maximal. (2) Lines 25-30: we perform (b) Default parameters and graph statistics after k-core pruning

regular backtracking just like in Algorithm 3, where we recursively call *time_delayed(.)* to process $\langle S', ext(S') \rangle$ in Line 26.

EXPERIMENTS 8.

This section reports our experiments. We have released the code of our redesigned G-thinker and quasi-clique algorithms on GitHub [3].

Datasets. We used 10 real graph datasets as Table 3(a) shows: biological networks CX_GSE1730 and CX_GSE10158, arXiv collaboration network Ca-GrQc, email communication network Enron, product co-purchasing network Amazon, social networks Hyves and YouTube, patent citation network Patent, protein k-mer graph kmer and USA road network USA Road. These graphs are selected to cover different graph type, size and degree characteristics.

Algorithms & Parameters. We test our 3 algorithms: (1) A_{base} : one where a task spawned from a vertex mines its set-enumeration subtree in serial without decomposition; (2) A_{split} : one that splits tasks by comparing |ext(S)| with size threshold τ_{split} (c.f. Algorithm 8); (3) A_{time} : one that splits tasks based on timeout threshold τ_{time} (c.f. Algorithm 9). Note that even \mathcal{A}_{time} and \mathcal{A}_{base} need τ_{split} which is used by $add_task(t)$ to decide whether a task t is be put to the global queue or a local queue. We have repeated Gthinker paper [37]'s experiments using our new engine as shown in Table 4, where column "G-thinker" refers to the old engine while "G-thinker+" refers to our redesigned engine. We observe improvements of our redesigned engine compared with using the old engine in most cases, and in the remaining cases the performance is similar; also, G-thinker is much faster than all prior systems.

We remark that $(\tau_{split}, \tau_{time})$ are algorithm parameters for parallelization. We also have the quasi-clique definition parameters (γ, τ_{size}) (recall Definition 3) at the first place. Interestingly, small value perturbations of (γ, τ_{size}) can have significant impact on the result number: if the parameters are too large, there will be 0 results; while if the parameter is too small, there can be millions or even billions of results and run for a long time. Table 5 (resp. Table 6) shows the number of results (#{Results}) found by \mathcal{A}_{base} and the maximal ones after postprocessing (#{Maximal}) along with the job time spent when we vary γ (resp. τ_{size}) slightly, where we can see that the result number is quite sensitive to the parameters. For example, when changing (γ, τ_{size}) from (20, 0.9)to (20, 0.89) on *Patent*, the result number increases from 256 to over 44 million; and when changing (γ, τ_{size}) from (23,0.9) to (21, 0.9) on *Hyves*, the result number increases from 114 to 11,087. Since our goal is to find the pool of largest valid subgraphs for prioritized examination, trials of different parameters are necessary and it is important that each trial should run an efficient algorithm like ours.

		Tuble 4. Byst	cin comparison io	[[07] 5 Experime	1105	
Dataset	Arabesque	Giraph	G-Miner	G-thinker	G-thinker+	
(a) Triangle C	ounting (TC):					#{triangles}
Youtube	88.88 s / 2.9 GB	67.61 s / 1.7 GB	7.54 s / 0.5 GB	7.05 s / 0.3 GB	6.60* s / 0.3 GB	3,056,386
Skitter	133.48 s / 4.8 GB	67.25 s / 4.4 GB	34.80 s / 0.5 GB	7.86 s / 0.5 GB	7.83* s / 0.4 GB	28,769,868
Orkut	783.51 s / 17.7 GB	179.27 s / 16.9 GB	667.00 s / 2.3 GB	23.46 s / 1.3 GB	21.75* s / 1.3 GB	627,584,181
BTC	х	х	> 24 hr / 6.7 GB	103.97* s / 3.5 GB	106.01 s / 3.4 GB	28,498,939
Friendster	х	х	10,915 s / 9.2 GB	531.45 s / 3.7 GB	520.76* s / 3.9 GB	4,173,724,142
(b) Maximum	Clique Finding (MCF):					Maximum Clique Size
Youtube	95.04 s / 4.2 GB	142.39 s / 6.9 GB	12.07 s / 0.5 GB	8.74 s / 0.3 GB	<mark>6.49*</mark> s / 0.3 GB	17
Skitter	233.45 s / 5.6 GB	х	141.42 s / 0.7 GB	56.02 s / 0.5 GB	23.70* s / 0.5 GB	67
Orkut	3,231.27 s / 40.0 GB	х	691.00 s / 2.5 GB	70.84 s / 1.4 GB	40.59* s / 1.5 GB	51
BTC	х	х	> 24 hr / 7.3 GB	326.80 s / 3.8 GB	120.82* s / 4.9 GB	5
Friendster	х	х	10,295 s / 7.8 GB	354.23* s / 3.8 GB	441.24 s / 4.6 GB	129
(c) Subgraph	Matching (GM):					#{matched subgraphs}
Youtube	-	-	19.74 s / 0.5 GB	5.51* s / 0.3 GB	6.16 s / 0.3 GB	75,591,525
Skitter	-	-	20.78 s / 0.7 GB	7.91 s / 0.5 GB	7.84* s / 0.4 GB	3,848,300,318
Orkut	_	-	98.98 s / 1.4 GB	71.45 s / 1.8 GB	38.02* s / 1.8 GB	103,900,798,537
BTC	-	-	> 24 hr / 6.0 GB	116.17* s / 5.0 GB	118.31 s / 3.2 GB	4,966,832,095
Friendster	-	-	3,669.00 s / 9.2 GB	2,649.92 s / 8.7 GB	846.14* s / 9.5 GB	422,289,263,153

Table 4: System Comparison for [37]'s Experiments

Note: (1) x = Out of memory; (2) "-" means inapplicable.

Table 5: Effect of γ

Dataset	Tsize	γ	Time (sec)	#{Results}	#{Maximal}	
		0.91	41.48	0	0	
Patent	20	0.9	911.06	256	256	
		0.89	3,386.37	44,083,840	44,080,758	
		0.92	7.44	0	0	
		0.91	7.40	6	6	
		0.9	7.45	2,349	1,480	
Hyves	22	22	0.89	7.45	2,347	1,480
		0.88	8.45	2,375	1,433	
		0.87	9.41	2,455	1,139	
		0.86	14.44	71,558	34,274	
		0.92	4.38	0	0	
		0.91	4.39	15	15	
Faran	23	0.9	5.38	336	200	
Enron	23	0.89	7.32	339	200	
		0.88	20.40	352	191	
		0.87	39.48	1,250	740	

We also remark that the post-processing cost of removing nonmaximal results is negligible compared with the job running time, by using a prefix tree organization of the result vertex sets. For example, post-processing the 256 results of *Patent* when $\gamma = 0.9$ takes 0.002 seconds, while post-processing the over 44 million results when $\gamma = 0.89$ takes 282.38 seconds.

Table 3(b) shows the default values of (γ, τ_{size}) for each dataset that we find to return a reasonable number of result subgraphs

Table 6: Effect of τ_{size}

Dataset	Tsize	γ	Time (sec)	#{Results}	#{Maximal}
	22		241.55	0	0
	21		913.09	256	256
Detent	20	0.9	911.06	256	256
Patent	19	0.9	978.15	256	256
	18		975.15	256	256
	17		1,025.19	640	640
	23		7.43	161	114
Hyves	22	0.9	7.45	2,349	1,480
	21		8.30	20,662	11,087
	25		4.38	0	0
	24		5.39	15	15
Enron	23	0.9	5.38	336	200
	22		6.41	4,616	2,424
	21		8.48	46,880	20,742

for human examination. Note that this immediately allows k-core pruning of the input graphs where $k = \lceil \gamma \cdot (\tau_{size} - 1) \rceil$. We additionally prunes any vertex whose two-hop neighbor set has size $\langle \tau_{size}$, and statistics of the resulting dense graphs after pruning are shown in Table 3(b) where *YouTube* and *Patent* are still large.

Experimental Setup. All our experiments were conducted on a cluster of 16 machines each with 64 GB RAM, AMD EPYC 7281 CPU (16 cores and 32 threads) and 22TB disk. All reported results were averaged over 3 repeated runs. G-thinker requires only a tiny portion of the available disk and RAM space in our experiments.

Table 7: Performance of .	$\mathcal{A}_{base}, \mathcal{A}_{split}$ and	d \mathcal{A}_{time} on	All Datasets
---------------------------	---	---------------------------	--------------

				A base			A split			Atime			
	Tsplit	Ttime	Time (sec)	RAM (GB)	Disk (GB)	Time (sec)	RAM (GB)	Disk (GB)	Time (sec)	RAM (GB)	Disk (GB)	#{Maximal}	Postprocessing Time
CX_GSE1730	500	20	3.14	0.235	0	3.28	0.25	0	3.24	0.15	0	1,602	0.026 sec
CX_GSE10158	100	5	3.30	0.237	0	3.23	0.24	0	3.24	0.24	0	312	0.010 sec
Ca-GrQc	1,000	0.1	3.32	0.238	0	3.32	0.15	0	3.23	0.25	0	43,399	1.198 sec
Enron	1,000	20	5.38	0.313	0	8.49	0.46	0	7.40	0.3	0	200	0.002 sec
Amazon	100	10	3.31	0.24	0	3.26	0.24	0	3.24	0.24	0	13	0.001 sec
Hyves	50	20	7.45	0.409	0	8.40	0.60	0	7.31	0.45	0	1,480	0.015 sec
YouTube	500	0.01	3,690.13	9.44	0	552.36	6.05	0	506.48	16.02	0.27	274	0.010 sec
Patent	50	5	911.06	0.371	0	98.68	0.42	1.26	36.66	0.34	0.02	256	0.002 sec
kmer	100	1	17.09	0.927	0	16.46	0.91	0	16.37	0.91	0	63	0.001 sec
USA Road	1,000	10	16.21	0.87	0	26.21	0.74	0	17.30	0.74	0	16	0.001 sec

Comparison of A_{base} , A_{split} and A_{time} . Table 7 shows the performance of our three G-thinker algorithm variants on all the datasets using the default (γ, τ_{size}) values in Table 3(b), and (τ_{split}) τ_{time}) tuned to achieve the best performance. There, we report the job running time, and the peak memory and disk usage on a machine. We can see that for graphs that are time-consuming to mine with A_{base} , i.e., YouTube and Patent, A_{split} significantly speeds it up, which is in turn further accelerated by A_{time} . For example, on Patent, A_{base} , A_{split} and A_{time} takes 911, 98.68 and 36.66 seconds, respectively. This shows the need to task decomposition to handle the straggler problem, and the advantage of our timeout strategy. In fact, if there is no straggler, A_{split} can be much slower than \mathcal{A}_{base} as on USA Road due to excessive task decomposition, but A_{time} does not suffer from this issue. We also tested other parameters and the results are similar; for example, when mining *Patent* with $(\gamma, \tau_{size}) = (0.89, 20)$, \mathcal{A}_{base} , \mathcal{A}_{split} and \mathcal{A}_{time} take 3,386.37, 194.54, and 126.19 seconds, respectively.

Also, the RAM usage is small, in fact less than 1GB except for on *YouTube*. There is also almost no task spilling on disk, with the exception of *Patent* where a machine may keep up to 1.28GB spilled tasks, potentially due to a lot of decomposed tasks generated at some point of time. Overall, space is not an issue.

Effect of $(\tau_{split}, \tau_{time})$. We have tested the various pairs of values for $(\tau_{split}, \tau_{time})$ on our datasets, and the results are shown in Tables 8(a)-(j). We can see that (50, 5 sec) consistently delivers either the best or close to the best performance for \mathcal{A}_{time} in all our datasets. However, other settings may lead to significant increase in time. For example, on *Patent*, when fixing $\tau_{split} = 1,000$ and varying $\tau_{time} = 20, 10, 5, 1, 0.1$ seconds, respectively, the job running time is 743.94, 561.82, 419.77, 179.59, 71.61 seconds, respectively; while if we fix $\tau_{time} = 5$ sec and vary $\tau_{split} = 1000, 500, 200, 100, 50$ seconds, respectively, the job running time is 419.77, 448.78, 426.75, 490.81, 36.66 seconds, respectively.

Comparison with [31]. Recall from Section 2 that [31] first mines quasi-cliques with $\gamma' > \gamma$, then finds the top-k' largest result subgraphs as "kernels" which are then expanded to generate γ -quasicliques and return top-k maximal ones from the results. Thus, a job of [31] takes a parameter quadruple (γ', k', γ, k) . We use their code [1] for comparison, and set k' = 3k following [31]'s setting.

We observe that they cannot find the exact top-k quasi-cliques. For example, on *GSE10158*, with $(\gamma', k', \gamma, k) = (0.9, 30, 0.8, 10)$, the maximum subgraph found has 31 vertices while the true one has 32. If we reduce $\gamma' = 0.85$ to include more results, it finds only 5 subgraphs with 32 vertices, but there are actually 6 maximal 0.8-quasi-cliques with 32 vertices. This happens even if we reduce γ' to 0.81 (very close to γ). As another study, on *Amazon*, with $(\gamma', k', \gamma, k) = (0.501, 300, 0.5, 100)$, only 9 subgraphs are returned with 6 with 13 vertices, and 3 with 12 vertices. In contrast, there are actually 13 0.5-quasi-cliques with 12 vertices or more.

Their program is also slower than our G-thinker's solution. For example, running their program on *YouTube* and *Hyves* with exactly the same parameters as in [31] (where $\tau_{size} = 5$), *YouTube* takes 11,985.84 seconds just to get the top-100 results while even our slowest \mathcal{A}_{base} runs for only 3,690.13 seconds to find all the 750 results (247 of which are maximal); *Hyves* takes 2,836.35 seconds to get the top-100 results while even our slowest \mathcal{A}_{base} runs for only 7.45 seconds to find all the 2,349 results (1,480 of which are maximal). In fact, even the serial Quick+ takes only 348.49 seconds on *Hyves* to find those results, thanks to our new degenerate coververtex pruning technique.

The other datasets we use were not considered in [31]. Here, we try different parameters and find that even with smaller parameters (k' = 30, k = 10) to allow faster running time, the program is not faster than our slowest exact programs \mathcal{A}_{base} as reported in Table 7. The results are reported in Table 9, where we set $\gamma' = \gamma + 0.05$ in most cases since a larger γ' leads to zero results in our tests.

We can speed up the approach of [31] by parallelization in Gthinker with minor system revision. Specifically, we revise the maximum clique mining program of G-thinker [37] to find top-k largest cliques (instead of only one biggest clique). We then revise G-thinker so that each machine initially loads a portion of clique "kernels" S to construct tasks $t_S = \langle S, ext(S) \rangle$ for mining, which are initially loaded to the global queue. The difference here is that we no longer have a spawning vertex v so we will pull 2-hop neighbors of all vertices in S with k-core pruning to construct ext(S), and then mine task subgraph $G(S \cup ext(S))$ with proper task decomposition. Each machine no longer spawns tasks from individual vertices in the local vertex table.

Note, however, that each task t_S can no longer only pull vertices with ID larger than those in S, or we will miss maximal results that can be obtained by expanding a "kernel" with a vertex with a smaller ID, but [31] seems still does so to allow faster mining. So if k is large, we will have a lot of redundant search space exploration by different "kernel", even degrading the performance. Of course, we can compromise the result maximality requirement and only pull vertices with ID larger than those in S to eliminate redundancy, but our current implementation is not considering this.

Table 11(a) shows the result when we use top-1 kernel to expand quasi-cliques with different τ_{size} . Table 11(b) shows the result when we use top-1 kernel to expand quasi-cliques with different γ .

	(a) Running Time (second) on Fourabe											
Tsplit Ttime	1000	1000 500		100	50							
20 s	768.42	750.48	750.05	767.36	737.19							
10 s	753.00	725.78	721.90	1,266.26	759.40							
5 s	731.60	729.74	1,325.78	724.73	734.37							
1 s	729.86	756.57	1,253.36	1,313.21	1,283.22							
0.1 s	719.72	675.01	1,266.05	1,411.41	1,447.23							
0.01 s	526.07	506.48*	1,794.01	1,645.78	1,568.69							

Tsplit

<u>τ_{time}</u> 20 s

10 s

5 s

1 s

0.1 s

0.01 s

1000

3.33

3.34

3.29

3.32

3.35

3.35

Tsplit Ttime	1000	500	200	100	50			
20 s	743.94	743.03	750.95	727.01	65.61			
10 s	561.82	569.89	573.89	556.89	49.58			
5 s	419.77	448.78	426.75	490.81	36.66*			
1 s	179.59	210.62	210.63	206.61	41.68			
0.1 s	71.61	70.58	70.54	69.55	51.63			
0.01 s	71.66	72.63	72.70	72.78	56.63			
(d) Running Time (second) on Amazon								

200

3.37

3.34

3.35

3.35

3.25

3.25

100

3.25

3.24*

3.25

3.26

3.34

3.26

50

3.32

3.37

3.36

3.36

3.33

3.36

500

3.26

3.25

3.36

3.35

3.38

3.26

(c) Running Time (second) on Hyves

Tsplit Ttime	1000	500	200	100	50
20 s	8.43	8.43	8.50	8.54	7.31*
10 s	8.39	8.47	7.47	7.60	7.49
5 s	7.55	7.43	7.55	7.59	8.41
1 s	7.49	7.45	7.65	7.47	7.50
0.1 s	8.56	8.37	10.48	10.48	9.41
0.01 s	8.49	8.51	9.33	10.75	10.47

(e) Running Time (second) on Enron

(e) Running Time (second) on Enron							
Tsplit Ttime	1000	500	200	100	50		
20 s	7.40*	7.49	8.41	8.43	8.44		
10 s	8.44	8.44	8.41	10.35	8.53		
5 s	8.41	9.45	8.46	9.35	9.29		
1 s	7.44	8.35	8.44	8.49	8.45		
0.1 s	8.48	8.38	8.44	8.44	7.47		
0.01 s	8.52	8.46	7.55	7.52	8.47		

(g) Running Time (second) on CX_GSE10158

Tsplit Ttime	1000	500	200	100	50
20 s	3.31	3.36	3.35	3.32	3.33
10 s	3.38	3.35	3.41	3.24	3.34
5 s	3.34	3.24*	3.33	3.35	3.36
1 s	3.28	3.35	3.36	3.33	3.34
0.1 s	3.25	3.34	3.34	3.33	3.33
0.01 s	3.34	3.35	3.35	3.36	3.34

(i) Running Time (second) on kmer

Tsplit Ttime	1000	500	200	100	50
20 s	17.53	18.39	18.02	16.61	17.36
10 s	16.74	17.39	17.10	17.58	17.26
5 s	16.83	18.06	16.51	17.43	17.59
1 s	17.19	17.45	17.08	16.37*	16.75
0.1 s	17.25	18.13	17.02	18.15	17.35
0.01 s	18.33	17.13	18.28	16.52	17.26

(f) Running Time (second) on Ca-GrQc

	.,	• •	,		
Tsplit Ttime	1000	500	200	100	50
20 s	3.40	3.32	3.32	3.334	3.325
10 s	3.24	3.35	3.23	3.332	3.217
5 s	3.32	3.36	3.307	3.315	3.325
1 s	3.35	3.33	3.334	3.319	3.235
0.1 s	3.23*	3.34	3.321	3.338	3.23
0.01 s	3.34	3.32	3.307	3.328	3.31

(h) Running Time (second) on CX_GSE1730

Tsplit Ttime	1000	500	200	100	50
20 s	3.34	3.33	3.34	3.24*	3.27
10 s	3.33	3.34	3.35	3.36	3.38
5 s	3.35	3.34	3.37	3.34	3.26
1 s	3.35	3.34	3.35	3.25	3.26
0.1 s	3.37	3.35	3.34	3.33	3.36
0.01 s	3.36	3.34	3.33	3.25	3.34

(j) Running Time (second) on USA Road

Tsplit Ttime	1000	500	200	100	50
20 s	26.52	23.51	24.42	25.64	23.42
10 s	17.30*	29.34	30.47	28.69	24.34
5 s	27.46	28.45	26.34	28.28	25.46
1 s	24.48	31.57	25.29	25.46	20.64
0.1 s	19.46	26.36	28.29	24.43	22.59
0.01 s	24.38	30.39	18.26	30.49	27.29

Table 9: Performance of [31]

Dataset	Tsize	k	Y	k'	Y'	Time (sec)	#{Results}	Time of Abase
CX_GSE1730	30	10	0.9	30	0.95	34.66	10	3.14
CX_GSE10158	29	10	0.8	30	0.85	7.02	10	3.30
Ca-GrQc	10	10	0.8	30	0.85	>24 h	N/A	3.32
Enron	23	10	0.9	30	0.95	84.77	0	5.38
Amazon	12	10	0.5	30	0.55	16.41	0	3.31
Hyves	5	100	0.75	300	0.95	2,836.35	100	7.45
YouTube	5	100	0.8	300	1	11,985.84	100	3,690.13

Table 10: Scalability of \mathcal{A}_{time}

	(a) Scalability on Paten	t
Vortical Scalability (16 Machines)		ы

vertical Scalability (10 Machines)						
Thread #	Time	RAM (GB)	Disk (GB)			
1	472.84	0.30	0.00			
2	240.64	0.30	0.00			
4	125.55	0.30	0.00			
8	71.59	0.31	0.00			
16	46.53	0.32	0.00			
32	36.66	0.34	0.02			

Horizo	ontal Scalab	oility (32 Thr	eads)
Maalalaa #	Time		Diale /C

Machine #	Time	RAM (GB)	Disk (GB)
1	321.35	0.49	0.27
2	173.52	0.48	0.09
4	95.66	0.40	0.04
8	52.60	0.36	0.02
16	36.66	0.34	0.02

(b) Scalability on Hyves

Vertical Scalability (16 Machines)

······································							
Thread #	Time	RAM (GB)	Disk (GB)				
1	25.48	0.35	0				
2	16.45	0.36	0				
4	11.43	0.36	0				
8	9.29	0.38	0				
16	7.36	0.40	0				
32	7.31	0.45	0				

	Horizontal Scalability	(32 Threads)
--	------------------------	--------------

Machine #	Time	RAM (GB)	Disk (GB)
1	25.20	0.73	0.00
2	20.13	0.65	0.00
4	12.77	0.57	0.00
8	10.46	0.46	0.00
16	7.31	0.45	0.00

(c) Scalability on Enron

Vertical Scalability (16 Machines) Thread # Time RAM (GB) Disk (GB) 1 23.49 0.30 0 2 21.32 0.30 0 0 4 11.38 0.29 8 8.32 0.30 0 16 7.40 0.30 0 32 7.40 0.30 0

Horizontal Saalability (22 Throads)

Horizontal Scalability (32 Threads)							
Machine #	Time	RAM (GB)	Disk (GB)				
1	26.28	0.36	0.00				
2	41.30	0.37	0.00				
4	58.38	0.31	0.00				
8	9.40	0.31	0.00				
16	7.40	0.30	0.00				

Table 11: Kernel Expansion in G-thinker

(b) Top-1 Kernel on YouTube (Effect of γ)

#{Maximal}												
#{IVIAXIIIIAI}	7	Tsize	v	Time (sec)	#{Results}	#{Maximal}	Tsize	v	k	Time (sec)	#{Results}	#{Maximal}
11							 					
			0.9	769.91	20	15			1	572.83	11	11
11			0.5	705.51	20	15			· ·	572.00		
11			0.85	1,947.0	888	616	20	0.9	2	985.07	20	
15	15	10	0.65	1,947.0	000	010	20	0.9	2	965.07	20	
15			0.0	1 br (out)	N/A	N/A			4	1.020.6	30	12
00			0.0	> 1 hr (cut)	IN/A	N/A			4	1,020.6	30	12
39												

Table 11(c) shows the result when we use top-k kernel to expand quasi-cliques with different k. Here, we do not observe obvious performance improvement compared with our exact solution.

11

12

20

53

(a) Top-1 Kernel on YouTube (Effect of τ_{size})

Time (sec) #{Results}

572.83

649.42

769.91

903.47

v

0.9 18

τ_{size} 20

19

17

Scalability. Table 10 shows the scalability results of A_{time} on *Patent, Hyves* and *Enron.* For vertical scalability experiments, we use all 16 machines but change the number of threads on each machine, while for horizontal scalability experiments, we run all 32 threads on each machine but change the number of machines. We can see that A_{time} scales well along both directions, which verifies that our solution is able to utilize the computing power of all machines in a cluster.

Cost of Task Decomposition. Recall from Algorithm 10 that if a timeout happens, we need to generate subtasks with smaller overlapping subgraphs (see Lines 18-22), the subgraph materialization cost of which is not part of the original mining workloads. The smaller τ_{time} is, the more often task decomposition is triggered and hence more subgraph materialization overheads are generated.

Table 12: Mining v.s. Subgraph Materialization on Patent

(c) Top-k Kernel on YouTube (Effect of k)

Ttime	Job Time	Total Task Mining Time	Total Subgraph Materialization Time	Mining-vsMaterialization Time Ratio				
50	128.65	7,831.56	0.30	26,417.73				
20	65.56	8,303.44	0.62	13,403.82				
10	43.53	9,005.62	1.23	7,310.96				
1	34.63	9,260.19	9.04	1,024.39				
0.5	39.70	9,245.71	18.31	504.85				
0.1	53.57	9,661.53	78.84	122.55				
0.01	57.58	10,721.14	334.36	32.06				

Our tests show that the additional time spent on task materialization is not significant compared with the actual mining workloads. For example, Table 12 shows the profiling results on *Patent*, including the job running time, the sum of mining time spent by all tasks, the sum of subgraph materialization time spent by all tasks,

Table 13: Mining v.s. Subgraph Materialization on YouTube

Ttime	Job Time	Total Task Mining Time	Total Subgraph Materialization Time	Mining-vsMaterialization Time Ratio
50	812.50	18,616.15	655.28	28.41
20	770.96	18,598.05	667.61	27.86
10	772.00	18,595.09	678.99	27.39
1	1242.12	20,648.86	2,912.85	7.09
0.5	1187.62	20,813.99	3,265.65	6.37
0.1	723.34	20,999.77	3,626.68	5.79
0.01	551.62	21,193.85	3,781.25	5.60

Table 14: Mining v.s. Subgraph Materialization on Hyves

Ttime	Job Time	Total Task Mining Time	Total Subgraph Materialization Time	Mining-vsMaterialization Time Ratio
50	8.468	395.13	0.00	8
20	7.555	396.49	0.00	∞
10	8.427	398.34	0.00	8
1	8.637	400.66	0.03	13,667.47
0.5	7.542	403.02	4.74	85.01
0.1	10.517	602.91	227.52	2.65
0.01	10.465	701.34	245.76	2.85

Table 15: Quick+ v.s. Quick

	Quick+	Quick
CX_GSE1730	0.39	1.83
CX_GSE10158	0.11	0.14
Ca-GrQc	2.46	7.69
Enron	179.54	331.25
Amazon	1.128	3.15
Hyves	348.49	583.72
YouTube	12,763.27	14,333.15
Patent	> 24 hr	> 24 hr
kmer	67.51	113.28
USA Road	25.04	63.74

and a ratio of the latter two. We can see that decreasing τ_{time} does increase the fraction of cumulative time spent on subgraph materialization due to more occurrences of task decompositions, but even with $\tau_{time} = 0.01$ sec, the materialization overhead is still only 1/32 of that for mining, so only a small cost is paid for better load balancing. Tables 13 and 14 show the profiling results on *YouTube* and *Hyves* where we observe similar results and hence conclusion.

Quick+ v.s. Quick. We have compared our Quick+ with the original Quick algorithm on all the datasets in the single-threaded setting, the results of which are reported in Table 15 where we can observe that Quick+ improves over Quick for up to over $4 \times$ w.r.t. running time.

Also, Quick did miss results although rare. For example, on $CX_GSE1730$ (resp. Ca_GrQc), Quick finds 1,601 of the 1,602 valid quasi-cliques (resp. 43,398 of the 43,499 valid quasi-cliques), i.e., misses 1 result.

In terms of how the costs of different phases of Quick+ distribute, we consider 4 important phases related to pruning rules: (1) the check by lookahead pruning, (2) the check by cover-vertex pruning, (3) the check by critical-vertex pruning, and (4) the check

Table 16: Cost of Different Pruning Phases

	Lookahead (ms)	Cover (ms)	Critical (ms)	LB & UB (ms)
CX_GSE1730	1.15	15.53	35.80	0.33
CX_GSE10158	0.71	3.48	8.84	0.01
Ca-GrQc	31.33	1.72	2.61	0.11
Enron	6.73	3729.19	1782.37	35.66
Amazon	0.02	0.01	0.02	0.00
Hyves	1.05	666.68	366.98	1.35

by lower- and upper-bound pruning. The results are shown in Table 16 for 6 graphs, where we can see that cover-vertex pruning and critical-vertex pruning consumes a lot of the time, while the other two prunings are very fast. However, our test shows that it is still well worth to conduct cover-vertex pruning and critical-vertex pruning as otherwise, the increased search space adds significantly more time to the overall mining than the cost needed by the pruning rule checking.

9. CONCLUSION

This paper proposed an algorithm-system codesign solution to fully utilize CPU cores in a cluster for mining maximal quasicliques. We provided effective load-balancing techniques such as timeout-based task decomposition and big task prioritization.

Acknowledgment. This work was supported by NSF OAC-1755464, NSF DGE-1723250 and the NSERC of Canada. Guimu Guo acknowledges financial support from the Alabama Graduate Research Scholars Program (GRSP) funded through the Alabama Commission for Higher Education and administered by the Alabama EP-SCoR.

10. REFERENCES

- Code of the BigData 2018 Paper on Large Quasi-Clique Mining. https://github.com/beginner1010/ topk-quasi-clique-enumeration.
- [2] COST in the Land of Databases. https://github.com/frankmcsherry/blog/ blob/master/posts/2017-09-23.md.
- [3] Our code. https: //github.com/yanlab19870714/gthinkerQC.
- [4] J. Abello, M. G. C. Resende, and S. Sudarsky. Massive quasi-clique detection. In *LATIN*, volume 2286 of *Lecture Notes in Computer Science*, pages 598–612. Springer, 2002.
- [5] G. D. Bader and C. W. Hogue. An automated method for finding molecular complexes in large protein interaction networks. *BMC bioinformatics*, 4(1):2, 2003.
- [6] V. Batagelj and M. Zaversnik. An o(m) algorithm for cores decomposition of networks. *CoRR*, cs.DS/0310049, 2003.
- [7] D. Berlowitz, S. Cohen, and B. Kimelfeld. Efficient enumeration of maximal k-plexes. In T. K. Sellis, S. B. Davidson, and Z. G. Ives, editors, *SIGMOD*, pages 431–444. ACM, 2015.
- [8] M. Bhattacharyya and S. Bandyopadhyay. Mining the largest quasi-clique in human protein interactome. In 2009 International Conference on Adaptive and Intelligent Systems, pages 194–199. IEEE, 2009.
- [9] M. Brunato, H. H. Hoos, and R. Battiti. On effectively finding maximal quasi-cliques in graphs. In *International conference on learning and intelligent optimization*, pages 41–55. Springer, 2007.

- [10] D. Bu, Y. Zhao, L. Cai, H. Xue, X. Zhu, H. Lu, J. Zhang, S. Sun, L. Ling, N. Zhang, et al. Topological structure analysis of the protein–protein interaction network in budding yeast. *Nucleic acids research*, 31(9):2443–2450, 2003.
- [11] L. Chang, J. X. Yu, L. Qin, X. Lin, C. Liu, and W. Liang. Efficiently computing k-edge connected components via graph decomposition. In K. A. Ross, D. Srivastava, and D. Papadias, editors, *SIGMOD*, pages 205–216. ACM, 2013.
- [12] Y. H. Chou, E. T. Wang, and A. L. P. Chen. Finding maximal quasi-cliques containing a target vertex in a graph. In *DATA*, pages 5–15. SciTePress, 2015.
- [13] S. Chu and J. Cheng. Triangle listing in massive networks. *TKDD*, 6(4):17:1–17:32, 2012.
- [14] P. Conde-Cespedes, B. Ngonmang, and E. Viennet. An efficient method for mining the maximal α-quasi-clique-community of a given node in complex networks. *Social Network Analysis and Mining*, 8(1):20, 2018.
- [15] A. Conte, D. Firmani, C. Mordente, M. Patrignani, and R. Torlone. Fast enumeration of large k-plexes. In *SIGKDD*, pages 115–124. ACM, 2017.
- [16] A. Conte, T. D. Matteis, D. D. Sensi, R. Grossi, A. Marino, and L. Versari. D2K: scalable community detection in massive networks via small-diameter k-plexes. In Y. Guo and F. Farooq, editors, *SIGKDD*, pages 1272–1281. ACM, 2018.
- W. Cui, Y. Xiao, H. Wang, Y. Lu, and W. Wang. Online search of overlapping communities. In K. A. Ross, D. Srivastava, and D. Papadias, editors, *SIGMOD*, pages 277–288. ACM, 2013.
- [18] W. Fan, R. Jin, M. Liu, P. Lu, X. Luo, R. Xu, Q. Yin, W. Yu, and J. Zhou. Application driven graph partitioning. In *SIGMOD*, 2020.
- [19] J. Hopcroft, O. Khan, B. Kulis, and B. Selman. Tracking evolving communities in large linked networks. *Proceedings* of the National Academy of Sciences, 101(suppl 1):5249–5253, 2004.
- [20] H. Hu, X. Yan, Y. Huang, J. Han, and X. J. Zhou. Mining coherent dense subgraphs across massive biological networks for functional discovery. *Bioinformatics*, 21(suppl_1):i213–i221, 2005.
- [21] D. Jiang and J. Pei. Mining frequent cross-graph quasi-cliques. ACM Trans. Knowl. Discov. Data, 2(4):16:1–16:42, 2009.
- [22] R. J. B. Jr. Efficiently mining long patterns from databases. In L. M. Haas and A. Tiwary, editors, *SIGMOD*, pages 85–93. ACM Press, 1998.
- [23] P. Lee and L. V. S. Lakshmanan. Query-driven maximum quasi-clique search. In SDM, pages 522–530. SIAM, 2016.
- [24] J. Li, X. Wang, and Y. Cui. Uncovering the overlapping community structure of complex networks by maximal cliques. *Physica A: Statistical Mechanics and its Applications*, 415:398–406, 2014.
- [25] G. Liu and L. Wong. Effective pruning techniques for mining quasi-cliques. In W. Daelemans, B. Goethals, and K. Morik, editors, *ECML/PKDD*, volume 5212 of *Lecture Notes in Computer Science*, pages 33–49. Springer, 2008.
- [26] C. Lu, J. X. Yu, H. Wei, and Y. Zhang. Finding the maximum clique in massive graphs. *Proc. VLDB Endow.*, 10(11):1538–1549, 2017.
- [27] B. Lyu, L. Qin, X. Lin, Y. Zhang, Z. Qian, and J. Zhou.

Maximum biclique search at billion scale. *Proc. VLDB Endow.*, 13(9):1359–1372, 2020.

- [28] H. Matsuda, T. Ishihara, and A. Hashimoto. Classifying molecular sequences using a linkage graph with their pairwise similarities. *Theor. Comput. Sci.*, 210(2):305–325, 1999.
- [29] J. Pattillo, A. Veremyev, S. Butenko, and V. Boginski. On the maximum quasi-clique problem. *Discret. Appl. Math.*, 161(1-2):244–257, 2013.
- [30] J. Pei, D. Jiang, and A. Zhang. On mining cross-graph quasi-cliques. In *SIGKDD*, pages 228–238. ACM, 2005.
- [31] S. Sanei-Mehri, A. Das, and S. Tirthapura. Enumerating top-k quasi-cliques. In *IEEE BigData*, pages 1107–1112. IEEE, 2018.
- [32] S. Sheng, B. Wardman, G. Warner, L. Cranor, J. Hong, and C. Zhang. An empirical analysis of phishing blacklists. In 6th Conference on Email and Anti-Spam (CEAS). Carnegie Mellon University, 2009.
- [33] B. K. Tanner, G. Warner, H. Stern, and S. Olechowski. Koobface: The evolution of the social botnet. In *eCrime*, pages 1–10. IEEE, 2010.
- [34] D. Ucar, S. Asur, U. Catalyurek, and S. Parthasarathy. Improving functional modularity in protein-protein interactions graphs using hub-induced subgraphs. In *European Conference on Principles of Data Mining and Knowledge Discovery*, pages 371–382. Springer, 2006.
- [35] C. Wei, A. Sprague, G. Warner, and A. Skjellum. Mining spam email to identify common origins for forensic application. In R. L. Wainwright and H. Haddad, editors, *ACM Symposium on Applied Computing*, pages 1433–1437. ACM, 2008.
- [36] D. Weiss and G. Warner. Tracking criminals on facebook: A case study from a digital forensics reu program. In *Proceedings of Annual ADFSL Conference on Digital Forensics, Security and Law*, 2015.
- [37] D. Yan, G. Guo, M. M. R. Chowdhury, T. Özsu, W.-S. Ku, and J. C. Lui. G-thinker: A distributed framework for mining subgraphs in a big graph. In *ICDE*, 2020.
- [38] Z. Zeng, J. Wang, L. Zhou, and G. Karypis. Coherent closed quasi-clique discovery from large dense graph databases. In *SIGKDD*, pages 797–802. ACM, 2006.
- [39] Z. Zeng, J. Wang, L. Zhou, and G. Karypis. Out-of-core coherent closed quasi-clique mining from large dense graph databases. *ACM Trans. Database Syst.*, 32(2):13, 2007.