A Benchmark Dataset of Check-worthy Factual Claims

Fatma Arslan,¹ Naeemul Hassan,² Chengkai Li,¹ Mark Tremayne³

¹Department of Computer Science and Engineering, University of Texas at Arlington ²College of Information Studies, University of Maryland ³Department of Communication, University of Texas at Arlington

fatma.dogan@mavs.uta.edu, nhassan@umd.edu, cli@uta.edu, tremayne@uta.edu

Abstract

In this paper we present the ClaimBuster dataset of 23, 533 statements extracted from all U.S. general election presidential debates and annotated by human coders. The ClaimBuster dataset can be leveraged in building computational methods to identify claims that are worth fact-checking from the myriad of sources of digital or traditional media. The Claim-Buster dataset is publicly available to the research community, and it can be found at http://doi.org/10.5281/zenodo. 3609356.

1 Introduction

Misinformation is a growing problem around the world (Bradshaw and Howard 2019). Journalists and fact-checkers work constantly to identify and correct misinformation and to communicate their work as soon as possible. However, given the amount of information being created daily and the limited resources available to journalists, it has become almost impossible keep up this critical work. Researchers from various disciplines (Babakar and Moy 2016; Wang et al. 2018; Adair et al. 2019a), particularly computer science (Hassan et al. 2017b; Miranda et al. 2019; Jo et al. 2019), have come forward to create automated factchecking tools. One of the key elements in the fact-checking process is automatically assessing the check-worthiness of a piece of information. Such an assessment can not only assists the journalists with providing them the most checkworthy claims from an interview or debate but also lessens the potential of human bias in claim selection. However, to have an accurate automated check-worthiness assessment, it is imperative to have a carefully annotated ground-truth dataset that can fuel a machine learning algorithm to predict the check-worthiness of a statement.

In this paper, we present a dataset of claims from all U.S. presidential debates (1960 to 2016) along with humanannotated check-worthiness label. It contains 23, 533 sentences where each sentence is categorized into one of three categories- non-factual statement, unimportant factual statement, and check-worthy factual statement. These sentences have been labeled by 101 coders over a 26 months period in multiple phases.

This dataset has been used to develop the first-ever end-toend automated fact-checking system, ClaimBuster (Hassan et al. 2017a; Hassan et al. 2017b). It has been used to study how an automated check-worthiness detector fares compared to human judgements (Hassan et al. 2016). Also, it has been used to deliver check-worthy factual claims filtered from a variety sources including PolitiFact, ¹ one of the leading fact-checking organization in the United States (Adair et al. 2019b). Through this paper, we make the dataset publicly available.

In the following sections, we describe the preparation process of the dataset, present descriptive statistics of the dataset, suggest possible use cases, and explain different fairness policies we have followed while developing this dataset.

2 Related Works

Researchers have attempted to prepare datasets of checkworthy factual claims to assist automated fact-checking. For instance, Nakov et al. (Nakov et al. 2018) developed a dataset of check-worthy factual claims from the 2016 U.S. presidential debate. To determine the check-worthiness of statements, the authors used available fact-checks of the debate by a fact-checking organization, FactCheck.org. If FactCheck.org has checked a statement from the debate, the dataset labels that statement as check worthy; otherwise not. While this strategy ensures that their check-worthy statements are indeed picked by professional fact-checkers it does not resolve the question of whether selection bias of a single organization may have tainted the quality of the dataset. Our strategy for annotation considers input from multiple high-quality, trained coders. This decreases the chance of having a dataset with a bias towards certain ideology. Also, unlike the dataset of (Nakov et al. 2018), that had 2016 debates and several political speeches of that time, we annotated all the U.S. general election presidential debates since 1960.

Patwari et al. (Patwari, Goldwasser, and Bagchi 2017)

Copyright © 2020, Association for the Advancement of Artificial Intelligence (www.aaai.org). All rights reserved.

¹https://www.politifact.com/

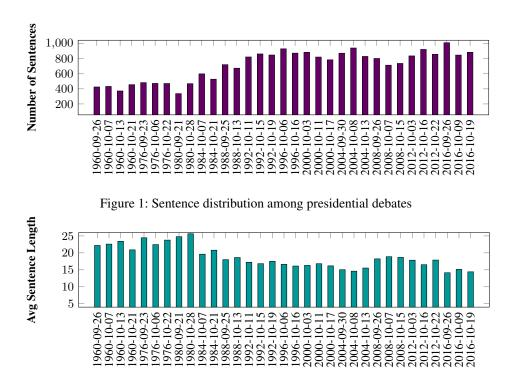


Figure 2: Average sentence length in words per debate

prepared another dataset of check-worthy factual claims by combining the fact-checks of 15 2016 U.S. election primary debates from 9 fact-checking organizations (e.g., Fox News, NPR, CNN). Although having inputs from a range of factchecking organizations reduces the chance of having a biased sample the dataset becomes specific to certain issues that were relevant during the 2016 presidential election. As our dataset covers a longer time-period, over 50 years, it captures more general issues and patterns that are relevant for assessing the check-worthiness of a broader array of claims.

3 Transcript Extraction and Processing

Candidate sentences were extracted from U.S. presidential debate transcripts. ² The first general election presidential debate was held in 1960. Since then, there were a total of 15 presidential elections from 1960 to 2016. In 1964, 1968, and 1972, no presidential debate was held. There were 2 to 4 debate episodes in each of the remaining 12 elections. A total of 33 debate episodes spanned from 1960 to 2016. There are 32, 072 sentences spoken in these debates. We applied the following steps to prepare the candidate sentences to be labeled.

1. Using parsing rules and human annotation, the speaker of the each sentence was identified. 26, 322 sentences are spoken by the presidential candidates, 4, 292 by the debate moderators, and 1, 319 by the questioners. There are 139 sentences without a speaker name which were voiceover announcers at the start of the debate (i.e., "September 26, 2008.", "The First McCain-Obama Presidential Debate").

- 2. We only focused on the sentences spoken by the presidential candidates. Therefore, sentences spoken by the debate moderators, the questioners, and the announcers were discarded from further labeling.
- Another processing step was performed to filter very short sentences. We removed sentences shorter than 5 words. In total, 2, 789 sentences were discarded, which represent 8.69% of the original dataset.

The resulting dataset (henceforth referred to as the *Claim-Buster* dataset) contains 23, 533 labeled sentences. Figure 1 shows the distribution of the sentences among 33 debate episodes and Figure 2 depicts the average length of sentences per debate. These figures show that although the number of spoken sentences increased in recent debates, they got shorter comparing to earlier debates.

4 Annotation Procedure

4.1 Annotation Guideline

We categorize the sentences from the *ClaimBuster* dataset into three groups. Below, we define each category, along with examples.

Check-worthy Factual Sentence (CFS): These sentences contain factual claims that the general public will be interested in learning about their veracity. Journalists look for these types of claims for fact-checking. Some examples are:

• In the last month, we've had a net loss of one hundred and sixty-three thousand jobs.

²https://www.debates.org/voter-education/debate-transcripts/

ClaimBuster	farslan labeled	971 sentence	S Leaderboard	Instructions	Log Out
OI: I will stand up for families against p	owerful interests, against	t corporatio	ıs.		
More Context					
Will the general public be interested in know	ving whether (part of) this s	entence is tru	ie or false?		
There is no factual claim in this sentend	ce.				
There is a factual claim but it is unimpo	ortant				
O There is an important factual claim.					
Submit Skip this sentence			Modify M	y Previous Resp	onses
					onses
Tips for improving your payrate: (1) Carefully e	examine each sentence. (2) R	ead instruction	s carefully (click	the button ab	ove) to

Tips for improving your payrate: (1) Carefully examine each sentence. (2) Read instructions carefully (click the button above) to understand examples belonging to each category. (3) Don't guess. Skip sentences that you are not sure about. (4) Contextual sentences (by clicking "More Context") may help you form answers.) (5) Modify previous responses if necessary. (6) You may be tempted to pick easy/short questions to work on by "skipping". However, your payrate will get lower, since our payrate calculation formula has a component that accounts for the length/complexity of sentences. Basically, we discourage excessive skipping. Nevertheless, if you are not confident on a question, it is still better to skip, because every single mistake will lower your payrate. (See (3) above related to "Don't guess".)

Whenever you make 1 mistake, our algorithm lowers your pay rate, which means you get paid less for every sentence you have labeled. It takes multiple correct answers to make up for every single mistake and get the pay rate back to the previous value. If you current pay rate is 0 or very low, it is because our algorithm detected many mistakes in your answers so far. The best thing to do is to go back and review all your answers so far and modify them if necessary. If your payrate is 0, it might actually be negative internally. If you continue to answer new questions, it will take MANY questions before you can see positive and improving payrate.

If you have labeled 50-150 sentences, the quality measure based on the small number of sentences may not be statistically significant. Hence, your current pay rate may not reflect your true work quality. It will become more accurate once you have labeled more sentences.

Figure 3: Data collection interface

- We've spent \$4.7 billion a year in the State of Texas for uninsured people.
- When they tried to reduce taxes, he voted against that 127 times.
- China and India are graduating more graduates in technology and science than we are.
- My opponent opposed the missile defenses.

Unimportant Factual Sentence (UFS): These are factual claims but not check-worthy. In other words, the general public will not be interested in knowing whether these sentences are true or false. Fact-checkers do not find these sentences as significant for checking. A few examples are as follows:

- I am a son of a Methodist minister.
- Just yesterday, I was in Toledo shaking some hands in a line.
- Well, the Vice President and I came to the Congress together 1946; we both served in the Labor Committee.

• And I've got two daughters and I want to make sure that they have the same opportunities that anybody's sons have.

Non-factual Sentence (NFS): These sentences do not contain any factual claims. Subjective sentences (opinions, beliefs, declarations) and many questions fall under this category. Below are some examples.

- The worst thing we could do in this economic climate is to raise people's taxes.
- I think the Head Start program is a great program.
- We need to cut the business tax rate in America.
- I'll get America and North America energy independent.

4.2 Platform Development

A rich and controlled data collection website ³ was developed to collect the ground-truth labels of the sentences. Fig-

³http://idir.uta.edu/classifyfact_survey

Sentence	Label	Explanation
Well, you know, nailing down Senator Obama's vari- ous tax proposals is like nailing Jell-O to the wall.	NFS	This statement does not contain any factual information. It is a rhetorical expression.
I'm simply not going to do that.	NFS	This statement does not contain any factual information. The speaker is making a promise and/or talking about his/her future plan.
In addition to that, we've suffered because we haven't had leadership in this administration.	NFS	This statement does not contain any factual information. It is about the speaker's opinion or position on a certain topic.
I was Governor of Georgia for four years.	UFS	This statement contains factual information. However, the general public would not be interested in checking the presented factual claim.
In Puerto Rico this year, I met with six of the leading industrial nations' heads of state to meet the problem of inflation so we would be able to solve it before it got out of hand.	UFS	This statement contains factual information. However, the general public would not be interested in checking the presented factual claim.
But first of all, this is a nation of immigrants.	UFS	This statement contains factual information. However, the general public would not be interested in checking the presented factual claim.
I think everybody understands at this point that we are experiencing the worst financial crisis since the Great Depression.	CFS	This statement contains both opinions and factual information. The factual information is worthy of veracity checking.
Government spending has gone completely out of control; \$10 trillion dollar debt we're giving to our kids, a half-a-trillion dollars we owe China.	CFS	This statement is presenting data with a quantity. People in general would be interested to know whether the quantity is correct or not.
In the first place I've never suggested that Cuba was lost except for the present.	CFS	This statement is presenting a factual claim regarding a past incident. People in general would be interested to know whether the statement is true or false.

Table 1: Training sample sentences along with their ground-truth labels, and explanations

ure 3 shows its interface. A participant is presented one sentence at a time. The sentence is randomly selected from the set of sentences not seen by the participant before. The participant can assign one of three possible labels [NFS, UFS, CFS] for the sentence. If the participant is not confident to assign a label for a sentence, the sentence can be skipped. It is also possible to go back and modify previous responses. With just the text of a sentence itself, it is sometimes difficult to determine its label. The interface has a "more context" button. When it is clicked, the system shows the four preceding sentences of the sentence in question which may help the participant understand its context. We observe that, about 14% of the time, participants chose to read the context before labeling a sentence.

4.3 Recruitment Policy

We recruited paid participants (mostly university students, professors and journalists who are aware of U.S. politics) using flyers, social media, and direct emails.

Participant Training We used 40 labeled sentences to train all the participants. Each of these sentences was supplemented with an explanation regarding their labels from

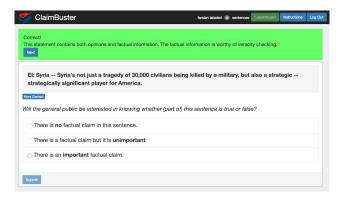


Figure 4: Participant training interface

three experts. Every participant must go through all these 40 sentences at the very beginning. After they label a sentence, the website will immediately disclose its ground-truth label and explain it (see Figure 4). Some of the training sentences are shown in Table 1. Furthermore, we arranged multiple on-site training workshops for available participants. During

	Student	Professor	Journalist/Reporter	Other
All Participants	370	10	6	19
Top-quality Participants	86	5	4	6

Table 2: Frequency distribution of participants' professions

each workshop, at least two experts were present to clear the doubts the participants may have about the data collection website and process. Through interviews with the participants, we observed that these training measures were important in helping the participants achieve high work quality.

4.4 Quality Control

We selected 1032 sentences from all the sentences to create a ground-truth dataset. Three experts agreed upon the labels of these sentences: 731 NFS, 63 UFS, 238 CFS. We used this ground-truth dataset to detect spammers and lowquality participants for ensuring high-quality labels. On average, one out of every ten sentences given to a participant (without letting the participant know) was randomly chosen to be a screening sentence. First, a random number decides the type (NFS, UFS, CFS) of the sentence. Then, the screening sentence is randomly picked from the pool of screening sentences of that particular type. The degree of agreement on screening sentences between a participant and the three experts is one of the factors in measuring the quality of the participant. For a screening sentence, when a participant's label matches the experts' label, s/he is rewarded with some points. If it does not match, s/he is penalized. We observe that not all kinds of mislabeling has equal significance. For example, labeling an NFS sentence as a CFS is a more critical mistake than labeling a UFS as a CFS. We defined weights for different types of mistakes and incorporated them into the quality measure.

Formally, given SS(p) as the set of screening sentences labeled by a participant p, the labeling quality of $p(LQ_p)$ is

$$LQ_p = \frac{\sum_{s \in SS(p)} \gamma^{li}}{|SS(p)|}$$

where γ^{lt} is the weight factor when p labeled the screening sentence s as l and the experts labeled it as t. Both $l, t \in$ {*NFS*, *UFS*, *CFS*}. We set $\gamma^{lt} = -0.2$ where l = t, $\gamma^{lt} = 2.5$ where $(l,t) \in \{(NFS, CFS), (CFS, NFS)\}$ and $\gamma^{lt} = 0.7$ for all other combinations. The weights are set empirically. If $LQ_p \leq 0$ for a participant p and p labeled at least 50 sentences, we designate p as a top-quality participant. A total of 405 participants contributed in the data collection process so far. Among them, 101 are top-quality participants. Table 2 depicts the distribution of all participants' and top-quality participants' professions where 91%of all participants and 85% of top-quality participants defined themselves as students. Figure 5 shows the frequency distribution of LQ_p for all participants. Throughout data collection process, the top-quality participants encountered screening sentences 9986 times; 5222 NFS, 1664 UFS, and 3100 CFS. They chose incorrect labels 511 (5%) times.

Figure 6 shows the percentages of six error types among these 511 cases. For instance, UFS_CFS represents the cases in which participants mislabeled UFSs as CFSs. Besides, UFS_CFS is the most frequent error type.

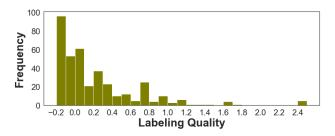


Figure 5: Frequency distribution of participants' labeling quality

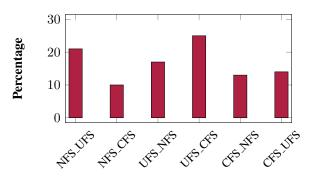


Figure 6: Error type distribution

Incentives We devised a monetary reward program to encourage the participants to perform high-quality labeling. A participant p's payment depends on their pay rate per sentence R_p (in cents) and their number of labeled sentences. R_p depends on LQ_p , the lengths of the labeled sentences, and the percentage of skipped sentences. The reason behind the later two factors is to discourage participants from skipping longer and more challenging sentences and to reward them for working on long, complex sentences. After multiple rounds of empirical analysis, we set R_p as

$$R_p = \frac{L_p}{L}^{1.5} * \left(3 - \frac{7 * LQ_p}{0.2}\right) * 0.6^{\frac{|SKIP_p|}{|ANS_p|}}$$

where, L is the average length of all the sentences, L_p is the average length of sentences labeled by p, ANS_p is the set of sentences labeled by p and $SKIP_p$ is the set of sentences skipped by p. The numerical values in the above equation

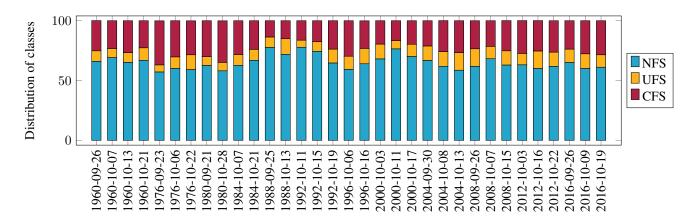


Figure 7: Class distribution per debate

were set in such a way that it would be possible for a topquality participant to earn up to 10 cents for each sentence.

The data-collection website also features a leaderboard which allows participants to see their rank positions by pay rate and total payment. This is designed to encourage serious participants to perform better and discourage spammers from further participation. Along with the leaderboard, the website provides helpful tips and messages from time to time to keep the participants motivated.

Stopping Condition A sentence *s* will not be selected for further labeling if for $X \in \{NFS, UFS, CFS\}$, $\exists X$ such that $s_X \ge 2 \land s_X > (s_{NFS} + s_{UFS} + s_{CFS})/2$ where, s_X denotes the number of top-quality labels of type *X* assigned to *s*.

This condition ensures that a sentence has received a reasonable number of labels from top-quality participants and the majority of them agreed on a particular label. We assign the majority label as the ground-truth of that sentence.

5 Dataset Description

5.1 Dataset Statistics

We collected 88, 313 labels among which 62, 404 (70.6%) are from top-quality participants. There are 22, 281 (99.02%) sentences which satisfy the above stopping condition. Table 3 shows the distribution of the classes in these sentences. The remaining 220 sentences, though, received many responses from top-quality participants, the labeling agreement did not satisfy the stopping condition. We assign each sentence the label with the majority count. Figure 7 depicts the class distribution of sentences among 33 presidential debates, including all 22, 501 human-annotated sentences and 1, 032 expert labeled screening sentences.

During the data collection process, we advised the participants to skip the sentences that they are not confident in assigning a label. We analyzed the correlation between the number of sentences and the number of times they were skipped by the top-quality participants. We found that 17,874 (79.4%) sentences were not skipped by any of the top participants, while the remaining 4,627 (20.6%) sentences were skipped at least once. This observation indicates

Assigned label	#sent	%
CFS	5,318	23,87
UFS	2,328	10.45
NFS	14,635	65.68
total	22,281	100.00

Table 3: Distribution of sentences over classes

that participants found one in every five sentences challenging. Table 4 presents the distribution of these 4,627 sentences based on the frequency of them being skipped. For instance, 742 sentences were skipped by any of the two top participants. One interesting observation is that the length of the sentences increased proportionally with the increasing number of skips. We examined the five sentences that were skipped most frequently, six and seven times, to probe whether the length of the sentence is what might account for this result. Table 5 shows some descriptive information for these sentences. It can be observed that the last two sentences were labeled 14 and 15 times, respectively, to assign a label, although the last sentence contains only 19 words. This result indicates that the length of the sentence might not be the sole reason for the high number of skips of some sentences. The meaning of the sentence might play a significant role, too.

#skip	1	2	3	4	5	6	7
#sentence	3686	742	155	32	7	3	2
#words(avg)	19.3	21.3	25.2	25	26.7	35	62.5

Table 4: Sentence distribution in terms of frequency of user skip

We further analyzed each claim type by the number of top-quality participants' responses in labeling each sentence. Table 6 depicts the distribution of responses over sentences — the frequency of responses spans from 2 to 18. The vast majority of the sentences (93%) were labeled by 2 or 3

#skip	sentence	avg. length (in words)	#resp	assigned label
7	You implement that NAFTA, the Mexican trade agreement, where they pay people a dollar an hour, have no health care, no retirement, no pollution controls, et cetera, et cetera, et cetera, and you're going to hear a giant sucking sound of jobs being pulled out of this country right at a time when we need the tax base to pay the debt and pay down the interest on the debt and get our house back in order.	77	5	CFS
7	Gene, there is a problem in the sense that there are some problem banks, and on De- cember 19th new regulations will go into effect which will in effect give the govern- ment the responsibility to close some banks that are not technically insolvent but that are plainly in trouble.	48	2	CFS
6	We don't want to overreact, as the federal regulators have in my judgment, on good banks so that they've created credit crunches, that is, they have made our recession worse in the last couple of years – but we do want to act prudently with the banks that are in trouble.	51	3	CFS
6	As a matter of fact, the statement that Senator Kennedy made was that - to the effect that there were trigger-happy Republicans, that my stand on Quemoy and Matsu was an indication of trigger-happy Republicans.	35	14	CFS
6	I would like the record to show the panelists that Ross Perot took the first shot at the press.	19	15	NFS

Table 5: Descriptive information for the most skipped sentences

participants. This means that at least two of the participants agreed upon the label. Four or five participants labeled 4.3% of the remaining 7% sentences. This indicates that at least three participants gave the same response. However, the participants were challenged to agree on the label of 620 (2.7%) sentences as the number of the responses varies from 6 to 18.

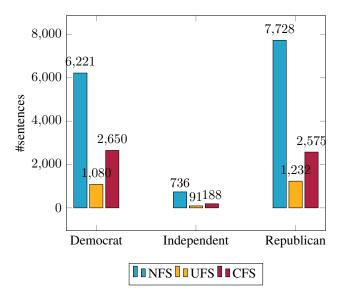


Figure 8: Distribution of claim types for parties of presidential candidates

We also examined the relation between claim types and political parties. In 33 debate episodes, 69 presidential candidates took part, where 32 of them were from Democratic party, 33 were from Republican party, while 4 were Independent candidates. Figure 8 details the distribution of claim types made by each parties' presidential candidates. Republicans had the highest number of NFS while the Democrats had the highest number of CFS.

5.2 Dataset Structure

The ClaimBuster dataset consists of three files. groundtruth.csv file, crowdsourced.csv file. and all_sentences.csv file. The ground-truth file contains only training and screening sentences whose labels were agreed upon by three experts. On the other hand, the crowdsourced file consists of sentences that were labeled by top-quality participants. Both groundtruth and crowdsourced files are comprised of the same feature set, which is explained below. These two files can easily be merged to be leveraged in any study.

Sentence_id: A unique numerical identifier to identify sentences in the dataset e.g., 1, 2, 31456.

Text: A sentence spoken by a debate participant. For example, "Under my plan, III be reducing taxes tremendously, from 35 percent to 15 percent for companies, small and big businesses."

Speaker: Name of the person who verbalized the *Text* ("Donald Trump", "Barack Obama", "Ronald Reagan").

Speaker_title: Speaker's job at the time of the debate e.g., "Governor", "President", "Senator".

Speaker_party: Political affiliation of the *Speaker* e.g., "Democrat", "Republican", "Independent".

File_id: Debate transcript name e.g., "2016-10-09.txt", "1960-09-26.txt".

Length: Number of words in the *Text*. For example, the length of the sample sentence provided for the "Text" feature is 20 words.

Line_number: A numerical identifier to indicate the order of the *Text* in the debate transcript e.g, 81, 82, 83.

#responses	#sentences	NFS	UFS	CFS
2	13057 (58%)	9388 (63.9%)	845 (35.1%)	2824 (52.2%)
3	7865 (35%)	4545 (30.9%)	1192 (49.6%)	2128 (39.3%)
4	329 (1.5%)	224 (1.5%)	40 (1.7%)	65 (1.2%)
5	630 (2.8%)	309 (2.1%)	152 (6.3%)	169 (3.1%)
6-10	295 (1.3%)	125 (0.9%)	70 (2.9%)	100 (1.8%)
11-18	325 (1.4%)	94 (0.6%)	104 (4.3%)	127 (2.3%)
Total	22501	14685	2403	5413

Table 6: Frequency distribution of participants' responses over each class type

Sentiment: Sentiment score of the *Text*. The score ranges from -1 (most negative sentiment) to 1 (most positive sentiment). We used AlchemyAPI to calculate a sentiment score for each sentence. We incorporated this feature into the dataset as it has been used as a feature in building machine learning models in these studies (Hassan et al. 2017a; Hassan et al. 2017b). This will enable researchers to compare their models with the models in the aforementioned studies.

Verdict: Assigned class label (1 when the sentence is CFS, 0 when the sentence is UFS, and -1 when the sentence is NFS).

All sentences file contains all presidential debate sentences and not just the labeled ones. It has all the features shown above except for "Verdict". It also includes *Speaker_role* which depicts the role of the *Speaker* in the debate as a participant e.g., Candidate, Moderator, Questioner.

6 Possible Use Cases

Recent years have witnessed a surge of interest in the scientific community to develop computational approaches to automate fact-checking components. Some efforts have focused on assessing the truthfulness of a claim (Ciampaglia et al. 2015; Shi and Weninger 2016; Leblay 2017; Wang et al. 2018; Fionda and Pirrò 2018; Huynh and Papotti 2019; Gad-Elrab et al. 2019), although this work is in its infancy. A substantial number of studies (Patwari, Goldwasser, and Bagchi 2017; Hassan et al. 2017b; Jimenez and Li 2018; Konstantinovskiy et al. 2018), on the other hand, have focused on detecting claims worthy of fact-checking from natural language statements. Early claim detection models rely on supervised classifiers such as SVM or logistic regression trained on hand-engineered features (Hassan et al. 2017b; Patwari, Goldwasser, and Bagchi 2017; Jaradat et al. 2018). Recent approaches, however, utilize neural network models (Konstantinovskiy et al. 2018; Jimenez and Li 2018; Hansen et al. 2019; Meng et al. 2020). A number of factchecking organizations ⁴⁵⁶ around the world make use of claim detection models in their fact-checking efforts to quickly detect claims to check. Claim detection is one particular task that can benefit from the ClaimBuster dataset

as some of the previous models (Hassan et al. 2016; Hassan et al. 2017a; Hassan et al. 2017b; Jimenez and Li 2018) used a subset of this dataset. The claim detection task can be approached in two ways. One of the approaches is to identify if a sentence comprises a factual claim aside from its check-worthiness. The second approach takes the checkworthiness of the claim into consideration. In the following sections, we argue how these two claim detection approaches can utilize the *ClaimBuster* dataset.

6.1 Factual Claim Detection

This approach formulates the task as a binary classification task that identifies a sentence as either containing a factual claim (FC) or not containing a factual claim (NFC). This task can make use of the ClaimBuster dataset by combining UFS sentences and CFS sentences into FC sentences and using NFS sentences as NFC sentences. Then, a binary classifier can be trained on the FC and NFC sentences and applied to future sentences.

6.2 Check-worthy Claim Detection

In order to prioritize the most check-worthy claims over less check-worthy ones, a check-worthiness score, which is the probability that a sentence belongs to the CFS class, is required. To this aim, this approach models the claim detection problem as a classification and ranking task. Given a sentence, a machine learning model or neural network model trained on the ClaimBuster dataset calculates a checkworthiness score that reflects the degree by which the sentence belongs to CFS.

7 FAIRness

In this section, we explain how we have made the Claim-Buster dataset adhere to the "FAIR" Facets: Findable, Accessible, Interoperable, and Re-usable.

To be *Findable* and *Accessible*, we make the dataset publicly available through Zenodo, ⁷ a dataset sharing platform, allowing the complete dataset to be downloaded with the following citation.

Fatma Arslan, Naeemul Hassan, Chengkai Li, & Mark Tremayne. (2020). ClaimBuster: A Benchmark Dataset of Check-worthy Factual Claims [Dataset]. Zenodo. http://doi.org/10.5281/zenodo.3609356

⁴https://fullfact.org/automated

⁵https://team.inria.fr/cedar/contentcheck/

⁶https://reporterslab.org/tech-and-check/

⁷https://zenodo.org/

The dataset files are provided in CSV (Comma Separated Values) format that can be utilized by any applications and exported to other data formats. The dataset is supplemented with a readme file explaining each data file in detail to optimize the re-use of the dataset.

8 Conclusion

In this paper, we present a dataset of claims from all U.S. general election presidential debates (1960 to 2016) along with the human-annotated check-worthiness label. We argue that the research community lacks a large labeled dataset of claims to leverage in claim detection tasks. To address this need, we provide a large dataset of 23, 533 sentences where each sentence is categorized into one of three categories; non-factual statement, unimportant factual statement, and check-worthy factual statement. One hundred one trained human-coders labeled these claims over a long period of two years. The ClaimBuster dataset is now publicly available to the research community.

9 Acknowledgments

The work is partially supported by NSF grants IIS-1408928, IIP-1565699, IIS-1719054, OIA-1937143, a Knight Prototype Fund from the Knight Foundation, and subawards from Duke University as part of a grant to the Duke Tech & Check Cooperative from the Knight Foundation and Facebook. Any opinions, findings, and conclusions or recommendations expressed in this publication are those of the authors and do not necessarily reflect the views of the funding agencies.

References

- [Adair et al. 2019a] Adair, B.; Li, C.; Yang, J.; and Yu, C. 2019a. Automated pop-up fact-checking: Challenges & progress. In *Computation+Journalism Symposium*, 1–5.
- [Adair et al. 2019b] Adair, B.; Stencel, M.; Clabby, C.; and Li, C. 2019b. The human touch in automated fact-checking: How people can help algorithms expand the production of accountability journalism. In *Computation+Journalism Symposium*, 1–5.
- [Babakar and Moy 2016] Babakar, M., and Moy, W. 2016. The state of automated fact-checking. *Full Fact*.
- [Bradshaw and Howard 2019] Bradshaw, S., and Howard, P. N. 2019. The global disinformation order: 2019 global inventory of organised social media manipulation. Technical report, Working Paper 2019.3. Oxford, UK: Project on Computational Propaganda.
- [Ciampaglia et al. 2015] Ciampaglia, G. L.; Shiralkar, P.; Rocha, L. M.; Bollen, J.; Menczer, F.; and Flammini, A. 2015. Computational fact checking from knowledge networks. *PloS one* 10(6):e0128193.
- [Fionda and Pirrò 2018] Fionda, V., and Pirrò, G. 2018. Fact checking via evidence patterns. In *IJCAI*, 37553761.
- [Gad-Elrab et al. 2019] Gad-Elrab, M. H.; Stepanova, D.; Urbani, J.; and Weikum, G. 2019. Exfakt: a framework for explaining facts over knowledge graphs and text. In *WSDM*, 87–95.

- [Hansen et al. 2019] Hansen, C.; Hansen, C.; Alstrup, S.; Grue Simonsen, J.; and Lioma, C. 2019. Neural checkworthiness ranking with weak supervision: Finding sentences for fact-checking. In *WWW*, 994–1000.
- [Hassan et al. 2016] Hassan, N.; Tremayne, M.; Arslan, F.; and Li, C. 2016. Comparing automated factual claim detection against judgments of journalism organizations. In *Computation + Journalism Symposium*, 1–5.
- [Hassan et al. 2017a] Hassan, N.; Arslan, F.; Li, C.; and Tremayne, M. 2017a. Toward automated fact-checking: Detecting check-worthy factual claims by claimbuster. In *KDD*, 1803–1812.
- [Hassan et al. 2017b] Hassan, N.; Zhang, G.; Arslan, F.; Caraballo, J.; Jimenez, D.; Gawsane, S.; Hasan, S.; Joseph, M.; Kulkarni, A.; Nayak, A. K.; et al. 2017b. Claimbuster: the first-ever end-to-end fact-checking system. *PVLDB* 10(12):1945–1948.
- [Huynh and Papotti 2019] Huynh, V.-P., and Papotti, P. 2019. A benchmark for fact checking algorithms built on knowledge bases. In *CIKM*, 689–698.
- [Jaradat et al. 2018] Jaradat, I.; Gencheva, P.; Barrón-Cedeño, A.; Màrquez, L.; and Nakov, P. 2018. ClaimRank: Detecting check-worthy claims in Arabic and English. In *NAACL*, 26–30.
- [Jimenez and Li 2018] Jimenez, D., and Li, C. 2018. An empirical study on identifying sentences with salient factual statements. In *IJCNN*, 1–8.
- [Jo et al. 2019] Jo, S.; Trummer, I.; Yu, W.; Wang, X.; Yu, C.; Liu, D.; and Mehta, N. 2019. Verifying text summaries of relational data sets. In *SIGMOD*, 299–316.
- [Konstantinovskiy et al. 2018] Konstantinovskiy, L.; Price, O.; Babakar, M.; and Zubiaga, A. 2018. Towards automated factchecking: Developing an annotation schema and benchmark for consistent automated claim detection. *arXiv:1809.08193*.
- [Leblay 2017] Leblay, J. 2017. A declarative approach to data-driven fact checking. In *AAAI*.
- [Meng et al. 2020] Meng, K.; Jimenez, D.; Arslan, F.; Devasier, J. D.; Obembe, D.; and Li, C. 2020. Gradientbased adversarial training on transformer networks for detecting check-worthy factual claims. *arXiv:2002.07725*.
- [Miranda et al. 2019] Miranda, S. a.; Nogueira, D.; Mendes, A.; Vlachos, A.; Secker, A.; Garrett, R.; Mitchel, J.; and Marinho, Z. 2019. Automated fact checking in the news room. In *WWW*, 3579–3583.
- [Nakov et al. 2018] Nakov, P.; Barrón-Cedeño, A.; Elsayed, T.; Suwaileh, R.; Màrquez, L.; Zaghouani, W.; Atanasova, P.; Kyuchukov, S.; and Da San Martino, G. 2018. Overview of the clef-2018 checkthat! lab on automatic identification and verification of political claims. In *Proceedings of the Ninth International Conference of the CLEF Association: Experimental IR Meets Multilinguality, Multimodality, and Interaction.*
- [Patwari, Goldwasser, and Bagchi 2017] Patwari, A.; Goldwasser, D.; and Bagchi, S. 2017. Tathya: A multi-classifier

system for detecting check-worthy statements in political debates. In *CIKM*, 2259–2262.

- [Shi and Weninger 2016] Shi, B., and Weninger, T. 2016. Discriminative predicate path mining for fact checking in knowledge graphs. *Knowledge-based systems* 104:123–133.
- [Wang et al. 2018] Wang, X.; Yu, C.; Baumgartner, S.; and Korn, F. 2018. Relevant document discovery for fact-checking articles. In *WWW*, 525533.