When CNNs Meet Random RNNs: Towards Multi-Level Analysis for RGB-D Object and Scene Recognition

Ali Caglayan^{a,**}, Nevrez Imamoglu^a, Ahmet Burak Can^b, Ryosuke Nakamura^a

^aNational Institute of Advanced Industrial Science and Technologhy (AIST), Tokyo, Japan ^bDepartment of Computer Engineering, Hacettepe University, Ankara, Turkey

ABSTRACT

Recognizing objects and scenes are two challenging but essential tasks in image understanding. In particular, the use of RGB-D sensors in handling these tasks has emerged as an important area of focus for better visual understanding. Meanwhile, deep neural networks, specifically convolutional neural networks (CNNs), have become widespread and have been applied to many visual tasks by replacing hand-crafted features with effective deep features. However, it is an open problem how to exploit deep features from a multi-layer CNN model effectively. In this paper, we propose a novel two-stage framework that extracts discriminative feature representations from multi-modal RGB-D images for object and scene recognition tasks. In the first stage, a pretrained CNN model has been employed as a backbone to extract visual features at multiple levels. The second stage maps these features into high level representations with a fully randomized structure of recursive neural networks (RNNs) efficiently. To cope with the high dimensionality of CNN activations, a random weighted pooling scheme has been proposed by extending the idea of randomness in RNNs. Multi-modal fusion has been performed through a soft voting approach by computing weights based on individual recognition confidences (i.e. SVM scores) of RGB and depth streams separately. This produces consistent class label estimation in final RGB-D classification performance. Extensive experiments verify that fully randomized structure in RNN stage encodes CNN activations to discriminative solid features successfully. Comparative experimental results on the popular Washington RGB-D Object and SUN RGB-D Scene datasets show that the proposed approach achieves superior or on-par performance compared to state-of-the-art methods both in object and scene recognition tasks. Code is available at https://github.com/acaglayan/CNN_randRNN.

1. Introduction

Convolutional neural networks (CNNs) have attracted researchers to handle many visual recognition tasks since their breakthrough emergence. However, building an effective model can be quite challenging due to the lack of labeled training data, limited time and computational resources, and the need for well defined hyperparameter settings for a good generalization capability. Especially in many real-world tasks, it is not preferable to train a model from scratch. Luckily, CNNs offer highly efficient solutions with their transferable off-theshelf features. Consequently, many approaches take advantage of these features to propose new solutions for object recognition (e.g. Sharif Razavian et al. (2014); Schwarz et al. (2015)), scene recognition (e.g. Liao et al. (2016); Song et al. (2019)), object detection (e.g. Girshick et al. (2014); Sermanet et al. (2014)), and semantic segmentation (e.g. Girshick et al. (2014); Farabet et al. (2013)) due to their high representation ability and capability of generalization among different tasks when trained with large scale datasets. The most common and straightforward strategy among these methods is to utilize the features obtained from final layers which provide semantically rich information with smaller dimensions comparing to the earlier layers (Sharif Razavian et al., 2014; Schwarz et al., 2015; Girshick et al., 2014; Sermanet et al., 2014; Farabet et al., 2013). How-

^{**}Corresponding author:

e-mail: firstname.lastname@aist.go.jp(Ali Caglayan)

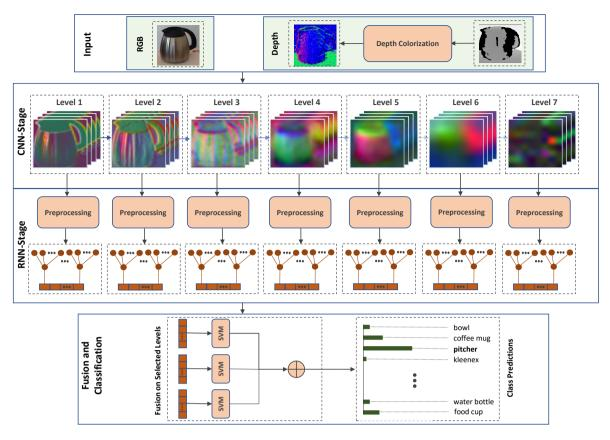


Fig. 1: General overview of the proposed framework. The framework accepts RGB and depth images as inputs. In the CNN-Stage, activations at different levels of a pretrained model are extracted. In the RNN-Stage, first, CNN activations are adjusted through preprocessing operations so that they can be utilized by RNNs to output same number of feature vectors at each level. Then, multiple random RNNs are applied to map these inputs into high level representations. Finally, multiple level fusion and classification steps are deployed for recognition tasks.

ever, one of the concerns about this semantics is the fact that as features evolve towards the final layers, they are increasingly dependent on the chosen dataset and task (Yosinski et al., 2014), which might diminish the generalization capabilities of these features when transferred. Moreover, this strategy ignores the locally activated distinctive information of the earlier lavers which is less sensitive to semantics (Hariharan et al., 2015; Zaki et al., 2016). One of the main challenges in earlier layers of deep CNNs is the high dimensionality of extracted features. In addition, when these features are used as is, it makes the feature space untraceable. Eventually, while features are transformed from low-level general to high-level specific representations throughout the network, the relational information is distributed across the network at different levels (Yosinski et al., 2014; Hariharan et al., 2015). However, it remains unclear how to exploit the information effectively.

Motivation and Proposed Work: In this paper, we aim to present an effective deep feature extraction framework to derive powerful image representations through transfer learning. The proposed pipeline relies on two key insights. The first one is to employ a pretrained CNN as the backbone model and exploit activations at different layers of the network to cover the predominant information of the underlying localities. The second one is to implement multiple random recursive neural networks (RNNs) on top of CNNs to encode the CNN activations into a robust representation with reduced dimensionality and sufficient descriptiveness. Our motivation is twofold. We want our framework to generate highly discriminative deep feature representations without the need for training during the feature extraction stage, yet provide a training capability for extra performance boost. We question whether a fully random neural network stage lacks representation power.

In developing our framework, we particularly deal with the RGB-D object and scene recognition problems, which are challenging yet crucial tasks especially with the today's wider application of robotics technologies. Moreover, the multi-modality of the RGB-D sensors arises additional difficulties in representation of input data such as handling different modalities and devising solutions that captures complementary information from both RGB and depth data effectively. Besides these challenges, alleviating limitations on time and memory consumption is another challenge to deal with. To address these challenges, we propose a novel framework that gathers feature representations at different levels in a compact and representative feature vector for both of RGB and depth data. After obtaining CNN activations, we first apply a preprocessing operation to the activation maps of each level through reshaping or randomized pooling. This not only provides a generic structure for each level by fixing an RNN tree but also it allows us to improve recognition accuracy through multi-level fusion. We then give the outputs of these operations to multiple random RNNs (Socher et al., 2012) to acquire higher level compact feature representations. Incorporating multiple fixed RNNs together with the pretrained CNN models allows feature transition at different levels to preserve both semantic and spatial structure of objects. In order to transfer learning from a pretrained CNN model for depth modality, we embed depth data into the RGB domain with a highly efficient depth colorization technique based on surface normals. As for the multi-modal fusion of RGB and depth modalities, we explore different fusion techniques. Moreover, we present an approach that provides a decisive fusion of RGB and depth modalities based on the modality importance through a weighting scheme (see Sec. 3.3).

The proposed framework is evaluated with exhaustive experiments on two popular public datasets (i) Washington RGB-D Object dataset (Lai et al., 2011) for RGB-D object recognition task and (ii) Sun RGB-D Scene dataset (Song et al., 2015) for RGB-D scene recognition task. The experimental results demonstrate the effectiveness of our approach in terms of accuracy by achieving superior performance over the current stateof-the-art methods. A preliminary version of this work appeared in (Caglavan and Can, 2018) for RGB-D object recognition. In our preliminary research, we have already explored various properties of RNNs, such as non-linearity functionality, comparative accuracy performance and feature size over the use of CNN-only features. In this work, we present an extended and enhanced version of our work in (Caglayan and Can, 2018) with a novel framework and make the following improvements. First, we improve the idea by designing and implementing the pipeline from scratch. Second, we have made the proposed work applicable to a variety of backbone models from shallow to deep. To this end, we introduce a random pooling strategy as a preprocessing step to deal with the high dimensionality of the activation maps of deep models such as ResNet and DenseNet, so that early layers of these models could be utilized in our random recursive neural networks. Third, we introduce a soft voting approach for multi-modal RGB-D fusion based on individual classification confidences of each modality. This provides better accuracy performance in recognition tasks. Fourth, although prior research has presented randomness in neural networks with various approaches such as feature extraction systems in (Jarrett et al., 2009; Socher et al., 2012; Cheng et al., 2015b; Bui et al., 2016) and stochastic pooling (Zeiler and Fergus, 2013), in this work, we improve on these and elaborate randomness both in technical perspective and empirical investigation. Finally, we extend the proposed approach to RGB-D scene recognition task and achieve the state-of-the-art results in challenging benchmarks.

Contributions: To sum up, the main contributions of this paper can be listed as follows:

• We present a novel framework (see Fig. 1) for deep features with two-stage organization where information at different levels is encoded by incorporation of multiple random RNNs with a pretrained CNN model for RGB-D object and scene recognition (see Sec. 3). The framework is applicable to a variety of pretrained CNN models including AlexNet (Krizhevsky et al., 2012), VGGNet (Simonyan and Zisserman, 2015), ResNet (He et al., 2016), and DenseNet (Huang et al., 2017). The overall structure has been designed in a modular and extendable way through a unified CNN and RNN process. Thus, it offers easy and flexible use. These also can easily be extended with new capabilities and combined with different setups and other models for implementing new ideas. In fact, our preliminary approach has been already successfully applied to another challenging robotics task in a SLAM system (Guclu et al., 2019).

- We extend the idea of randomness in RNNs as a novel pooling strategy to cope with the high dimensionality of CNN activations from different levels (see Sec. 3.2.1). This strategy has been applied as a preprocessing stage before RNNs and it allows us to evaluate and utilize multiple level information in deep models such as ResNet (He et al., 2016) and DenseNet (Huang et al., 2017) models. In addition, we give the experimental results of different pooling strategies in terms of accuracy and show the effectiveness of our pooling strategy over other pooling methods (see Sec. 4.4.3).
- We study several aspects of transfer learning through an empirical investigation including level-wise analysis of different baselines and the effects of finetuning over fixed pretrained CNN models (see Sec. 4.4 and the supplementary material for further experimental analysis). In regard to multi-model fusion, unlike our previous work using concatenation of features, we propose a soft voting approach based on individual SVM confidences of RGB and depth streams (see Sec. 3.3) and show the strength of our approach experimentally (see Sec. 4.4.5). We also provide experimental results demonstrating that our approach improves the state-of-the-art results on two challenging realworld public datasets: Washington RGB-D Object dataset for RGB-D object recognition (see Sec. 4.2) and SUN RGB-D scene dataset for RGB-D scene recognition (see Sec. 4.3).

2. Related Work

The proposed work can be related with different areas, such as multi-modal CNN based approaches, transfer learning based approaches, and random recursive neural networks. In this section, we narrow our focus to RGB-D based recognition and give a brief review of the relevant approaches with stating the current work in the literature.

2.1. Multi-Modal CNN based Approaches

Following their success in computer vision, CNN-based solutions have replaced conventional methods such as the works in Bo et al. (2011b), Bo et al. (2011a), and Tang et al. (2012) in the field of RGB-D object recognition, as in many other areas. For instance, the authors of (Wang et al., 2015; Wang et al., 2015) present CNN-based multi-modal learning systems motivated by the intuition of common patterns shared between RGB and depth modalities. They enforce their systems to correlate features of the two modalities in a multi-modal fusion layer with a pretrained model (Wang et al., 2015) and their custom network (Wang et al., 2015) respectively. Li et al. (2018) extend the idea of considering multi-modal intrinsic relationship with intra-class and inter-class similarities for indoor scene classification by providing a two-stage training approach. In Rahman et al. (2017), a three-streams multi-modal CNN architecture has been proposed in which depth images are represented with two different encoding methods in two-streams and the remaining stream is used for RGB images. Despite the extra burden, this naturally has increased the depth accuracy in particular. Similar multi-representational approach has been proposed by Zia et al. (2017) where a hybrid 2D/3D CNN model initialized with pretrained 2D CNNs is employed together with 3D CNNs for depth images. Cheng et al. (2015a) propose convolutional fisher kernel (CFK) method which integrates a single CNN layer with fisher kernel encoding and utilizes Gaussian mixture models for feature distribution. The drawback of their approach is the very high dimensional of the feature space.

2.2. Transfer Learning based Approaches

Deep learning algorithms require a significant amount of annotated training data and obtaining such data can be difficult and expensive. Therefore, it is important to leverage transfer learning for enhancing high-performance learner on a target domain and the task at hand. Especially, applying a trained deep network and then fine-tuning the parameters can speed up the learning process or improve the classification performance (Wang et al., 2017). Furthermore, many works show that a pretrained CNN on a large-scale dataset can generate good generic representations that can effectively be used for other visual recognition tasks as well (Sharif Razavian et al., 2014; Yosinski et al., 2014; Oquab et al., 2014; Azizpour et al., 2015b,a). This is particularly important in vision tasks on RGB-D datasets, which is hard to collect with labeled data and generally amount of data is much less than that of the labeled images in RGB datasets.

There are many successful approaches that use transfer learning in the field of RGB-D object recognition. Schwarz et al. (2015) use the activations of two fully connected layers, i.e. fc7 and fc8, extracted from the pretrained AlexNet (Krizhevsky et al., 2012) for RGB-D object recognition and pose estimation. Gupta et al. (2014) study the problem of object detection and segmentation on RGB-D data and present a depth encoding approach referred as HHA to utilize a pretrained CNN model on RGB datasets. Asif et al. introduce a cascaded architecture of random forests together with the use of the fc7 features of the pretrained models of (Chatfield et al., 2014) and (Simonyan and Zisserman, 2015) to encode the appearance and structural information of objects in their works of Asif et al. (2015) and Asif et al. (2017), respectively. Carlucci et al. (2018) propose a colorization network architecture and use a pretrained model as feature extractor after fine-tuning it. They also make use of the final fully-connected layer in their approach. So, these above-mentioned studies mainly focus on the outputs of the fully-connected layers.

On the other hand, many studies (Liu et al., 2015; Zaki et al., 2016, 2017; Song et al., 2017b; Caglayan and Can, 2018) have concluded that using fully connected layers from pretrained

or finetuned networks might not be the optimum approach to capture discriminating properties in visual recognition tasks. Moreover, combining the activations obtained in different levels of the same modal enhances recognition performance further, especially for multi-modal representations, where earlier layers capture modality-specific patterns (Yang and Ramanan, 2015; Song et al., 2017b; Caglayan and Can, 2018). Hence, utilizing information at different levels in the works of (Yang and Ramanan, 2015; Zaki et al., 2016, 2017; Song et al., 2017b; Caglayan and Can, 2018; Zaki et al., 2019) yields better performances. More recent approach of Loghmani et al. (2019) utilizes the pretrained model of residual networks (He et al., 2016) to extract features from multiple layers and combines them through a recurrent neural network. Their experimental results also verify that multi-level feature fusion provides better performance than single-level features. While their approach is based on a gated recurrent unit (GRU) (Cho et al., 2014) with a number of memory neurons, our approach employs multiple random neural networks with no necessarily need for training. A different related approach is proposed by Asif et al. (2018). They handle the classification task by dividing it into imagelevel and pixel-level branches and fusing through a Fisher encoding branch. Eitel et al. (2015) and Tang et al. (2019) employ two-stream CNNs, one for each modality of RGB and depth channels and each stream uses the pretrained model of (Krizhevsky et al., 2012) on the ImageNet. In both works (Eitel et al., 2015; Tang et al., 2019), the two-streams are finally connected by a fully-connected fusion layer and a canonical correlation analysis (CCA) module, respectively. While feature fusion approaches (e.g. concatenation) may provide good accuracy for the visual recognition task, feature fusion may not be the only solution for multi-level decision process since increased feature space may not be good for recognition with small number of data. We experiment and show that voting on the SVM confidence scores for selected levels can also provide reliable and improved performance. Moreover, this also enables us to use confidence score based importance to RGB and depth domains in multi-modal fusion.

2.3. Random Recursive Neural Networks

Randomization in neural networks has been researched for a long time in various studies (Schmidt et al., 1992; Pao and Takefuji, 1992; Pao et al., 1994; Igelnik and Pao, 1995; Huang et al., 2006; Rahimi and Recht, 2008; Socher et al., 2012) due to its benefits, such as simplicity and computationally cheapness over optimization (Rahimi and Recht, 2009). Since a complete overview of these variations is beyond the scope of this paper, we give an overview specifically with the focus of random recursive neural networks (Socher et al., 2012). Recursive neural networks (RNNs) (Pollack, 1990; Hinton, 1990; Socher et al., 2011) are graphs that process a given input into recursive tree structures to make a high-level reasoning possible in a part-whole hierarchy by repeating the same process over the trees. RNNs have been employed for various research purposes in computer vision including image super-resolution (Kim et al., 2016), semantic segmentation (Socher et al., 2011; Sharma et al., 2014), and RGB-D object recognition (Socher

et al., 2012; Bai et al., 2015; Cheng et al., 2015b). Socher et al. (2012) have introduced a two-stage RGB-D object recognition architecture where the first stage is a single CNN layer using a set of k-means centroids as the convolution filters and the second stage is multiple random recursive neural networks to process outputs of the first stage. Bai et al. (2015) propose a subset based approach of the pioneer work in (Socher et al., 2012) where they use a sparse auto-encoder instead of the kmeans clustering for convolution filters. Cheng et al. (2015b) employ the same architecture of Socher et al. (2012) for a semisupervised learning system with a modification by adding a spatial pyramid pooling to prevent a potential performance degradation during resizing input images. Bui et al. (2016) have replaced the single CNN layer in (Socher et al., 2012) with a pretrained CNN model for RGB object recognition and achieved impressive results. Following their success, in our preliminary work (Caglayan and Can, 2018), we propose an approach that aims to improve on this idea by gathering feature representations at different levels in a compact and representative feature vector for both of RGB and depth data. To this end, we reshape CNN activations in each layer that provides a generic structure for each layer by fixing the tree structure without hurting performance and it allows us to improve recognition accuracy by combining feature vectors at different levels. In this work, we propose a pooling strategy to handle large dimensional CNN activations by extending the idea of randomness in RNNs. This can be related with the stochastic pooling in Zeiler and Fergus (2013), which picks the normalized activations of a region according to a multinomial distribution by computing the probabilities within the region. Instead of using probabilities, our pooling approach here is a form of averaging based on uniform distributed random weights.

3. Proposed Approach

The proposed pipeline has two main stages. In the first stage, a pretrained CNN model has been employed as the underlying feature extractor. In this work, we have examined several models in this stage. The second stage transforms convolutional features through a randomized recursive neural network based structure that aims to acquire more compact representations. To cope with the high dimensionality of CNN activations, a pooling strategy based on random weights has been proposed. The final representative outcomes have been passed through a linear SVM classifier for categorization of objects and scenes. The overall pipeline can be related as a deeper analogy to Jarrett et al. (2009) where a proper architecture with random weights for object recognition task has been explored.

In order to use pretrained CNN models, it is important to process input images appropriately. To this end, we perform a set of data preparation processes on both RGB and depth data and represent depth data into an effective 3-channel structure similar to RGB data using surface normal estimation (see the *supplementary material* for details).

3.1. CNN-Stage

The backbone of our approach is a pretrained CNN model. Since size of available RGB-D datasets are much smaller than that of RGB's, it is important to make use of an efficient knowledge transfer from pretrained models on large RGB datasets. In addition, it saves time by eliminating the need for training from scratch. In the previous work (Caglayan and Can, 2018), the available pretrained CNN model of (Chatfield et al., 2014), named VGG_f, in MatConvNet toolbox (Vedaldi and Lenc, 2015) has been used. In this work, we employ several available pretrained models of the ImageNet including AlexNet (Krizhevsky et al., 2012), VGGNet (Simonyan and Zisserman, 2015) (specifically VGGNet-16 model with batch normalization), ResNet (He et al., 2016) (specifically ResNet-50 and ResNet-101 models), and DenseNet (Huang et al., 2017). We extract features from seven different levels of CNN models. For AlexNet, outputs of the five successive convolutional layers and the following two fully-connected (FC) layers have been considered, while for VGGNet, the first two FC layers are taken into account together with the outputs of each convolution block that includes several convolutions and a final max pooling operations. Unlike AlexNet and VGGNet, ResNet and DenseNet models consist of blocks such as residual, dense or transition blocks where there are multiple layers. While ResNet extends the sequential behaviour of AlexNet and VGGNet with the introduction of the skip-connections. DenseNet takes one step further by concatenating the incoming activations rather than summing up them. The ResNet models consist of five stages and a following average pooling and an FC layer. Therefore, each output of the five successive stages and the output of the final average pool have been considered for the six of the seven extraction points. As for the remaining extraction level for these models (ResNet-50 and ResNet-101), the middle point of the third block (which is the largest block) has been taken. Similarly, for DenseNet model, the output of all the four dense blocks (for the last dense block, the output of normalization that follows the dense block has been taken) and the transition blocks between them have been considered as the extraction points. Since common and straightforward model of AlexNet has a minimum depth with a seven layer stack-ups, the above-mentioned CNN extraction points for each model are selected to evaluate and compare level-wise model performances. In addition, these levels are also related to the CNN model in the previous work (Caglayan and Can, 2018) that we improve on by considering their intrinsic reasoning behind the use of blocks and the approximate distance differences.

3.2. RNN-Stage

Random recursive neural networks offer a feasible solution by randomly fixing the network connections and eliminate the need for selection in the parameter space. Motivated by this, we employ multiple random RNNs, whose inputs are the activation maps of a pretrained CNN model. RNNs map a given 3D matrix input into a vector of higher level representations of it by applying the same operations recursively in a tree structure. In each layer, adjacent blocks are merged into a parent vector with tied weights where the objective is to map inputs $C \in \mathbb{R}^{K \times s \times s}$ into a lower dimensional space $p \in \mathbb{R}^{K}$ through multiple levels in the end. Then, the output of a parent vector is passed through a nonlinear function. A typical choice for this purpose is the *tanh*

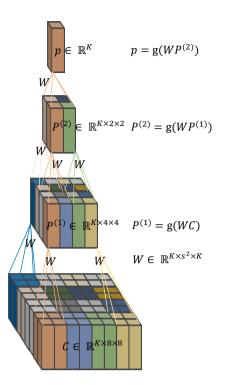


Fig. 2: Graphical representation of a single recursive neural network (RNN). The same random weights have been applied to compute each node and level.

function. In our previous work (Caglayan and Can, 2018), we give the comparative results of different activation functions in terms of accuracy success and show hyperbolic functions work well. Therefore, in this work, we employ *tanh* activation function as in (Socher et al., 2012; Caglayan and Can, 2018). Fig. 2 shows a graphical representation of a pooled CNN output with the size $K \times 8 \times 8$ and an RNN structure with 3 levels and blocks of $2 \times 2 = 4$ child nodes (Note that this figure is inspired by the RNN graphical representation of Socher et al. (2012)).

In our case, inputs of RNNs are activation maps obtained from different levels of the underlying CNN model. Let x be an input image that pass through $f(x)_l$ a given CNN model, where l = 1, ..., 7 are the extraction levels and $f(x)_l = C_l$, where the output convolution maps are either a 3D matrix $C_l \in \mathbb{R}^{K \times s \times s}$ for lconvolutional layers or a 1D vector of $C_l \in \mathbb{R}^M$ for l FC layers/global average pooling. Since RNN requires a 3D input of $C \in \mathbb{R}^{K \times s \times s}$, we first process the convolution maps at each level to ensure the required form. Moreover, by applying this step, we ensure that RNNs are able to handle inputs fast and effectively by reducing the receptive field area and/or the number of activation maps of high-dimensional feature levels (e.g. the outputs of early levels for models such as VGGNet, ResNet, DenseNet, etc.). In addition, we apply preprocessing to obtain similar output structures with the previous work Caglayan and Can (2018). However, it was enough to apply only reshaping in the previous work due to less dimensional size of layers in VGG_f model. In this work, we introduce random weighted pooling that copes with high dimensionality of layers in the underlying deeper models such as ResNet (He et al., 2016) and DenseNet (Huang et al., 2017). Our pooling mechanism can downsample CNN activations in both number and spatial di-

$$p = g\left(WC_l\right) \tag{1}$$

where
$$C_l = \begin{bmatrix} c_1 \\ \vdots \\ c_{s^2} \end{bmatrix}$$
 for each CNN extraction level $l = 1, ..., 7, g$ is

a nonlinearity function which is *tanh* in this study, *s* is block size of an RNN. Instead of a multi-level structured RNN, an RNN in this study is of one-level with a single parent vector. In fact, our experiments have shown that the single-level structure provides better or comparable results over the multi-level structure in terms of accuracy (see the *supplementary material*). Moreover, the single-level is more efficient with less computational burden. Thus, *s* block size is actually the receptive field size in an RNN. In Eq. 1, the parameter weight matrix is $W \in \mathbb{R}^{K \times s^2 K}$ and it is randomly generated from a predefined distribution that satisfies the following probability density function

$$W \sim h \Rightarrow \int_{a}^{b} h(w)dw = P(a \le W \le b)$$
 (2)

where *h* is a predefined distribution and *a* and *b* are boundaries of the distribution. In our case, the weights are set to be uniform random values in [-0.1, +0.1], which have been assigned by following our previous work Caglayan and Can (2018) and specifically with the assumption of preventing possible explosion of tensor values due to our aggregating pooling strategy. On the other hand, Saxe et al. (2011) find that the distribution of random weights such as uniform, Laplacian, or Gaussian does not affect classification performances as long as the distribution is 0-centered. We refer readers to Rahimi and Recht (2008) and Rudi and Rosasco (2017) for more insights and further details on the properties of random features. Keeping in mind that in order to obtain sufficient descriptive power from the randomness, we need to generate enough samples from the range. In Socher et al. (2012), it has been demonstrated experimentally that increasing the number of random RNNs up to 64 improves performance and gives the best result with 128 RNNs. In Caglayan and Can (2018), it has also been verified that K = 128 number of RNN weights can be generated for feature encoding with high performance in classification on both of RGB and depth data. Therefore, as a standard usage in this work, we do feature encoding on CNN features using 128 random RNNs with 64 channel representations, leading us to 8192 dimensional feature vector at each level in a model.

The reason why random weights work well for object recognition tasks seems to lie in the fact that particular convolutional pooling architectures can naturally produce frequency selective and translational invariant features (Saxe et al., 2011). As stated before, in analogy to the convolutional-pooling architecture in Jarrett et al. (2009), our approach intuitively incorporates both selectivity due to the CNN stage and translational invariance due to the RNN stage. Moreover, we have to point out that there is biological plausibility lies in the use of randomness as well. Rigotti et al. (2010) have shown that random connections between inter-layer neurons are needed to implement mixed selectivity for optimal performance during complex cognitive tasks.

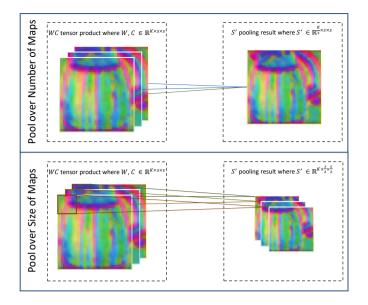


Fig. 3: Illustration of random weighted pooling over number of maps (top) and window size of maps (below).

Before concluding this section, we give details of our random pooling approach, where we extend the idea of random RNN as a downsampling mechanism.

3.2.1. Random Weighted Pooling

In our previous work (Caglayan and Can, 2018), we give CNN outputs to RNNs after a reshaping process. However, due to the high dimensional output size of the models used in this study, it is necessary to process CNN activations further. In this work, we propose a random pooling strategy to reduce the dimension in either size of the activation maps (*s* block size or receptive field area of an RNN) or number of maps (*K*) at CNN levels where reshaping is insufficient. In our random weighted pooling approach, we aggregate the CNN activation maps by sampling from a uniform distribution as in Eq. 2 from each pooling area. More precisely, for *l* extraction level, the pooling reduces C_l activations by mapping into A'_l area as $P : C_l \mapsto A'_l$ where $C_l \in \mathbb{R}^{K \times s \times s}$ and $A'_l \in \mathbb{R}^{K' \times s' \times s'}$ in Eq. 3.

$$A_{l}^{'} = \sum_{i \in A_{l}} W_{l}^{(i)} C_{l}^{(i)}$$
(3)

where A_l is pooling area, C_l convolutional activations, *i* is the index of each element within the pooling, and W_l is random weights. K' < K and s' = s when pooling is over number of maps whereas K' = K and s' < s when pooling is over size of maps. Fig. 3 illustrates proposed random weighted pooling for both of downsampling in number of maps and size of maps. In this work, by extending the randomness in RNNs along the pipeline with the proposed pooling strategy, we aim to show that randomness can actually work quite effectively. In fact, as we can see in the comparative results (see Sec. 4.4.3), this randomness in our approach works generally better comparing to the other common pooling methods such as max pooling and average pooling, especially at the semantic levels.

3.3. Fusion and Classification

After obtaining encoded features from the RNN-Stage, we investigate multi-level fusions to capture more distinctive information at different levels for further recognition performance. To minimize the cross entropy error between output predictions and the target values, we could give multi-level outputs to fully connected layers and back-propagate through them. However, following the success in our previous study (Caglayan and Can, 2018), we perform classification by employing linear SVM with the scikit-learn¹ (Pedregosa et al., 2011) implementation. To this end, in our previous work (Caglayan and Can, 2018), we have performed the straightforward feature concatenation on various combinations of the best mid-level representations. In this work, in addition to the feature concatenation, we also apply soft voting by averaging SVM confidence scores on these best trio of levels. Finally, RGB and depth features are fused to evaluate combined RGB-D accuracy performance.

The motivation behind the need for a complementary multimodal fusion is twofold. The fact that shiny, transparent, or thin surfaces may cause corruption in depth information since depth sensors do not properly handle reflections from such surfaces, resulting better performance in favor of RGB in such cases. On the other hand, depth sensors work well in a certain range and are insensitive to changes in lighting conditions. Therefore, to take full advantage of both modalities in a complementary way, a compact multi-modal combination based on the success of input type is important in devising the best performing fusion. To this end, we present a decision mechanism using weighted soft voting based on the confidence scores obtained from RGB and depth streams. Modality weighting in this way is used to compensate imbalance and complement decision in different data modalities. Once the modality-specific branches proceed, we combine the predictions through the weighted SVM as follows. Let S_i represents SVM confidence scores of each category class n = 0...N-1, where N is number of classes, and $i \in \{rgb, depth\}$ indicates RGB and depth modalities. Then, weights w_i are computed as in Eq. 4.

$$w_i = \sqrt{\frac{e^{m_i}}{\sum\limits_i e^{m_i}}} \tag{4}$$

where m_i is normalized squared magnitudes for each modality and defined as:

$$m_i = \frac{\|S_i\|^2}{\max(\|S_{rgb}\|^2, \|S_{depth}\|^2)}$$
(5)

Finally, multi-modal RGB-D predictions are estimated as follows, in Eq. 6:

$$\hat{y}_{RGBD} = \arg\max_{n} \sum_{i} w_i S_i \tag{6}$$

where n is a category class. Concretely, if RGB and depth results are balanced in confidence scores, then the final soft voting decision is based on equal contribution from each stream similar to averaging.

¹https://github.com/scikit-learn/scikit-learn

4. Experimental Evaluation

The proposed framework has been evaluated on two challenging benchmarks for two tasks: (i) RGB-D object recognition (Sec. 4.2) using Washington RGB-D object dataset (Lai et al., 2011) and (ii) RGB-D scene recognition (Sec. 4.3) using SUN RGB-D scene dataset (Song et al., 2015). After introducing the datasets and setups, we first compare our results with state-of-the-art results for both benchmarks. Results of other methods are taken from the original papers. Then, we carry out extensive experiments (Sec. 4.4) on the challenging Washington RGB-D object dataset, which is a larger-scale RGB-D dataset comparing to other RGB-D benchmarks, to evaluate effects of various model parameters and setup properties in our framework.

4.1. Dataset and Setup

4.1.1. Washington RGB-D Object Dataset

Washington RGB-D object dataset includes a total of 41,877 images for each modality under 51 object categories and 300 category instances. Categories are commonly used household objects such as cups, camera, keyboards, vegetables, fruits, etc. Each instance of a category has images taken from 30° , 45° and 60° elevation angles. The dataset provides 10 train/test splits where in each split, one instance for each category is used for testing and the remaining instances are for training. Thus, for a single split run, a total of 51 category instances (roughly 7,000 images) are used at testing and the remaining 249 instances (roughly 35,000 images) are used at training phase. We evaluate the proposed work on the provided cropped images with the same setup in Lai et al. (2011) for the 10 splits and average accuracy results are reported for the comparison to the related works.

4.1.2. SUN RGB-D Scene Dataset

SUN RGB-D scene dataset is the largest real-world RGB-D scene understanding benchmark to the date and contains RGB-D images of indoor scenes. Following the publicly available configuration of the dataset, we choose 19 scene categories with a total of 4, 845 images for training and 4, 659 images for testing. We use the same train/test split of Song et al. (2015) to evaluate the proposed work for scene recognition.

4.2. Object Recognition Performance

Table 1 shows average accuracy performance of our approach along with the state-of-the-art methods for object recognition on Washington RGB-D object benchmark. Our approach greatly improves the previous state-of-the-art results for both of RGB and depth modalities with a margin of 2.4% and 1.3%, respectively. As for the combined RGB-D results, our approach surpasses all the other methods except that of Loghmani et al. (2019), which is slightly better than ours (0.3%). As stated before (see Sec. 2), their approach is based on a gated recurrent unit with a set of memory neurons and is powered by a multimodal fusion learning schema. On the other hand, in this paper, we focus on a simple yet effective multi-modal feature extraction framework with a soft voting SVM classification. These

Table 1: Average accuracy comparison of our approach with the related methods on Washington RGB-D Object dataset (%). Red: Best result, Blue: Second best result, Green: Third best result.

Method	RGB	Depth	RGB-D
Kernel SVM (Lai et al., 2011)	74.5 ± 3.1	64.7 ± 2.2	83.9 ± 3.5
KDES (Bo et al., 2011c)	77.7 ± 1.9	78.8 ± 2.7	86.2 ± 2.1
CNN-RNN (Socher et al., 2012)	80.8 ± 4.2	78.9 ± 3.8	86.8 ± 3.3
CaRFs (Asif et al., 2015)	-	-	88.1 ± 2.4
MMDL (Wang et al., 2015)	74.6 ± 2.9	75.5 ± 2.7	86.9 ± 2.6
Subset-RNN (Bai et al., 2015)	82.8 ± 3.4	81.8 ± 2.6	88.5 ± 3.1
CNN Features (Schwarz et al., 2015)	83.1 ± 2.0	-	89.4 ± 1.3
CNN-SPM-RNN (Cheng et al., 2015b)	85.2 ± 1.2	83.6 ± 2.3	90.7 ± 1.1
CFK (Cheng et al., 2015a)	86.8 ± 2.7	85.8 ± 2.3	91.2 ± 1.4
Fus-CNN (Eitel et al., 2015)	84.1 ± 2.7	83.8 ± 2.7	91.3 ± 1.4
AlexNet-RNN (Bui et al., 2016)	89.7 ± 1.7	-	-
Fusion 2D/3D CNNs (Zia et al., 2017)	89.0 ± 2.1	78.4 ± 2.4	91.8 ± 0.9
STEM-CaRFs (Asif et al., 2017)	88.8 ± 2.0	80.8 ± 2.1	92.2 ± 1.3
MM-LRF-ELM (Liu et al., 2018)	84.3 ± 3.2	82.9 ± 2.5	89.6 ± 2.5
VGG_f-RNN (Caglayan and Can, 2018)	89.9 ± 1.6	84.0 ± 1.8	92.5 ± 1.2
DECO (Carlucci et al., 2018)	89.5 ± 1.6	84.0 ± 2.3	$\textbf{93.6} \pm \textbf{0.9}$
MDSI-CNN (Asif et al., 2018)	89.9 ± 1.8	84.9 ± 1.7	92.8 ± 1.2
HP-CNN (Zaki et al., 2019)	87.6 ± 2.2	85.0 ± 2.1	91.1 ± 1.4
RCFusion (Loghmani et al., 2019)	89.6 ± 2.2	$\textbf{85.9} \pm \textbf{2.7}$	$\textbf{94.4} \pm \textbf{1.4}$
MMFLAN (Qiao et al., 2021)	83.9 ± 2.2	84.0 ± 2.6	93.1 ± 1.3
This work - AlexNet-RNN	83.0 ± 1.9	84.1 ± 2.3	90.9 ± 1.3
This work - DenseNet121-RNN	91.5 ± 1.1	$\textbf{86.9} \pm \textbf{2.1}$	93.5 ± 1.0
This work - ResNet101-RNN	$\textbf{92.3} \pm \textbf{1.0}$	$\textbf{87.2} \pm \textbf{2.5}$	94.1 ± 1.0

We also present average accuracy performance of individual object categories on the 10 evaluation splits of Washinton RGB-D Object dataset using the best-performing structure, ResNet101-RNN. As shown in Fig. 4, our approach is highly accurate in recognition of the most of the object categories. Categories with lower accurate results are *mushroom*, *peach*, and pitcher. The common reason that leads to the lower performance in these categories seems to be due to their less number of instances. In particular, these categories have only 3 instances, which is the minimum number for any category in the dataset. Considering the other categories with up to 14 instances, this imbalance of the data may have biased the learning to favor of categories with more examples. Moreover, the accuracy of our combined RGB and depth based on weighted confidences of modalities reflects that the fusion of RGB and depth data in this way can provide strong discrimination capability for object categories.

4.3. Scene Recognition Performance

To test the generalization ability of our approach, we also carry out comparative analysis of our best-performing model, namely ResNet101-RNN, on SUN RGB-D Scene (Song et al., 2015) dataset for scene recognition as a more challenging task of scene understanding. To this end, we first apply ResNet101

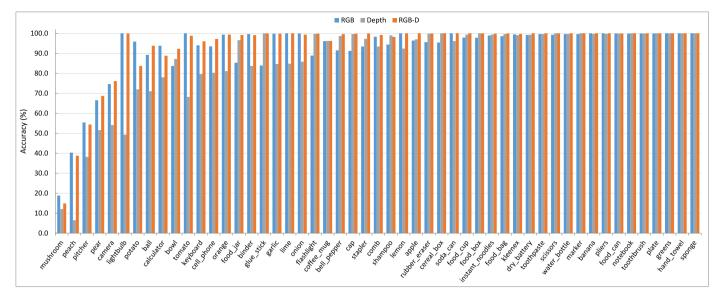


Fig. 4: Per-category average accuracy performances of ResNet101-RNN on Washington RGB-D Object dataset.

pretrained model without finetuning, namely Fix ResNet101-RNN, for both of RGB and depth modalities. Then, we finetune the pretrained CNN model on SUN RGB-D Scene dataset using the same hyper-parameters of object recognition task (see Sec. 4.4.4). The results of these experiments together with the-state-of-the-art results on this dataset are reported in Table 2. Our best system greatly improves the-state-of-the-art methods not only for RGB-D final result but also for individual data modalities. It is worth mentioning that we use the pretrained CNN model on object-centric dataset of ImageNet (Deng et al., 2009), which is less commonly used for scene recognition task than the pretrained models on scene-centric datasets such as Places (Zhou et al., 2014). Nevertheless, our approach produces superior results compared to existing state-of-the-art methods for RGB-D scene recognition task. Moreoever, it is interesting that our system even with fixed pretrained CNN model is already discriminative enough and achieves impressive accuracy performances. Contrary to our findings on Washington RGB-D Object dataset, finetuning provides much better results not only for depth domain but also for the RGB domain as well. This is what we expect as scene recognition is a cross-domain task for our approach that has the pretrained CNN model of the object-centric ImageNet as the backbone. Specifically, finetuning on depth data boosts the accuracy greatly by providing both domain and modality adaptation.

Fig. 5 shows the confusion matrix of our approach with finetuning over the 19 categories of SUN RGB-D Scene dataset for RGB-D. The matrix demonstrates the degree of confusion between pairs of scene categories and implies the similarity between scenes on this dataset. The largest misclassification errors happen to be between extremely similar scene categories such as *computer room - office*, *conference room-classroom*, *discussion area-rest space*, *lecture theatre-classroom*, *study space-classroom*, *lab-office*, etc. In addition to the inter-class similarity, other reasons for poor performance might be intraclass variations of the scenes and lack of getting enough repTable 2: Accuracy comparison of our approach with the related methods on SUN RGB-D Scene dataset (%). Red: Best result, Blue: Second best result, Green: Third best result.

Method	RGB	Depth	RGB-D
Places CNN-Lin SVM (Zhou et al., 2014)	35.6	25.5	37.2
Places CNN-RBF SVM (Zhou et al., 2014)	38.1	27.7	39.0
SS-CNN-R6 (Liao et al., 2016)	36.1	-	41.3
DMFF (Zhu et al., 2016)	37.0	-	41.5
Places CNN-RCNN (Wang et al., 2016)	40.4	36.3	48.1
MSMM (Song et al., 2017b)	41.5	40.1	52.3
RGB-D-CNN (Song et al., 2017a)	42.7	42.4	52.4
MDSI-CNN (Asif et al., 2018)	39.6	35.2	45.2
DF ² Net (Li et al., 2018)	-	-	54.6
HP-CNN-T (Zaki et al., 2019)	38.8	28.5	42.2
LM-CNN (Cai and Shao, 2019)	44.3	34.6	48.7
RGB-D-OB (Song et al., 2019)	-	42.4	53.8
Cross-Modal Graph (Yuan et al., 2019)	45.7	-	55.1
RAGC (Mosella-Montoro and Ruiz-Hidalgo, 2019)	-	-	42.1
MAPNet (Li et al., 2019)	-	-	56.2
TRecgNet Aug (Du et al., 2019)	50.6	47.9	56.7
G-L-SOOR (Song et al., 2020)	50.5	44.1	55.5
MSN (Xiong et al., 2020)	-	-	56.2
CBCL (Ayub and Wagner, 2020)	48.8	37.3	59.5
ASK (Xiong et al., 2021)	-	-	57.3
2D-3D FusionNet (Mosella-Montoro and Ruiz-Hidalgo, 2021)	56.4	44.1	58.6
TRecgNet Aug - ResNet18 (Du et al., 2021)	53.8	49.3	58.5
TRecgNet Aug - ResNet101 (Du et al., 2021)	54.2	49.3	59.8
This work - Fix ResNet101-RNN	50.8	38.6	53.1
This work - Finetuned ResNet101-RNN	58.5	50.1	60.7

resentative knowledge transfer from the ImageNet models. To further analyse the performance of our system, we give top-3 and top-5 classification accuracy together with top-1 results as in Table 3. While the top-1 accuracy shows the percentage of test images that exactly matches with the predicted classes, the top-3 and top-5 indicates the percentage of test images that are among the top ranked 3 and 5 predictions, respectively. The top-3 and top-5 results demonstrate the effectiveness of our system more closely by overcoming ambiguity among scene cat-

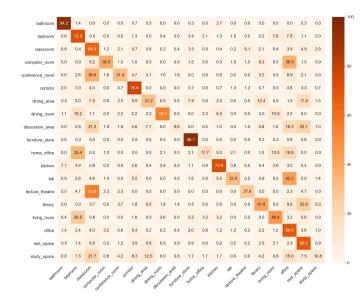


Fig. 5: RGB-D confusion matrix of ResNet101-RNN on SUN RGB-D Scene dataset (best viewed with magnification).

egories greatly. Fig. 6 depicts some test examples of scene categories confused with each other frequently on SUN RGB-D Scene dataset. As shown in the figure, these scene categories have similar appearances that make them hard to distinguish even for a human expert without sufficient context knowledge in the evaluation. Nevertheless, our approach is able to identify scene category labels among the top-3 and top-5 predictions with high accuracy.

Table 3: Scene recognition accuracy of top-1, top-3, and top-5 on SUN RGB-D Scene dataset (%).

Accuracy	RGB	Depth	RGB-D
top-1	58.5	50.1	60.7
top-3	81.0	71.5	83.5
top-5	88.5	80.9	89.9

4.4. Model Ablation

÷

We have analyzed and validated the proposed framework with extensive experiments using a variety of architectural configurations on the popular benchmark of Washington RGB-D dataset, which is more than 4 times larger than the SUN RGB-D scene dataset. In this section, the analysis and evaluations of the model ablative investigations are presented. Further experiments and analysis are given in the *supplementary material*. The developmental experiments are carried out on two splits of Washington RGB-D Object dataset for both modalities in order to evaluate on more stable results. The average results are analyzed. However, in some experiments, more runs have been carried out, which are clearly stated in the related sections. In Sec. 4.2 and Sec. 4.3, the best performing models are compared with the state-of-the-art methods with the exact provided evaluation setups. We assess the proposed framework on a PC



с

Fig. 6: Top-5 RGB-D predictions of our system using sample test images of frequently confused scene categories on SUN RGB-D Scene dataset.

with AMD Ryzen 9 3900X 12-Core Processor, 3.8 GHz Base, 128 GB DDR4 RAM 2666 MHz, and NVIDIA GeForce GTX 1080 Ti graphics card with 11 GB memory.

4.4.1. Empirical Evaluation of the Effect of Randomness

The use of random weights both in pooling and RNN structures leads to the question of how stable are the results. Thus, we experimentally investigate to see whether there is a decisive difference between different runs that generate and use new random weights. We run the pipeline with different random weights on two splits, 5 times for each. Fig. 7 reports average results with their standard deviations for each level. The figure clearly shows that randomness does not cause any instability in the model and produces similar results with very small deviations.

4.4.2. Level-wise Performance of Different Models

Fig. 8 shows level-wise average accuracy performances of all the baseline models for both of RGB and depth modalities on all the 10 evaluation splits. The graphs show a similar performance trend line with an upward at the beginning and a downward at the end. Although the levels at which optimum performance is obtained vary according to the model, what is common to all models in general is that instead of final level representations, intermediate level representations present the optimal results. These experiments also verify that while deep models transform attributes from general to specific through the network eventually (Sharif Razavian et al., 2014; Zeiler and Fergus, 2014), intermediate layers present the optimal representations. This makes sense because while early layers response to low-level raw features such as corners and edges, late layers extract more object-specific features of the trained datasets. This is more clear on the depth plot in Fig. 8, where the dataset difference is obvious due to the domain difference. We should state that RNN encoding on features extracted from FC layers with less

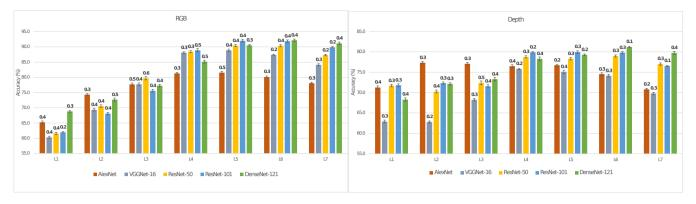


Fig. 7: Effect of randomness on the accuracy results for each level (L1 to L7). Values indicate standard deviations.

than 8192 dimension might not be efficient since they are already compact enough. Therefore, encoding outputs of these layers to a larger feature space through RNNs might lead to redundancy in representations. This might be another reason why there is a drop in accuracy of these layers (e.g. see L7 in Fig. 8). In addition, depth plot contains more fluctuations and irregularities comparing to the RGB plot, since the pretrained models of the RGB ImageNet are used as fixed extractors without finetuning. As for the different baseline model comparison, ResNet-101 and DenseNet-121 models perform similarly in terms of accuracy and are better than others.

4.4.3. Comparative Results of Random Weighted Pooling

In our approach, we extend the idea of randomness into a pooling strategy to cope with the high dimensionality of CNN activations, which could not be only applied to map/window size but also can be used to reduce the number of maps. We particularly employ random pooling to confirm that randomness works greatly in overall RNN-Stage even in such a pooling strategy together with random RNNs. To this end, we investigate the comparative accuracy performances of random pooling together with average pooling and max pooling. We use the DenseNet-121 model, where pooling is used extensively on each level (except in level 4), and we conduct experiments using the same RNN weights for fair comparison. Fig. 10 shows

average accuracy results of two splits for each pooling on both RGB and depth data. As seen from the figure, random weighted pooling generally performs similar to average pooling, while its performance in average is better than max pooling. Moreover, it is seen that random pooling acquires better results especially in middle/late levels(L4-L7), which presents more stable and semantically meaningful representations comparing to the early levels. The results also show that the proposed random pooling and average pooling can be used interchangeably as their performances are similar.

We further investigate the comparative accuracy performance of the proposed random pooling in our final ResNet-101 based pipeline. As it can be seen in Table 4, when the proposed pipeline is set to use random weighted pooling, it produces better or similar accuracy than max pooling and average poolingbased pipelines. This validates the power of randomness in a pooling strategy and the use of random pooling as an alternative way for down-sampling.

4.4.4. Contribution of Finetuning

We have not used any training or finetuning in our approach to feature extraction in the ablative experiments so far (except Table 4, where depth modality-based ResNet101 is finetuned). Although impressive results are obtained on RGB data, the same success is not achieved on depth data.

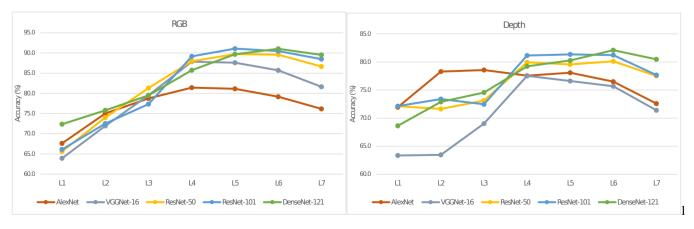


Fig. 8: Level-wise average accuracy performance of different baseline models on all the 10-splits of Washington RGB-D dataset.

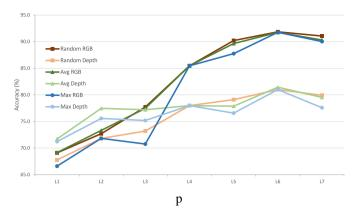


Fig. 10: Average accuracy performance of different pooling methods on RGB and depth data for the baseline model of DenseNet-121 on two splits of Washington RGB-D dataset.

Table 4: Average accuracy performance of different pooling methods in the best performing ResNet101-RNN pipeline on Washington RGB-D dataset (%).

Accuracy	RGB	Depth	RGB-D
Max	91.1 ± 1.4	87.1 ± 2.5	93.8 ± 0.9
Average	91.6 ± 1.6	87.2 ± 2.5	94.0 ± 1.0
Random	92.3 ± 1.0	87.2 ± 2.5	94.1 ± 1.0

The reason for this difference is that the baseline CNN models are pretrained models on RGB dataset of the ImageNet. Therefore, as the next step, we analyze the changes in accuracy performance of RGB and depth data modalities by finetuning the baseline CNN models in our approach. To this end, we first carry out a systematic inquiry to find optimal finetuning hyper-parameters on a predefined set of values using only one split of Washington RGB-D dataset as a validation set for AlexNet and DenseNet-121 models. Then, finetuning of the models are performed by stochastic gradient descent (SGD) with momentum. The hyper-parameters of momentum, learning rate, batch size, learning rate decay factor and decay step size, and number of epochs, respectively are used as following; (0.9, 0.001, 32, 0.01, 10, 40) and (0.9, 0.0001, 8, 0.1, 10, 40) are used for AlexNet on RGB and depth data, respectively, whereas (0.95, 0.0001, 16, 0.1, 10, 40) and (0.95, 0.001, 8, 0.1, 10, 40) are used for DenseNet-121. Apart from these two models, we also perform finetuning on the ResNet-101 model. We use the same finetuning hyperparameters of DenseNet-121 for ResNet-101, since they are in a similar architectural structure. Fig. 9 shows average accuracy performance of finetuned CNN models together with fixed models on all the 10 evaluation splits of Washington RGB-D object dataset. The plot shows a clear upward in performance on depth data as expected. However, there is a loss of accuracy in general, when finetuning is performed on RGB data. Washington RGB-D object dataset contains a subset of the categories in ImageNet. Accordingly, pretrained models of ImageNet already satisfy highly correlated distribution on RGB data. Therefore, there is no need for finetuning on RGB data. In contrast, in order to ensure coherence and relevance, finetuning is required for depth data due to domain difference of the inputs with the pretrained models.

4.4.5. Weighted Voting based RGB-D Fusion Performance

Finally, we provide RGB-D combined results for AlexNet, DenseNet-121, and ResNet-101 models as shown in Table 5 based on the SVM confidences. The table reports average results for fusion of the best levels of RGB and depth, and the best trio levels (see the supplementary material). We evaluate two types of soft voting, our proposed weighted vote and average vote. The proposed weighted vote increases accuracy comparing to the average vote for all the models both on the multi-modal fusion of the best single and best trio levels of RGB and depth streams. The results also confirm the strength of our multi-modal voting approach that combines RGB and depth modalities effectively. On the other hand, the reason why RGB-D fusion improves the individual RGB and depth results lies in the fact that these different data modalities support each other towards a more accurate representation by capturing different aspects of the data with a strong complementary approach. RGB data are rich in terms of texture and color information. Depth data have additional geometric information to depict object shapes. Moreover, depth sensors are more insensitive to changes in lighting conditions. Therefore, multi-modal

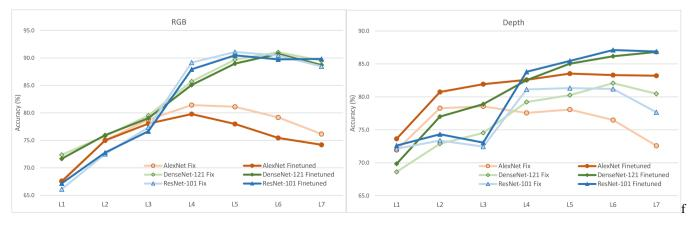


Fig. 9: Level-wise average accuracy performance of finetuned CNN models together with fixed models on all the 10-splits of Washington RGB-D dataset.

data combination is useful not only for its integrative characteristic, but also for its complementarity when one modality data is lacking such as RGB data in dark environment or depth data on shiny surfaces.

Table 5: Average accuracy performance of RGB-D (RGB + Depth) with different fusion combinations on Washington RGB-D dataset (%).

		AlexNet	DenseNet-121	ResNet-101
Avg Vote	RGB _{LB1} + Depth _{LB1}	90.2 ± 1.3	92.9 ± 1.4	92.7 ± 1.6
Weighted Vote	RGB_{LB1} + Depth _{LB1}	90.2 ± 1.2	93.5 ± 1.0	93.8 ± 1.1
Avg Vote	RGB _{LB1+LB2+LB3} + Depth _{LB1+LB2+LB3}	90.6 ± 1.6	92.6 ± 1.4	93.0 ± 1.3
Weighted Vote	RGB _{LB1+LB2+LB3} + Depth _{LB1+LB2+LB3}	$\textbf{90.9} \pm \textbf{1.3}$	93.5 ± 1.0	94.1 ± 1.0
LB1: Best performing level LB2: Second best performing level LB3: Third best performing level				

4.5. Discussion

Our framework presents an effective solution for deep feature extraction in an efficient way by integrating a pretrained CNN model with random weights based RNNs. Randomization throughout our RNN-Stage raises the question of whether the results are stable enough. The carefully implemented experiments in Sec. 4.4.1 are an empirical justification for the stability of random weights. On the other hand, our multi-level analysis shows that the optimum performance gain from a single level always comes from an intermediate level for all the models with/without finetuning for both of RGB and depth modalities. The only exception is in the use of finetuned DenseNet-121 model on depth data. This is an interesting finding, because one expects better representation capabilities of final layers, especially in the use of finetuned models. Yet, as expected, performance generally increases from the first level to the last level throughout the networks when the underlying CNN models are finetuned. Since Washington RGB-D Object (Lai et al., 2011) dataset includes a subset of object categories in the ImageNet (Deng et al., 2009), finetuning does not improve accuracy success on RGB data. In contrast, accuracy gain is significant due to the need for domain adaptation in depth data. This also shows that using an appropriate technique to handle depth data as in our approach (see the supplementary material), leads impressive performance improvement by knowledge transfer between modalities.

In this study, although we have explored different techniques to fuse representations of multiple levels to further increase the classification success, a single optimum level may actually be sufficient enough for many tasks. In this way, especially for tasks where computational time is more critical, results can be obtained much faster without sacrificing accuracy success. Another point of interest is that the data imbalance in Washington RGB-D Object dataset results in poor performance for the individual categories with less instances and consequently leads to a drop in the overall success of the system. Hence, this imbalance might be overcome by applying data augmentation on the categories with less instances.

The success of our approach for RGB-D scene recognition confirms the generalization ability of the proposed framework. Unlike object recognition, when the underlying CNN models are finetuned, success in both RGB and depth modalities increases significantly in scene recognition task. This is due to the need for cross-domain task adaptation of object-centric based pretrained models. Therefore, similar findings in object recognition could be observed if scene-centric based pretrained models are employed for scene recognition (e.g. Places (Zhou et al., 2014)). Moreover, such pretrained models could improve the results further within our framework. Another potential that could improve the success for scene recognition is embedding contextual knowledge by jointly employing attention mechanism such as Fukui et al. (2019) in our structure.

This work has been implemented as the extension of our previous work (Caglayan and Can, 2018). Therefore, we have not explored further multimodal architectures. However, instead of SVM, combining level-wise outputs through a multilayer perceptron (MLP) might be more convenient for RGB-D multimodal design. In particular, it would be interesting to use the soft voting approach proposed in this study with MLP. In the future, we plan to investigate such an approach for a better RGB-D multimodal tasks, such that success is focused on the ultimate RGB-D fusion rather than the individual accuracy success of the RGB and depth modalities.

5. Conclusion

In this paper, we have presented a framework that incorporates pretrained CNN models together with multiple random recursive neural networks. The proposed approach greatly improves RGB-D object and scene recognition performances over the-state-of-the-art results in the literature on the widely used Washington RGB-D Object and SUN RGB-D Scene datasets. The proposed randomized pooling schema allows us to deal with high-dimensional activations of CNN models effectively. The extensive experimental analysis of various parameters and setup properties show that the incorporation of multiple random RNNs with a pretrained CNN model provides a robust and effective general solution for both of RGB-D object and scene recognition tasks. Utilizing depth data by mapping it into RGB-like image domain allows knowledge transfer from RGB pretrained CNN models effectively. The generic design and the generalization capability of the proposed framework allow to utilize it for other visual recognition tasks. Thus, we have opened our code along with models to the community in order to help future studies.

Acknowledgment

This paper is based on the results obtained from a project commissioned by the New Energy and Industrial Technology Development Organization (NEDO).

References

- Asif, U., Bennamoun, M., Sohel, F., 2015. Efficient rgb-d object categorization using cascaded ensembles of randomized decision trees, in: 2015 IEEE International Conference on Robotics and Automation (ICRA), IEEE. pp. 1295–1302.
- Asif, U., Bennamoun, M., Sohel, F.A., 2017. Rgb-d object recognition and grasp detection using hierarchical cascaded forests. IEEE Transactions on Robotics 33, 547–564.

- Asif, U., Bennamoun, M., Sohel, F.A., 2018. A multi-modal, discriminative and spatially invariant cnn for rgb-d object labeling. IEEE Transactions on Pattern Analysis and Machine Intelligence 40, 2051–2065.
- Ayub, A., Wagner, A.R., 2020. Centroid based concept learning for rgb-d indoor scene classification, in: British Machine Vision Conference (BMVC).
- Azizpour, H., Razavian, A.S., Sullivan, J., Maki, A., Carlsson, S., 2015a. Factors of transferability for a generic convnet representation. IEEE transactions on pattern analysis and machine intelligence 38, 1790–1802.
- Azizpour, H., Sharif Razavian, A., Sullivan, J., Maki, A., Carlsson, S., 2015b. From generic to specific deep representations for visual recognition, in: Proceedings of the IEEE conference on computer vision and pattern recognition workshops, pp. 36–45.
- Bai, J., Wu, Y., Zhang, J., Chen, F., 2015. Subset based deep learning for rgb-d object recognition. Neurocomputing 165, 280–292.
- Bo, L., Lai, K., Ren, X., Fox, D., 2011a. Object recognition with hierarchical kernel descriptors, in: Computer Vision and Pattern Recognition (CVPR), 2011 IEEE Conference on, IEEE. pp. 1729–1736.
- Bo, L., Ren, X., Fox, D., 2011b. Depth kernel descriptors for object recognition, in: 2011 IEEE/RSJ International Conference on Intelligent Robots and Systems, IEEE. pp. 821–826.
- Bo, L., Ren, X., Fox, D., 2011c. Depth kernel descriptors for object recognition, in: 2011 IEEE/RSJ International Conference on Intelligent Robots and Systems, IEEE. pp. 821–826.
- Bui, H.M., Lech, M., Cheng, E., Neville, K., Burnett, I.S., 2016. Object recognition using deep convolutional features transformed by a recursive network structure. IEEE Access 4, 10059–10066.
- Caglayan, A., Can, A.B., 2018. Exploiting multi-layer features using a cnnrnn approach for rgb-d object recognition, in: The European Conference on Computer Vision (ECCV) Workshops.
- Cai, Z., Shao, L., 2019. Rgb-d scene classification via multi-modal feature learning. Cognitive Computation 11, 825–840.
- Carlucci, F.M., Russo, P., Caputo, B., 2018. (de)²co: Deep depth colorization. IEEE Robotics and Automation Letters 3, 2386–2393.
- Chatfield, K., Simonyan, K., Vedaldi, A., Zisserman, A., 2014. Return of the devil in the details: Delving deep into convolutional nets, in: British Machine Vision Conference (BMVC).
- Cheng, Y., Cai, R., Zhao, X., Huang, K., 2015a. Convolutional fisher kernels for rgb-d object recognition, in: 3D Vision (3DV), 2015 International Conference on, IEEE. pp. 135–143.
- Cheng, Y., Zhao, X., Huang, K., Tan, T., 2015b. Semi-supervised learning and feature evaluation for rgb-d object recognition. Computer Vision and Image Understanding 139, 149–160.
- Deng, J., Dong, W., Socher, R., Li, L.J., Li, K., Fei-Fei, L., 2009. Imagenet: A large-scale hierarchical image database, in: Computer Vision and Pattern Recognition, 2009. CVPR 2009. IEEE Conference on, IEEE. pp. 248–255.
- Du, D., Wang, L., Li, Z., Wu, G., 2021. Cross-modal pyramid translation for rgb-d scene recognition. International Journal of Computer Vision , 1–19.
- Du, D., Wang, L., Wang, H., Zhao, K., Wu, G., 2019. Translate-to-recognize networks for rgb-d scene recognition, in: Proceedings of the IEEE/CVF Conference on Computer Vision and Pattern Recognition (CVPR).
- Eitel, A., Springenberg, J.T., Spinello, L., Riedmiller, M., Burgard, W., 2015. Multimodal deep learning for robust rgb-d object recognition, in: Intelligent Robots and Systems (IROS), 2015 IEEE/RSJ International Conference on, IEEE. pp. 681–687.
- Farabet, C., Couprie, C., Najman, L., LeCun, Y., 2013. Learning hierarchical features for scene labeling. IEEE transactions on pattern analysis and machine intelligence 35, 1915–1929.
- Fukui, H., Hirakawa, T., Yamashita, T., Fujiyoshi, H., 2019. Attention branch network: Learning of attention mechanism for visual explanation, in: The IEEE Conference on Computer Vision and Pattern Recognition (CVPR).
- Girshick, R., Donahue, J., Darrell, T., Malik, J., 2014. Rich feature hierarchies for accurate object detection and semantic segmentation, in: Proceedings of the IEEE conference on computer vision and pattern recognition, pp. 580– 587.
- Guclu, O., Caglayan, A., Can, A.B., 2019. Rgb-d indoor mapping using deep features, in: The IEEE Conference on Computer Vision and Pattern Recognition (CVPR) Workshops.

- Gupta, S., Girshick, R., Arbeláez, P., Malik, J., 2014. Learning rich features from rgb-d images for object detection and segmentation, in: European Conference on Computer Vision, Springer. pp. 345–360.
- Hariharan, B., Arbeláez, P., Girshick, R., Malik, J., 2015. Hypercolumns for object segmentation and fine-grained localization, in: Proceedings of the IEEE conference on computer vision and pattern recognition, pp. 447–456.
- He, K., Zhang, X., Ren, S., Sun, J., 2016. Deep residual learning for image recognition, in: The IEEE Conference on Computer Vision and Pattern Recognition (CVPR).
- Hinton, G.E., 1990. Mapping part-whole hierarchies into connectionist networks. Artificial Intelligence 46, 47–75.
- Huang, G., Liu, Z., van der Maaten, L., Weinberger, K.Q., 2017. Densely connected convolutional networks, in: Proceedings of the IEEE Conference on Computer Vision and Pattern Recognition (CVPR).
- Huang, G.B., Chen, L., Siew, C.K., et al., 2006. Universal approximation using incremental constructive feedforward networks with random hidden nodes. IEEE Trans. Neural Networks 17, 879–892.
- Igelnik, B., Pao, Y.H., 1995. Stochastic choice of basis functions in adaptive function approximation and the functional-link net. IEEE Transactions on Neural Networks 6, 1320–1329.
- Jarrett, K., Kavukcuoglu, K., Ranzato, M., LeCun, Y., 2009. What is the best multi-stage architecture for object recognition?, in: 2009 IEEE 12th international conference on computer vision, IEEE. pp. 2146–2153.
- Kim, J., Kwon Lee, J., Mu Lee, K., 2016. Deeply-recursive convolutional network for image super-resolution, in: Proceedings of the IEEE conference on computer vision and pattern recognition, pp. 1637–1645.
- Krizhevsky, A., Sutskever, I., Hinton, G.E., 2012. Imagenet classification with deep convolutional neural networks, in: Advances in neural information processing systems, pp. 1097–1105.
- Lai, K., Bo, L., Ren, X., Fox, D., 2011. A large-scale hierarchical multi-view rgb-d object dataset, in: Robotics and Automation (ICRA), 2011 IEEE International Conference on, IEEE. pp. 1817–1824.
- Li, Y., Zhang, J., Cheng, Y., Huang, K., Tan, T., 2018. Df2net: Discriminative feature learning and fusion network for rgb-d indoor scene classification, in: Thirty-Second AAAI Conference on Artificial Intelligence.
- Li, Y., Zhang, Z., Cheng, Y., Wang, L., Tan, T., 2019. Mapnet: Multi-modal attentive pooling network for rgb-d indoor scene classification. Pattern Recognition 90, 436–449.
- Liao, Y., Kodagoda, S., Wang, Y., Shi, L., Liu, Y., 2016. Understand scene categories by objects: A semantic regularized scene classifier using convolutional neural networks, in: 2016 IEEE international conference on robotics and automation (ICRA), IEEE. pp. 2318–2325.
- Liu, H., Li, F., Xu, X., Sun, F., 2018. Multi-modal local receptive field extreme learning machine for object recognition. Neurocomputing 277, 4–11.
- Liu, L., Shen, C., van den Hengel, A., 2015. The treasure beneath convolutional layers: Cross-convolutional-layer pooling for image classification, in: Proceedings of the IEEE Conference on Computer Vision and Pattern Recognition, pp. 4749–4757.
- Loghmani, M.R., Planamente, M., Caputo, B., Vincze, M., 2019. Recurrent convolutional fusion for rgb-d object recognition. IEEE Robotics and Automation Letters 4, 2878–2885.
- Mosella-Montoro, A., Ruiz-Hidalgo, J., 2019. Residual attention graph convolutional network for geometric 3d scene classification, in: Proceedings of the IEEE/CVF International Conference on Computer Vision (ICCV) Workshops.
- Mosella-Montoro, A., Ruiz-Hidalgo, J., 2021. 2d–3d geometric fusion network using multi-neighbourhood graph convolution for rgb-d indoor scene classification. Information Fusion 76, 46–54.
- Oquab, M., Bottou, L., Laptev, I., Sivic, J., 2014. Learning and transferring mid-level image representations using convolutional neural networks, in: Computer Vision and Pattern Recognition (CVPR), 2014 IEEE Conference on, IEEE, pp. 1717–1724.
- Pao, Y.H., Park, G.H., Sobajic, D.J., 1994. Learning and generalization characteristics of the random vector functional-link net. Neurocomputing 6, 163– 180.
- Pao, Y.H., Takefuji, Y., 1992. Functional-link net computing: theory, system architecture, and functionalities. Computer 25, 76–79.
- Pedregosa, F., Varoquaux, G., Gramfort, A., Michel, V., Thirion, B., Grisel, O., Blondel, M., Prettenhofer, P., Weiss, R., Dubourg, V., et al., 2011. Scikitlearn: Machine learning in python. Journal of machine learning research 12, 2825–2830.
- Pollack, J.B., 1990. Recursive distributed representations. Artificial Intelli-

gence 46, 77-105.

- Qiao, L., Jing, Z., Pan, H., Leung, H., Liu, W., 2021. Private and common feature learning with adversarial network for rgbd object classification. Neurocomputing 423, 190–199.
- Rahimi, A., Recht, B., 2008. Random features for large-scale kernel machines, in: Advances in neural information processing systems, pp. 1177–1184.
- Rahimi, A., Recht, B., 2009. Weighted sums of random kitchen sinks: Replacing minimization with randomization in learning, in: Advances in neural information processing systems, pp. 1313–1320.
- Rahman, M.M., Tan, Y., Xue, J., Lu, K., 2017. Rgb-d object recognition with multimodal deep convolutional neural networks, in: 2017 IEEE International Conference on Multimedia and Expo (ICME), IEEE. pp. 991–996.
- Rigotti, M., Ben Dayan Rubin, D.D., Wang, X.J., Fusi, S., 2010. Internal representation of task rules by recurrent dynamics: the importance of the diversity of neural responses. Frontiers in computational neuroscience 4, 24.
- Rudi, A., Rosasco, L., 2017. Generalization properties of learning with random features, in: Advances in neural information processing systems, pp. 3215– 3225.
- Saxe, A.M., Koh, P.W., Chen, Z., Bhand, M., Suresh, B., Ng, A.Y., 2011. On random weights and unsupervised feature learning., in: ICML, p. 1089–1096.
- Schmidt, W.F., Kraaijveld, M.A., Duin, R.P., 1992. Feed forward neural networks with random weights, in: Proceedings of the 11th IAPR International Conference on Pattern Recognition, IEEE. pp. 1–4.
- Schwarz, M., Schulz, H., Behnke, S., 2015. Rgb-d object recognition and pose estimation based on pre-trained convolutional neural network features, in: Robotics and Automation (ICRA), 2015 IEEE International Conference on, IEEE. pp. 1329–1335.
- Sermanet, P., Eigen, D., Zhang, X., Mathieu, M., Fergus, R., LeCun, Y., 2014. Overfeat: Integrated recognition, localization and detection using convolutional networks, in: International Conference on Learning Representations (ICLR).
- Sharif Razavian, A., Azizpour, H., Sullivan, J., Carlsson, S., 2014. Cnn features off-the-shelf: an astounding baseline for recognition, in: Proceedings of the IEEE conference on computer vision and pattern recognition workshops, pp. 806–813.
- Sharma, A., Tuzel, O., Liu, M.Y., 2014. Recursive context propagation network for semantic scene labeling, in: Advances in Neural Information Processing Systems, pp. 2447–2455.
- Simonyan, K., Zisserman, A., 2015. Very deep convolutional networks for large-scale image recognition, in: International Conference on Learning Representations (ICLR).
- Socher, R., Huval, B., Bath, B., Manning, C.D., Ng, A.Y., 2012. Convolutionalrecursive deep learning for 3d object classification, in: Advances in neural information processing systems, pp. 656–664.
- Socher, R., Lin, C.C., Manning, C., Ng, A.Y., 2011. Parsing natural scenes and natural language with recursive neural networks, in: Proceedings of the 28th international conference on machine learning (ICML-11), pp. 129–136.
- Song, S., Lichtenberg, S.P., Xiao, J., 2015. Sun rgb-d: A rgb-d scene understanding benchmark suite, in: The IEEE Conference on Computer Vision and Pattern Recognition (CVPR).
- Song, X., Herranz, L., Jiang, S., 2017a. Depth cnns for rgb-d scene recognition: Learning from scratch better than transferring from rgb-cnns, in: Thirty-First AAAI Conference on Artificial Intelligence.
- Song, X., Jiang, S., Herranz, L., 2017b. Combining models from multiple sources for rgb-d scene recognition, in: Proceedings of the Twenty-Sixth International Joint Conference on Artificial Intelligence, (IJCAI-17), pp. 4523–4529.
- Song, X., Jiang, S., Herranz, L., Chen, C., 2019. Learning effective rgb-d representations for scene recognition. IEEE Transactions on Image Processing 28, 980–993.
- Song, X., Jiang, S., Wang, B., Chen, C., Chen, G., 2020. Image representations with spatial object-to-object relations for rgb-d scene recognition. IEEE Transactions on Image Processing 29, 525–537.
- Tang, L., Yang, Z.X., Jia, K., 2019. Canonical correlation analysis regularization: An effective deep multiview learning baseline for rgb-d object recognition. IEEE Transactions on Cognitive and Developmental Systems 11, 107–118.
- Tang, S., Wang, X., Lv, X., Han, T.X., Keller, J., He, Z., Skubic, M., Lao, S., 2012. Histogram of oriented normal vectors for object recognition with a depth sensor, in: Asian conference on computer vision, Springer. pp. 525– 538.

- Vedaldi, A., Lenc, K., 2015. Matconvnet: Convolutional neural networks for matlab, in: Proceedings of the 23rd ACM international conference on Multimedia, ACM. pp. 689–692.
- Wang, A., Cai, J., Lu, J., Cham, T.J., 2015. Mmss: Multi-modal sharable and specific feature learning for rgb-d object recognition, in: The IEEE International Conference on Computer Vision (ICCV).
- Wang, A., Cai, J., Lu, J., Cham, T.J., 2016. Modality and component aware feature fusion for rgb-d scene classification, in: The IEEE Conference on Computer Vision and Pattern Recognition (CVPR).
- Wang, A., Lu, J., Cai, J., Cham, T., Wang, G., 2015. Large-margin multimodal deep learning for rgb-d object recognition. IEEE Transactions on Multimedia 17, 1887–1898.
- Wang, L., Guo, S., Huang, W., Xiong, Y., Qiao, Y., 2017. Knowledge guided disambiguation for large-scale scene classification with multi-resolution cnns. IEEE Transactions on Image Processing 26, 2055–2068.
- Xiong, Z., Yuan, Y., Wang, Q., 2020. Msn: Modality separation networks for rgb-d scene recognition. Neurocomputing 373, 81–89.
- Xiong, Z., Yuan, Y., Wang, Q., 2021. Ask: Adaptively selecting key local features for rgb-d scene recognition. IEEE Transactions on Image Processing 30, 2722–2733.
- Yang, S., Ramanan, D., 2015. Multi-scale recognition with dag-cnns, in: Proceedings of the IEEE international conference on computer vision, pp. 1215–1223.
- Yosinski, J., Clune, J., Bengio, Y., Lipson, H., 2014. How transferable are features in deep neural networks?, in: Advances in neural information processing systems, pp. 3320–3328.
- Yuan, Y., Xiong, Z., Wang, Q., 2019. Acm: Adaptive cross-modal graph convolutional neural networks for rgb-d scene recognition, in: Proceedings of the AAAI Conference on Artificial Intelligence, pp. 9176–9184.
- Zaki, H.F., Shafait, F., Mian, A., 2016. Convolutional hypercube pyramid for accurate rgb-d object category and instance recognition, in: Robotics and Automation (ICRA), 2016 IEEE International Conference on, IEEE. pp. 1685–1692.
- Zaki, H.F., Shafait, F., Mian, A., 2017. Learning a deeply supervised multimodal rgb-d embedding for semantic scene and object category recognition. Robotics and Autonomous Systems 92, 41–52.
- Zaki, H.F., Shafait, F., Mian, A., 2019. Viewpoint invariant semantic object and scene categorization with rgb-d sensors. Autonomous Robots 43, 1005– 1022.
- Zeiler, M.D., Fergus, R., 2013. Stochastic pooling for regularization of deep convolutional neural networks, in: International Conference on Learning Representations (ICLR).
- Zeiler, M.D., Fergus, R., 2014. Visualizing and understanding convolutional networks, in: European conference on computer vision, Springer. pp. 818– 833.
- Zhou, B., Lapedriza, A., Xiao, J., Torralba, A., Oliva, A., 2014. Learning deep features for scene recognition using places database, in: Advances in neural information processing systems, pp. 487–495.
- Zhu, H., Weibel, J.B., Lu, S., 2016. Discriminative multi-modal feature fusion for rgbd indoor scene recognition, in: The IEEE Conference on Computer Vision and Pattern Recognition (CVPR).
- Zia, S., Yuksel, B., Yuret, D., Yemez, Y., 2017. Rgb-d object recognition using deep convolutional neural networks, in: 2017 IEEE International Conference on Computer Vision Workshop (ICCVW), IEEE. pp. 887–894.