### AUTOMATED ABSTRACTION OF OPERATION PROCESSES FROM UNSTRUCTURED TEXT FOR SIMULATION MODELING

Yitong Li Wenying Ji

Department of Civil, Environmental, and Infrastructure Engineering George Mason University Fairfax, VA 22030, USA

Simaan M. AbouRizk

Department of Civil and Environmental Engineering University of Alberta Edmonton, AB T6G 2R3, CANADA

## ABSTRACT

Abstraction of operation processes is a fundamental step for simulation modeling. To reliably abstract an operation process, modelers rely on text information to study and understand details of operations. Aiming at reducing modelers' interpretation load and ensuring the reliability of the abstracted information, this research proposes a systematic methodology to automate the abstraction of operation processes. The methodology applies rule-based information extraction to automatically extract operation processes using the extracted information. To demonstrate the applicability and feasibility of the proposed methodology, a text description of an earthmoving operation is used to create its corresponding graphical representation. Overall, this research enhances the state-of-the-art simulation modeling through achieving automated abstraction of operation processes, which largely reduces modelers' interpretation load and ensures the reliability of the abstracted operation processes.

#### **1** INTRODUCTION

Simulation techniques are effective tools for analyzing construction processes regardless of project complexity and sizes (AbouRizk 2010). Among various simulation techniques, discrete-event simulation (DES) is most applied in modeling construction operations due to its ability to simulate resource interactions and operation logistics (Martinez and Ioannou 1999; AbouRizk et al. 2016). To build a simulation model, an initial step is to abstract operation processes, which includes identification of elements (e.g., activities and resources) and their relationships (e.g., sequences of activities) (AbouRizk 2010).

To reliably abstract operation processes for simulation modeling, modelers need to have a thorough understanding of the modeled operation, which requires comprehensive knowledge and integration of various unstructured operational information (e.g., contracts, plans, and specifications) (Hajjar and AbouRizk 2000; Caldas et al. 2002), mainly in text format that lacks a formal structure in the natural-language narrative (Jurafsky and Martin 2019). When construction projects become more complex, the amount of operational information significantly increases, thereby making the model creation phase more labor-intensive and unreliable (Qady and Kandil 2013). Moreover, the subjectivity of human interpretations also adds difficulties and uncertainties to the consistency of extracted information (AbouRizk et al. 2016). Therefore, to reduce modelers' efforts in abstracting operation processes and to ensure the reliability of

extracted information, a systematic methodology, which is capable of 1) automatically extracting elements and relations from unstructured text and 2) explicitly illustrating the extracted elements and relations in an interpretable manner, is needed.

The objective of this research is to achieve an automated abstraction of operation processes for simulation modeling and testify it using a classic earthmoving operation. In detail, the objective is achieved through 1) applying rule-based information extraction to automatically extract elements and relations from unstructured text, 2) generating graphical representations of operation processes using the extracted elements and relations, and 3) prototyping the methodology using a earthmoving operation. The remainder of this paper is structured as follows. In the next section, motivations for using rule-based information extraction and graphical representations are discussed. After that, a systematic methodology designed for achieving the automated abstraction of operation processes is introduced step by step. Following the methodology section, a case of earthmoving operation is prototyped to demonstrate the feasibility and applicability of the proposed methodology. At the end, contributions and future work from this research are concluded.

### 2 RATIONALE

Knowledge graphs—graph-structured knowledge bases that store factual information in the form of entities and their relations—are automatically built from semi-structured and structured data sources to represent knowledge for a specific domain (Nickel 2015). The graphical representation of entities and relations provides an interpretable way for knowledge illustration (Ehrlinger and Wöß 2016; Paulheim 2017). To abstract construction processes for simulation modeling, the concept of knowledge graph is applicable to automatically extract elements and relations from unstructured text sources, thereby providing valuable insights for simulation modeling.

Information Extraction is a field dealing with the automatic extraction of entities and relations from unstructured data sources, which plays an essential role in knowledge graph creation (Mooney and Bunescu 2005; Sarawagi 2008). A variety of approaches have been established to perform information extraction, which include two notable types for domain-specific applications—rule-based approaches and supervised learning-based approaches. The rule-based approaches extract desired information (i.e., elements and relations) by manually define patterns per the syntax and other grammatical properties of natural languages (Mooney and Bunescu 2005). The supervised learning-based approaches learn extraction patterns for identifying elements and relations through a large amount of training data (Chiticariu et al. 2013). Although these supervised learning-based approaches reduce the efforts in rule development, its performance is dependent on the size of training data. Among these two types of approaches, the rule-based approaches are more suitable for domain-specific information extraction, mainly due to its simplicity of incorporating domain knowledge (Chiticariu et al. 2013). Therefore, in this research, rule-based information extraction is used to extract elements and relations for abstracting construction processes.

## **3 METHODOLOGY**

To achieve the goal of abstracting operation processes for simulation modeling, a systematic methodology is designed and shown as Figure 1. First, text information containing information related to construction operations is selected for the operation process abstraction. Then, experts with domain knowledge define rules to extract elements and relations from the information. Based on these pre-defined rules, a set of NLP techniques are utilized to achieve the automated extraction of elements and relations. Once extracted, the elements and relations are illustrated in a graphical format for interpretable presentations.

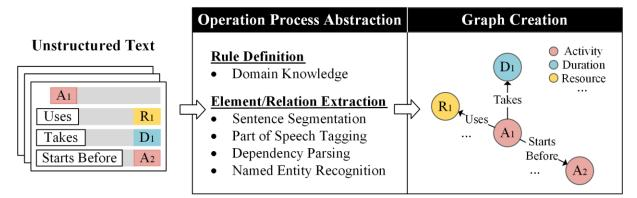


Figure 1: Research methodology.

## 3.1 Operation Process Abstraction

To abstract an operation process from the text, domain knowledge is needed to specify the types of elements (e.g., operation activities and required resources) and relations (e.g., sequences of activities) for building a simulation model. Based on the elements and relations, pattern-based rules are further defined for the automated extraction of specified elements and relations. To define the pattern-based rules, syntax and grammatical properties of sentences are evaluated to define generalized rules used for capturing patterns across different sentences.

Once the pattern-based rules are defined, a set of NLP techniques are used to automate the process of element and relation extraction, which include sentence segmentation, parts of speech tagging, dependency parsing, and named entity recognition (Jurafsky and Martin 2019). First, sentence segmentation, which functions to divide a text into meaningful sentences, is used to segment text into individual sentences. Then, part-of-speech tagging and dependency parsing, which assigns attributes (e.g., nouns, verbs, adjectives) and syntactic dependency labels (e.g., subjects, predicates, and objects) to each word in a sentence, are used to facilitate the extraction of elements and relations using the pre-defined rules. Finally, named entity recognition is applied to label the extracted elements into the pre-defined categories (e.g., activities, durations, and resources).

# 3.2 Graph Creation

Graph-based formalisms provide an intuitive and explanatory way for knowledge representation (Chein and Mugnier 2008). To better represent the extracted components, the obtained elements and relations are used to form a network graph, where nodes represent extracted elements, and directed edges represent various types of relations. The direction of an arrow is determined according to the order of element occurrences in each sentence. Node colors indicate the types of elements (i.e., activities are in red, durations are in blue, resources are in yellow). The created network graph enables modelers to visually identify involved elements and their types, then explicitly comprehend their relations, thereby facilitating the abstraction of the operation process for simulation modeling.

# 4 **PROTOTYPING CASE**

In this section, a case of earthmoving operation is used to test the feasibility and applicability of the proposed methodology. Earthmoving operations are one of the primary operations in heavy construction, which involves an enormous scope of work and a large amount of heavy equipment. In an earthmoving operation, various cycles interact with each other and further affect the reliable productivity estimation of operations (AbouRizk et al. 2016). Here, details of an earthmoving operation are described as follows:

"One backhoe is used in the excavation activity to excavate 8900m<sup>3</sup> dirt. The excavation activity takes 1.2 min to excavate one truckload. The excavation activity starts before the loading activity. One front-end loader is used in the loading activity. The loading activity takes 2.8 min to load one truck. One truck has 8.9m<sup>3</sup> capacity. The loading activity is followed by the hauling activity. The hauling activity takes 19.1 min to travel. The hauling activity precedes before the dumping activity. One spotter is used in the dumping activity to assist with dumping. The dumping activity takes 3.0 min to complete. The dumping activity starts before the returning activity. One dozer is used in the spreading activity starts after the dumped dirt. The spreading activity takes 8.5 min to complete. The spreading activity starts to the loading activity. "

## 4.1 **Operation Process Abstraction**

To build a simulation model for the given earthmoving operation, activities (e.g., excavation activity and hauling activity), activity sequences (e.g., precedes before and returns to), activity durations, and resources (e.g., one backhoe and one spotter) are needed.

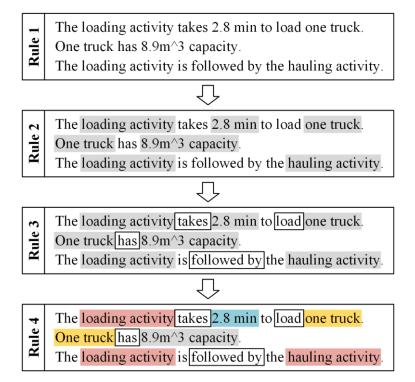
Using the syntax and grammatical properties of the given paragraph, four pattern-based rules are defined. Detailed information on their functionalities and descriptions is delineated in Table 1.

Rule ID	Functionality	Description	
1	Sentence	Segment sentences where there is a period following Arabic numerals.	
	Segmentation		
2	Element	Extract a sentence's subject and object along with its modifiers.	
	Extraction		
3	Relation	If there exist exactly one subject and one object in a sentence, the verb	
	Extraction	between the subject and the object is extracted. If there exist one subject	
		and more than one objects in a sentence, the verb before each object is	
		extracted. For each extracted verb, if the verb is followed by a preposition,	
		the preposition is added to the verb.	
4	Named Entity	Elements containing "activity" are recognized as activities, elements	
	Recognition	containing "min" are recognized as durations, and elements containing	
		cardinal numbers (e.g., one, two) are recognized as resources. Elements	
		that do not satisfy the three conditions are recognized as "other."	

Table 1: Rules for element and relation extraction.

Rule 1 is defined to segment sentences where a period marks the completion of a sentence. Rule 2 is defined to extract essential elements, such as activities, durations, and resources, involved in the earthmoving operation. Rule 3 is defined to extract the relations between these elements. Rule 4 is defined to label the extracted elements using the pre-defined categories (i.e., activity, duration, resource, and other).

To comprehensively demonstrate how each rule is applied to extract the needed components for abstracting the earthmoving process, the sentences "The loading activity takes 2.8 min to load one truck. One truck has 8.9m<sup>3</sup> capacity. The loading activity is followed by the hauling activity." are selected. The detailed rule-based information extraction process is illustrated as Figure 2.



Li, Ji, and AbouRizk

Figure 2: Sample process of element and relation extraction.

In Figure 2, the selected sentences are first segmented as three complete sentences using Rule 1. Then, Rule 2 is used to extract elements (colored in grey). Rule 3 is used to extract relations (squared using solid lines). At the end, Rule 4 is used to label the extracted elements into the defined categories. Red, yellow, blue, and grey colors are used to represent activities, resources, durations, and others, respectively. The open-source library spaCy (spaCy 2015) for advanced NLP in Python (Oliphant 2007) is used to conduct sentence segmentation, parts of speech tagging, dependency parsing, and named entity recognition. By applying the specified rules, all extracted elements and their labels are listed in Table 2. The from-to relationships between the paired elements are illustrated in Table 3 and will be used to create the arrow directions in the graph.

Table 2: List of extracted elements and their labels.

Element	Label
1.2 min	Duration
2.8 min	Duration
dumping activity	Activity
excavation activity	Activity
hauling activity	Activity
loading activity	Activity
One truck	Resource
One backhoe	Resource
One dozer	Resource
One front end loader	Resource
One spotter	Resource
returning activity	Activity
spreading activity	Activity

15.6 min	Duration
19.1 min	Duration
3.0 min	Duration
8.5 min	Duration
8.9m <sup>3</sup> capacity	Other
8900m^3 dirt	Other
dumped dirt	Other
dumping	Other
one truck	Resource
one truckload	Resource

Li, Ji, and Abou	Rizk
------------------	------

Table 3: List of relations between extracted elements.

Element (From)	Element (To)	Relation
excavation activity	loading activity	starts before
One front end loader	loading activity	used in
One truck	8.9m <sup>3</sup> capacity	has
loading activity	hauling activity	followed by
hauling activity	19.1 min	takes
hauling activity	dumping activity	precedes before
dumping activity	3.0 min	takes
dumping activity	returning activity	starts before
spreading activity	8.5 min	takes
spreading activity	dumping activity	starts after
returning activity	15.6 min	takes
returning activity	loading activity	returns to
One backhoe	excavation activity	used in
One spotter	dumping activity	used in
One dozer	spreading activity	used in
excavation activity	8900m^3 dirt	excavate
dumping activity	dumping	assist with
spreading activity	dumped dirt	spread
excavation activity	1.2 min	takes
loading activity	2.8 min	takes
1.2 min	one truckload	excavate
2.8 min	one truck	load

# 4.2 Graph Creation

To better present the information extracted from the text description of earthmoving operation, a graphical representation, shown as Figure 3, is created upon details in Table 2 and Table 3. Here, the graph is created using the network analysis and visualization package igraph (Csardi and Nepusz 2019) in R (R Core Team 2019).

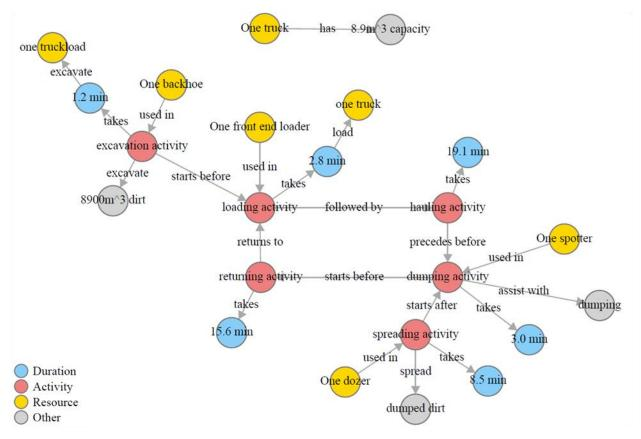


Figure 3: Graphical representation of an earthmoving operation.

In Figure 3, the nodes represent main elements involved in the earthmoving operation; the edges indicate the existence of relations between elements; the edge labels and arrow directions indicate types of relations between these elements; the node colors indicate element categories. The graph presents the earthmoving operation in an explicit and interpretable manner instead of the wordy text description. The created graph has been validated by modelers who have experience with modeling earthmoving operations, during which, they confirmed that not only the graph efficiently extracts earthmoving operation elements (activities, durations, and resources) and their relations in visual presentation, but enables the modelers to further utilize the information for simulation modeling.

## 5 CONCLUSION

To build simulation models for an operation process, modelers need to go through a large amount of text information to gain a thorough understanding of operation details and further abstract the operation processes. To ease modelers interpretation load and to ensure the reliability of the abstracted operation process, this research proposes a systematic methodology for the automated abstraction of operation processes through 1) applying rule-based information extraction to extract elements and relations from unstructured text and 2) creating a graphical representation based on the extracted elements and relations. An earthmoving case is used to demonstrate the applicability and reliability of the proposed methodology.

While the proposed methodology is designed to abstract operation processes for construction applications, it is also applicable to other operation applications that involve intensive interpretation of text information. In the future, more types of construction operations will be investigated to generate the labeled data, so that supervised learning-based approaches can be applied for the enhanced abstraction of operation processes, thereby fully automating simulation model creations.

#### REFERENCES

- AbouRizk, S. M. 2010. "Role of Simulation in Construction Engineering and Management". Journal of Construction Engineering and Management 136(10):1140-1153.
- AbouRizk, S. M., S. Hague, and R. Ekyalimpa. 2016. *Construction Simulation: An Introduction Using Simphony*. Edmonton, Canada: University of Alberta.
- AbouRizk, S. M., S. Hague, R. Ekyalimpa., and S. Newstead. 2016. "Simphony: A Next Generation Simulation Modelling Environment for The Construction Domain". *Journal of Simulation* 10(3):207-215.
- Caldas C. H., L. Soibelman, and J. Han. 2002. "Automated Classification of Construction Project Documents", *Journal of Computing in Civil Engineering* 16(4):234-243.
- Csardi, G., and T. Nepusz. 2006. "Package 'igraph". https://igraph.org/r/doc/igraph.pdf, accessed 24th April 2020.
- Chein, M., and M. L. Mugnier. 2008. *Graph-based Knowledge Representation: Computational Foundations of Conceptual Graphs*. Springer Science & Business Media.
- Chiticariu, L., Y. Li, and F. R. Reiss. 2013. "Rule-Based Information Extraction is Dead! Long Live Rule-Based Information Extraction Systems!". Proceedings of the 2013 Conference on Empirical Methods in Natural Language Processing, October 18<sup>th</sup>-21<sup>st</sup>, Seattle, Washington, USA, 827-832.
- Hajjar, D., and S. M. AbouRizk. 2000. "Integrating Document Management with Project and Company Data". Journal of Computing in Civil Engineering 14(1):70-77.
- Jurafsky, D., and J. H. Martin. 2019. Speech and Language Processing: An Introduction to Natural Language Processing.
- Computational Linguistics, and Speech Recognition. 3<sup>rd</sup> ed. https://web.stanford.edu/~jurafsky/slp3/edbook\_oct162019.pdf, accessed 24<sup>th</sup> April 2020.
- Ehrlinger, L., and W. Wöß. 2016. "Towards a Definition of Knowledge Graphs". In Joint Proceedings of the Posters and Demos Track of the 12th International Conference on Semantic Systems - SEMANTiCS2016 and the 1st International Workshop on Semantic Change & Evolving Semantics, September 13<sup>th</sup>-14<sup>th</sup>, Leipzig, Germany, Vol. 1695.
- Martinez, J., and P. Ioannou. 1999. "General-purpose Systems for Effective Construction Simulation." Journal of Construction Engineering and Management 125(4):265–276.
- Mooney, R. J., and R. Bunescu. 2005. "Mining Knowledge from Text Using Information Extraction". ACM SIGKDD Explorations Newsletter 7(1):3-10.
- Nickel, M., K. Murphy, V. Tresp, and E. Gabrilovich. 2015. "A Review of Relational Machine Learning for Knowledge Graphs". In *Proceedings of the IEEE*, 104(1):11-33.
- Oliphant, T. E. 2007. "Python for Scientific Computing". Computing in Science & Engineering 9(3):10-20.
- Paulheim, H. 2017. "Knowledge Graph Refinement: A Survey of Approaches and Evaluation Methods". *Semantic Web* 8(3):489-508.
- Qady, M. A., and A. Kandil. 2013. "Document Discourse for Managing Construction Project Documents". Journal of Computing in Civil Engineering 27(5):466-475.
- R Core Team. 2019. "R: A language and environment for statistical computing". R Foundation for Statistical Computing, Vienna, Austria. URL https://www.R-project.org/, accessed 24th April 2020.
- Sarawagi, S. 2008. "Information Extraction". *Foundations and Trends*® *in Databases*, 1(3):261-377. spaCy. https://spacy.io/, accessed 20th April 2020.

#### **AUTHOR BIOGRAPHIES**

**YITONG LI** is a Ph.D. student in the Department of Civil, Environmental & Infrastructure Engineering, George Mason University. Yitong's current research area focuses on construction simulation modeling. Her e-mail address is yli63@gmu.edu.

**WENYING JI** is an assistant professor in the Department of Civil, Environmental & Infrastructure Engineering, George Mason University. Dr. Ji is an interdisciplinary scholar focused on the integration of advanced data analytics, complex system simulation, and construction management to enhance the overall performance of infrastructure systems. His e-mail address is wji2@gmu.edu.

**SIMAAN M. ABOURIZK** is a Distinguished University Professor and Tier 1 Canada Research Chair in Operations Simulation in the Department of Civil and Environmental Engineering at the University of Alberta. His research efforts have focused on advancing simulation modeling and analysis of construction processes for improved construction planning, productivity improvement, constructability review, and risk analysis. His e-mail address is abourizk@ualberta.ca.