Active Voice Authentication

Zhong Meng, M Umair Bin Altaf, and Biing-Hwang (Fred) Juang Georgia Institute of Technology, Atlanta, GA 30308, USA

Abstract

Active authentication refers to a new mode of identity verification in which biometric indicators are *continuously* tested to provide real-time or near realtime monitoring of an authorized access to a service or use of a device. This is in contrast to the conventional authentication systems where a single test in form of a verification token such as a password is performed. In active voice authentication (AVA), voice is the biometric modality. This paper describes an ensemble of techniques that make reliable speaker verification possible using unconventionally short voice test signals. These techniques include model adaptation and minimum verification error (MVE) training that are tailored for the extremely short training and testing requirements. A database of 25 speakers is recorded for developing this system. In our off-line evaluation on this dataset, the system achieves an average windowed-based equal error rates of 3-4% depending on the model configuration, which is remarkable considering that only 1 second of voice data is used to make every single authentication decision. On the NIST SRE 2001 Dataset, the system provides a 3.88% absolute gain over i-vector when the duration of test segment is 1 second. A real-time demonstration system has been implemented on Microsoft Surface Pro.

Keywords:

Active voice authentication, Continuous speaker verification, Hidden Markov model, Minimum verification error

1. Introduction

User authentication refers to the process of validating a user's claim of identity in order to grant or deny the user access to a device or service. The prevalent method for user authentication operates in predominantly the so-called gatekeeper mode, in that the guarding system asks the user to

Preprint submitted to Digital Signal Processing

April 28, 2020

present what he/she knows (e.g., a password), what he/she has (e.g., a key or a fob), or what he/she is (e.g., fingerprints, iris scan) for examination in order to render the decision. Once the access is granted, the device or service remains "active" until it is signed off or terminated. During the active session, no action is taken by the guarding system even though the user may have changed, resulting in security compromises.

An active authentication (AA) system seeks to actively and continuously validate the identity of the person by making use of his or her unique biometric identifiers without repetitively prompting the user for credentials or requiring the user to change his/her work-flow during the use of the device or service. The AA framework differs from a conventional authentication system in that it provides a continuous and real-time monitoring of the user's identity rather than just a one-shot authentication in form of verifying a test token as in the gatekeeper mode.

Many biometric identifiers including physiological and behavioral indicators can be used as human characteristics to actively verify the identity of a user [1]. As the intrinsic attributes, the facial appearance [2], the iris pattern [3], the finger-print [4], the voice pattern [5], the hand geometry [6] and body's electric pulse response [7] are widely used as the physiological identifiers while the manner people walk [8], write [9], and type [10] are commonly used as the behavioral identifiers.

The target modality in this paper is the voice. The voice of a person is unique. This is because the construction of the articulatory apparatus and its use that generate and modulate the voice of a talker—the lungs, the vocal cords, the articulators, etc.—are uniquely configured for a given individual and this configuration is naturally embedded in the person's voice characteristics. Thus, in addition to language, voice conveys the latent identity of its speaker. Human voice is ideally suited for AA as it provides contactless authentication; it is straightforward to acquire authentication data from ubiquitous microphones available on all platforms. An active voice authentication (AVA) system uses the voice of a person to achieve AA, as the person uses the phone or any other voice application on a mobile or desktop device. The AVA system does not interfere with other active authentication methods on the device and can work in the background with already-installed voice applications, such as Skype, Voice note or the Phone to provide real-time continuous monitoring of the user's identity. AVA can effectively strengthen the security of the existing voice assistants such as Amazon Alexa, Microsoft Cortana, Apple Siri and Google Home [11, 12] and enable services which

involve money transfers. On top of the initial speaker verification using the starting anchor (wake) word, AVA continues to repeatedly authenticate the user's voice as the conversation goes on and reserves the right to overturn its initial decision at any time.

Recently, voice has been successfully used to assist the other biometrics such as body-surface vibrations [13], touch gestures [14] and a combination of face, mouse and keystroke [15] in performing continuous authentication. In these works, the voice is authenticated in form of voice commands which are first stored as audio files and are then verified through support vector machine (SVM) [13, 14] or vector quantization [15]. Although these systems perform further authentications after the session is activated, voice only plays an *auxiliary* role in protecting the system because the decisions are still made at utterance (command)-level as in conventional speaker verification with a low resolution of 3 seconds or more. The other biometrics are necessary for AA especially when the speaker is not talking. Therefore, these voice-assisted authentication systems do not meet the requirement of AVA.

As with any AA system, AVA involves two phases, the registration phase and the authentication phase. During registration, the user being registered is asked to utter some standard speech material. A set of statistical models is trained a adapted to signify the user's voice identity. At active authentication stage, once AVA system detects a valid voice signal through a voice activity detector (VAD), it starts continuously evaluating real-time confidence scores given the speech signal. Depending on the score, the system can grant or deny the user's access to the device. If silence is detected to be long than the latency, AVA can report an authentication score that indicates impostor.

AVA is significantly different from traditional speaker verification task directed and organized by NIST Speaker Recognition Evaluation (SRE). The goal of AVA is to continuously authenticate the speaker identity with the assumption that change of talker can potentially occur at any instance whereas in most SREs, such an abrupt change of talker does not happen and its goal is to produce a final decision after the entire test utterance is obtained. Because of the large distinction between AVA and the traditional speaker verification, a new design framework is necessary for the AVA system which we will elaborate in Section 2.2. The AVA system integrates the techniques of sequential training and testing, maximum a posteriori (MAP) adaptation, cohort selection and minimum verification error (MVE). The major contributions of this paper are the following:

- Propose a novel AVA framework that continuously verifies the speaker's identity and instantaneously reports verification decisions.
- Propose a window-based short-time sequential testing scheme to accommodate the real-time requirement of AVA.
- Propose a window-based short-segment training scheme to model the short-time statistics of a speaker's voice through an HMM and to match the real-time testing condition.
- Apply MAP adaptation of an speaker-independent (SI) HMM to minimize the enrollment data needed for reliable short-time speaker modeling.
- Apply MVE training to further minimize the speaker verification error on top of MAP. Propose cohort selection method to address the imbalanced target and impostor data for MVE training.

AVA performs speaker verification using second-long speech signals and achieves a performance of 3-4% average window-based equal error rate (WEER), depending on the model configuration. This level of performance, being able to reasonably authenticate a talker's claimed identity with 1 second voice, outperforms conventional techniques, as will be reported in later sections, and outstrips human capabilities based on the informal observation of our research group members. A separate talker authentication evaluation on human performance is necessary to formally establish the comparison. We also evaluate the proposed methods on NIST SRE 2001 dataset with a large number of speakers and the proposed system provides a 3.88% absolute gain over i-vector on the when the duration of test segment is 1 second.

The rest of the paper is organized as follows. In Section 2.1, we briefly discuss the conventional formulation of the problem of speaker identification and verification. We explain how the differences between AVA and the traditional talker verification paradigm would call for a new design methodology. In Section 2.2, we introduce the challenge of real-time voice authentication, how it is performed, and why the speaker models need to be trained to match the test statistics. In Section 2.3, we use window-based EER to evaluate the performance of the proposed AVA system. In Section 3, we discuss the registration and the data collection procedure. In Section 4, we evaluate the i-vector technique for the AVA task. In Section 5, we introduce the architecture of the training and registration modules of the AVA system and the

algorithms that are applied to its major components. In Section 6, we discuss sequential testing in the AVA system. In Section 7, we provide the evaluation results of the AVA system with different configurations and algorithms.

2. System Description and Technical Issues

2.1. Conventional Voice Authentication

Use of a person's voice as a biometric indicator requires processing of the signal to retain a salient representation of the speaker-specific characteristics. Traditionally, these may include the talker's source parameters (e.g., range and dynamics of the pitch contour [16], stress patterns) and the tract parameters (e.g., the mean behavior of formant frequencies, vocal tract length [17, 18]). Overall, since these biometric parameters of the voice production system represent a talker's intrinsic articulatory characteristics, a substantial duration of the speech signal is necessary, often in tens of minutes or even hours [19], to support reliable estimation.

With advances in statistical modeling techniques, such as the hidden Markov model (HMM), spectral features have become the dominant choice to discriminate talker-specific voice characteristics [20, 21]. This has allowed a relative decrease in the duration of the speech material required for training and testing, though it still remains impractical for real-time monitoring applications. To address this problem, the traditional authentication approach is to use a likelihood ratio test with MAP adapted universal background models (UBM) [22, 23] which are built using Gaussian mixture models (GMMs). Adaptation techniques are used to update the parameters of a pre-trained model using the new speech signal. Further, discriminative training methods are applied to refine the speaker models with the goal of maximizing the speaker verification performance. In [24], MVE training is proposed to jointly estimate the target and anti-target speaker models so that the expected number of verification errors (miss detection and false alarm) on enrollment and training set are minimized. Similarly, in [25, 26], minimum classification error (MCE) criterion [27] is used for speaker recognition and identification. Based on these, the application of SVM in a speaker's GMM supervector space [28, 29] yields interesting results by performing a nonlinear mapping from the input space to an SVM extension space.

More recently, factor analysis methods such as joint factor analysis (JFA) [30, 31] and i-vectors [32, 33] become the dominant approach for speaker verification. These approaches try to model the speaker and channel variability by projecting speaker dependent GMM mean supervectors onto a space of reduced dimensionality. In recent years, deep vector (d-vector) [34] approach has achieved state-of-the-art performance in NIST SREs, in which a deep neural network (DNN) is trained to classify speaker identities given their voice at the input. A d-vector is extracted per utterance by averaging the DNN hidden units to represent a registered speaker or a test utterance for subsequent speaker verification. Further, an end-to-end loss [35] and a triplet loss [36] are introduced to learn more relevant embeddings to the speaker verification task. An attention mechanism is applied to dynamically summarize the DNN hidden units into speaker embeddings [37]. To improve the noise robustness, DNN-based speaker embedding is further extended to x-vector in [38] by performing data augmentation. More recently, adversarial learning [39] with gradient reversal network [40] has been applied to domain adaptation [41, 42] and domain-invariant training [43, 44, 45] of the DNN acoustic model [46]. Similarly, it can effectively improve the robustness of the speaker embeddings by jointly optimizing the DNN speaker classifier and an auxiliary disriminative network to mini-maximize an adversarial objective [47, 48].

However, these methods are specifically designed and well suited only for speaker verification tasks within the NIST SRE framework, in which long speech utterances are used as the material for single individual tests, ranging in duration from 10s to a few minutes depending on the specific task (e.g., see the NIST speaker verification tasks in the years 2000-2010 [49].). More specifically, these techniques work well only for modeling the long-term statistical characteristics of a speaker, which does not coincide with the short-time testing condition required by the AVA task. In Section 4, we show that the AVA system based on i-vector achieves an excellent authentication performance when the duration of the test window is long enough. But the performance degrades rapidly as the test window duration decreases. In general, many i-vector based systems exhibit sharp performance degradation [50, 51, 52, 53], when they are tested with short duration (below 5s) utterances. This is understandable as the covariance matrix of the i-vector is inversely proportional to the number of speech frames per test utterance and the variance of the i-vector estimate grows directly as the number of frames in the test utterance decreases [31].

Recently, many approaches have been proposed for speaker verification with short-duration utterances. By borrowing the idea from speaker-adaptive training, the authors of [54] propose phone adaptive training (PAT) to learn a set of transforms that project features into a phoneme-normalized but speaker-discriminative space and use the normalized feature to improve speaker modeling given short-duration enrollment data. To alleviate the large estimation variation of i-vector due to short-duration utterances, uncertainty propagation is introduced to both the PLDA classifier [55] and the i-vector extraction [56]. However, these methods only show their effectiveness on test utterances of about 3 seconds duration and can hardly meet the real-time requirement of AVA. To further overcome the mismatched prior distributions of the data used to train UBM and short-duration enrollment data, [57] divides the speech signal into several subregions defined by speech unit and perform speaker modeling and verification within each subregion. A good improvement is achieved over GMM-UBM baseline for test utterances no longer than 2 seconds. However, these systems are rather complicated which entail large computations during testing and may lead to non-negligible delays in making real-time decisions of AVA.

2.2. Challenges in Real-Time Voice Authentication

Most speech processing systems follow the convention of the short-time analysis (STA) framework, in which segments of signal, each being called a speech frame with a duration (denoted by T_f) of 20 - 40 ms, are successively extracted for analysis. The successive analysis is performed at a predefined rate, called the frame rate denoted as r_f , a prevalent choice of which is 100 per second. The frame rate can be converted to frame shift, δ_f , which is the reciprocal of r_f .

The continuous monitoring mode of AVA dictates that it must be *text-independent*, and it must perform *real-time* authentication sequentially, *con-tinuously* reporting the near-instantaneous authentication results in preparation for possible breach of prior authentication at any moment. The major challenge in designing such a system is to effectively train talker-specific models, using as little enrollment speech as possible, for accurate, continuous and instantaneous *text-independent* speaker verification, with very short test signals.

Since a talker change may happen abruptly, the authentication decision cannot be based on a long memory of both the signal representations and the prior decisions. However, it is well known in statistical analysis that more data means better test results. A trade-off is thus necessary in determining the duration of data, which is subject to successive authentication tests. This duration will involve multiple aforementioned frames as the typical analysis frame length of 20-40 ms is known to be far too short for reliable hypothesis

testing. We shall call the test segment a "window", which is expressed in number of frames, N_w , and is equivalent to $(N_w - 1)\delta_f + T_f$ of signal in time. As the system slides the test "window" through the sequence of framebased representations and obtain the corresponding test scores, the reporting interval then defines how often these scores need to be reported. In other words, the temporal resolution for authentication test may not be identical to that for reporting. Fig. 1 illustrates the concept of analysis frames and test windows.

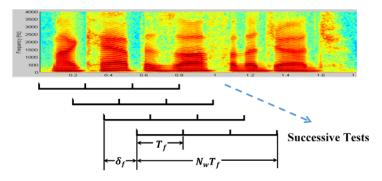


Figure 1: An illustration of the successive tests performed with data windows on a shorttime spectrogram.

To make accurate decisions, we need to model the speaker characteristics within the specified short-time test windows. An unconventional speaker modeling concept is in order here due to the aforementioned short-test condition. In the usual hidden Markov modeling of speech for speaker identification or verification, the model is implicitly assumed to be a characterization of the general statistical behavior of the signal source, without any regard to the test duration, and the likelihood calculation is a mere accumulation of the frame likelihoods over whatever length of the given utterance might be. This means the models so trained in the conventional manner, without a definitive duration of data, will have an inherent mismatch condition in the captured statistical knowledge, and may not lead to the most reliable likelihood test results. To deal with this problem, we have to match the training and testing condition by extracting short-time speech segments with a matching duration from the training and enrollment speech feature sequence. The speech segment within a sliding window at each time will serve as a training token for HMM. In this case, the talker-specific HMM, which includes a pair of target and anti-target models, is able to model the short-time characteristics of a speaker that is required by the real-time testing process.

To meet the challenge of minimal enrollment, we adapt a speaker-independent (SI) model with the MAP adaptation technique [58] to make use of the limited adaptation data and to obtain a decent estimation of the model parameters with prior knowledge about the target model distribution. In addition, the method of MVE training [24] is applied so that the total verification error is minimized. MVE in [24] must be adapted to the current operating setup of short test signals. It means that the notion of empirical error estimate in discriminative methods must now be based on an implicitly different test sampling scheme. It is no longer an utterance-based sampling and thus the inherent test statistics must be interpreted differently. We first address these design changes from the viewpoint of performance metric in Section 2.3. We also address the problem of data imbalance typical of MVE based systems by pre-selecting a *cohort set* consisting of the most confusing impostor data. This balances the amount of target and impostor data and expedites the time required for MVE training.

2.3. Performance Metrics

In traditional speaker verification (e.g., NIST SREs), the error counts are accumulated from the *utterance-level* decisions: a "miss" occurs when a legitimate talker is denied for the entire test utterance and a "false alarm" occurs when an impostor is incorrectly accepted for the utterance. The EER is defined as the rate at which the "miss" rate and the "false alarm rate" are equal [59]. This utterance-based error counting is obviously not suitable for the AVA task because it bears the imperative assumption that the entire test speech signal is uttered by one and only one talker. It produces a single verification decision over the entire utterance without considering the possible change of speaker identity within the test signal. As noted above, AVA has to be prepared to detect a change of talker at any moment, and a user authentication error may occur at every test window slided over the signal continuously.

For AVA, we evaluate *window-based* EER (WEER) because each realtime decision about the user identity is made on a test window anchored at that time instant. A window-based miss detection error (WMDE) occurs if a "reject" decision is made while the authorized talker is actually speaking within that window. A window-based false alarm error (WFAE) occurs if an "accept" decision is made while an impostor is speaking within that window. After all the window-based testings are performed, the WMDE rate and the WFAE rate can be evaluated against a chosen testing threshold. The WEER is reached when the threshold is chosen to make the two error rates equal. Obviously, calculation of the WMDE and WFAE rates is conditioned on the voice activity detector; when there is no speech, no decision is to be included. Note that WEER differs from the conventional utterance-based EER only in that the error counts are collected from window-level decisions instead of utterance-level ones. It becomes the traditional EER when each window of speech is treated as a separate test utterance.

With WEER as the performance metric, training of the models in AVA must match the short-time testing condition, particularly when discriminative modeling methods are used. The purpose of discriminative model training is to minimize the empirical error rate. For an AVA system, such an empirical error rate is calculated from a combination of the WMDEs the WFAEs (See Eq. (18)). All these authentication errors are based on the window-based tokens. Therefore, the sample tokens for training and enrollment must each correspond to a segment of speech signal within a test window. This is one of the crucial differences in modeling for an AVA system and for a conventional utterance based authentication system.

3. AVA Database and Pre-Processing

Since AVA is a different task from the conventional speaker verification directed by NIST SRE, we collect a new voice database, which we call the AVA database, from 25 volunteers (14 females, 11 males) for performance evaluation. A Microsoft Surface Pro tablet with a built-in microphone was used to record the data and the sampling rate was set to 8000 samples/s. Each talker speaks at any position relative to the device as he or she feels comfortable; we consider this a natural use configuration of the device. The data collected from each person consists of four parts: the rainbow passage [60], a user-chosen pass-phrase, 20 randomly selected sentences from the phonetically balanced Harvard sentences [61] (5.5 s on average) and 30 digit pairs (each digit is randomly selected from 0 to 9). The speaker repeats the same pass-phrase 8 times. In total, the recording amounts to 2.5 hours of voice signal from all talkers.

For each speaker, we choose the enrollment data from the Rainbow passage, the pass-phrases and digits while the testing data is chosen from the Harvard sentences. The enrollment and test data sets do not overlap. The duration of each test set is configured to provide at least 1000 decisions per speaker in any given configuration. In all the experiments of this paper, the audio signal is converted to the conventional 39-dimension MFCC features with frame duration $T_f = 25$ ms and $\delta_f = 10$ ms. For the AVA task, the enrollment or test window moves forward 10 ms each time. Successive tests are performed with each shift over a segment of the specified durations. The durations of the enrollment and test windows are equal. The cepstral mean of speech frames within each enrollment and test window is subtracted to minimize the channel variability.

4. AVA with I-Vector

I-vector analysis, a new front end factor analysis technique, is the predominant tool for conventional speaker verification. In this section, we investigate if this widely applied technique can achieve satisfactory performance for AVA.

The i-vector is a projection of a speech utterance onto a low-dimensional total variability space that models both the speaker and the channel variability. More specifically, it is assumed that there exists a linear dependence between the speaker adapted (SA) GMM supervectors $\boldsymbol{\mu}$ and the SI GMM supervector \boldsymbol{m} [32].

$$\boldsymbol{\mu} = \boldsymbol{m} + \boldsymbol{U}\boldsymbol{w} \tag{1}$$

where U is a low rank factor loading matrix representing the primary direction of variability, and w is a random vector of total factors having a standard normal distribution $\mathcal{N}(\mathbf{0}; I)$. The i-vector is an MAP estimate of w.

We first apply i-vector to the conventional speaker verification task under the assumption that each test utterance is from only one speaker. We train a GMM UBM with all the enrollment data in the AVA database. With the EM algorithm, an SI factor loading matrix U_{SI} is trained on the statistics collected from the UBM. An i-vector is then extracted for each speaker using his or her enrollment data and U_{SI} . During testing, an i-vector is extracted from the each test utterance using U_{SI} . The i-vector dimension is fixed at 400. A cosine distance between the i-vector of each test utterance and that of the hypothesized speaker is used as the decision score. The EER is computed with all the utterance-level decision scores. In AVA database, the i-vector achieves 0.00% EER for the utterance-based speaker verification task under all UBM configurations.

We then apply i-vector for the AVA task. We adopt the same training method as in the traditional speaker verification except that the training and enrollment tokens are generated by a sliding window with a prescribed duration. During testing, a test window of the same duration is slided over the test utterance at the rate of 100 per second and an i-vector is extracted from the speech signal within each test window using U_{SI} . The cosine distance between the i-vector of each test window and that of the hypothesized speaker is used as the decision score.

The AVA dataset described in Section 3 is used for the performance evaluation. We fix the duration of enrollment data at an average of 240 s per speaker and randomly select two Harvard sentences for use as the testing data for each speaker. For AVA task, the window duration ranges from 1.01 s to 3.01 s. We show the WEER results with respect to the test window duration and the number of mixtures in the UBM in Table 1.

Number	Test Window Duration (s)				
of Mixtures	1.01	1.51	2.01	2.51	3.01
64	14.82	7.97	4.31	1.96	0.87
128	13.72	7.24	3.72	1.56	0.58
256	13.89	7.29	3.69	1.43	0.35
512	12.91	6.92	3.79	1.44	0.52
1024	14.54	8.02	3.99	1.62	0.64

Table 1: WEER (%) of AVA using i-vector on AVA database with different test window durations and UBM configurations. The enrollment data is 240 s long on average for each speaker.

For each UBM configuration, the i-vector based AVA system achieves <1% WEER when the duration of the test window is above 3 s. The performance degrades drastically as the test window duration falls below 2 s. When the test window is 1 s, the WEER rises to 12.91%. This performance trend is consistent with what have been reported in the literature and we conclude that it is not suitable for the AVA task where accurate decisions about speaker identity need to be made instantaneously.

5. AVA Training and Registration

The AVA system consists of three parts: a training module, a registration module and an authentication module. In this section, we introduce the major components of the training and registration module which train and adapt the models to the enrollment data of each speaker.

Fig. 2 shows the training and registration stages of the AVA system. First, in the training stage, a SI ergodic HMM is trained on a sufficient pool of data from a general collection of speakers in the training set. The speech signal is converted to mel-frequency cepstral coefficients (MFCCs) [62] through the front-end processing component. The parameters of the SI HMM are initialized with the K-means clustering algorithm. The final SI HMM is obtained by applying the *Baum-Welch* re-estimation algorithm in the maximum likelihood (ML) training component. Then, in the registration stage, the model adaptation component adapts the SI model parameters to the voice of the target speaker upon receipt of the new registration data and generates the SA model based on the MAP adaptation technique [58]. Then for the target data, an equivalent and most confusing set of data is selected from the impostor set by the cohort selection component for MVE training. Finally, the MVE training component generates the MVE trained target and anti-target model by directly minimizing a combination of the WMDEs and WFAEs. We elaborate the algorithms and procedure in Section 5.1, 5.2, 5.3and 5.4.

5.1. Speaker-Independent (SI) Model Training

In the training stage, an SI ergodic HMM, also called the UBM, for use as the seed model for later adaptation is trained. The parameters of this HMM are estimated by the *Baum-Welch* re-estimation algorithm after having been initialized with the K-means clustering algorithm.

Let $\gamma_j(t)$ denote the occupation probability of being in state j of the ergodic HMM at time t which can be calculated efficiently using the Forward-Backward algorithm [63]. The above-mentioned short-time requirement in sequential training implies that $\gamma_j(t)$ be accumulated differently from the conventional utterance-based training approach. This is because each test in AVA involves a voice segment within a test window of duration, $N_w \delta_f$, and this condition should be matched during training. Therefore, we modify the accumulation of $\gamma_j(t)$ as follows.

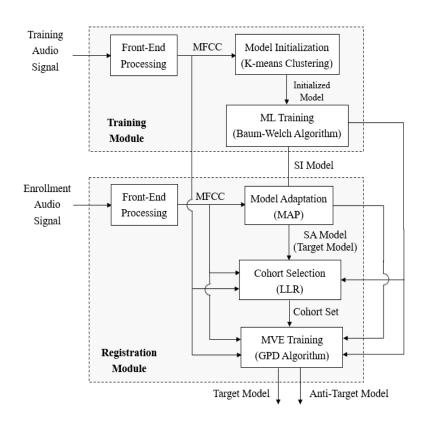


Figure 2: The components of the AVA training and registration stages.

Let us denote an entire training utterance by $X = \{x_1, \ldots, x_T\}$, where T is the number of frames within the training utterance. $X_{t_a,t_b} = \{x_{t_a}, \ldots, x_{t_b}\}$ is the speech segment extracted from X, where t_a and t_b are the start and end times, respectively, and $1 \le t_a \le t_b \le T$. Each X_{t_a,t_b} is used as a training token for *Baum-Welch* re-estimation as is elaborated above. Assume that the number of frames within each window is N_w and s_t is the state that frame x_t is aligned with at time t. In short-time sequential training, the occupation probability $\gamma_i^{short}(t)$ of being in state j at time t becomes

$$\gamma_j^{short}(t) = \frac{1}{N_w} \sum_{\tau=1}^{N_w} P(s_t = j | X_{t+\tau - N_w + 1, t+\tau}),$$
(2)

$$= \frac{1}{N_w} \sum_{\tau=1}^{N_w} \frac{P(X_{t+\tau-N_w+1,t+\tau}|s_t=j)P(s_t=j)}{P(X_{t+\tau-N_w+1,t+\tau})}.$$
 (3)

In Eq. (3), $\gamma_j^{short}(t)$ is calculated through the average likelihood of all the speech segments of window duration $N_w \delta_f$ which include the frame \boldsymbol{x}_t .

For the conventional utterance-based training, the state occupation is

$$\gamma_j^{conv}(t) = P(s_t = j | X_{1,T}), \tag{4}$$

$$=\frac{P(X_{1,T}|s_t=j)P(s_t=j)}{P(X_{1,T})}.$$
(5)

In Eq. (5) $\gamma_j^{conv}(t)$ is computed through the likelihood of the entire utterance X, which is much longer than the window duration. Each term of the summation in Eq (3) falls back to the conventional utterance-based state occupation probability in Eq (5) when $N_w = T$ and $\tau = T - t$ because the window covers the duration of the entire utterance. In other words, $\gamma_j^{short}(t)$ is affected by the statistics of the window-duration speech segment which contains frame \boldsymbol{x}_t while $\gamma_j^{conv}(t)$ is affected by the entire training utterance even when only a small portion of the utterance is correlated with \boldsymbol{x}_t statistics.

After obtaining the occupation probability, we update the HMM parameters with the average of the window-wise sufficient statistics weighted by $\gamma^{short}(t)$ in a standard way.

5.2. Model Adaptation

When a registration procedure is initiated, the SI model is assumed to have been well-trained as described in Section 5.1. As the first step of registration, the model adaptation component in Fig. 2 adapts the SI model to the new registration data of the authorized target speaker using MAP estimation.

Assuming speech segment $X = \{x_1, \ldots, x_T\}$ within a sliding window from a registered user to be a training token for MAP adaptation, the likelihood of X given HMM with J states and parameter $\lambda = \{\pi_j, a_{ij}, \theta_j\}_{i,j=1}^J$ is

$$p(X|\lambda) = \sum_{\boldsymbol{s}} \pi_{s_0} \prod_{t=1}^{T} a_{s_{t-1}s_t} \sum_{m=1}^{K} w_{s_t m} \mathcal{N}(\boldsymbol{x}_t | \boldsymbol{\mu}_{s_t m}, \boldsymbol{\Sigma}_{s_t m})$$
(6)

where $s = \{s_1, \ldots, s_T\}$ is the unobserved state sequence, π_j is the initial probability of state j, a_{ij} is the transition probability from state i to state j, $\theta_j = \{w_{jk}, \boldsymbol{\mu}_{jk}, \boldsymbol{\Sigma}_{jk}\}, k = 1, \ldots, K$, where $w_{jk}, \boldsymbol{\mu}_{jk}, \boldsymbol{\Sigma}_{jk}$ are the weight, mean vector and covariance matrix, respectively, for the k th component of the Gaussian mixture which is the probability output of state j. The MAP estimate θ_{MAP} is aimed at maximizing the posterior probability denoted as $f(\lambda|X)$, i.e.,

$$\theta_{MAP} = \arg\max_{\lambda} f(\lambda|X) = \arg\max_{\lambda} p(X|\lambda)g(\lambda)$$
(7)

where $g(\lambda)$ is the prior distribution of λ .

The MAP estimate is obtained as follows. The probability of being in state j at time t with the kth mixture component accounting for x_t is

$$\gamma_{j,k}(t) = \gamma_j(t) \frac{w_{jk} \mathcal{N}(\boldsymbol{x}_t | \boldsymbol{\mu}_{jk}, \boldsymbol{\Sigma}_{jk})}{\sum_{m=1}^{K} w_{jm} \mathcal{N}(\boldsymbol{x}_t | \boldsymbol{\mu}_{jm}, \boldsymbol{\Sigma}_{jm})}$$
(8)

For mixture k in state j, the occupation likelihood and the 1st and 2nd moment of the observed adaptation data can be estimated by

$$n_{jk} = \sum_{t=1}^{T} \gamma_{j,k}(t), \quad E[\boldsymbol{x}_t] = \frac{1}{n_{jk}} \sum_{t=1}^{T} \gamma_{j,k}(t) \boldsymbol{x}_t \tag{9}$$

$$E[\boldsymbol{x}_{t}\boldsymbol{x}_{t}^{\top}] = \frac{1}{n_{jk}} \sum_{t=1}^{T} \gamma_{j,k}(t) \boldsymbol{x}_{t} \boldsymbol{x}_{t}^{\top}$$
(10)

Thus, the MAP update formula for mixture k in state j of an HMM is

$$\hat{w}_{jk} = \alpha_{jk}^{w} \frac{n_{jk}}{T} + (1 - \alpha_{jk}^{w}) \bar{w}_{jk}$$
(11)

$$\hat{\boldsymbol{\mu}}_{jk} = \alpha_{jk}^m E[\boldsymbol{x}_t] + (1 - \alpha_{jk}^m) \bar{\boldsymbol{\mu}}_{jk}$$
(12)

$$\hat{\boldsymbol{\Sigma}}_{jk} = \alpha_{jk}^{v} E[\boldsymbol{x}_t \boldsymbol{x}_t^{\top}] + (1 - \alpha_{jk}^{v})(\bar{\boldsymbol{\Sigma}}_{jk} + \bar{\boldsymbol{\mu}}_{jk}^2) - \hat{\boldsymbol{\mu}}_{jk}^2$$
(13)

where $\{\bar{w}_{jk}, \bar{\mu}_{jk}, \bar{\Sigma}_{jk}\}, k = 1, \dots, K, j = 1, \dots, J$ are the mixture parameters of the SI HMM. The adaption coefficient $\alpha_{jk}^{\rho}, \rho \in \{w, m, v\}$ is defined for each mixture component in each state as $\alpha_{jk}^{\rho} = n_{jk}/(n_{jk} + \eta^{\rho})$ where η^{ρ} accounts for the weight of prior knowledge for ρ .

The MAP adaptation is performed during sequential training on each training token X. As is explained in Section 5.1, the MAP adapted model also characterizes the short-time statistics of the registration speech data since the statistic $\gamma_j(t)$ in Eq. (8) is accumulated through the likelihoods of the adaptation speech segments which have the same duration as the test window.

5.3. MVE Training

As registration stage, the MVE training is performed after the speaker model adaptation. The SA HMM and the SI HMM serve as the initial target and initial anti-target model, respectively, for the MVE training. In the MVE training component in Fig. 2, all parameters are optimized with the enrollment and training data, according to the criterion to minimize the total number of authentication errors (which is the total number of WMDEs and WFAEs) on the corpus.

Let us define the enrollment data of the target speaker as the target set D_0 , and define the training data excluding the speech of the target speaker as the impostor set D_1 . For a window-duration MVE training token X_n from either D_0 or D_1 , $g(X_n|\lambda_0)$ and $g(X_n|\lambda_1)$ denote the log-likelihoods of X_n given the target HMM with parameters λ_0 and the anti-target HMM with parameters λ_1 , respectively. The log-likelihoods are calculated by aligning X_n against the states of the target and the anti-target models using the *Viterbi* algorithm and are normalized with respect to the total number of frames T within the utterance X_n . As the training tokens are generated by sliding a window of size N_w frames every δ_f duration on the training utterance, the likelihood can be calculated more efficiently by modifying the *Viterbi* algorithm. Instead of resetting the trellis and initializing it anew each time we evaluate the log-likelihood of a new window of voice segment within the same utterance, we reset the trellis only at the beginning of a training utterance and let the trellis grow until the end of the utterance. The loglikelihood of an incoming window of voice segment is accumulated directly from the part of the fully grown trellis which starts from the very beginning of the utterance. This new implementation is equivalent to performing a partial traceback of the trellis structure within each sliding window so that

the consistency is maintained in training and testing based on short window of data. The partial traceback also speeds up the MVE training procedure by a factor of N_w .

To count the verification errors based on the log-likelihood of the tokens, the *misverification* measure is further defined for each class

$$d_0(X_n|\lambda_0,\lambda_1) = -g(X_n|\lambda_0) + g(X_n|\lambda_1), \quad \text{if } X_n \in D_0, \tag{14}$$

$$d_1(X_n|\lambda_0,\lambda_1) = g(X_n|\lambda_0) - g(X_n|\lambda_1), \quad \text{if } X_n \in D_1.$$
(15)

The two types of verification errors, WMDE and WFAE, can be approximated as l_0 and l_1 , respectively, by embedding the two misverification measures into smooth loss functions below

$$l_0(X_n|\lambda_0,\lambda_1) = \frac{A_0}{1 + \exp\left[-d_0(X_n|\lambda_0,\lambda_1)\right]}, \quad \text{if } X_n \in D_0,$$
(16)

$$l_1(X_n|\lambda_0,\lambda_1) = \frac{A_1}{1 + \exp\left[-d_1(X_n|\lambda_0,\lambda_1)\right]}, \quad \text{if } X_n \in D_0,$$
(17)

where the weights A_0 and A_1 emphasize the respective error types.

Finally, we obtain the MVE loss as an approximation of the total number of verification errors on the training and enrollment corpus as follows.

$$L(\lambda_0, \lambda_1) = \sum_{X_n \in D_0} l_0(X_n | \lambda_0, \lambda_1) + \sum_{X_n \in D_1} l_1(X_n | \lambda_0, \lambda_1)$$
(18)

In Eq. (18), the total number of verification errors are expressed as a continuous and differentiable function of the model parameters, and hence, can be minimized with respect to all parameters by using the generalized probabilistic descent (GPD) algorithm [64].

In the short-time sequential training framework, each X_n is a speech segment sequentially extracted from the training utterance via a sliding window. The likelihoods of the speech segments are computed with the same duration as the test window and then utilized to calculate the gradient and the steps size of GPD update at each iteration. Therefore, a speaker model accurately matched to the testing condition is estimated through short-time sequential training.

5.4. Cohort Selection

From Eqs. (14), (15), (16) and (17), we notice that an MVE training frame from the target speaker updates the model such that the WMDE decreases and a training token from the impostor speaker updates the model such that the WFAE decreases. The impostor speaker can be any speaker other than the target speaker and the number of data tokens from the impostors in the database will obviously be greater than the number of tokens of the target speaker. Since we choose WEER as the performance indicator, we need a balanced data set of target and impostor speech. Therefore, to maintain a balance in the amount of target and impostor data without sacrificing the discriminability between the two, we pick from the impostor set D_1 a most confusing set of data for use in MVE training for each target speaker. This selected set is called the *cohort set*.

In the cohort selection component of Fig. 2, a screening test is run with the MAP adapted target model and the SI model to select possible cohort impostor set for MVE training. A log-likelihood ratio (LLR) is computed for each window-duration segment of the impostor data D_1 using Eq. (6), where the log-likelihoods are calculated efficiently through the modified *Viterbi* algorithm described in Section 5.3. We further rank the segments by their LLRs in descending order and pick the top r speech segments as the cohort set for subsequent MVE training, where r is the number of segments in the target dataset. This does not affect the overall performance as the speech segments with lower LLRs naturally contribute less to the gradient in GPD optimization (see Eqs. (14), (15), (16), (17) and (18)). With cohort selection, D_1 in Eq. (18) becomes the cohort set and the following MVE training is performed in the same way as described in Section 5.3. Cohort selection proves useful in reducing the time needed to train the speaker models with MVE as it reduces the data that the MVE algorithm needs to process.

6. Short-Time Sequential Testing

In the authentication stage of AVA, the system performs sequential testing (note: the sequential testing here is to be differentiated from the Wald's sequential test [65]) and makes decisions in real-time. The testing needs both the target and anti-target models for each registered speaker that are obtained after MVE training. During operation, the sequential testing procedure continuously takes a sliding window of speech frames, accumulates the log-likelihood with respect to both target and anti-model for the speaker, and then reports the LLR confidence scores periodically to the system. Fig. 3 shows the block diagram for short-time sequential testing. The LLR scores

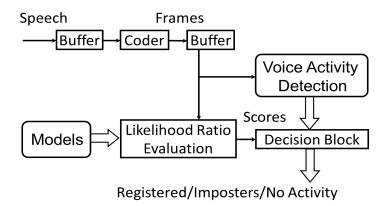


Figure 3: Diagram of the AVA authentication module.

are calculated using the following equations

$$\Gamma(X) = \log p(X|\lambda_0) - \log p(X|\lambda_1)$$
(19)

where $X = \{\boldsymbol{x}_1, \ldots, \boldsymbol{x}_T\}$ is a window of voice frames. λ_0 and λ_1 are the parameters of the target and anti-target models defined in , respectively. The likelihoods $p(X|\lambda_0)$ and $p(X|\lambda_1)$ are computed using Eq. (6) through the modified *Viterbi* algorithm described in Section 5.3.

As discussed, a speech signal inevitably contains silence gaps. These silence gaps do not contain any voice biometric information and need to be excluded from testing. We use a voice activity detector (VAD) to modulate the WEER results by ignoring the test scores from silent frames. We use the VAD algorithm suggested in the European Telecommunications Standards Institute (ETSI) Distributed Speech Recognition front-end [66]. The VAD makes a binary voice/silence decision for every frame. Each VAD decision is made based on the average log mel energy of its 80 neighboring frames. We ignore the speaker authentication decision for a given testing window if the corresponding anchor frame (the frame at the middle of window) is silent according to the VAD.

7. Experiments

For the performance evaluation in Sections 7.1, 7.2, and 7.3, we use the enrollment and test data in AVA dataset as is described in Section 3.

7.1. Performance with test window duration

Our first investigation focused on the trade-offs between the duration of the test window and the authentication performance. The duration of test window directly affects the system delay and the real-time requirement. We fix the duration of enrollment data at an average of 240 s per speaker, but vary the duration of the test speech segment from $N_w \delta_f = 0.1$ s to 5.01 s corresponding to $N_w = 1, \ldots, 501$ frames. We select part of the Harvard sentence set for use as the testing data for each speaker. Two Harvard sentences are randomly selected for each speaker for the window durations from 0.1 s to 1.01 s, while 4 Harvard sentences are selected for 2 s and 5 s testing windows. Fig. 4 shows the baseline WEER for each window duration. We note that the WEER based on just 0.1 s of test data is quite poor at approximately 24%, but it improves as we increase the duration of the data for each decision epoch.

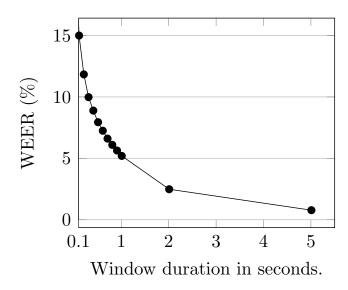


Figure 4: The WEER as a function of the duration of the decision window. The WEER values are based on the MAP adapted model as the target model and the SI model as the anti-target model with 1 state and 128 mixtures.

As expected, the WEER performance monotonically decreases with the duration of the test data. Furthermore, a knee point can be observed at around 1 s, which can serve as a designing parameter to meet the real time requirement. We also note that the WEER with 5 s of sequential test data is

0.78%. This is guite low and in need of careful considerations as it may incorrectly imply that the system would perform flawlessly if the test window is sufficiently large. In our evaluation, we perform a test evaluation on each successive window of data which comes from the same utterance. For example, a 10 s long utterance will produce nearly 1000 test decisions; in the conventional utterance-based evaluation, it would have been just one test decision. This gives rise to the issue of statistical significance in the error probability estimate for the talker verification performance. It is fair to note that in the conventional utterance-based evaluation, the evaluation sample size tends to be rather limited, which weakens the statistical significance of the test result, while in the new window-based evaluation, the test sample size makes the error probability estimate more statistically trustworthy but it contains a sampling bias as the tests are performed on successive data windows that are not independent. This contrastive consideration, while interesting, does not affect the determination of the trade-off here. We thus choose 1 s as the nominal duration of the test data window, used in subsequent evaluations.

7.2. Performance as a function of model configuration

We fix the duration of the enrollment data at an average of 240 s per speaker and randomly select 2 or 4 Harvard sentences for each speaker as the test set when the test window duration is 1.01 s or 2.01 s. With 25 speakers in total, more than 25,000 or 35,000 trials are generated from the 50 Harvard sentences or 100 Harvard sentences by sliding the test window. In Table 2, we provide the performance evaluations for the average WEER (after VAD modulation) with a 1.01 second decision window duration over the various model configurations and two algorithms, MAP and MVE (the number in bold means the best performance in the column). We notice that the average WEER for MAP adapted models is 4.10% while MVE training decreases the absolute WEER to 3.00%, on average. Depending on the complexity of the model and the algorithm, the WEER ranges between 2.6-4.5%. The models with one state represented by 1024 Gaussian mixtures achieves the best performance. Table 3 shows the evaluation results with VAD for different configurations with the decision window durations set at 2.01 seconds.

7.3. Performance with enrollment data duration

It is desirable to use as little enrollment data as possible while maintaining a similar performance as in Table 2. In the following, we evaluate our system on the minimum amount of enrollment voice data necessary to achieve an

Number of States	Number of Mixtures	MAP WEER (%)	MVE WEER (%)
1	128	4.51	3.17
8	16	4.50	3.21
1	256	4.13	2.89
16	16	4.14	2.96
1	512	3.76	2.85
32	16	3.97	3.04
1	1024	3.56	2.66
32	32	4.22	3.22
Avera	age	4.10	3.00

Table 2: WEER performance under different HMM model configurations after VAD. The decision window duration is 1.01 seconds. The enrollment utterance is 240 seconds long on average for each speaker (full enrollment data).

Table 3: WEER performance under different HMM model configurations after VAD. The decision window duration is 2.01 seconds. The enrollment utterance is 240 seconds long on average for each speaker (full enrollment data).

		/		
Number of States	Number of Mixtures	MAP WEER (%)	MVE WEER (%)	
1	128	2.10	1.55	
8	16	2.15	1.45	
1	256	2.06	1.25	
16	16	2.04	1.20	
1	512	2.07	1.29	
32	16	1.97	1.12	
1	1024	2.31	1.87	
32	32	2.26	1.39	
Avera	age	2.12	1.39	

acceptable performance which bears directly on the time it takes for a talker to register for AVA for the first time.

In Table 5 and 4, we use 180 and 105 seconds of enrollment voice data, respectively. Two Harvard sentences from each speaker are selected to form the test set. With 25 speakers in total, more than 25,000 trials are generated from the 50 Harvard sentences by sliding a test window with a duration of 1.01 s. When we compare the results in Table 4 with the results in Table 2, where the average enrollment data duration is 240 seconds, we notice that using 25% less enrollment data reduces the MVE performance to an average WEER of 4.64% from 3.00%. Similarly, in Table 5 we are using 56% less enrollment voice data than in Table 2 which reduces the average WEER performance with MVE to 6.31%. In the case of reduced enrollment voice data, the degradations may still be acceptable as the WEER stays in the vicinity of 5-6%.

decision window duration is 1.01 seconds. The enrollment utterance is 180 seconds						
long for each speaker.						
_	Number of States	Number of Mixtures	MAP WEER $(\%)$	MVE WEER (%)		

Table 4: WEER performance under different HMM model configurations after VAD. The

States	Mixtures	MAP WEER (%)	MVE WEER (%)
1	128	5.56	4.65
8	16	5.38	5.03
1	256	4.81	4.51
16	16	4.55	4.44
1	512	5.15	4.72
32	16	4.59	4.31
1	1024	5.02	4.72
32	32	5.11	4.71
Avera	age	5.02	4.64

7.4. Performance of conventional speaker verification using AVA real-time decisions

In the scenario of conventional speaker verification, each test utterance is assumed to include the speech of only speaker with a claimed identity. A decision is made on the speaker identity by comparing a threshold with the log-likelihood score of the entire test utterance given the claimed speaker

nber of tates	Number of Mixtures	MAP WEER (%)	MVE WEER (%)
 1	128	6.85	6.15
8	16	6.56	6.49
 1	256	6.40	5.94
16	16	6.27	5.76
 1	512	6.73	6.53
32	16	6.51	5.83
 1	1024	7.81	7.54
 32	32	7.76	6.21
 Avera	age	6.86	6.31

Table 5: WEER performance under different HMM model configurations after VAD. The decision window duration is 1.01 seconds. The **enrollment utterance is 105 seconds long** for each speaker.

model, while in the case of AVA, a decision needs to be made on each shortduration test window in real-time because the test utterance may undergo change of speaker at any time instant.

Here, we are interested in exploring the performance of the windowbased modeling and testing scheme of AVA in a conventional utterance-based speaker verification task. Under the assumption that each utterance is spoken by a single talker, we form the verification decision for the entire utterance by instituting a majority vote from the AVA short-time window-based decision sequence. Specifically, for a test utterance of duration T, if more than $\lfloor T/\delta_f \rfloor/2$ of the decisions for the window-based tests are "true speaker (impostor)", the final decision for this utterance will be "true speaker (impostor)". With the utterance-level ground truth, EER can be computed in the way as described in Section 2.3 by varying the threshold.

With the AVA real-time decisions in Section 7.2, an EER of 0.00% is achieved under all HMM configurations for the utterance-based conventional speaker verification task using the AVA database.

7.5. Statistical validation of performance

Cross validation is an effective statistical method to test the generalizability of a model to new or unseen data [67]. In the text-independent real-time speaker verification task, in which the data is randomly divided into roughly equal K subsets and for each validation trial, one of the K subsets is used as the testing set while the rest of the K-1 subsets are put together to form a

Table 6: Average WEERs with 95% CR for the model configuration shown with 5 runs each of the 3-fold validation of the MAP and MVE algorithms on the AVA database. All results include VAD decision modulation. The testing window duration is set at 1.01 second.

_	Number of	Number of	Average MAP	Average MVE
_	States	Mixtures	WEER \pm CR(%)	WEER \pm CR (%)
_	1	512	2.42 ± 0.09	2.01 ± 0.12
_	32	16	2.29 ± 0.11	1.79 ± 0.12

enrollment set. The enrollment set is fit to a model and predictions are made on the testing data based on the trained model. In each round, the validation is repeated K times and results are then averaged over the K validation trials or folds.

To ascertain the statistical significance of the obtained performance, we use K-fold cross validation to systematically check the accuracy of the speaker models for unseen data. We set K=3 to keep the duration of the enrollment set for each speaker to 240 seconds, on average, which makes the results comparable with the evaluations in Section 7.2. We run 5 rounds of the 3-fold cross validation and average over the results for the folds and rounds. The results are shown in Table 6, in which we give the average WEER of the rounds and the 95% confidence range (CR) to indicate the variation of the WEER. We notice that the CR for the MAP algorithm are smaller than for MVE algorithm.

Furthermore, when comparing the results in Table 6 with the results in Table 2, we notice that the WEER is less than that achieved for the same model. This is because the enrollment and testing datasets, in contrast to the evaluations done in the preceding section, are more matched in terms of the material, despite being selected randomly. As is mentioned in Section 7, the dataset for each speaker consists of four parts: rainbow passage, 8 repeated pass-phrases, Harvard sentences and digit pairs. For 3-fold validation, we randomly select roughly a third of the utterances from each part, combine them to be the testing set and use the rest two-third as the enrollment set. This means that some of the repeated pass-phrase utterances will be shared between the enrollment and test sets. A similar sharing may occur for the digit pairs. Thus, a lower WEER is obtained in this case.

7.6. Performance evaluation on NIST SRE

The NIST SRE Training and Test Sets are widely used to evaluate the performance of speaker verification systems. In NIST SRE, the decisions are made on each test utterance based on the speaker models trained with the provided training data and the performance is evaluated with respect to the ground truth. We notice that cross-talk components exist in these datasets, i.e., even though a test utterance is labeled as coming from a certain speaker in the label, some portion of the utterance is actually from another speaker (e.g., see 2001 NIST SRE). Although these crosstalk components may not substantially affect the performance evaluation designed for NIST's utterance-based authentication, it does not suit the evaluation of the real-time, window-based AVA system as the real identity of each sliding window of the speech signal is not known. To verify the effectiveness our method on large and publicly available datasets, we sift out the cross-talk components in NIST SRE 2001 dataset [68] and evaluate the performance of AVA using both i-vector and the proposed method with the remaining speech signal.

In NIST SRE 2001, there are 100 female target speakers and 74 male target speakers with around 2 minutes of enrollment data for each speaker. In addition, there are 2038 test segments, each of which has a duration varying between 15 to 45 seconds. Each test segment will be evaluated against 11 hypothesized speakers of the same gender as the target speaker. One of the 11 hypothesized speakers is the true speaker present in the test segment and rest of them are impostors.

Since the cross-talk components in NIST SRE 2001 has significantly lower energy per frame than the speech signal from the target speaker, a decision of "cross-talk" is made for a speech frame if its log mel energy is below a certain threshold. The decision for each window of frames is then made by taking the consensus of the threshold decisions within that window. The windows labeled as "cross-talk" are eliminated in both the enrollment and test utterances and ignored in the experiments. After sifting, we kept about 75% of windows in the enrollment data and 95% of windows in the test data.

We first evaluated the i-vector technique in both the utterance-based conventional speaker verification task and the AVA task in exactly the same way as described in Section 4. The WEER results with respect to the number of mixtures are listed below.

We then apply the proposed training and testing method described in Sections 5 and 6 to the AVA task on NIST SRE 2001 and obtain the WEER

Table 7: WEER (%) of AVA and EER (%) of conventional speaker verification (SV) using i-vector on NIST SRE 2001 dataset with different UBM-GMM configurations. The decision window duration for AVA is 1.01 seconds.

Number of Mixtures	AVA WEER (%)	SV EER $(\%)$
64	28.02	7.51
128	26.96	6.67
256	26.53	7.26
512	26.74	7.90
1024	27.66	8.44

results below. We also compare the performance difference between MAP and MVE training.

Table 8: WEER (%) of AVA using MAP and MVE on NIST SRE 2001 with different HMM model configurations. The decision window duration is 1.01 seconds.

Number of States	Number of Mixtures	MAP WEER (%)	MVE WEER (%)
1	128	24.29	23.67
8	16	24.07	23.54
1	256	24.12	23.55
16	16	23.66	22.91
1	512	24.27	23.34
32	16	23.55	22.65
1	1024	24.55	23.63
32	32	23.73	22.77

By comparing Tables 7 and 8, we see that the proposed method achieves 3.88% absolute gain over i-vector for the AVA task when the window duration is 1.01s. For the conditional speaker verification, our i-vector based system achieves 6.67% EER, which is 1.61 % absolutely better than the UBM-GMM baseline EER 8.28 % reported in [69] on NIST 2001 SRE.

As a cross reference, for conventional speaker verification task, the i-vector achieves 6.02%-7.07% and 4.77%-5.15% EERs for the male and female parts, respectively, of telephone data in the core condition of NIST SRE 2008 [70] (the condition most similar to NIST SRE 2001); it achieves an EER of 22.01% on NIST SRE 2008 core condition when the test utterances are truncated to 2 seconds [51].

The EER performance gain over i-vector on NIST SRE justifies the generalizability of the proposed method to the standard public datasets with large amount of speakers for the AVA task.

8. Conclusions

We present an ensemble of techniques that enable the active voice authentication. The difference between AVA and traditional speaker verification is significant: AVA makes a decision on the speaker identity at every time instant while the latter task makes a one-time decision on the speaker identity after the entire test utterance is obtained. Therefore, the major challenges for the AVA task is to train accurate speaker models using minimal amount of data for active and continuous identity authentication with very short test signals.

We first show that the i-vector technique is not suitable for the AVA task since the performance degrades sharply as the duration of the test segment becomes extremely short. In our AVA system, these challenging requirements are satisfied by matching the training and testing condition, adapting the SI model to the data of each individual speaker using MAP and MVE training. We perform sequential testing with the MVE trained model. In our offline evaluation of the system on the database we recorded, the system achieves 3-4% average WEER when the testing window duration is just 1 second, which is far beyond human capabilities. Statistical validation is conducted via K-fold cross validation.

From the experimental results, the WEER performance does not change too much when the total number of mixtures goes beyond 512. We use the model configuration with 1 state and 512 mixtures as it provides an acceptable trade-off between the training time of the algorithm and the WEER performance. We show that the proposed approach can be generalized to a standard public databases with large amount of speakers by showing that the proposed methods outperforms i-vector approach by 3.8% absolute on NIST SRE 2001.

We decided to use about 180 seconds of voice data to train the model for a new user. We consider this amount of enrollment data to be acceptable without inducing the fatigue factor on the part of the user. It gives a good WEER performance at 4-5%. More enrollment data will further reduce the WEER although at the expense of the registering user's time. MVE provides an average performance improvement from 0.5-1% but requires much more training time. The total time for user registration is 6-10 minutes.

We select the 1.01 s window duration for the demonstration system as it provides a reasonable WEER of approximately 5% for the configuration of the HMM model and the decision latency remains within the acceptable near real-time requirement. Using a longer duration window provides a better performance but produces noticeable delays in decision.

The current version of the voice authentication system assumes operation in a low-noise environment, which means its performance will be best in an indoor office locale. The model that the system builds for the user can account for some minor environmental variations but it does not take voice variability of a speaker, e.g., the Lombard effects, into account. A change in the audio path, e.g., if an external microphone is used, may require rebuilding the user model and/or the SI model. More research is needed to improve these aspects of the demonstration system.

Currently, prevalent automatic voice assistants such as Google Home and Amazon Alexa are equipped with an authentication system at the front end to verify users' identities based on their pronunciation of a fixed wake word. In the future, we will explore the optimal way that an AVA can work together with the speaker verification system after a user has obtained his/her access. We will also investigate the methods to combine the AVA and the initial one-time speaker verification scores to provide more reliable continuous monitoring of real-time identities.

Acknowledgement

The authors would like to thank Chao Weng and Antonio Moreno-Daniel for their help on the AVA system.

This work was supported by Defense Advanced Research Projects Agency (DARPA) under the Active Authentication program with Li Creative Technologies as the primary contractor and Georgia Tech the sole subcontractor. The term "active voice authentication" (AVA) was used by Li Creative Technologies in the title of the DARPA supported project.

References

References

- Anil Jain, Lin Hong, and Sharath Pankanti. Biometric identification. Commun. ACM, 43(2):90–98, February 2000.
- [2] W. Zhao, R. Chellappa, P. J. Phillips, and A. Rosenfeld. Face recognition: A literature survey. ACM Comput. Surv., 35(4):399–458, December 2003.
- J. Daugman. How iris recognition works. *IEEE Transactions on Circuits* and Systems for Video Technology, 14(1):21–30, Jan 2004.
- [4] T. Charles Clancy, Negar Kiyavash, and Dennis J. Lin. Secure smartcardbased fingerprint authentication. In *Proceedings of the 2003 ACM SIGMM Workshop on Biometrics Methods and Applications*, WBMA '03, pages 45–52, New York, NY, USA, 2003. ACM.
- [5] Zhong Meng and Biing-Hwang Juang. Statistical modeling of speaker's voice with temporal co-location for active voice authentication. In *IN*-*TERSPEECH*, 2016.
- [6] Ajay Kumar, David Wong, Helen Shen, and Anil Jain. Personal verification using palmprint and hand geometry biometric. In Audioand Video-Based Biometric Person Authentication, pages 1060–1060. Springer, 2003.
- [7] Ivan Martinovic, Kasper Rasmussen, Marc Roeschlin, and Gene Tsudik. Authentication using pulse-response biometrics. *Commun. ACM*, 60(2):108–115, January 2017.
- [8] Mohammad Omar Derawi, Claudia Nickel, Patrick Bours, and Christoph Busch. Unobtrusive user-authentication on mobile phones using biometric gait recognition. In 2010 Sixth International Conference on IIH-MSP, pages 306–311. IEEE, 2010.
- Claus Vielhauer. Biometric user authentication for IT security: from fundamentals to handwriting, volume 18. Springer Science & Business Media, 2005.

- [10] Xuan Wang, Fangxia Guo, and Jian-Feng Ma. User authentication via keystroke dynamics based on difference subspace and slope correlation degree. *Digital Signal Processing*, 22(5):707–712, 2012.
- [11] Matthew B Hoy. Alexa, siri, cortana, and more: an introduction to voice assistants. *Medical reference services quarterly*, 37(1):81–88, 2018.
- [12] Gustavo López, Luis Quesada, and Luis A Guerrero. Alexa vs. siri vs. cortana vs. google assistant: a comparison of speech-based natural user interfaces. In *International Conference on Applied Human Factors and Ergonomics*, pages 241–250. Springer, 2017.
- [13] Huan Feng, Kassem Fawaz, and Kang G Shin. Continuous authentication for voice assistants. In Proceedings of the 23rd Annual International Conference on Mobile Computing and Networking, pages 343–355. ACM, 2017.
- [14] Ge Peng, Gang Zhou, David T Nguyen, Xin Qi, Qing Yang, and Shuangquan Wang. Continuous authentication with touch behavioral biometrics and voice on wearable glasses. *IEEE Transactions on Human-Machine Systems*, 47(3):404–416, 2017.
- [15] Gianni Fenu, Mirko Marras, and Ludovico Boratto. A multi-biometric system for continuous student authentication in e-learning platforms. *Pattern Recognition Letters*, 2017.
- [16] J. Dubnowski, R.W. Schafer, and L. Rabiner. Real-time digital hardware pitch detector. Acoustics, Speech and Signal Processing, IEEE Transactions on, 24(1):2–8, Feb 1976.
- [17] Ronald W. Schafer and Lawrence R. Rabiner. System for automatic formant analysis of voiced speech. *The Journal of the Acoustical Society* of America, 47(2B):634–648, 1970.
- [18] B. S. Atal and Suzanne L. Hanauer. Speech analysis and synthesis by linear prediction of the speech wave. *The Journal of the Acoustical Society of America*, 50(2B):637–655, 1971.
- [19] J. Markel, B. Oshika, and Jr. Gray, A. Long-term feature averaging for speaker recognition. Acoustics, Speech and Signal Processing, IEEE Transactions on, 25(4):330–337, Aug 1977.

- [20] T. Matsui and S. Furui. Comparison of text-independent speaker recognition methods using VQ-distortion and discrete/continuous HMM's. *IEEE Transactions on Speech and Audio Processing*, 2(3):456–459, Jul 1994.
- [21] Achintya Kr Sarkar and Zheng-Hua Tan. Text dependent speaker verification using un-supervised HMM-UBM and temporal GMM-UBM. *Proceedings of INTERSPEECH*, 2016.
- [22] D.A. Reynolds and R.C. Rose. Robust text-independent speaker identification using Gaussian mixture speaker models. Speech and Audio Processing, IEEE Transactions on, 3(1):72–83, Jan 1995.
- [23] Douglas A. Reynolds, Thomas F. Quatieri, and Robert B. Dunn. Speaker verification using adapted Gaussian mixture models. *Digital Signal Processing*, 10(13):19 – 41, 2000.
- [24] A. E. Rosenberg, Olivier Siohan, and S. Parathasarathy. Speaker verification using minimum verification error training. In 1998 IEEE ICASSP, volume 1, pages 105–108, May 1998.
- [25] Chi-Shi Liu, Chin-Hui Lee, Wu Chou, Biing-Hwang Juang, and Aaron E Rosenberg. A study on minimum error discriminative training for speaker recognition. *The Journal of the Acoustical Society of America*, 97(1):637–648, 1995.
- [26] Pongtep Angkititrakul and John HL Hansen. Discriminative in-set/outof-set speaker recognition. *IEEE Transactions on Audio, Speech, and Language Processing*, 15(2):498–508, 2007.
- [27] Biing-Hwang Juang and S. Katagiri. Discriminative learning for minimum error classification. Signal Processing, IEEE Transactions on, 40(12):3043–3054, Dec 1992.
- [28] W. M. Campbell, D. E. Sturim, D. A. Reynolds, and A. Solomonoff. SVM based speaker verification using a GMM supervector kernel and NAP variability compensation. In 2006 IEEE ICASSP, pages 97–100, 2006.

- [29] Andrew O. Hatch, Sachin Kajarekar, and Andreas Stolcke. Within-class covariance normalization for SVM-based speaker recognition. In *Proc.* of *ICSLP*, page 14711474, 2006.
- [30] P. Kenny, G. Boulianne, P. Ouellet, and P. Dumouchel. Joint factor analysis versus eigenchannels in speaker recognition. Audio, Speech, and Language Processing, IEEE Transactions on, 15(4):1435–1447, May 2007.
- [31] P. Kenny, G. Boulianne, and P. Dumouchel. Eigenvoice modeling with sparse training data. Speech and Audio Processing, IEEE Transactions on, 13(3):345–354, May 2005.
- [32] N. Dehak, P. Kenny, R. Dehak, P. Dumouchel, and P. Ouellet. Frontend factor analysis for speaker verification. Audio, Speech, and Language Processing, IEEE Transactions on, 19(4):788–798, May 2011.
- [33] Daniel Garcia-Romero and Carol Y Espy-Wilson. Analysis of i-vector length normalization in speaker recognition systems. In *Interspeech*, pages 249–252, 2011.
- [34] Ehsan Variani, Xin Lei, Erik McDermott, Ignacio Lopez-Moreno, and Javier Gonzalez-Dominguez. Deep neural networks for small footprint text-dependent speaker verification. In *ICASSP*, volume 14, pages 4052– 4056. Citeseer, 2014.
- [35] Georg Heigold, Ignacio Moreno, Samy Bengio, and Noam Shazeer. Endto-end text-dependent speaker verification. In Acoustics, Speech and Signal Processing (ICASSP), 2016 IEEE International Conference on, pages 5115–5119. IEEE, 2016.
- [36] Chao Li, Xiaokong Ma, Bing Jiang, Xiangang Li, Xuewei Zhang, Xiao Liu, Ying Cao, Ajay Kannan, and Zhenyao Zhu. Deep speaker: an end-to-end neural speaker embedding system. arXiv preprint arXiv:1705.02304, 2017.
- [37] FA Rezaur rahman Chowdhury, Quan Wang, Ignacio Lopez Moreno, and Li Wan. Attention-based models for text-dependent speaker verification. In 2018 IEEE International Conference on Acoustics, Speech and Signal Processing (ICASSP), pages 5359–5363. IEEE, 2018.

- [38] David Snyder, Daniel Garcia-Romero, Gregory Sell, Daniel Povey, and Sanjeev Khudanpur. X-vectors: Robust DNN embeddings for speaker recognition. *ICASSP 2018*, 2018.
- [39] I. Goodfellow, J. Pouget-Abadie, M. Mirza, et al. Generative adversarial nets. In *Proc. NIPS*, pages 2672–2680. 2014.
- [40] Y. Ganin and V. Lempitsky. Unsupervised domain adaptation by backpropagation. In Proc. ICML, 2015.
- [41] Sining Sun, Binbin Zhang, Lei Xie, and Yanning Zhang. An unsupervised deep domain adaptation approach for robust speech recognition. *Neurocomputing*, 257:79 – 87, 2017.
- [42] Z. Meng, Z. Chen, V. Mazalov, J. Li, and Y. Gong. Unsupervised adaptation with domain separation networks for robust speech recognition. In *Proc. ASRU*, 2017.
- [43] Yusuke Shinohara. Adversarial multi-task learning of deep neural networks for robust speech recognition. In *INTERSPEECH*, pages 2369– 2372, 2016.
- [44] Zhong Meng, Jinyu Li, Zhuo Chen, Yong Zhao, Vadim Mazalov, Yifan Gong, and Biing-Hwang Juang. Speaker-invariant training via adversarial learning. In *Proc. ICASSP*, 2018.
- [45] Zhong Meng, Jinyu Li, Yifan Gong, and Biing-Hwang Juang. Adversarial teacher-student learning for unsupervised domain adaptation. In *Proc. ICASSP*, pages 5949–5953. IEEE, 2018.
- [46] Geoffrey Hinton, Li Deng, Dong Yu, George E Dahl, Abdel-rahman Mohamed, Navdeep Jaitly, Andrew Senior, Vincent Vanhoucke, Patrick Nguyen, Tara N Sainath, et al. Deep neural networks for acoustic modeling in speech recognition: The shared views of four research groups. *IEEE Signal processing magazine*, 29(6):82–97, 2012.
- [47] Qing Wang, Wei Rao, Sining Sun, Leib Xie, Eng Siong Chng, and Haizhou Li. Unsupervised domain adaptation via domain adversarial training for speaker recognition. In 2018 IEEE International Conference on Acoustics, Speech and Signal Processing (ICASSP), pages 4889–4893. IEEE, 2018.

- [48] Zhong Meng, Yong Zhao, Jinyu Li, and Yifan Gong. Adversarial speaker verification. In Proc. ICASSP, 2019.
- [49] National Institute of Standards and Technology. Speaker recognition evaluation. http://www.itl.nist.gov/iad/mig/tests/spk/. [Accessed: 30-Sep-2014].
- [50] Ahilan Kanagasundaram, Robbie Vogt, David B Dean, Sridha Sridharan, and Michael W Mason. I-vector based speaker recognition on short utterances. In *INTERSPEECH*, pages 2341–2344, 2011.
- [51] Achintya Kumar Sarkar, Driss Matrouf, Pierre-Michel Bousquet, and Jean-François Bonastre. Study of the effect of i-vector modeling on short and mismatch utterance duration for speaker verification. In *IN-TERSPEECH*, 2012.
- [52] Arnab Poddar, Md Sahidullah, and Goutam Saha. Quality measures for speaker verification with short utterances. *Digital Signal Processing*, 88:66–79, 2019.
- [53] Waad Ben Kheder, Driss Matrouf, Moez Ajili, and Jean-François Bonastre. Probabilistic approach using joint long and short session i-vectors modeling to deal with short utterances for speaker recognition. *Inter*speech 2016, pages 1830–1834, 2016.
- [54] Giovanni Soldi, Simon Bozonnet, Federico Alegre, Christophe Beaugeant, and Nicholas Evans. Short-duration speaker modelling with phone adaptive training. In Odyssey: The Speaker and Language Recognition Workshop, pages 208–15, 2014.
- [55] Themos Stafylakis, Patrick Kenny, P Ouellet, J Perez, M Kockmann, and Pierre Dumouchel. Text-dependent speaker recognition using PLDA with uncertainty propagation. *matrix*, 500:1, 2013.
- [56] Patrick Kenny, Themos Stafylakis, Pierre Ouellet, Md Jahangir Alam, and Pierre Dumouchel. PLDA for speaker verification with utterances of arbitrary duration. In Acoustics, Speech and Signal Processing (ICASSP), 2013 IEEE International Conference on, pages 7649–7653. IEEE, 2013.

- [57] Lantian Li, Dong Wang, Chenhao Zhang, and Thomas Fang Zheng. Improving short utterance speaker recognition by modeling speech unit classes. *IEEE/ACM Transactions on Audio, Speech and Language Pro*cessing (TASLP), 24(6):1129–1139, 2016.
- [58] J. Gauvain and Chin-Hui Lee. Maximum a posteriori estimation for multivariate Gaussian mixture observations of Markov chains. Speech and Audio Processing, IEEE Transactions on, 2(2):291–298, Apr 1994.
- [59] Mark Przybocki and Alvin F Martin. NIST speaker recognition evaluation chronicles. In ODYSSEY04-The Speaker and Language Recognition Workshop, 2004.
- [60] G. Fairbanks. Voice and articulation drillbook. Harper & Brothers, 1940.
- [61] EH Rothauser. IEEE recommended practice for speech quality measurements. Audio and Electroacoustics, IEEE Transactions on, 17(3):225– 246, Sep 1969.
- [62] S. Davis and P. Mermelstein. Comparison of parametric representations for monosyllabic word recognition in continuously spoken sentences. Acoustics, Speech and Signal Processing, IEEE Transactions on, 28(4):357–366, Aug 1980.
- [63] L. Rabiner. A tutorial on hidden Markov models and selected applications in speech recognition. *Proceedings of the IEEE*, 77(2):257–286, Feb 1989.
- [64] S. Katagiri, Biing-Hwang Juang, and Chin-Hui Lee. Pattern recognition using a family of design algorithms based upon the generalized probabilistic descent method. *Proceedings of the IEEE*, 86(11):2345–2373, Nov 1998.
- [65] A. Wald. Sequential tests of statistical hypotheses. The Annals of Mathematical Statistics, 16(2):117–186, 1945.
- [66] Speech processing, transmission and quality aspects; distributed speech recognition; advanced front-end feature extraction algorithm; compression algorithms. Standard ETSI ES 202 050 V1.1.5 (2007-01), European Telecommunications Standards Institute, 2007.

- [67] S. Geisser. Predictive Inference. Chapman & Hall, 1993.
- [68] National Institute of Standards and Technology. The NIST year 2001 speaker recognition evaluation plan, 2000.
- [69] J. M. K. Kua, E. Ambikairajah, J. Epps, and R. Togneri. Speaker verification using sparse representation classification. In 2011 IEEE ICASSP, pages 4548–4551, May 2011.
- [70] Najim Dehak, Reda Dehak, Patrick Kenny, Niko Brümmer, Pierre Ouellet, and Pierre Dumouchel. Support vector machines versus fast scoring in the low-dimensional total variability space for speaker verification. In *Interspeech*, volume 9, pages 1559–1562, 2009.

Short Biographies

Zhong Meng received his Ph.D. degree from Georgia Institute of Technology in 2018. He is currently an Applied Scientist in Speech & Language Group at Microsoft Corporation. Before joining Microsoft, he worked at AT&T Labs Research, Mitsubishi Electric Research Labs and Microsoft Research as a Research Intern. He has been working on domain adaptation, end-to-end speech recognition, adversarial learning for robust speech recognition, speech enhancement and speaker verification, discriminative training, and multi-channel speech recognition. His adversarial domain adaptation work was nominated for the Best Paper Award at IEEE Automatic Speech Recognition and Understanding (ASRU) Workshop in 2017.

M. Umair Bin Altaf is a Senior Research Scientist at Pindrop Inc. He received a Ph.D. degree in Electrical and Computer Engineering from Georgia Institute of Technology, Atlanta, GA, USA in 2015. He has been with Avaya Labs and Broadcom Inc. as a Research Intern, working on robust speech recognition and speech coding. His research interests lie in the general area of audio signal processing with special focus on speech recognition, machine learning, and environmental sound representation.

Biing-Hwang (Fred) Juang is the Motorola Foundation Chair Professor and a Georgia Research Alliance Eminent Scholar at Georgia Institute of Technology. He received a Ph.D. degree from University of California, Santa Barbara and had conducted research at Bell Labs, including serving as Director of Acoustics and Speech Research. He joined Georgia Tech in 2002.

Prof. Juangs academic distinctions include: several best paper awards, IEEE Fellow, the Technical Achievement Award from the IEEE Signal Processing Society for contributions to the field of speech processing and communications, Bell Labs Fellow, member of the US National Academy of Engineering, Academician of Academia Sinica, the IEEE J.L. Flanagan Field Medal Award in Audio, Speech and Acoustics, and a Charter Fellow of the National Academy of Inventors.