Towards Model Checking Real-World Software-Defined Networks

(version with appendix)

Vasileios Klimis, George Parisis, and Bernhard Reus

University of Sussex, UK {v.klimis, g.parisis, bernhard}@sussex.ac.uk

Abstract. In software-defined networks (SDN), a controller program is in charge of deploying diverse network functionality across a large number of switches, but this comes at a great risk: deploying buggy controller code could result in network and service disruption and security loopholes. The automatic detection of bugs or, even better, verification of their absence is thus most desirable, yet the size of the network and the complexity of the controller makes this a challenging undertaking. In this paper, we propose MOCS, a highly expressive, optimised SDN model that allows capturing subtle real-world bugs, in a reasonable amount of time. This is achieved by (1) analysing the model for possible partial order reductions, (2) statically pre-computing packet equivalence classes and (3) indexing packets and rules that exist in the model. We demonstrate its superiority compared to the state of the art in terms of expressivity, by providing examples of realistic bugs that a prototype implementation of MOCS in UPPAAL caught, and performance/scalability, by running examples on various sizes of network topologies, highlighting the importance of our abstractions and optimisations.

Note: This is an extended version of our paper (with the same name), which appears in CAV 2020.

1 Introduction

Software-Defined Networking (SDN) [16] has brought about a paradigm shift in designing and operating computer networks. A logically centralised controller implements the control logic and 'programs' the data plane, which is defined by flow tables installed in network switches. SDN enables the rapid development of advanced and diverse network functionality; e.g. in designing next-generation inter-data centre traffic engineering [10], load balancing [19], firewalls [24], and Internet exchange points (IXPs) [15]. SDN has gained noticeable ground in the industry, with major vendors integrating OpenFlow [36], the de-facto SDN standard maintained by the Open Networking Forum, in their products. Operators deploy it at scale [27,37]. SDN presents a unique opportunity for innovation and rapid development of complex network services by enabling all players, not just vendors, to develop and deploy control and data plane functionality in networks. This comes at a great risk; deploying buggy code at the controller could result

in problematic flow entries at the data plane and, potentially, service disruption [13,18,48,46] and security loopholes [26,7]. Understanding and fixing such bugs is far from trivial, given the distributed and concurrent nature of computer networks and the complexity of the control plane [43].

With the advent of SDN, a large body of research on verifying network properties has emerged [32]. Static network analysis approaches [33,30,50,2,44,11] can only verify network properties on a given fixed network configuration but this may be changing very quickly (e.g. as in [1]). Another key limitation is the fact that they cannot reason about the controller program, which, itself, is responsible for the changes in the network configuration. Dynamic approaches, such as [31,39,49,23,29,47], are able to reason about network properties as changes happen (i.e. as flow entries in switches' flow tables are being added and deleted), but they cannot reason about the controller program either. As a result, when a property violation is detected, there is no straightforward way to fix the bug in the controller code, as these systems are oblivious of the running code. Identifying bugs in large and complex deployments can be extremely challenging.

Formal verification methods that include the controller code in the model of the network can solve this important problem. Symbolic execution methods, such as [45,8,11,28,14,5,12], evaluate programs using symbolic variables accumulating path-conditions along the way that then can be solved logically. However, they suffer from the path explosion problem caused by loops and function calls which means verification does not scale to larger controller programs (bug finding still works but is limited). Model checking SDNs is a promising area even though only few studies have been undertaken [28,3,8,42,34,35]. Networks and controller can be naturally modelled as transition systems. State explosion is always a problem but can be mitigated by using abstraction and optimisation techniques (i.e. partial order reductions). At the same time, modern model checkers [21,6,9,25,20] are very efficient.

NetSMC [28] uses a bespoke symbolic model checking algorithm for checking properties given a subset of computation tree logic that allows quantification only over all paths. As a result, this approach scales relatively well, but the requirement that only one packet can travel through the network at any time is very restrictive and ignores race conditions. NICE [8] employs model checking but only looks at a limited amount of input packets that are extracted through symbolically executing the controller code. As a result, it is a bug-finding tool only. The authors in [42] propose a model checking approach that can deal with dynamic controller updates and an arbitrary number of packets but require manually inserted non-interference lemmas that constrain the set of packets that can appear in the network. This significantly limits its applicability in realistic network deployments. Kuai [34] overcomes this limitation by introducing model-specific partial order reductions (PORs) that result in pruning the state space by avoiding redundant explorations. However, it has limitations explained at the end of this section.

In this paper, we take a step further towards the full realisation of model checking real-world SDNs by introducing MOCS (MOdel Checking for Software

defined networks)¹, a highly expressive, optimised SDN model which we implemented in UPPAAL² [6]. MOCS, compared to the state of the art in model checking SDNs, can model network behaviour more realistically and verify larger deployments using fewer resources. The main contributions of this paper are:

Model Generality. The proposed network model is closer to the OpenFlow standard than previous models (e.g. [34]) to reflect commonly exhibited behaviour between the controller and network switches. More specifically, it allows for race conditions between control messages and includes a significant number of OpenFlow interactions, including barrier response messages. In our experimentation section, we present families of elusive bugs that can be efficiently captured by MOCS.

Model Checking Optimisations. To tackle the state explosion problem we propose context-dependent partial order reductions by considering the concrete control program and specification in question. We establish the soundness of the proposed optimisations. Moreover, we propose state representation optimisations, namely packet and rule indexing, identification of packet equivalence classes and bit packing, to improve performance. We evaluate the benefits from all proposed optimisations in §4.

Our model has been inspired by Kuai [34]. According to the contributions above, however, we consider MOCS to be a considerable improvement. We model more OpenFlow messages and interactions, enabling us to check for bugs that [34] cannot even express (see discussion in §4.2). Our context-dependent PORs systematically explore possibilities for optimisation. Our optimisation techniques still allow MOCS to run at least as efficiently as Kuai, often with even better performance.

2 Software-Defined Network Model

A key objective of our work is to enable the verification of network-wide properties in real-world SDNs. In order to fulfil this ambition, we present an extended network model to capture complex interactions between the SDN controller and the network. Below we describe the adopted network model, its state and transitions.

2.1 Formal Model Definition

The formal definition of the proposed SDN model is by means of an action-deterministic transition system. We parameterise the model by the underlying network topology λ and the controller program CP in use, as explained further below (§2.2).

¹ A release of MOCS is publicly available at https://tinyurl.com/y95qtv5k

² UPPAAL has been chosen as future plans include extending the model to timed actions like e.g. timeouts. Note that the model can be implemented in any model checker.

4

Definition 1. An SDN model is a 6-tuple $\mathcal{M}_{(\lambda,\mathsf{CP})} = (S, s_0, A, \hookrightarrow, AP, L)$, where S is the set of all states the SDN may enter, s_0 the initial state, A the set of actions which encode the events the network may engage in, $\hookrightarrow \subseteq S \times A \times S$ the transition relation describing which execution steps the system undergoes as it perform actions, AP a set of atomic propositions describing relevant state properties, and $L: S \to 2^{AP}$ is a labelling function, which relates to any state $s \in S$ a set $L(s) \in 2^{AP}$ of those atomic propositions that are true for s. Such an SDN model is composed of several smaller systems, which model network components (hosts, switches and the controller) that communicate via queues and, combined, give rise to the definition of \hookrightarrow . The states of an SDN transition system are 3-tuples (π, δ, γ) , where π represents the state of each host, δ the state of each switch, and γ the controller state. The components are explained in §2.2 and the transitions \hookrightarrow in §2.3.

Figure 1 illustrates a high-level view of OpenFlow interactions (left side), modelled actions and queues (right side).

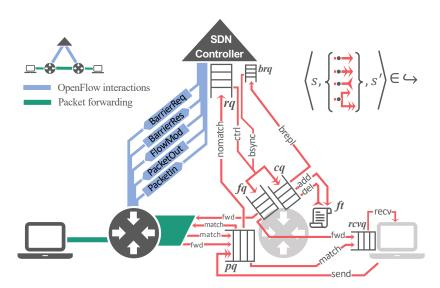


Fig. 1: A high-level view of OpenFlow interactions using OpenFlow specification terminology (left half) and the modelled actions (right half). A red solid-line arrow depicts an action which, when fired, (1) dequeues an item from the queue the arrow begins at, and (2) adds an item in the queue the arrowhead points to (or multiple items if the arrow is double-headed). Deleting an item from the target queue is denoted by a reverse arrowhead. A forked arrow denotes multiple targeted queues.

2.2 SDN Model Components

Throughout we will use the common 'dot-notation' ($_._$) to refer to components of composite gadgets (tuples), e.g. queues of switches, or parts of the state. We use obvious names for the projections functions like $s.\delta.sw.pq$ for the packet queue of the switch sw in state s. At times we will also use t_1 and t_2 for the first and second projection of tuple t.

Network Topology. A location (n, pt) is a pair of a node (host or switch) n and a port pt. We describe the network topology as a bijective function λ : $(Switches \cup Hosts) \times Ports \rightarrow (Switches \cup Hosts) \times Ports$ consisting of a set of directed edges $\langle (n, pt), (n', pt') \rangle$, where pt' is the input port of the switch or host n' that is connected to port pt at host or switch n. Hosts, Switches and Ports are the (finite) sets of all hosts, switches and ports in the network, respectively. The topology function is used when a packet needs to be forwarded in the network. The location of the next hop node is decided when a send, match or fwd action (all defined further below) is fired. Every SDN model is w.r.t. a fixed topology λ that does not change.

Packets. Packets are modelled as finite bit vectors and transferred in the network by being stored to the queues of the various network components. A $packet \in Packets$ (the set of all packets that can appear in the network) contains bits describing the proof-relevant header information and its location loc.

Hosts. Each $host \in Hosts$, has a packet queue (rcvq) and a finite set of ports which are connected to ports of other switches. A host can send a packet to one or more switches it is connected to (send action in Figure 1) or receive a packet from its own rcvq (recv action in Figure 1). Sending occurs repeatedly in a non-deterministic fashion which we model implicitly via the $(0, \infty)$ abstraction at switches' packet queues, as discussed further below.

Switches. Each switch \in Switches, has a flow table (ft), a packet queue (pq), a control queue (cq), a forwarding queue (fq) and one or more ports, through which it is connected to other switches and/or hosts. A flow table $ft \subseteq Rules$ is a set of forwarding rules (with Rules being the set of all rules). Each one consists of a tuple (priority, pattern, ports), where priority $\in \mathbb{N}$ determines the priority of the rule over others, pattern is a proposition over the proof-relevant header of a packet, and ports is a subset of the switch's ports. Switches match packets in their packet queues against rules (i.e. their respective pattern) in their flow table (match action in Figure 1) and forward packets to a connected device (or final destination), accordingly. Packets that cannot be matched to any rule are sent to the controller's request queue (rq) (nomatch action in Figure 1); in OpenFlow, this is done by sending a PacketIn message. The forwarding queue fq stores packets forwarded by the controller in PacketOut messages. The control queue stores messages sent by the controller in FlowMod and BarrierReq messages. FlowMod messages contain instructions to add or delete rules from the flow table (that trigger add and del actions in Figure 1). BarrierReq messages contain barriers to synchronise the addition and removal of rules. MOCS conforms to the OpenFlow specifications and always execute instructions in an interleaved fashion obeying the ordering constraints imposed by barriers.

OpenFlow Controller. The controller is modelled as a finite state automaton embedded into the overall transition system. A controller program CP, as used to parametrise an SDN model, consists of (CS, pktIn, barrierIn). It uses its own local state $cs \in CS$, where CS is the finite set of control program states. Incoming PacketIn and BarrierRes messages from the SDN model are stored in separate queues (rq and brq, respectively) and trigger ctrl or bsync actions (see Figure 1) which are then processed by the controller program in its current state. The controller's corresponding handler, pktIn for PacketIn messages and barrierIn for BarrierRes messages, responds by potentially changing its local state and sending messages to a subset of Switches, as follows. A number of PacketOut messages - pairs of (pkt, ports) - can be sent to a subset of Switches. Such a message is stored in a switch's forward queue and instructs it to forward packet pkt along the ports ports. The controller may also send any number of FlowMod and BarrierReg messages to the control queue of any subset of Switches. A FlowMod message may contain an add or delete rule modification instruction. These are executed in an arbitrary order by switches, and barriers are used to synchronise their execution. Barriers are sent by the controller in BarrierReq messages. OpenFlow requires that a response message (BarrierRes) is sent to the controller by a switch when a barrier is consumed from its control queue so that the controller can synchronise subsequent actions. Our model includes a brepl action that models the sending of a BarrierRes message from a switch to the controller's barrier reply queue (brq), and a bsync action that enables the controller program to react to barrier responses.

Queues. All queues in the network are modelled as finite state. Packet queues pq for switches are modelled as multisets, and we adopt $(0, \infty)$ abstraction [40]; i.e. a packet is assumed to appear either zero or an arbitrary (unbounded) amount of times in the respective multiset. This means that once a packet has arrived at a switch or host, (infinitely) many other packets of the same kind repeatedly arrive at this switch or host. Switches' forwarding queues fq are, by contrast, modelled as sets, therefore if multiple identical packets are sent by the controller to a switch, only one will be stored in the queue and eventually forwarded by the switch. The controller's request rq and barrier reply queues brq are modelled as sets as well. Hosts' receive queues rcvq are also modelled as sets. Controller queues cq at switches are modelled as a finite sequence of sets of control messages (representing add and remove rule instructions), interleaved by any number of barriers. As the number of barriers that can appear at any execution is finite, this sequence is finite.

2.3 Guarded Transitions

Here we provide a detailed breakdown of the transition relation $s \stackrel{\alpha(\vec{a})}{\longleftrightarrow} s'$ for each action $\alpha(\vec{a}) \in A(s)$, where A(s) the set of all enabled actions in s in the proposed model (see Figure 1). Transitions are labelled by action names α with arguments \vec{a} . The transitions are only enabled in state s if s satisfies certain conditions called *guards* that can refer to the arguments \vec{a} . In guards, we make use of predicate bestmatch(sw, r, pkt) that expresses that r is the highest priority

rule in sw.ft that matches pkt's header. Below we list all possible actions with their respective guards.

send(h, pt, pkt). Guard: true. This transition models packets arriving in the network in a non-deterministic fashion. When it is executed, pkt is added to the packet queue of the network switch connected to the port pt of host h (or, formally, to $\lambda(h, pt)_1.pq$, where λ is the topology function described above). As described in §3.2, only relevant representatives of packets are actually sent by end-hosts. This transition is unguarded, therefore it is always enabled.

recv(h, pkt). Guard: $pkt \in h.rcvq$. This transition models hosts receiving (and removing) packets from the network and is enabled if pkt is in h's receive queue. match(sw, pkt, r). Guard: $pkt \in sw.pq \land r \in sw.ft \land bestmatch(sw, r, pkt)$. This transition models matching and forwarding packet pkt to zero or more next hop nodes (hosts and switches), as a result of highest priority matching of rule r with pkt. The packet is then copied to the packet queues of the connected hosts and/or switches, by applying the topology function to the port numbers in the matched rule; i.e. $\lambda(sw, pt)_1.pq, \forall pt \in r.ports$. Dropping packets is modelled by having a special 'drop' port that can be included in rules. The location of the forwarded packet(s) is updated with the respective destination (switch/host, port) pair; i.e. $\lambda(sw, pt)$. Due to the $(0, \infty)$ abstraction, the packet is not removed from sw.pq. nomatch(sw, pkt). Guard: $pkt \in sw.pq \land \nexists r \in sw.ft$. bestmatch(sw, r, pkt). This transition models forwarding a packet to the OpenFlow controller when a switch does not have a rule in its forwarding table that can be matched against the packet header. In this case, pkt is added to rq for processing. pkt is not removed from sw.pq due to the supported $(0, \infty)$ abstraction.

 $\operatorname{ctrl}(pkt,cs)$. Guard: $pkt \in \operatorname{controller}.rq$. This transition models the execution of the packet handler by the controller when packet pkt, that was previously sent by switch $pkt.loc_1$, is available in rq. The controller's packet handler function $pktIn(pkt.loc_1, pkt, cs)$ is executed which, in turn (i) reads the current controller state cs and changes it according to the controller program, (ii) adds a number of rules, interleaved with any number of barriers, into the cq of zero or more switches, and (iii) adds zero or more forwarding messages, each one including a packet along with a set of ports, to the fq of zero or more switches.

fwd(sw, pkt, ports). Guard: $(pkt, ports) \in sw.fq$. This transition models forwarding packet pkt that was previously sent by the controller to sw's forwarding queue sw.fq. In this case, pkt is removed from sw.fq (which is modelled as a set), and added to the pq of a number of network nodes (switches and/or hosts), as defined by the topology function $\lambda(sw, pt)_1.pq, \forall pt \in ports$. The location of the forwarded packet(s) is updated with the respective destination (switch/host, port) pair; i.e. $\lambda(n, pt)$.

FM(sw, r), where $FM \in \{add, del\}$. Guard: $(FM, r) \in head(sw.cq)$. These transitions model the addition and deletion, respectively, of a rule in the flow table of switch sw. They are enabled when one or more add and del control messages are in the set at the head of the switch's control queue. In this case, r is added to – or deleted from, respectively – sw.ft and the control message is deleted from the set at the head of cq. If the set at the head of cq becomes empty it is removed.

If then the next item in cq is a barrier, a brepl transition becomes enabled (see below).

brepl(sw, xid). Guard: b(xid) = head(sw.cq). This transition models a switch sending a barrier response message, upon consuming a barrier from the head of its control queue; i.e. if b(xid) is the head of sw.cq, where $xid \in \mathbb{N}$ is an identifier for the barrier set by the controller, b(xid) is removed and the barrier reply message br(sw, xid) is added to the controller's brq.

bsync(sw, xid, cs). Guard: $br(sw, xid) \in controller.brq$. This transition models the execution of the barrier response handler by the controller when a barrier response sent by switch sw is available in brq. In this case, br(sw, xid) is removed from the brq, and the controller's barrier handler barrierIn(sw, xid, cs) is executed which, in turn (i) reads the current controller state cs and changes it according to the controller program, (ii) adds a number of rules, interleaved with any number of barriers, into the cq of zero or more switches, and (iii) adds zero or more forwarding messages, each one including a packet along with a set of ports, to the fq of zero or more switches.

An example run. In Figure 2, we illustrate a sequence of MOCS transitions through a simple packet forwarding example. The run starts with a send transition; packet p is copied to the packet queue of the switch in black. Initially, switches' flow tables are empty, therefore p is copied to the controller's request queue (nomatch transition); note that p remains in the packet queue of the switch in black due to the $(0, \infty)$ abstraction. The controller's packet handler is then called (ctrl transition) and, as a result, (1) p is copied to the forwarding queue of the switch in black, (2) rule r_1 is copied to the control queue of the switch in black, and (3) rule r_2 is copied to the control queue of the switch in white. Then, the switch in black forwards p to the packet queue of the switch in white (fwd transition). The switch in white installs r_2 in its flow table (add transition) and then matches p with the newly installed rule and forwards it to the receive queue of the host in white (match transition), which removes it from the network (recv transition).

2.4 Specification Language

In order to specify properties of packet flow in the network, we use LTL formulas without "next-step" operator \bigcirc^3 , where atomic formulae denoting properties of states of the transition system, i.e. SDN network. In the case of safety properties, i.e. an invariant w.r.t. states, the LTL $_{\{\bigcirc\}}$ formula is of the form $\Box \varphi$, i.e. has only an outermost \Box temporal connective.

Let P denote unary predicates on packets which encode a property of a packet based on its fields. An atomic *state condition* (proposition) in AP is either of the following: (i) existence of a packet pkt located in a packet queue (pq) of a switch or in a receive queue (rcvq) of a host that satisfies P (we denote this by

³ This is the largest set of formulae supporting the partial order reductions used in §3, as stutter equivalence does not preserve the truth value of formulae with the ○.

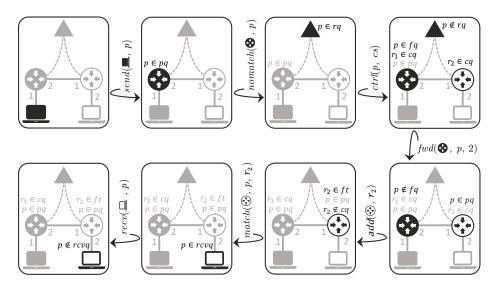


Fig. 2: Forwarding p from \blacksquare to \square . Non greyed-out icons are the ones whose state changes in the current transition.

 $\exists pkt \in n.pq \ .\ P(pkt)$ with $n \in Switches$, and $\exists pkt \in h.rcvq \ .\ P(pkt)$ with $h \in Hosts)^4$; (ii) the controller is in a specific controller state $q \in CS$, denoted by a unary predicate symbol Q(q) which holds in system state $s \in S$ if $q = s.\gamma.cs$. The specification logic comprises first-order formula with equality on the finite domains of switches, hosts, rule priorities, and ports which are state-independent (and decidable).

For example, $\exists pkt \in sw.pq$. P(pkt) represents the fact that the packet predicate $P(_)$ is true for at least one packet pkt in the pq of switch sw. For every atomic packet proposition P(pkt), also its negation $\neg P(pkt)$ is an atomic proposition for the reason of simplifying syntactic checks of formulae in Table 1 in the next section. Note that universal quantification over packets in a queue is a derived notion. For instance, $\forall pkt \in n.pq$. P(pkt) can be expressed as $\nexists pk \in n.pq$. $\neg P(pkt)$. Universal and existential quantification over switches or hosts can be expressed by finite iterations of \land and \lor , respectively.

In order to be able to express that a condition holds when a certain event happened, we add to our propositions instances of propositional dynamic logic [41,17]. Given an action $\alpha(\cdot) \in A$ and a proposition P that may refer to any variables in \vec{x} , $[\alpha(\vec{x})]P$ is also a proposition and $[\alpha(\vec{x})]P$ is true if, and only if, after firing transition $\alpha(\vec{a})$ (to get to the current state), P holds with the variables in \vec{x} bound to the corresponding values in the actual arguments \vec{a} . With the help of those basic modalities one can then also specify that more complex events occurred. For instance, dropping of a packet due to a match or fwd action can

⁴ Note that these are *atomic* propositions despite the use of the existential quantifier notation.

be expressed by $[match(sw, pkt, r)](r.fwd_port = drop) \land [fwd(sw, pkt, pt)](pt = drop)$. Such predicates derived from modalities are used in §B-CP5.

The meaning of temporal LTL operators is standard depending on the trace of a transition sequence $s_0 \stackrel{\alpha_1}{\longleftrightarrow} s_1 \stackrel{\alpha_2}{\longleftrightarrow} \dots$ The trace $L(s_0)L(s_1)\dots L(s_i)\dots$ is defined as usual. For instance, trace $L(s_0)L(s_1)L(s_2)\dots$ satisfies invariant $\Box \varphi$ if each $L(s_i)$ implies φ .

3 Model Checking

In order to verify desired properties of an SDN, we use its model as described in Def. 1 and apply model checking. In the following we propose optimisations that significantly improve the performance of model checking.

3.1 Contextual Partial-Order Reduction

Partial order reduction (POR) [38] reduces the number of interleavings (traces) one has to check. Here is a reminder of the main result (see [4]) where we use a stronger condition than the regular (C4) to deal with cycles:

Theorem 1 (Correctness of POR). Given a finite transition system $\mathcal{M} = (S, A, \hookrightarrow, s_0, AP, L)$ that is action-deterministic and without terminal states, let A(s) denote the set of actions in A enabled in state $s \in S$. Let $ample(s) \subseteq A(s)$ be a set of actions for a state $s \in S$ that satisfies the following conditions:

- C1 (Non)emptiness condition: $\emptyset \neq ample(s) \subseteq A(s)$.
- C2 Dependency condition: Let $s \stackrel{\alpha_1}{\hookrightarrow} s_1 ... \stackrel{\alpha_n}{\hookrightarrow} s_n \stackrel{\beta}{\hookrightarrow} t$ be a run in \mathcal{M} . If $\beta \in A \setminus ample(s)$ depends on ample(s), then $\alpha_i \in ample(s)$ for some $0 < i \leq n$, which means that in every path fragment of \mathcal{M} , β cannot appear before some transition from ample(s) is executed.
- C3 Invisibility condition: If $ample(s) \neq A(s)$ (i.e., state s is not fully expanded), then $every \ \alpha \in ample(s)$ is invisible.
- C4 Every cycle in \mathcal{M}^{ample} contains a state s such that ample(s) = A(s).

where $\mathcal{M}^{ample} = (S_a, A, \leadsto, s_0, AP, L_a)$ is the new, optimised, model defined as follows: let $S_a \subseteq S$ be the set of states reachable from the initial state s_0 under \leadsto , let $L_a(s) = L(s)$ for all $s \in S_a$ and define $\hookrightarrow \subseteq S_a \times A \times S_a$ inductively by the rule

$$\frac{s \stackrel{\alpha}{\hookrightarrow} s'}{s \stackrel{\alpha}{\hookrightarrow} s'} \quad \text{if} \quad \alpha \in ample(s)$$

If ample(s) satisfies conditions (C1)-(C4) as outlined above, then for each path in \mathcal{M} there exists a stutter-trace equivalent path in \mathcal{M}^{ample} , and vice-versa, denoted $\mathcal{M} \stackrel{\text{st}}{=} \mathcal{M}^{ample}$.

The intuitive reason for this theorem to hold is the following: Assume an action sequence $\alpha_i...\alpha_{i+n}\beta$ that reaches the state s, and β is *independent* of $\{\alpha_i,...\alpha_{i+n}\}$. Then, one can permute β with α_{i+n} through α_i successively n times.

One can therefore construct the sequence $\beta \alpha_i ... \alpha_{i+n}$ that also reaches the state s. If this shift of β does not affect the labelling of the states with atomic propositions (β is called *invisible* in this case), then it is not detectable by the property to be shown and the permuted and the original sequence are equivalent w.r.t. the property and thus don't have to be checked both. One must, however, ensure, that in case of loops (infinite execution traces) the ample sets do not *preclude* some actions to be fired altogether, which is why one needs (C4).

The more actions that are both stutter and provably independent (also referred to as safe actions [22]) there are, the smaller the transition system, and the more efficient the model checking. One of our contributions is that we attempt to identify as many safe actions as possible to make PORs more widely applicable to our model.

The PORs in [34] consider only dependency and invisibility of recv and barrier actions, whereas we explore systematically all possibilities for applications of Theorem 1 to reduce the search space. When identifying safe actions, we consider (1) the actual controller program CP, (2) the topology λ and (3) the state formula φ to be shown invariant, which we call the context CTX of actions. It turns out that two actions may be dependent in a given context of abstraction while independent in another context, and similarly for invisibility, and we exploit this fact. The argument of the action thus becomes relevant as well.

Definition 2 (Safe Actions). Given a context CTX = (CP, λ , φ), and SDN model $\mathcal{M}_{(\lambda, \text{CP})} = (S, A, \hookrightarrow, s_0, AP, L)$, an action $\alpha(\cdot) \in A(s)$ is called 'safe' if it is independent of any other action in A and invisible for φ . We write safe actions $\check{\alpha}(\cdot)$.

Definition 3 (Order-sensitive Controller Program). A controller program CP is order-sensitive if there exists a state $s \in S$ and two actions α , β in $\{ctrl(\cdot), bsync(\cdot)\}$ such that $\alpha, \beta \in A(s)$ and $s \stackrel{\alpha}{\hookrightarrow} s_1 \stackrel{\beta}{\hookrightarrow} s_2$ and $s \stackrel{\beta}{\hookrightarrow} s_3 \stackrel{\alpha}{\hookrightarrow} s_4$ with $s_2 \neq s_4$.

Definition 4. Let φ be a state formula. An action $\alpha \in A$ is called ' φ -invariant' if $s \models \varphi$ iff $\alpha(s) \models \varphi$ for all $s \in S$ with $\alpha \in A(s)$.

Lemma 1. For transition system $\mathcal{M}_{(\lambda, CP)} = (S, A, \hookrightarrow, s_0, AP, L)$ and a formula $\varphi \in LTL_{\setminus\{\bigcirc\}}$, $\alpha \in A$ is safe iff $\bigwedge_{i=1}^3 Safe_i(\alpha)$, where $Safe_i$, given in Table 1, are per-row.

Theorem 2 (POR instance for SDN). Let (CP, λ, φ) be a context such that $\mathcal{M}_{(\lambda, CP)} = (S, A, \hookrightarrow, s_0, AP, L)$ is an SDN network model from Def. 1; and let safe actions be as in Def. 2. Further, let ample(s) be defined by:

$$ample(s) = \begin{cases} \{\alpha \in A(s) \mid \alpha \text{ safe } \} \text{ if } \{\alpha \in A(s) \mid \alpha \text{ safe } \} \neq \emptyset \\ A(s) \text{ otherwise} \end{cases}$$

Then, ample satisfies the criteria of Theorem 1 and thus $\mathcal{M}_{(\lambda,CP)} \stackrel{\text{st}}{=} \mathcal{M}_{(\lambda,CP)}^{ample}$ 5

⁵ Stutter equivalence here implicitly is defined w.r.t. the atomic propositions appearing in φ , but this suffices as we are just interested in the validity of φ .

$\begin{array}{c} \textbf{Action} \\ Safe_1(\alpha) \end{array}$	$\begin{array}{c c} \textbf{Independence} \\ Safe_2(\alpha) \end{array}$	Invisibility $Safe_3(\alpha)$
$\alpha = ctrl(pk, cs)$	CP is not order-sensitive	$\begin{array}{ c c c c c c }\hline \text{if }Q(q)\text{ occurs in }\varphi,\text{ where }q\in\mathit{CS},\text{ then }\\\alpha\text{ is }\varphi\text{-invariant}.\\ \end{array}$
$\alpha = bsync(sw, xid, cs)$	CP is not order-sensitive	$\begin{tabular}{ c c c c c c c c c c c c c c c c c c c$
$\alpha = fwd(sw, pk, ports)$	Т	$ \begin{array}{ l l l l l l l l l l l l l l l l l l l$
$\alpha = brepl(sw, xid)$	Т	Т
$\alpha = recv(h, pk)$	Т	

Table 1: Safeness Predicates

Proof.

- C1 The (non)emptiness condition is trivial since by definition of ample(s) it follows that $ample(s) = \emptyset$ iff $A(s) = \emptyset$.
- C2 By assumption $\beta \in A \setminus ample(s)$ depends on ample(s). But with our definition of ample(s) this is impossible as all actions in ample(s) are safe and by definition independent of all other actions.
- C3 The validity of the invisibility condition is by definition of ample and safe actions.
- C4 We now show that every cycle in $\mathcal{M}^{ample}_{(\lambda, \operatorname{CP})}$ contains a fully expanded state s, i.e. a state s such that ample(s) = A(s). By definition of ample(s) in Thm. 2 it is equivalent to show that there is no cycle in $\mathcal{M}^{ample}_{(\lambda, \operatorname{CP})}$ consisting of safe actions only. We show this by contradiction, assuming such a cycle of only safe actions exists. There are five safe action types to consider: ctrl, fwd, brepl, bsync and recv. Distinguish two cases.

Case 1. A sequence of safe actions of same type. Let us consider the different safe actions:

• Let ρ an execution of $\mathcal{M}^{ample}_{(\lambda, CP)}$ which consists of only one type of ctrl-actions:

$$\rho = s_1 \xleftarrow{ctrl(pkt_1, cs_1)} s_2 \xleftarrow{ctrl(pkt_2, cs_2)} \dots s_{i-1} \xleftarrow{ctrl(pkt_{i-1}, cs_{i-1})} s_i$$

Suppose ρ is a cycle. According to the ctrl semantics, for each transition $s \xrightarrow{ctrl(pkt,cs)} s'$, where $s = (\pi,\delta,\gamma)$, $s' = (\pi',\delta',\gamma')$, it holds that $\gamma'.rq = \gamma.rq \setminus \{pkt\}$ as we use sets to represent rq buffers. Hence, for the execution ρ it holds $\gamma_i.rq = \gamma_1.rq \setminus \{pkt_1, pkt_2, ...pkt_{i-1}\}$ which implies that $s_1 \neq s_i$. Contradiction.

- Let ρ an execution which consists of only one type of fwd-actions: similar argument as above since fq-s are represented by sets and thus forward messages are removed from fq.
- Let ρ an execution which consists of only one type of *brepl*-actions: similar argument as above since control messages are removed from cq.

- Let ρ an execution which consists of only one type of bsync-actions: similar argument as above, as barrier reply messages are removed from brq-s that are represented by sets.
- Let ρ an execution which consists of only one type of recv-actions: similar argument as above, as packets are removed from rcvq buffers that are represented by sets.

Case 2. A sequence of different safe actions. Suppose there exists a cycle with mixed safe actions starting in s_1 and ending in s_i . Distinguish the following cases.

- i) There exists at least a ctrl and/or a bsync action in the cycle. According to the effects of safe transitions, the ctrl action will change to a state with smaller rq and the bsync will always switch to a state with smaller brq. It is important here that ctrl does not interfere with bsync regarding rq, brq, and no safe action of other type than ctrl and bsync accesses rq or brq. This implies that $s_1 \neq s_i$. Contradiction.
- ii) Neither ctrl, nor bsync actions in the cycle.
 - a) There is a fwd and/or brepl in the cycle: fwd will always switch to a state with smaller fq and brepl will always switch to a state with smaller cq (brepl and recv do not interfere with fwd). This implies that $s_1 \neq s_i$. Contradiction.
 - b) There is neither fwd nor brepl in the cycle. This means that only recv is in the cycle which is already covered by the first case.

Due to the definition of the transition system via ample sets, each safe action is immediately executed after its enabling one. Therefore, one can merge every transition of a safe action with its precursory enabling one. Intuitively, the semantics of the merged action is defined as the successive execution of its constituent actions. This process can be repeated if there is a chain of safe actions; for instance, in the case of $s \xrightarrow{nomatch(sw,pkt)} s' \xrightarrow{ctrl(pkt,cs)} s'' \xrightarrow{fwd(sw,pkt,ports)} s'''$ where each transition enables the next and the last two are assumed to be safe. These transitions can be merged into one, yielding a stutter equivalent trace as the intermediate states are invisible (w.r.t. the context and thus the property to be shown) by definition of safe actions.

3.2 State Representation

Efficient state representation is crucial for minimising MOCS's memory footprint and enabling it to scale up to relatively large network setups.

Packet and Rule Indexing. In MOCS, only a single instance of each packet and rule that can appear in the modelled network is kept in memory. An index is then used to associate queues and flow tables with packets and rules, with a single bit indicating their presence (or absence). This data structure is illustrated in Figure 3. For a data packet, a value of 1 in the pq section of the entry indicates that infinite copies of it are stored in the packet queue of the respective switch. A value of 1 in the fq section indicates that a single copy of the packet is stored in

the forward queue of the respective switch. A value of 1 in the rq section indicates that a copy of the packet sent by the respective switch (when a nomatch transition is fired) is stored in the controller's request queue. For a rule, a value of 1 in the ft section indicates that the rule is installed in the respective switch's flow table. A value of 1 in the cq section indicates that the rule is part of a FlowMod message in the respective switch's control queue.

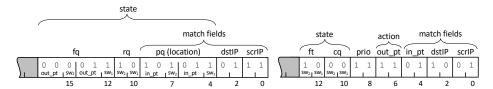


Fig. 3: Packet (left) and rule (right) indices

The proposed optimisation enables scaling up the network topology by minimising the required memory footprint. For every switch, MOCS only requires a few bits in each packet and rule entry in the index.

Discovering equivalence classes of packets. Model checking with all possible packets including all specified fields in the OpenFlow standard would entail a huge state space that would render any approach unusable. Here, we propose the discovery of equivalence classes of packets that are then used for model checking. We first remove all fields that are not referenced in a statement or rule creation or deletion in the controller program. Then, we identify packet classes that would result in the same controller behaviour. Currently, as with the rest of literature, we focus on simple controller programs where such equivalence classes can be easily identified by analysing static constraints and rule manipulation in the controller program. We then generate one representative packet from each class and assign it to all network switches that are directly connected to end-hosts; i.e. modelling clients that can send an arbitrarily large number of packets in a nondeterministic fashion. We use the minimum possible number of bits to represent the identified equivalence classes. For example, if the controller program exerts different behaviour if the destination TCP port of a packet is 22 (i.e. destined to an SSH server) or not, we only use a 1-bit field to model this behaviour.

Bit packing. We reduce the size of each recorded state by employing bit packing using the int32 type supported by UPPAAL, and bit-level operations for the entries in the packet and rule indices, as well as for the packets and rules themselves.

4 Experimental Evaluation

In this section, we experimentally evaluate MOCS by comparing it with the state of the art, in terms of performance (verification throughput and memory footprint) and model expressivity. We have implemented MOCS in UPPAAL [6] as a network of parallel automata for the controller and network switches, which communicate asynchronously by writing/reading packets to/from queues that

are part of the model discussed in §2. As discussed in §3, this is implemented by directly manipulating the packet and rule indices.

Throughout this section we will be using three examples of network controllers: (1) A stateless firewall (§B-CP1) requires the controller to install rules to network switches that enable them to decide whether to forward a packet towards its destination or not; this is done in a stateless fashion, i.e. without having to consider any previously seen packets. For example, a controller could configure switches to block all packets whose destination TCP port is SSH. (2) A stateful firewall (§B-CP2) is similar to the stateless one but decisions can take into account previously seen packets. A classic example of this is to allow bi-directional communication between two end-hosts, when one host opens a TCP connection to the other. Then, traffic flowing from the other host back to the connection initiator should be allowed to go through the switches on the reverse path. (3) A MAC learning application (§B-CP3) enables the controller and switches to learn how to forward packets to their destinations (identified with respective MAC addresses). A switch sends a PacketIn message to the controller when it receives a packet that it does not know how to forward. By looking at this packet, the controller learns a mapping of a source switch (or host) to a port of the requesting switch. It then installs a rule (by sending a FlowMod message) that will allow that switch to forward packets back to the source switch (or host), and asks the requesting switch (by sending a PacketOut message) to flood the packet to all its ports except the one it received the packet from. This way, the controller eventually learns all mappings, and network switches receive rules that enable them to forward traffic to their neighbours for all destinations in the network.

4.1 Performance Comparison

We measure MOCS's performance, and also compare it against Kuai [34]⁶ using the examples described above, and we investigate the behaviour of MOCS as we scale up the network (switches and clients/servers). We report three metrics: (1) verification throughput in visited states per second, (2) number of visited states, and (3) required memory. We have run all verification experiments on an 18-Core iMac pro, 2.3GHz Intel Xeon W with 128GB DDR4 memory.

Verification throughput. We measure the verification throughput when running a single experiment at a time on one CPU core and report the average and standard deviation for the first 30 minutes of each run. In order to assess how MOCS's different optimisations affect its performance, we report results for the following system variants: (1) MOCS, (2) MOCS without POR, (3) MOCS without any optimisations (neither POR, state representation), and (4) Kuai. Figure 4 shows the measured throughput (with error bars denoting standard deviation).

For the MAC learning and stateless firewall applications, we observe that MOCS performs significantly better than Kuai for all different network setups

⁶ Note that parts of Kuai's source code are not publicly available, therefore we implemented it's model in UPPAAL.

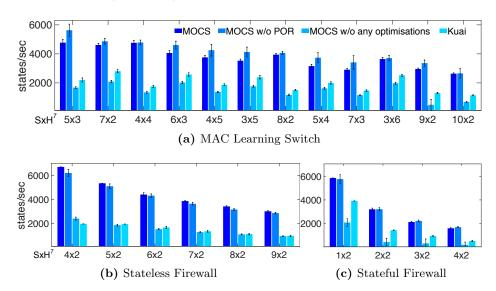


Fig. 4: Performance Comparison - Verification Throughput

and sizes⁷, achieving at least double the throughput Kuai does. The throughput performance is much better for the stateful firewall, too. This is despite the fact that, for this application, Kuai employs the unrealistic optimisation where the barrier transition forces the immediate update of the forwarding state. In other words, MOCS is able to explore significantly more states and identify bugs that Kuai cannot (see §4.2).

The computational overhead induced by our proposed PORs is minimal. This overhead occurs when PORs require dynamic checks through the safety predicates described in Table 1. This is shown in Figure 4a, where, in order to decide about the (in)visibility of fwd(sw, pk, pt) actions, a lookup is performed in the history-array of packet pk, checking whether the bit which corresponds to switch sw', which is connected with port pt of sw, is set. On the other hand, if a POR does not require any dynamic checks, no penalty is induced, as shown in Figures 4b and 4c, where the throughput when the PORs are disabled is almost identical to the case where PORs are enabled. This is because it has been statically established at a pre-analysis stage that all actions of a particular type are always safe for any argument/state. It is important to note that even when computational overhead is induced, PORs enable MOCS to scale up to larger networks because the number of visited states can be significantly reduced, as discussed below.

In order to assess the contribution of the state representation optimisation in MOCS's performance, we measure the throughput when both PORs and state representation optimisations are disabled. It is clear that they contribute significantly to the overall throughput; without these the measured throughput was at least less than half the throughput when they were enabled.

⁷ S×H in Figures 4 to 6 indicates the number of switches S and hosts H.

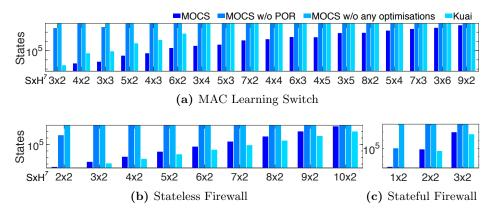


Fig. 5: Performance Comparison – Visited States (logarithmic scale)

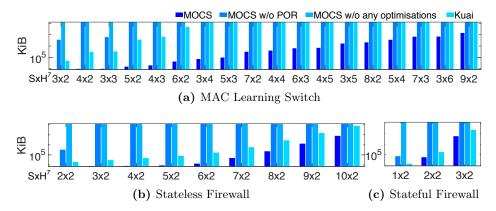


Fig. 6: Performance Comparison – Memory Footprint (logarithmic scale)

Number of visited states and required memory. Minimising the number of visited states and required memory is crucial for scaling up verification to larger networks. The proposed partial order reductions (§3.1) and identification of packet equivalent classes aim at the former, while packet/rule indexing and bit packing aim at the latter (§3.2). In Figure 5, we present the results for the various setups and network deployments discussed above. We stopped scaling up the network deployment for each setup when the verification process required more than 24 hours or started swapping memory to disk. For these cases we killed the process and report a topped-up bar in Figures 5 and 6.

For the MAC learning application, MOCS can scale up to larger network deployments compared to Kuai, which could not verify networks consisting of more than 2 hosts and 6 switches. For that network deployment, Kuai visited $\sim 7 \mathrm{m}$ states, whereas MOCS visited only $\sim 193 \mathrm{k}$ states. At the same time, Kuai required around 48GBs of memory (7061 bytes/state) whereas MOCS needed $\sim 43 \mathrm{MBs}$ (228 bytes/state). Without the partial order reductions, MOCS can

only verify tiny networks. The contribution of the proposed state representation optimisations is also crucial; in our experiments (results not shown due to lack of space), for the 6×2 network setups (the largest we could do without these optimisations), we observed a reduction in state space (due to the identification of packet equivalence classes) and memory footprint (due to packet/rule indexing and bit packing) from $\sim 7 \text{m}$ to $\sim 200 \text{k}$ states and from $\sim 6 \text{KB}$ per state to $\sim 230 \text{B}$ per state. For the stateless and stateful firewall applications, resp., MOCS performs equally well to Kuai with respect to scaling up.

4.2 Model Expressivity

The proposed model is significantly more expressive compared to Kuai as it allows for more asynchronous concurrency. To begin with, in MOCS, controller messages sent before a barrier request message can be interleaved with all other enabled actions, other than the control messages sent after the barrier. By contrast, Kuai always flushes all control messages until the last barrier in one go, masking a large number of interleavings and, potentially, buggy behaviour. Next, in MOCS nomatch, ctrl and fwd can be interleaved with other actions. In Kuai, it is enforced a mutual exclusion concurrency control policy through the waitsemaphore: whenever a nomatch occurs the mutex is locked and it is unlocked by the fwd action of the thread nomatch-ctrl-fwd which refers to the same packet; all other threads are forced to wait. Moreover, MOCS does not impose any limit on the size of the rq queue, in contrast to Kuai where only one packet can exist in it. In addition, Kuai does not support notifications from the data plane to the controller for completed operations as it does not support reply messages and as a result any bug related to the fact that the controller is not synced to data-plane state changes is hidden.⁸ Also, our specification language for states is more expressive than Kuai's, as we can use any property in LTL without "next", whereas Kuai only uses invariants with a single outermost \Box .

The MOCS extensions, however, are conservative with respect to Kuai, that is we have the following theorem (without proof, which is straightforward):

Theorem 3 (MOCS Conservativity). Let $\mathcal{M}_{(\lambda,CP)} = (S, A, \hookrightarrow, s_0, AP, L)$ and $\mathcal{M}_{(\lambda,CP)}^{\kappa} = (S_K, A_K, \hookrightarrow_K, s_0, AP, L)$ the original SDN models of MOCS and Kuai, respectively, using the same topology and controller. Furthermore, let $Traces(\mathcal{M}_{(\lambda,CP)})$ and $Traces(\mathcal{M}_{(\lambda,CP)}^{\kappa})$ denote the set of all initial traces in these models, respectively. Then, $Traces(\mathcal{M}_{(\lambda,CP)}^{\kappa}) \subseteq Traces(\mathcal{M}_{(\lambda,CP)})$.

For each of the extensions mentioned above, we briefly describe an example (controller program and safety property) that expresses a bug that is impossible to occur in Kuai.

Control message reordering bug. Let us consider a stateless firewall in Figure 7a (controller is not shown), which is supposed to block incoming SSH packets from reaching the server (see §B-CP1). Formally, the safety property to be

⁸ There are further small extensions; for instance, in MOCS the controller can send multiple *PacketOut* messages (as OpenFlow prescribes).

checked here is $\Box(\forall pkt \in S.rcvq . \neg pkt. \text{SSH})$. Initially, flow tables are empty. Switch A sends a PacketIn message to the controller when it receives the first packet from the client (as a result of a nomatch transition). The controller, in response to this request (and as a result of a ctrl transition), sends the following FlowMod messages to switch A; rule r1 has the highest priority and drops all SSH packets, rule r2 sends all packets from port 1 to port 2, and rule r3 sends all packets from port 2 to port 1. If the packet that triggered the transition above is an SSH one, the controller drops it, otherwise, it instructs (through a PacketOut message) A to forward the packet to S. A bug-free controller should ensure that r1 is installed before any other rule, therefore it must send a barrier request after the FlowMod message that contains r1. If, by mistake, the FlowMod message for r2 is sent before the barrier request, A may install r2 before r1, which will result in violating the given property. MOCS is able to capture this buggy behaviour as its semantics allows control messages prior to the barrier to be processed in a interleaved manner.



Fig. 7: Two networks with (a) two switches, and (b) n stateful firewall replicas

Wrong nesting level bug. Consider a correct controller program that enforces that server S (Figure 7a) is not accessible through SSH. Formally, the safety property to be checked here is $\Box(\forall pkt \in S.rcvq . \neg pkt.SSH)$. For each incoming PacketIn message from switch A, it checks if the enclosed packet is an SSH one and destined to S. If not, it sends a PacketOut message instructing A to forward the packet to S. It also sends a FlowMod message to A with a rule that allows packets of the same protocol (not SSH) to reach S. In the opposite case (SSH), it checks (a Boolean flag) whether it had previously sent drop rules for SSH packets to the switches. If not, it sets flag to true, sends a FlowMod message with a rule that drops SSH packets to A and drops the packet. Note that this inner block does not have an else statement.

A fairly common error is to write a statement at the wrong nesting level (§B-CP4). Such a mistake can be built into the above program by nesting the outer else branch in the inner if block, such that it is executed any time an SSH-packet is encountered but the SSH drop-rule has already been installed (i.e. flag f is true). Now, the SSH drop rule, once installed in switch A, disables immediately a potential nomatch(A, p) with p.SSH = true that would have sent packet p to the controller, but if it has not yet been installed, a second incoming SSH packet would lead to the execution of the else statement of the inner branch. This would violate the property defined above, as p will be forwarded to S^9 .

⁹ Here, we assume that the controller looks up a static forwarding table before sending *PacketOut* messages to switches.

MOCS can uncover this bug because of the correct modelling of the controller request queue and the asynchrony between the concurrent executions of control messages sent before a barrier. Otherwise, the second packet that triggers the execution of the wrong branch would not have appeared in the buffer before the first one had been dealt with by the controller. Furthermore, if all rules in messages up to a barrier were installed synchronously, the second packet would be dealt with correctly, so no bug could occur.

Inconsistent update bug. OpenFlow's barrier and barrier reply mechanisms allow for updating multiple network switches in a way that enables consistent packet processing, i.e., a packet cannot see a partially updated network where only a subset of switches have changed their forwarding policy in response to this packet (or any other event), while others have not done so. MOCS is expressive enough to capture this behaviour and related bugs. In the topology shown in Figure 7a, let us assume that, by default, switch B drops all packets destined to S. Any attempt to reach S through A are examined separately by the controller and, when granted access, a relevant rule is installed at both switches (e.g. allowing all packets from C destined to S for given source and destination ports). Updates must be consistent, therefore the packet cannot be forwarded by A and dropped by B. Both switches must have the new rules in place, before the packet is forwarded. To do so, the controller, (§B-CP5), upon receiving a PacketIn message from the client's switch, sends the relevant rule to switch B (FlowMod) along with respective barrier (BarrierReq) and temporarily stores the packet that triggered this update. Only after receiving BarrierRes message from B, the controller will forward the previously stored packet back to A along with the relevant rule. This update is consistent and the packet is guaranteed to reach S. A (rather common) bug would be one where the controller installs the rules to both switches and at the same time forwards the packet to A. In this case, the packet may end up being dropped by B, if it arrives and gets processed before the relevant rule is installed, and therefore the invariant $\Box([drop(pkt, sw)], \neg(pkt.dest = S))$, where [drop(pkt, sw)] is a quantifier that binds dropped packets (see definition in §B-CP5), would be violated. For this example, it is crucial that MOCS supports barrier response messages.

5 Conclusion

We have shown that an OpenFlow compliant SDN model, with the right optimisations, can be model checked to discover subtle real-world bugs. We proved that MOCS can capture real-world bugs in a more complicated semantics without sacrificing performance.

But this is not the end of the line. One could automatically compute equivalence classes of packets that cover all behaviours (where we still computed manually). To what extent the size of the topology can be restricted to find bugs in a given controller is another interesting research question, as is the analysis of the number and length of interleavings necessary to detect certain bugs. In our examples, all bugs were found in less than a second.

References

- Al-Fares, M., Radhakrishnan, S., Raghavan, B.: Hedera: Dynamic Flow Scheduling for Data Center Networks. In: NSDI (2010).
- Al-Shaer, E., Al-Haj, S.: FlowChecker: Configuration analysis and verification of federated OpenFlow infrastructures. In: SafeConfig (2010).
- 3. Albert, E., Gómez-Zamalloa, M., Rubio, A., et al.: SDN-Actors: Modeling and verification of SDN programs. In: FM (2018).
- 4. Baier, C., Katoen, J.P.: Principles Of Model Checking, vol. 950 (2008).
- Ball, T., Bjørner, N., Gember, A., et al.: VeriCon: Towards Verifying Controller Programs in Software-defined Networks. In: PLDI (2014).
- Behrmann, G., David, A., Larsen, K.G., et al.: Developing UPPAAL over 15 years. Software: Practice and Experience (2011).
- Braga, R., Mota, E., Passito, A.: Lightweight DDoS flooding attack detection using NOX/OpenFlow. In: LCN (2010).
- 8. Canini, M., Venzano, D., Perešíni, P., et al.: A NICE Way to Test Openflow Applications. In: NSDI (2012).
- Cimatti, A., Clarke, E., Giunchiglia, E., et al.: NuSMV 2: An OpenSource Tool for Symbolic Model Checking (2002).
- 10. Curtis, A.R., Mogul, J.C., Tourrilhes, J., et al.: DevoFlow: scaling flow management for high-performance networks. SIGCOMM (2011).
- 11. Dobrescu, M., Argyraki, K.: Software dataplane verification. Communications of the ACM (2015).
- El-Hassany, A., Tsankov, P., Vanbever, L., et al.: Network-wide configuration synthesis. In: CAV (2017).
- Fayaz, S.K., Sharma, T., Fogel, A., et al.: Efficient Network Reachability Analysis Using a Succinct Control Plane Representation. In: OSDI (2016).
- 14. Fayaz, S.K., Yu, T., Tobioka, Y., et al.: BUZZ: Testing Context-Dependent Policies in Stateful Networks. In: NSDI (2016).
- 15. Feamster, N., Rexford, J., Shenker, S., et al.: SDX: A software-defined Internet exchange. Open Networking Summit (2013).
- Feamster, N., Rexford, J., Zegura, E.: The road to SDN. SIGCOMM Computer Communication Review (2014).
- 17. Fischer, M.J., Ladner, R.E.: Propositional dynamic logic of regular programs. Journal of Computer and System Sciences (1979).
- Fogel, A., Fung, S., Angeles, L., et al.: A General Approach to Network Configuration Analysis. NSDI (2015).
- 19. Handigol, N., Seetharaman, S., Flajslik, M., et al.: Plug-n-Serve: Load-balancing web traffic using OpenFlow. SIGCOMM (2009).
- Havelund, K., Pressburger, T.: Model checking JAVA programs using JAVA PathFinder. STTT (2000).
- 21. Holzmann, G.J.: The model checker SPIN. IEEE Transactions on Software Engineering (1997).
- 22. Holzmann, G.J., Peled, D.: An Improvement in Formal Verification. In: FORTE (1994).
- Horn, A., Kheradmand, A., Prasad, M.R.: Delta-net: Real-time Network Verification Using Atoms. In: NSDI (2017).
- 24. Hu, H., Ahn, G.J., Han, W., et al.: Towards a Reliable SDN Firewall. In: ONS (2014).
- 25. Jackson, D.: Alloy: A lightweight object modelling notation. ACM Transactions on Software Engineering and Methodology (2002).

- Jafarian, J.H., Al-Shaer, E., Duan, Q.: OpenFlow random host mutation: Transparent moving target defense using software defined networking. In: HotSDN (2012).
- Jain, S., Zhu, M., Zolla, J., et al.: B4: Experience with a Globally-Deployed Software Defined WAN. In: SIGCOMM (2013).
- 28. Jia, Y.: NetSMC : A Symbolic Model Checker for Stateful Network Verification. In: NSDI (2020).
- Kazemian, P., Chang, M., Zeng, H., et al.: Real Time Network Policy Checking Using Header Space Analysis. In: NSDI (2013).
- Kazemian, P., Varghese, G., McKeown, N.: Header space analysis: Static checking for networks. In: NSDI (2012).
- Khurshid, A., Zou, X., Zhou, W., et al.: VeriFlow: Verifying Network-wide Invariants in Real Time. In: NSDI (2013).
- 32. Li, Y., Yin, X., Wang, Z., et al.: A survey on network verification and testing with formal methods: Approaches and challenges. IEEE Surveys & Tutorials (2019).
- Mai, H., Khurshid, A., Agarwal, R., et al.: Debugging the data plane with anteater. In: SIGCOMM (2011).
- Majumdar, R., Deep Tetali, S., Wang, Z.: Kuai: A model checker for softwaredefined networks. In: FMCAD (2014).
- McClurg, J., Hojjat, H., Černý, P., et al.: Efficient synthesis of network updates. In: PLDI (2015).
- McKeown, N., Anderson, T., Balakrishnan, H., et al.: OpenFlow: Enabling Innovation in Campus Networks. SIGCOMM Comput. Commun. Rev. (2008).
- Patel, P., Bansal, D., Yuan, L., et al.: Ananta: Cloud Scale Load Balancing. SIG-COMM (2013).
- 38. Peled, D.: All from one, one for all: on model checking using representatives. In: CAV (1993).
- Plotkin, G.D., Bjørner, N., Lopes, N.P., et al.: Scaling network verification using symmetry and surgery. In: POPL (2016).
- 40. Pnueli, A., Xu, J., Zuck, L.: Liveness with (0, 1, ∞)-counter abstraction. In: CAV (2002).
- 41. Pratt, V.R.: Semantical considerations on Floyd-Hoare logic. In: FOCS (1976).
- Sethi, D., Narayana, S., Malik, S.: Abstractions for model checking SDN controllers. In: FMCAD (2013).
- 43. Shenker, S., Casado, M., Koponen, T., et al.: The future of networking, and the past of protocols. In: ONS (2011), https://tinyurl.com/yxnuxobt.
- 44. Son, S., Shin, S., Yegneswaran, V., et al.: Model checking invariant security properties in OpenFlow. In: IEEE (2013).
- 45. Stoenescu, R., Popovici, M., Negreanu, L., et al.: SymNet: Scalable symbolic execution for modern networks. In: SIGCOMM (2016).
- Varghese, G.: Vision for Network Design Automation and Network Verification. In: NetPL (Talk) (2018), https://tinyurl.com/y2cnhvhf.
- Yang, H., Lam, S.S.: Real-time verification of network properties using atomic predicates. IEEE/ACM Transactions on Networking (2016).
- 48. Zeng, H., Kazemian, P., Varghese, G., et al.: A Survey on Network Troubleshooting. Technical Report TR12-HPNG-061012, Stanford University (2012).
- Zeng, H., Zhang, S., Ye, F., et al.: Libra: Divide and Conquer to Verify Forwarding Tables in Huge Networks. In: NSDI (2014).
- Zhang, S., Malik, S.: SAT based verification of network data planes. In: Automated Technology for Verification and Analysis. Springer (2013).

A Safeness

Lemma 1 (Safeness). For an SDN network model $\mathcal{M}_{(\lambda, CP)} = (S, A, \hookrightarrow, s_0, AP, L)$ and context CTX = (CP, λ, φ) with $\varphi \in LTL_{(\{\bigcirc\})}$,

$$\alpha \in A \text{ is safe } \iff \bigwedge_{i=1}^{3} Safe_i(\alpha)$$

where $Safe_i$, given in Table 1, are per-row.

Proof. To show safety we need to show two properties: *independence* (action is independent of any other action) and *invisibility* w.r.t. the context, in particular controller program, topology function and formula φ .

Independence: Recall that two actions α and $\beta \neq \alpha$ are independent iff for any state s such that $\alpha \in A(s)$ and $\beta \in A(s)$:

- 1. $\alpha \in A(\beta(s))$ and $\beta \in A(\alpha(s))$
- 2. $\alpha(\beta(s)) = \beta(\alpha(s))$
- (1): It can be easily checked that no safe action disables any other action, nor is any safe action disabled by any other action, so the first condition of independence holds.
- (2): For any safe action α and any other action β we can assume already that they meet Condition (1). Let us perform a case analysis on α :
 - α is either *brepl*, recv or fwd:
 - To show that any interleaving with any action $\beta \neq \alpha$ leads to the same state, we observe that the changes of packet queues by these actions do not interfere with each other. In cases where a packet is removed from a queue by α (e.g. $\alpha = recv(h, pkt)$ removes from h.rcvq) but then inserted into the same queue by β (e.g. $\beta = fwd(sw, pkt, ports)$ where $h \in \lambda(sw, ports)_1$), there is no conflict either, as both actions must have been enabled in the original state in the first place. So no conflicts arise for those α .
 - \bullet α is ctrl(pkt, cs):
 - If β is not a *ctrl* or *bsync* action, then the same argument as above holds.
 - The interesting cases occur when β is in $\{ctrl(\cdot), bsync(\cdot)\}$. From $Safe_2(\alpha)$ we know that CP is not order-sensitive, which implies that α and β are independent. Order-insensitivity is a relatively strong condition but it ensures correctness of the lemma and thus partial order reduction. Thus any interleaving of α and β leads to the same state.
 - $ightharpoonup \alpha \text{ is } bsync(sw, xid, cs)$:

The same line of argument applies as for ctrl(pkt, cs), simply exchanging the roles of α and β .

¹⁰ Generalisations by a more clever analysis of the controller program are a future research topic.

Invisibility: We show this for all safe actions separately:

- $\alpha = ctrl(pk, cs)$. The only variables α can change are the *controller.rq*, sw'.fq, sw'.cq (for some switches sw'), and the control state cs. The first three can not appear in φ due to the definition of the specification language. In case the control state changes, α is invisible to φ because $Safe_3(\alpha)$ in Table 1.
- $\alpha = bsync(sw, xid, cs)$. This α only affects brq, sw'.fq, sw'.cq (for some switches sw'), and the control state cs. We know by definition of Specification Language (§2.4) that it cannot refer to brq or any sw'.fq, sw'.cq. In case the control state changes, α is invisible to φ because $Safe_3(\alpha)$ in Table 1.
- $\alpha = fwd(sw, pk, ports)$. Assumption $Safe_3(\alpha)$ in Table 1 guarantees that the only variables α can change, i.e. D.pq or D.rcvq for any D in $\lambda(sw, p)_1 \mid p \in ports$ and sw.pq, actually remain unchanged. Thus it follows by definition that α is invisible to φ .
- $\alpha = brepl(sw, xid)$. Since, by definition of Specification Language (§2.4), the atomic propositions refer neither to any cq nor brq, it follows from the effect of α that only affects sw.cq and brq that any $brepl(\cdot)$ is always invisible.
- $\alpha = recv(h, pk)$. Assumption $Safe_3(\alpha)$ in Table 1 guarantees that φ does not refer to h.rcvq, which is the only variable affected by α , and therefore recv(h, pk) is invisible to φ .

B Controller Programs

Controller Program CP1: A stateless firewall filter with control messages reordering bug. In a bug-free program (the one we used to verify in §4), rule1 should be sent first and followed by a barrier. Property: "neither host should be accessed over SSH". Formally, $\Box(\forall h \in Hosts \forall pkt \in h.rcvq. \neg pkt.SSH)$.

```
1 handler pktIn(sw, pkt):
2 | if allowed_conn[pkt.src][pkt.src_TCP_port][pkt.dest][pkt.dest_TCP_port] then
                                                                                                 /* allowed conn is a fixed
                                                                                                  * whitelist of TCP
                                                                                                  * socket connections
                                                                                                  * (host, TCP_port) -
                                                                                                  * (host, TCP_port)
         send_message(PacketOut(pkt, 2), sw)
         rule1.dest
                            ← pkt.dest
         rule1.dest_TCP_port 

pkt.dest_TCP_port
                          ← 2
         rule1.fwd_port
         rule1.prio
         rule2.src
                             \leftarrow \texttt{pkt.dest}
         rule2.src_TCP_port 

pkt.dest_TCP_port
         rule2.dest ← pkt.src
rule2.dest_TCP_port ← pkt.src_TCP_port
         rule2.fwd_port
         rule2.prio
16
17
18
19
20
21
22
23
24
25
26
27
28
29
30
31
         send_message(FlowMod(add(rule1)), s)
            send_message(FlowMod(add(rule2)), s)
            {\tt send\_message}\left({\tt BarrierReq}({\tt b\_id})\,,\qquad {\tt s}\right)
                                                                // b_id is uniquely associated with an allowed connection
         end
         send_message(PacketOut(pkt, drop), sw)
         drop_rule.dest
                                  ← pkt.dest
         drop_rule.dest_TCP_port ← pkt.dest_TCP_port
                                ← drop
         drop_rule.fwd_port
         drop_rule.prio
                                  ← 1
         forall s ∈ Switches do
          send_message(FlowMod(add(drop_rule)), s)
                                                                   // access restrictions are uniform across all replicas
         end
32
      end
33
34 handler barrierIn(sw, xid):
35 | controller_view[b_id][sw]
      \texttt{controller\_view[b\_id][sw]} \leftarrow \texttt{true}
                                              /*\ {\tt controller\_view}\ {\tt associates}\ {\tt installed}\ {\tt rules}\ ({\tt through}\ {\tt the}\ {\tt respective}\ {\tt b\_id})
                                              \ast for respective allowed connections with switches
```

Controller Program CP2: Stateful inspection firewall (Figure 7b). The property we verify is: "a packet is never dropped by a rule in a switch if the controller is aware of a matching rule being already installed in this switch". Formally: $\Box([drop_m(pkt,sw)] \neg controller_view[pkt.src][pkt.src_TCP_port][pkt.dest][pkt.dest_TCP_port][sw])$ where $[drop_m(pkt,sw)]P$ is short for $[match(sw,pkt,r)]((r.fwd_ports = drop) \Rightarrow P)$.

Controller Program CP3: MAC learning application of verifying absence of loops. In order to keep track of the network devices the packet passes through (i.e. the packet path history), the packet type is augmented with a history bit-field reached, where each bit represents a visited/unvisited switch. As packets are being flooded, their history bit-field is re-written. The loop freedom property asserts that "a packet should not come back to the same switch". Formally, $\Box (\forall sw \in Switches \ \forall pkt \in sw.pq. \neg pkt.reached[sw]).$

 $^{^{\}dagger} \ \text{https://github.com/noxrepo/pox/blob/412a6adb38cb646748c8cfb657549787ab6d2e88/pox/forwarding/12_learning.py}$

```
1 handler pktIn(sw, pkt):
         if pkt.SSH and pkt.dest == S then
if not f then
                                                                                                              // f is initialised as false, pkt is dropped silently
                   drop_rule.prio
                                                  ← 1
                   drop_rule.prio ← pkt.SSH
drop_rule.dest ← pkt.dest
drop_rule.fwd_port ← drop
forall s ∈ Switches do
                        \verb|send_message(FlowMod(add(drop_rule)), s||
11
12
13
14
15
16
17
18
19
20
21
22
23
24
                        {\tt send\_message}({\tt BarrierReq}({\tt b\_id}),
                                                                                                                                                      // b_id is a barrier identifier
                   end
                   send_message(PacketOut(pkt, 2), sw)
                   \begin{array}{lll} \text{rule.prio} & \leftarrow 2 \\ \text{rule.SSH} & \leftarrow \text{pkt.SSH} \\ \text{rule.dest} & \leftarrow \text{pkt.dest} \end{array}
                    rule.fwd_port ← 2
forall s ∈ Switches do
                    send_message(FlowMod(add(rule)), s)
                    end
              end
         else
         end
```

Controller Program CP4: Wrong nesting level bug: Executing the else-branch - shaded red - would violate the policy that "server S (Figure 7a) should not be accessed over SSH", $\Box(\forall pkt \in S.rcvq. \neg pkt.SSH)$.

```
1 handler pktIn(sw, pkt):
                                                                                                                                         // Assumption: a drop-all rule with priority 0 is installed in switch B (Fig.7a)
             if pkt.dest == S and BarrierRes(b_id) not received then
                                                                                                                                                                                                                                                      /* b_id is uniquely associated with rule_S which * overrides the drop-all entry at B, and
                                                                                                                                                                                                                                                          \boldsymbol{*} allows packets to be forwarded to S through
                                                                                                                                                                                                                                                            * port 2
                              if not packets_held[sw][pkt] then
                                                                                                                                                             /* packets_held is temporarily storing packets sent by B until consistent
                                                                                                                                                                 * update is complete
*/
                                          packets\_held[sw][pkt] \leftarrow true
                                         \texttt{rule\_S} \leftarrow \big\{ \{\texttt{dest} \leftarrow \texttt{S}\} \,, \ \{\texttt{fwd\_port} \leftarrow 2\} \,, \ \{\texttt{prio} \leftarrow 2\} \big\}
                                          send_message(FlowMod(add(rule_S)), B)
                                         send_message(BarrierReq(b_id),
                               \quad \mathbf{end} \quad
                     else
 10
11
12
                       send_message(PacketOut(pkt, 2), sw)
                     end
| 12 | 3 | handler barrierIn(sw, xid): | 14 | if xid == b_id then | 15 | rule_S - { {dest - S}, forall s ∈ Switches \{B} \ | send_message(FlowMotend to the shift of the shift
                              rule\_S \leftarrow \{\{dest \leftarrow S\}, \{fwd\_port \leftarrow 2\}, \{prio \leftarrow 2\}\} forall s \in Switches \setminus \{B\} do
                                                                                                                                                                                                                                                                                                                                            // all switches except B
                                  send_message(FlowMod(add(rule_S)), s)
                                while packets_held[swi][p] for some (p, swi) and p.dest == S do
                                                                                                                                                                                                                                                                         // swi is the switch packet p was sent from
                                        packets_held[swi][p] ← false
                                         send_message(PacketOut(p, 2), swi)
```

Controller Program CP5: Consistent updates. We verify the property that "a packet destined to server S is never dropped at any switch". Formally: $\Box([drop_{mf}(pkt,sw)] \neg (pkt.dest = S))$, where $[drop_{mf}(pkt,sw)]P$ is short for $[match(sw,pkt,r)]((r.fwd_ports = drop) \Rightarrow P) \land [fwd(sw,pkt,fwd_ports)]((fwd_ports = drop) \Rightarrow P)$.