MoVie: Revisiting Modulated Convolutions for Visual Counting and Beyond

Duy-Kien Nguyen, Vedanuj Goswami, Xinlei Chen Facebook AI Research (FAIR)

ABSTRACT

This paper focuses on visual counting, which aims to predict the number of occurrences given a natural image and a query (e.g. a question or a category). Unlike most prior works that use explicit, symbolic models which can be computationally expensive and limited in generalization, we propose a simple and effective alternative by revisiting modulated convolutions that fuse the query and the image locally. Following the design of residual bottleneck, we call our method MoVie, short for Modulated conVolutional bottlenecks. Notably, MoVie reasons implicitly and holistically and only needs a single forward-pass during inference. Nevertheless, MoVie showcases strong performance for counting: 1) advancing the state-of-the-art on counting-specific VQA tasks while being more efficient; 2) outperforming prior-art on difficult benchmarks like COCO for common object counting; 3) helped us secure the first place of 2020 VQA challenge when integrated as a module for 'number' related questions in generic VQA models. Finally, we show evidence that modulated convolutions such as MoVie can serve as a general mechanism for reasoning tasks beyond counting.

1 Introduction

We focus on visual counting: given a natural image and a query, it aims to predict the correct number of occurrences in the image corresponding to that query. The query is generic, which can be a natural language question (e.g. 'how many kids are on the sofa') or a category name (e.g. 'car'). Since visual counting requires open-ended query grounding and multiple steps of visual reasoning Zhang et al. (2018), it is a unique testbed to evaluate a machine's ability to understand multi-modal data.

Mimicking how humans count, most existing counting modules Trott et al. (2018) adopt an intuitiondriven reasoning procedure, which performs counting iteratively by mapping candidate image regions to symbols and count them explicitly based on relationships (Fig. 1, top-left). While interpretable, modeling regions and relations repeatedly can be expensive in computation Jiang et al. (2020). And more importantly, counting is merely a single visual reasoning task – if we consider the full spectrum of reasoning tasks (*e.g.* logical inference, spatial configuration), it is probably infeasible to manually design specialized modules for every one of them (Fig. 1, bottom-left).

In this paper, we aim to establish a simple and effective alternative for visual counting without explicit, symbolic reasoning. Our work is built on two research frontiers. First, on the synthetic CLEVR dataset Johnson et al. (2017), it was shown that using queries to directly modulate convolutions can lead to major improvements in the ConvNet's reasoning power (e.g. achieving near-perfect 94% accuracy on counting) Perez et al. (2018). However, it was difficult to transfer this finding to natural images, partially due to the dominance of bottom-up attention features that represent images with sets of regions Anderson et al. (2018). Interestingly, recent analysis discovered that plain convolutional feature maps can be as powerful as region features Jiang et al. (2020), which becomes a second step-stone for our approach to compare fairly against region-based counting modules.

Motivated by fusing multi-modalities *locally* for counting, the central idea behind our approach is to revisit convolutions modulated by query representations. Following ResNet He et al. (2016), we choose bottleneck as our basic building block, with each bottleneck being modulated once. Multiple bottlenecks are stacked together to form our final module. Therefore, we call our method **MoVie**: **Mo**dulated con**V**olutional bottlenecks. Inference for MoVie is performed by a simple, feed-forward pass holistically on the feature map, and reasoning is done implicitly (Fig. 1, top-right).

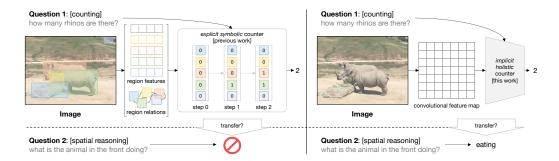


Figure 1: We study visual counting. Different from previous works that perform explicit, symbolic counting (left), we propose an implicit, holistic counter, MoVie, that directly modulates convolutions (right) and can outperform state-of-the-art methods on multiple benchmarks. Its simple design also allows potential generalization beyond counting to other visual reasoning tasks (bottom).

MoVie demonstrates strong performance. First, it improves the state-of-the-art on several VQA-based counting benchmarks (HowMany-QA Trott et al. (2018) and TallyQA Acharya et al. (2019)), while being more efficient. It also works well on counting common objects, significantly outperforming all previous approaches on challenging datasets like COCO Lin et al. (2014). Furthermore, we show MoVie can be easily plugged into generic VQA models and improve the 'number' category on VQA 2.0 Goyal et al. (2017) – and with the help of MoVie, we won the **first** place of 2020 VQA challenge. To better understand this implicit model, we present detailed ablative analysis and visualizations of MoVie, and notably find it improves upon its predecessor FiLM Perez et al. (2018) across all the counting benchmarks we experimented, with a similar computation cost.

Finally, we validate the feasibility of MoVie for reasoning tasks beyond counting (Fig. 1, bottom-right) by its near-perfect accuracy on CLEVR and competitive results on GQA Hudson & Manning (2019a). These evidences suggest that modulated convolutions such as MoVie can potentially serve as a general mechanism for visual reasoning. Code will be made available.

2 RELATED WORK

Here we discuss related works to the counting module, see works related to the task in appendix.

Explicit counting/reasoning modules. Trott et al. (2018) was among the first to treat counting differently from other types of questions, and cast the task as a sequential decision making problem optimized by reinforcement learning. A similar argument for distinction was presented in Zhang et al. (2018), which took a step further by showing their fully-differentiable method can be attached to generic VQA models as a module. However, the idea of modular design for VQA was not new – notably, several seminal works Andreas et al. (2016); Hu et al. (2017) have described learnable procedures to construct networks for visual reasoning, with reusable modules optimized for particular capabilities (*e.g.* count, compare). Our work differs from such works in philosophy, as they put more emphasis (and likely bias) on interpretation whereas we seek data-driven, general-purpose components for visual reasoning.

Implicit reasoning modules. Besides modulated convolutions Perez et al. (2018); De Vries et al. (2017), another notable work is Relation Network Santoro et al. (2017), which learns to represent pair-wise relationships between features from different locations through simple MLPs, and showcases super-human performance on CLEVR. The counter from TallyQA Acharya et al. (2019) followed this idea and built two such networks – one among foreground regions, and one between foreground and background. However, their counter is still based on regions, and neither generalization as a VQA module nor to other counting/reasoning tasks is shown.

Because existing VQA benchmarks like VQA 2.0 also include counting questions, generic VQA models Fukui et al. (2016); Yu et al. (2019) without explicit counters also fall within the scope of 'implicit' ones when it comes to counting. However, a key distinction of MoVie is that we fuse multi-modal information *locally*, which will be covered in detail in Sec. 3.1 next.

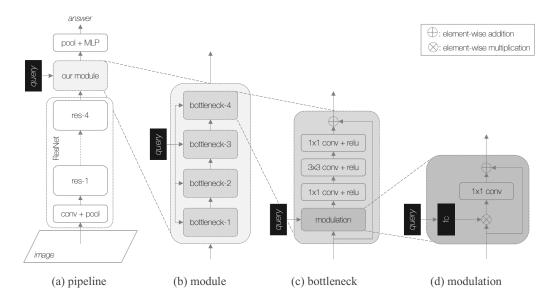


Figure 2: **Overview of MoVie** which can be placed on top of any convolutional features. The module consists of several modulated convolutional bottlenecks. Each bottleneck is a simple modified version of the residual bottleneck, with an additional modulation block before the first convolution. The output of the module is average pooled and fed into a two-layer MLP for the final answer.

3 COUNTING WITH MODULATIONS

3.1 MODULATED CONVNET

Motivation. Why choosing modulated convolutions for counting? Apart from empirical evidence on synthetic dataset Perez et al. (2018), we believe the fundamental motivation lies in the convolution operation itself. Since ConvNets operate on feature maps with *spatial* dimensions (height and width), the extra modulation – in our case the query representation – is expected to be applied densely to all locations of the map in a fully-convolutional manner. This likely suits visual counting well for at least two reasons. First, counting (like object detection) is a *translation-equivariant* problem: given a fixed-sized local window, the outcome changes as the input location changes. Therefore, a *local* fusion scheme like modulated convolutions is more preferred compared to existing fusion schemes Fukui et al. (2016); Yu et al. (2017), which are typically applied after visual features are pooled into a single *global* vector. Second, counting requires exhaustive search over all possible locations, which puts the dominating bottom-up attention features Anderson et al. (2018) that sparsely sample image regions at a disadvantage in *recall*, compared to convolutional features that output responses for each and every location.

Pipeline and module. In Fig. 2 (a) we show the overall pipeline. The output convolutional features from a standard ConvNet (*e.g.* ResNet) are fed into the MoVie module at the top. The module consists of four modulated convolutional bottlenecks (Fig. 2 (b)). Each bottleneck receives the query as an extra input to modulate the feature map and outputs another same-sized feature map. The final output after several stages of local fusion is average pooled and fed into a two-layer MLP classifier (with ReLU) to predict the answer. Note that we do *not* apply fusion between query and the global pooled vector: all the interactions between query and image occur in modulated bottlenecks *locally*.

Bottleneck. As depicted in Fig. 2 (c), MoVie closely follows the original ResNet bottleneck design, which is both lightweight and effective for learning visual representations He et al. (2016). The only change is that: before the first 1×1 convolution layer, we insert a modulation block that takes the query representation as a side information to modulate the feature maps, which we detail next.

¹In fact, the module can be placed in earlier stages, or even be split across different stages. However, we didn't find it help much but incurs extra computation overhead that computes convolutional features *twice* if used as a module for generic VQA models. That's why we stick to the top.

Modulation. We start with Feature-wise Linear Modulation (FiLM) Perez et al. (2018) and introduce notations. Since the modulation operation is the same across all feature vectors, we simplify by just focusing on one single vector $\mathbf{v} \in \mathbb{R}^C$ on the feature map, where C is the channel size. FiLM modulates \mathbf{v} with linear transformations per channel and the output $\bar{\mathbf{v}}_{\text{FiLM}}$ is:

$$\bar{\mathbf{v}}_{\text{FiLM}} = (\mathbf{v} \otimes \gamma) \oplus \beta, \tag{1}$$

where \otimes is element-wise multiplication, \oplus is element-wise addition (same as normal vector addition). Intuitively, $\gamma \in \mathbb{R}^C$ scales the feature vector and $\beta \in \mathbb{R}^C$ does shifting. Both γ and β are conditioned on the query representation $\mathbf{q} \in \mathbb{R}^D$ through $\mathbf{F} \subset \mathbf{W}$ weights $\{\mathbf{W}_{\gamma}, \mathbf{W}_{\beta}\} \in \mathbb{R}^{D \times C}$.

One crucial detail that stabilizes FiLM training is to predict the *difference* $\Delta \gamma$ rather than γ itself, where $\gamma = \mathbf{1} \oplus \Delta \gamma$ and $\mathbf{1}$ is an all-one vector. This essentially creates a residual connection, as:

$$\bar{\mathbf{v}}_{\text{FiLM}} = [\mathbf{v} \otimes (\mathbf{1} \oplus \Delta \gamma)] \oplus \beta = \mathbf{v} \oplus [(\mathbf{v} \otimes \Delta \gamma) \oplus \beta].$$

We can then view $\mathcal{F}_{FiLM} \triangleq (\mathbf{v} \otimes \Delta \gamma) \oplus \beta$ as a residual function for modulation, conditioned jointly on \mathbf{v} and \mathbf{q} and will be added back to \mathbf{v} . This perspective creates opportunities for us to explore other, potentially better forms of $\mathcal{F}(\mathbf{v}, \mathbf{q})$ for counting.

The modulation block for MoVie is shown in Fig. 2 (d). The modulation function is defined as: $\mathcal{F}_{\text{MoVie}} \triangleq \mathbf{W}^T(\mathbf{v} \otimes \Delta \gamma)$ where $\mathbf{W} \in \mathbb{R}^{C \times C}$ is a learnable weight matrix that can be easily converted to a 1×1 convolution in the network. Intuitively, instead of using the output of $\mathbf{v} \otimes \Delta \gamma$ directly, this weight matrix learns to output C inner products between \mathbf{v} and $\Delta \gamma$ weighted individually by each column in \mathbf{W} . Such increased richness allows the model to potentially capture more intricate relationships. Our final formulation for MoVie is:

$$\bar{\mathbf{v}}_{\text{MoVie}} = \mathbf{v} \oplus \mathbf{W}^T (\mathbf{v} \otimes \Delta \gamma). \tag{2}$$

Note that we also removed β and thus saved the need for W_{β} . Compared to FiLM, the parameter count of MoVie can be *fewer*, depending on the relative size of channel C and query dimension D.

Scale robustness. One concern on using convolutional feature maps directly for counting is on its sensitiveness to input image scales, as ConvNets are fundamentally not scale-invariant. Region-based counting models Trott et al. (2018); Zhang et al. (2018) tend to be more robust to scale changes, as their features are computed on fixed-shaped ($e.g.7\times7$) features regardless of the sizes of the corresponding bounding boxes in pixels Ren et al. (2015). We find two implementation details helpful to remedy this issue. First is to always keep the input size fixed. Given an image, we resize and pad it to a global maximum size, rather than maximum size within the batch (which can vary based on aspect-ratios of sampled images). Second, we employ multi-scale training, by uniformly sampling the target image size from a pre-defined set (e.g. shorter size 800 pixels). Note that input size and image size can be decoupled, and the gap is filled by zero-padding.

Query representation. We consider two types of queries: questions Trott et al. (2018) or class names Chattopadhyay et al. (2017). We map either into a single vector **q**, see appendix for details.

3.2 MoVie as a Counting Module

An important property of a question-based visual counter is to see if it can be integrated as a *module* for generic VQA models Zhang et al. (2018). At a high-level, state-of-the-art VQA models Jiang et al. (2018); Yu et al. (2019) follow a common paradigm: Obtain an image representation $\mathbf{i} \in \mathbb{R}^{C'}$ and a question representation $\mathbf{q} \in \mathbb{R}^D$, then apply a fusion scheme (*e.g.* Fukui et al. (2016)) to produce the final answer \mathbf{a} . A VQA loss \mathbb{L} against ground truth $\hat{\mathbf{a}}$ is computed to train the model (Fig. 3 (a)).

While a naïve approach that directly appends pooled features $\mathbf{v} \in \mathbb{R}^C$ from MoVie to \mathbf{i} (Fig. 3 (b)) likely suffers from feature co-adaptation Hinton et al. (2012), we follow a three-branch training scheme Wang et al. (2019); Qi et al. (2020) by adding two *auxiliary*, training-only branches: One trains the original VQA model just with \mathbf{i} , and the other trains a normal MoVie with \mathbf{v} and MLP. All three branches are assigned an equal loss weight. The fusion parameters for \mathbf{i} and the joint branch ($\mathbf{i}+\mathbf{v}$) are not shared. This setup forces the network to learn powerful representations within \mathbf{i} and \mathbf{v} , as they have to separately minimize the VQA loss. During testing, we only use the joint branch, leading to significant improvements especially on 'number' related questions for VQA *without* sacrificing inference speed (Fig. 3 (c)).

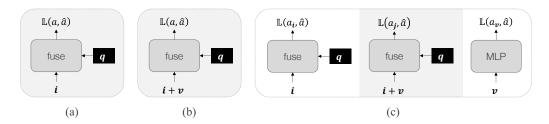


Figure 3: **MoVie as a counting module** for VQA. (a) A high-level overview of the current VQA systems, image i and question q are fused to predict the answer a. (b) A naïve approach to include MoVie as a counting module: directly add pooled features v (with one FC to match dimensions) to i. (c) Our final design to train with two auxiliary losses on i and v, while during testing only using the joint branch a_i . Shaded areas are used for both train and test; white areas are train-only.

Design	β	\oplus	ACC ↑	RMSE ↓	# bottlenecks	ACC ↑	RMSE ↓
$ar{\mathbf{v}}_{FiLM}$	/	1	57.1	2.67	1	57.2	2.65
$ar{\mathbf{v}}_{ ext{MoVie}}$	Х	1	58.4	2.60	2	58.0	2.63
	/	Х	58.2	2.63	3	58.2	2.62
V _{Mo} Vie	Х	Х	57.9	2.64	4	58.4	2.60
variants	1	1	58.5	2.63	5	58.5	2.63

⁽a) **MoVie** *vs*. FiLM. ⊕: residual connection.

(b) Number of modulated bottlenecks.

Test size

400

ACC ↑

53.9

RMSE ↓

2.92

Fixed input size	Test size	ACC ↑	RMSE ↓	Train size
	400	22.1	4.70	
X	600	36.0	3.16	800
	800	56.2	2.68	
	400	53.9	2.92	
✓	600	57.3	2.69	{400,600,800
	800	58.4	2.60	

⁸⁰⁰ 600 57.3 2.69 800 58.4 2.60 400 56.5 2.78 ,600,800} 600 58.8 2.66 800 58.8 2.59

Table 1: **Ablative analysis** on HowMany-QA *val* set. MoVie modulation design outperforms FiLM under fair comparisons; both fixing input size and multi-scale training improve robustness to scales.

4 EXPERIMENTS

We conduct a series of experiments to validate the effectiveness of MoVie. By default, we use Adam Kingma & Ba (2015) optimizer, with batch size 128 and base learning rate $1e^{-4}$; momentum 0.9 and 0.98. We start training by linearly warming up learning rate from $2.5e^{-5}$ for 3 epochs Yu et al. (2019). The rate is decayed by $0.1 \times$ after 10 epochs and we finish training after 13 epochs.

4.1 VISUAL COUNTING

For visual counting, we have two tasks: open-ended counting with question queries where we ablated our design choices, and counting common object with class queries.

Open-ended counting benchmarks. Two datasets are used to counting with question queries. First is HowMany-QA Trott et al. (2018) where the *train* set questions are extracted from VQA 2.0 *train* and Visual Genome (VG) Krishna et al. (2017). The *val* and *test* sets are taken from VQA 2.0 *val* set. Each ground-truth answer is a number between 0 to 20. Extending HowMany-QA, the TallyQA Acharya et al. (2019) dataset augments the *train* set by adding synthetic counting questions automatically generated from COCO annotations. They also split the *test* set into two parts: *test-simple* and *test-complex*, based on whether the question requires advanced reasoning capability. The answers range between 0 and 15. For both datasets, accuracy (ACC, higher-better) and standard RMSE (lower-better) Acharya et al. (2019) are metrics used for evaluation.

⁽c) Fixed vs. batch-dependent input size.

⁽d) Multi-scale vs. single-scale training.

Method	Backbone	#params	FLOPs	HowM	Iany-QA	TallyQA-Simple		TallyQA-Complex	
Method	Dackbolle	(M)	(G)	ACC ↑	$RMSE \downarrow$	ACC ↑	$RMSE \downarrow$	ACC ↑	RMSE↓
MUTAN (2017)	R-152	60.2	-	45.5	2.93	56.5	1.51	49.1	1.59
Count module (2018)	R-101	44.6	-	54.7	2.59	70.5	1.15	50.9	1.58
IRLC (2018)	R-101	44.6	-	56.1	2.45	-	-	-	-
TallyQA (2019)	R-101+152	104.8	1883.5	60.3	2.35	71.8	1.13	56.2	1.43
TallyQA (FG-Only)	R-101	44.6	1790.9	-	-	69.4	1.18	51.8	1.50
MoVie	R-50	25.6	176.1	61.2	2.36	70.8	1.09	54.1	1.52
MoVie	X-101	88.8	706.3	64.0	2.30	74.9	1.00	56.8	1.43

Table 2: **Open-ended counting** on Howmany-QA and TallyQA *test* set. MoVie outperforms prior arts with lower parameter counts and FLOPs. X: ResNeXt Xie et al. (2017).

We first conduct ablative analysis on HowMany-QA for important design choices in MoVie. Here, we use fixed ResNet-50 features pre-trained on VG Jiang et al. (2020), and train MoVie on HowMany-QA *train*, evaluate on *val*. The results are summarized in Tab. 1.

Modulation design. In Tab. 1a, we compare MoVie design with FiLM Perez et al. (2018): All other settings (*e.g.* the number of bottlenecks) are fixed and only $\bar{\mathbf{v}}_{\text{MoVie}}$ is replaced with $\bar{\mathbf{v}}_{\text{FiLM}}$ in our module (see Eq. 1 and 2). We also experimented other variants of $\bar{\mathbf{v}}_{\text{MoVie}}$ by switching on/off β and the residual connection (\oplus). The results indicate that: 1) The added linear mapping (\mathbf{W}) is helpful for counting – all MoVie variants outperform original FiLM; 2) the residual connection also plays a role and benefits accuracy; 3) With \mathbf{W} and \oplus , β is less essential for counting performance.

Number of bottlenecks. We then varied the number of modulated bottlenecks, with results shown in Table 1b. We find the performance saturates around 4, but stacking multiple bottlenecks is useful compared to using a single one. We observe the same trend with FiLM but with weaker performance.

Scale robustness. The last two tables 1c and 1d ablate our strategy to deal with input scale changes. In Tab. 1c we set a single scale (800 pixels shorter side) for training, and vary the scales during testing. If we only pad images to the largest size *within* the batch, scale mismatch drastically degenerate the performance (top 3 rows). By padding the image to the maximum fixed input size, it substantially improves the robustness to scales (bottom 3 rows). Tab. 1d additionally adds multi-scale training, showing it further helps scale robustness. We use both strategies for the rest of the paper.

Open-ended counting results. We report *test* set on counting questions for both HowMany-QA and TallyQA in Tab. 2. Even with ResNet-50, MoVie already achieves strong results, *e.g.* outperforming previous work on HowMany-QA in accuracy and TallyQA (FG-Only). With a ResNeXt-101 backbone Xie et al. (2017), we can surpass all the previous models by a large margin *e.g.* ~4% in absolute accuracy on HowMany-QA. The same also holds on TallyQA, where we achieve better performance for both simple and complex questions. Note we also have lower parameter counts and FLOPs.

Visualization. We visualize the activation maps produced by the last modulated bottleneck for several complex questions in TallyQA (Fig. 4). Specifically, we compute the normalized ℓ_2 -norm map per-location on the feature map Malinowski et al. (2018). The attention on the question is also visualized by using attention weights Nguyen & Okatani (2018) from the question encoder. First two rows give successful examples. On the left, MoVie is able to focus on the relevant portions of the image to produce the correct count number, and can extract key words from the question. We further modified the questions to be more general (right), and even with a larger number to count, MoVie can give the right answers. Four failure cases are shown in the last two rows, where the model either fails to predict the correct answer, or produces wrong attention maps to begin with.

Common object counting. Second, we apply MoVie to common object counting, where the query is an object category. Following standard practice, we choose ResNet-50 pre-trained on ImageNet Deng et al. (2009) as backbone which is also fine-tuned. Due to the skewed distribution between zero and non-zero answers, we perform balanced sampling during training.



Figure 4: Visualizations of attention maps on images and questions for several complex examples in TallyQA. First two rows show successful cases, and last two shows four failure ones. Best viewed in color on a computer screen. See text for detailed explanations.

Method	Instance supervision	RMSE↓	RMSE-nz \downarrow	rel-RMSE↓	rel-RMSE-nz↓
LC-ResFCN (2018)	✓	0.38	2.20	0.19	0.99
glance-noft-2L (2017)	X	0.42	2.25	0.23	0.91
CountSeg (2019)	X	0.34	1.89	0.18	0.84
Faster R-CNN (2019)	✓	0.35	1.88	0.18	0.80
MoVie	Х	0.30	1.49	0.19	0.67

Table 3: **Common object counting** on COCO *test* with various RMSE metrics. MoVie outperforms prior state-of-the-arts without instance-level supervision.

Results on COCO Lin et al. (2014) are summarized in Tab. 3, where we compared against not only the state-of-the-art counting approach CountSeg Cholakkal et al. (2019), but also the latest improved version of Faster R-CNN. In addition to RMSE, three variants are introduced in Chattopadhyay et al. (2017) with different focuses. MoVie outperforms all the methods on three metrics and comes as a close second for the remaining one *without* using any instance-level supervision. For more details and results on Pascal VOC Everingham et al. (2015), see appendix.

4.2 VISUAL QUESTION ANSWERING

Next, we explore MoVie as a counting module for generic VQA models. We use choose MCAN Yu et al. (2019), the 2019 VQA challenge winner, as our target model (see appendix for Pythia Jiang et al. (2018), the 2018 winner). For fair comparisons, we only use single-scale training, and adopt the learning rate schedule from MCAN to train MoVie using fixed ResNet-50 features.

Method	Test set	Yes/No ↑	Number ↑	Other ↑	Overall ↑
MoVie		82.48	49.26	54.77	64.46
MCAN-Small (2019)	val	83.59	46.71	57.34	65.81
MCAN-Small + MoVie (naïve fusion)	vai	83.25	49.36	57.18	65.95
MCAN-Small + MoVie		84.01	50.45	57.87	66.72
MCAN-Large + X-101 (2020)	test-dev	88.46	55.68	62.85	72.59
MCAN-Large + X-101 + MoVie	iesi-aev	88.39	57.05	63.28	72.91

Table 4: Top: We study different ways to incorporate MoVie as a **counting module** for generic VQA models. Bottom: we show consistent improvement especially for 'number' questions on *test-dev*.

Method	CNN+LSTM	BottomUp (2018)	MAC (2018)	NSM* (2019b)	MoVie	Humans
Overall ↑	46.6	49.7	54.1	63.2	57.1	89.3
Binary ↑	63.3	66.6	71.2	78.9	73.5	91.2
Open ↑	31.8	34.8	38.9	49.3	42.7	87.4

Table 5: **Reasoning** on GQA *test* set to show the generalization of MoVie beyond counting (*: uses scene-graph supervision Krishna et al. (2017)). We also report 97.42% on CLEVR *test* set.

The top section of Tab. 4 shows our analysis of different designs to incorporate MoVie into MCAN-Small (Sec. 3.2). We train all models on VQA 2.0 *train* and report the breakdown scores on *val*. Trained individually, MoVie outperforms MCAN in 'number' questions by a decent margin, but lags behind in other questions. Directly adding features from MoVie (naïve fusion) shows limited improvement, while our final three-branch fusion scheme is much more effective: increasing accuracy on all types with a strong emphasis on 'number' while keeping added cost minimum (see appendix).

In the bottom section of Tab. 4, we further verified the effectiveness of MoVie and the fusion scheme on the *test-dev* split of VQA 2.0, switching the base VQA model to MCAN-Large, the backbone to ResNeXt-101, and using more data (VQA 2.0 *train+val* and VG) for training. We find MoVie consistently strengthens the counting ability. Thanks to MoVie, our entry won the **first** place of 2020 VQA challenge, achieving a *test-std* score of 76.29 and *test-challenge* 76.36.

4.3 BEYOND COUNTING

Finally, to explore the capability of our model beyond counting, we evaluate MoVie on the CLEVR dataset Johnson et al. (2017). We train our model with a ImageNet pre-trained ResNet-101 for 45 epochs, and report a (near-perfect) *test* set accuracy of 97.42% – similar to the observation made in FiLM. This suggests it is the general idea of modulated convolutions that helped achieving strong performance on CLEVR, rather than specific forms presented in Perez et al. (2018).

Since CLEVR is synthetic, we also initiate an exploration of MoVie on the recent natural-image reasoning dataset, GQA Hudson & Manning (2019a). We use ResNeXt-101 from VG and report competitive results in Tab. 5 without using extra supervisions like scene-graph Krishna et al. (2017). Despite simpler architecture compared to models like MAC Hudson & Manning (2018), we demonstrate better overall accuracy with a larger gain on open questions.

5 Conclusion

In this paper, we propose a simple and effective model named MoVie for visual counting by revisiting modulated convolutions that fuse queries to images locally. Different from previous works that perform explicit, symbolic reasoning, counting is done implicitly and holistically in MoVie and only needs a single forward-pass during inference. We significantly outperform state-of-the-arts on *three* major benchmarks in visual counting, namely HowMany-QA, Tally-QA and COCO; and show that MoVie can be easily incorporated as a module for general VQA models like MCAN to improve accuracy on 'number' related questions on VQA 2.0. The strong performance helped us secure the first place in the 2020 VQA challenge. Finally, we show MoVie can be directly extended to perform well on datasets like CLEVR and GQA, suggesting modulated convolutions as a general mechanism can be useful for other reasoning tasks beyond counting.

RELATED WORK FOR COUNTING TASKS

Specialized counting. Counting for specialized objects has a number of practical applications Marsden et al. (2018), including but are not limited to cell counting Xie et al. (2018), crowd counting Sindagi & Patel (2017), vehicle counting Onoro-Rubio & López-Sastre (2016), wild-life counting Arteta et al. (2016), etc. While less general, they are important computer vision applications to respective domains, e.g. medical and surveillance. Standard convolution filters are used extensively in state-of-the-art models Cheng et al. (2019) to produce density maps that approximate the target count number in a local neighborhood. However, such models are designed to deal exclusively with a single category of interest, and usually require point-level supervision Sindagi & Patel (2017) in addition to the ground-truth overall count number for training.

Another line of work on specialized counting is psychology-inspired Cutini & Bonato (2012), which focuses on the phenomenon coined 'subitizing' Kaufman et al. (1949), that humans and animals can immediately tell the number of salient objects in a scene using holistic cues Zhang et al. (2015). It is specialized because the number of objects is usually limited to be small (e.g. up to 4 Zhang et al. (2015)).

General visual counting. Lifting the restrictions of counting one category or a few items at a time, more general task settings for counting have been introduced. Generalizing to multiple semantic classes and more instances, common object counting Chattopadhyay et al. (2017) as a task has been explored with a variety of strategies such as detection Ren et al. (2015), ensembling Galton (1907), or segmentation Laradji et al. (2018). The most recent development in this direction Cholakkal et al. (2019) also adopts a density map based approach, achieving state-of-the-art with weak, image-level supervision alone. Even more general is the setting of open-ended counting, where the counting target is expressed in natural language questions Acharya et al. (2019). This allows more advanced 'reasoning' task to be formulated involving objects, attributes, relationships, and more. Our module is designed for these general counting tasks, with the modulation coming from either a question or a class embedding.

IMPLEMENTATION DETAILS В

In our experiments, query representations $\mathbf{q} \in \mathbb{R}^D$ have two types: questions and categories.

Question representation. We use LSTM and Self Attention (SA) layers Vaswani et al. (2017) for question encoding Yu et al. (2019). It was shown in Natural Language Processing (NLP) research that adding SA layers helps to produce informative and discriminative language representations Devlin et al. (2019); and we also empirically observe better results (0.7% improvement in accuracy and 0.1 reduction in RMSE according to our analysis on HowMany-QA Trott et al. (2018) val set). Specifically, a question (or sentence in NLP) consisting of N words is first converted into a sequence $\mathbf{Q}^0 = \{w_1^0, \dots, w_N^0\}$ of N 300-dim GloVe word embeddings Pennington et al. (2014), which are then fed into a one-directional LSTM followed by a stacked of L=4 layers of self attention:

$$\mathbf{Q}^{1} = \overrightarrow{LSTM}(\mathbf{Q}^{0}), \tag{3}$$

$$\mathbf{Q}^{l} = SA_{l}(\mathbf{Q}^{l-1}), \tag{4}$$

$$\mathbf{Q}^l = \mathrm{SA}_l(\mathbf{Q}^{l-1}),\tag{4}$$

where $\mathbf{Q}^l = \{w_1^l, \dots, w_N^l\}, l \in \{2, \dots, L+1\}$ is the D = 512 dimensional embedding for each word in the question after the (l-1)-th SA layer. We cap all the questions to the same length N as in common practice and pad all-zero vectors to shorter questions Nguyen & Okatani (2018).

Our design for the self-attention layer closely follows Vaswani et al. (2017) and uses multi-head attentions (h=8 heads) with each head having $D_k=D/h$ dimensions and attend with a separate set of keys, queries, and values. Layer normalization and feed-forward network are included without position embeddings.

Given the final \mathbf{Q}^{L+1} , to get the conditional vector \mathbf{q} , we resort to a summary attention mechanism Nguyen & Okatani (2018). A two-layer 512-dim MLP with ReLU non-linearity is applied to compute an attention score s_n for each word representation w_N^{L+1} . We normalize all scores by softmax to derive attention weights α_n and then compute an aggregated representation q via a weighted summation over \mathbf{Q}^{L+1} .

Method	Instance supervision	RMSE ↓	RMSE-nz↓	rel-RMSE↓	rel-RMSE-nz↓
LC-ResFCN (2018)	1	0.31	1.20	0.17	0.61
LC-PSPNet (2018)	1	0.35	1.32	0.20	0.70
glance-noft-2L (2017)	X	0.50	1.83	0.27	0.73
CountSeg (2019)	Х	0.29	1.14	0.17	0.61
MoVie	Х	0.36	1.37	0.18	0.56

Table 6: **Common object counting** on VOC *test* set with various RMSE metrics.

Object detection based counting. We train a Faster R-CNN Ren et al. (2015) with feature pyramid networks Lin et al. (2017) using the latest implementation on Detectron2 Wu et al. (2019). For fair comparison, we also use a ResNet-50 backbone He et al. (2016) pre-trained on ImageNet, the same for our counting module. The detector is trained on the *train2014* split of COCO images, which is referred as the *train* set for common object counting Chattopadhyay et al. (2017). We train the network for 90K iterations, reducing learning rate by 0.1× at 60K and 80K iterations – starting from a base learning rate of 0.02. The batch size is set to 16. Both left-right flipping and scale augmentation (randomly sampling shorter-side from {640, 672, 704, 736, 768, 800}) are used. The reference AP Ren et al. (2015) on COCO *val2017* split is 37.1. We directly convert the testing output of the detector to the per-category counting numbers.

C DEFINITION OF RMSE VARIANTS

Besides accuracy and RMSE,² object counting Chattopadhyay et al. (2017) additionally proposed several variants of RMSE to evaluate a system's counting ability. For convenience, we also include them here. The standard RMSE is defined as:

RMSE =
$$\sqrt{\frac{1}{M} \sum_{i=1}^{M} (\hat{c}_i - c_i)^2}$$
, (5)

where \hat{c}_i is ground-truth, c_i is prediction, and N is the number of examples. Focusing more on non-zero counts, RMSE-nz tries to evaluate a model's counting ability on harder examples where the answer is at least one:

RMSE-nz =
$$\sqrt{\frac{1}{M_{nz}} \sum_{i \in \{i | \hat{c}_i > 0\}} (\hat{c}_i - c_i)^2}$$
, (6)

where M_{nz} is the number of examples where ground-truth is non-zero. To penalize the mistakes when the count number is small (as making a mistake of 1 when the ground-truth is 2 is more serious than when the ground-truth is 100), rel-RMSE is proposed as:

rel-RMSE =
$$\sqrt{\frac{1}{M} \sum_{i=1}^{M} \frac{(\hat{c}_i - c_i)^2}{\hat{c}_i + 1}}$$
. (7)

And finally, rel-RMSE-nz is used to calculate the relative RMSE for non-zero examples – both challenging and aligned with human perception.

D COMMON OBJECTS COUNTING ON VOC

As mentioned in Sec. 4.1 of the main paper, we present the performance of MoVie on *test* split of Pascal VOC counting dataset in Tab. 6. Different from COCO, the VOC dataset is much smaller with 20 object categories Everingham et al. (2015). We can see that MoVie achieves comparable results to the state-of-the-art method, CountSeg Cholakkal et al. (2019) in two relative metrics (rel-RMSE and rel-RMSE-nz) and falls behind in RMSE and RMSE-nz. In contrast, as shown in Tab. 3,

²https://en.wikipedia.org/wiki/Root-mean-square_deviation

	# Train params (M)	# Test params (M)	Train mem (G)	Train speed (s/iter)
MCAN-Large (2019)	218.2	218.2	10.5	0.84
MCAN-Large + MoVie	260.2	241.2	11.7	0.89

Table 7: Adding MoVie as a module to MCAN. Training speed is $\sim 5\%$ slower, and the additional parameters during testing is minimal ($\sim 10\%$) as it uses the joint branch only.

Method	Test set	Yes/No↑	Number ↑	Other ↑	Overall ↑
MCAN-Large + X-101 (2020)	test-dev	88.46	55.68	62.85	72.59
MCAN-Large + X-101 + MoVie	iesi-aev	88.39	57.05	63.28	72.91
Pythia + X-101 (2018)	test-dev	84.13	45.98	58.76	67.76
Pythia + $X-101 + MoVie$	iesi-aev	85.15	53.25	59.31	69.26

Table 8: **VQA accuracy** of Pythia with and without MoVie on VQA 2.0 *test-dev* set.

MoVie outperforms CountSeg on COCO with a significant margin on three RMSE metrics. The performance difference in two datasets suggests that MoVie scales better than CountSeg in terms of dataset size and number of categories. Moreover, the maintained advantage on relative metrics indicates the output of MoVie is better aligned with human perception Chattopadhyay et al. (2017).

E COUNTING MODULE FOR VQA ARCHITECTURES

As mentioned in 3.2, we integrate MoVie into VQA models as a counting module. Naturally, such an integration leads to changes in model size, training speed etc. We report the added computational costs in Tab. 7 for our three-branch fusion scheme into MCAN. We see the training speed is only \sim 5% slower, and the additional parameters used during testing is kept minimal (\sim 10%). Note that since the integration of MoVie mainly benefits 'number' questions, it is different from general model size increase.

Similar to MCAN, we also conducted experiments incorporating MoVie to Pythia Jiang et al. (2018), the 2018 VQA challenge winner, where we trained using the VQA 2.0 *train+val*, and evaluated on *test-dev* using the server. We observe even more significant improvements on Pythia for 'number' related questions (Tab. 8). MoVie also improves the performance of the network in all other categories, verifying that our MoVie generalizes to multiple VOA architectures.

F VISUALIZATION OF WHERE MOVIE HELPS

When MoVie is used as a counting module for generic VQA tasks, we fuse features pooled from MoVie and the features used by state-of-the-art VQA models (e.g. MCAN Yu et al. (2019)) to jointly predict the answer. Then a natural question arise: where does MoVie help? To answer this question, we want visualize how important MoVie and the original VQA features contribute to the final answer produced by the joint model. We conduct this study for each of the 55 question types listed in the VQA 2.0 dataset Antol et al. (2015) for better insights.

Specifically, suppose a fused representation in the joint branch is denoted as $\mathbf{o} = f(\mathbf{i} + \mathbf{v})$, where \mathbf{i} is from the VQA model, \mathbf{v} is from MoVie, and $f(\cdot)$ is the function consisting of layers applied after the features are summed up. We can compute two variants of this representation \mathbf{o} : one without \mathbf{v} : $\mathbf{o}_{-\mathbf{v}} = f(\mathbf{i})$, and one without \mathbf{i} : $\mathbf{o}_{-\mathbf{i}} = f(\mathbf{v})$. The similarity score is then computed between two pairs via dot-product: $p_{\mathbf{i}} = \mathbf{o}^T \mathbf{o}_{-\mathbf{v}}$ and $p_{\mathbf{v}} = \mathbf{o}^T \mathbf{o}_{-\mathbf{i}}$. Given one question, we assign a score of 1 to MoVie if $p_{\mathbf{i}} > p_{\mathbf{v}}$, and otherwise 0. The scores within each question type are then averaged, and produces the probability of how MoVie is chosen over the base VQA model for that particular question type.

We take two models as examples. One is MCAN-Small Yu et al. (2019) + MoVie (three-branch), and the other one replaces MCAN-Small with Pythia Jiang et al. (2018). The visualizations are shown in Fig. 5 and Fig. 6, respectively. We sort the question types based on how much MoVie has contributed, *i.e.* the 'probability'. Some observations:

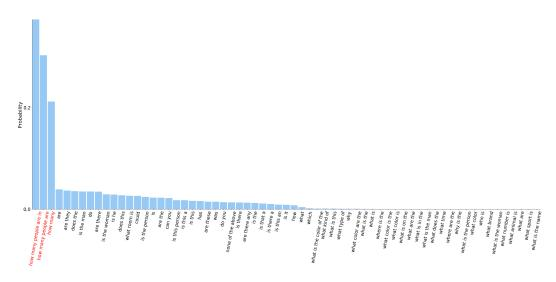


Figure 5: Visualization of where MoVie helps MCAN for different question types on VQA 2.0 *val* set. We compute the probability by assigning each question to MoVie based on similarity scores (see Sec. F for detailed explanations). The top contributed question types are counting related, confirming that state-of-the-art VQA models that perform global fusion are not ideally designed for counting, and the value of MoVie with local fusion. Best viewed on a computer screen with zoom.

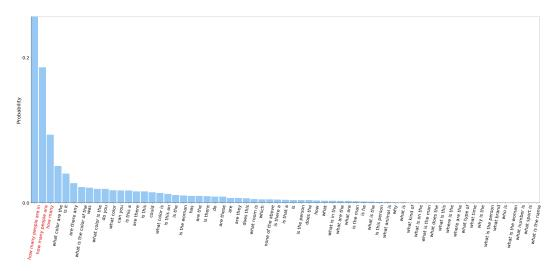


Figure 6: Similar to Fig. 5 but with Pythia. Best viewed on a computer screen with zoom.

- MoVie shows significant contribution in the counting questions for both MCAN and Pythia: the top three question types are consistently 'how many people are in', 'how many people are', and 'how many', this evidence strongly suggests that existing models that fuse features *globally* between vision and language are not well suited for counting questions, and confirms the value of incorporating MoVie (that performs fusion *locally*) as a counting module for generic VQA models;
- The 'Yes/No' questions are likely benefited from MoVie as well, since the contribution of MoVie spreads in several question types belong to that category (*e.g.* 'are', 'are they', 'do', *etc.*) this maybe because counting also includes 'verification-of-existing' questions such as 'are there people wearing hats in the image';
- For Pythia, we also find it likely helps 'color' related questions (*e.g.* 'what color are the', 'what color', *etc.*) and some other types this strengthens our exploration that our model contributes beyond counting capability.

REFERENCES

- Manoj Acharya, Kushal Kafle, and Christopher Kanan. Tallyqa: Answering complex counting questions. In AAAI, 2019.
- Peter Anderson, Xiaodong He, Chris Buehler, Damien Teney, Mark Johnson, Stephen Gould, and Lei Zhang. Bottom-up and top-down attention for image captioning and visual question answering. In *CVPR*, 2018.
- Jacob Andreas, Marcus Rohrbach, Trevor Darrell, and Dan Klein. Neural module networks. In CVPR, 2016.
- Stanislaw Antol, Aishwarya Agrawal, Jiasen Lu, Margaret Mitchell, Dhruv Batra, C Lawrence Zitnick, and Devi Parikh. Vqa: Visual question answering. In *ICCV*, 2015.
- Carlos Arteta, Victor Lempitsky, and Andrew Zisserman. Counting in the wild. In ECCV, 2016.
- Hedi Ben-Younes, Rémi Cadene, Matthieu Cord, and Nicolas Thome. Mutan: Multimodal tucker fusion for visual question answering. In *ICCV*, 2017.
- Prithvijit Chattopadhyay, Ramakrishna Vedantam, Ramprasaath R. Selvaraju, Dhruv Batra, and Devi Parikh. Counting everyday objects in everyday scenes. In *CVPR*, 2017.
- Zhi-Qi Cheng, Jun-Xiu Li, Qi Dai, Xiao Wu, and Alexander Hauptmann. Learning spatial awareness to improve crowd counting. In *ICCV*, 2019.
- Hisham Cholakkal, Guolei Sun, Fahad Shahbaz Khan, and Ling Shao. Object counting and instance segmentation with image-level supervision. In *CVPR*, 2019.
- Simone Cutini and Mario Bonato. Subitizing and visual short-term memory in human and non-human species: a common shared system? *Frontiers in Psychology*, 2012.
- Harm De Vries, Florian Strub, Jérémie Mary, Hugo Larochelle, Olivier Pietquin, and Aaron C Courville. Modulating early visual processing by language. In NeurIPS, 2017.
- Jia Deng, Wei Dong, Richard Socher, Li-Jia Li, Kai Li, and Li Fei-Fei. Imagenet: A large-scale hierarchical image database. In *CVPR*, 2009.
- Jacob Devlin, Ming-Wei Chang, Kenton Lee, and Kristina Toutanova. Bert: Pre-training of deep bidirectional transformers for language understanding. In *ACL*, 2019.
- M. Everingham, S. A. Eslami, L. Van Gool, C. K. Williams, J. Winn, and A. Zisserman. The pascal visual object classes challenge: A retrospective. *IJCV*, 2015.
- Akira Fukui, Dong Huk Park, Daylen Yang, Anna Rohrbach, Trevor Darrell, and Marcus Rohrbach. Multimodal compact bilinear pooling for visual question answering and visual grounding. *arXiv* preprint arXiv:1606.01847, 2016.
- Francis Galton. One vote, one value. Nature, 1907.
- Yash Goyal, Tejas Khot, Douglas Summers-Stay, Dhruv Batra, and Devi Parikh. Making the V in VQA matter: Elevating the role of image understanding in Visual Question Answering. In *CVPR*, 2017.
- Kaiming He, Xiangyu Zhang, Shaoqing Ren, and Jian Sun. Deep residual learning for image recognition. In CVPR, 2016.
- Geoffrey E Hinton, Nitish Srivastava, Alex Krizhevsky, Ilya Sutskever, and Ruslan R Salakhutdinov. Improving neural networks by preventing co-adaptation of feature detectors. *arXiv* preprint arXiv:1207.0580, 2012.
- Ronghang Hu, Jacob Andreas, Marcus Rohrbach, Trevor Darrell, and Kate Saenko. Learning to reason: End-to-end module networks for visual question answering. In *ICCV*, 2017.
- Drew A Hudson and Christopher D Manning. Compositional attention networks for machine reasoning. *arXiv* preprint arXiv:1803.03067, 2018.

- Drew A. Hudson and Christopher D. Manning. Gqa: A new dataset for real-world visual reasoning and compositional question answering. In *CVPR*, 2019a.
- Drew A. Hudson and Christopher D. Manning. Learning by abstraction: The neural state machine. In *NeurIPS*, 2019b.
- Huaizu Jiang, Ishan Misra, Marcus Rohrbach, Erik Learned-Miller, and Xinlei Chen. In defense of grid features for visual question answering. *arXiv preprint arXiv:2001.03615*, 2020.
- Yu Jiang, Vivek Natarajan, Xinlei Chen, Marcus Rohrbach, Dhruv Batra, and Devi Parikh. Pythia v0.1: the winning entry to the vqa challenge 2018. *arXiv preprint arXiv:1807.09956*, 2018.
- Justin Johnson, Bharath Hariharan, Laurens van der Maaten, Li Fei-Fei, C Lawrence Zitnick, and Ross Girshick. Clevr: A diagnostic dataset for compositional language and elementary visual reasoning. In CVPR, 2017.
- Edna L Kaufman, Miles W Lord, Thomas Whelan Reese, and John Volkmann. The discrimination of visual number. *The American journal of psychology*, 1949.
- Diederik P. Kingma and Jimmy Ba. Adam: A method for stochastic optimization. In *ICLR*, 2015.
- Ranjay Krishna, Yuke Zhu, Oliver Groth, Justin Johnson, Kenji Hata, Joshua Kravitz, Stephanie Chen, Yannis Kalantidis, Li-Jia Li, David A Shamma, et al. Visual genome: Connecting language and vision using crowdsourced dense image annotations. *IJCV*, 2017.
- Issam H Laradji, Negar Rostamzadeh, Pedro O Pinheiro, David Vazquez, and Mark Schmidt. Where are the blobs: Counting by localization with point supervision. In *ECCV*, 2018.
- Tsung-Yi Lin, Michael Maire, Serge Belongie, James Hays, Pietro Perona, Deva Ramanan, Piotr Dollár, and C Lawrence Zitnick. Microsoft coco: Common objects in context. In *ECCV*, 2014.
- Tsung-Yi Lin, Piotr Dollár, Ross B. Girshick, Kaiming He, Bharath Hariharan, and Serge J. Belongie. Feature pyramid networks for object detection. In *CVPR*, 2017.
- Mateusz Malinowski, Carl Doersch, Adam Santoro, and Peter W. Battaglia. Learning visual question answering by bootstrapping hard attention. In *ECCV*, 2018.
- Mark Marsden, Kevin McGuinness, Suzanne Little, Ciara E Keogh, and Noel E O'Connor. People, penguins and petri dishes: Adapting object counting models to new visual domains and object types without forgetting. In *CVPR*, 2018.
- Duy-Kien Nguyen and Takayuki Okatani. Improved fusion of visual and language representations by dense symmetric co-attention for visual question answering. In *CVPR*, 2018.
- Daniel Onoro-Rubio and Roberto J López-Sastre. Towards perspective-free object counting with deep learning. In *ECCV*, 2016.
- Jeffrey Pennington, Richard Socher, and Christopher Manning. Glove: Global vectors for word representation. In *EMNLP*, 2014.
- Ethan Perez, Florian Strub, Harm De Vries, Vincent Dumoulin, and Aaron Courville. Film: Visual reasoning with a general conditioning layer. In *AAAI*, 2018.
- Charles R Qi, Xinlei Chen, Or Litany, and Leonidas J Guibas. Imvotenet: Boosting 3d object detection in point clouds with image votes. *arXiv preprint arXiv:2001.10692*, 2020.
- Shaoqing Ren, Kaiming He, Ross Girshick, and Jian Sun. Faster r-cnn: Towards real-time object detection with region proposal networks. In *NeurIPS*, 2015.
- Adam Santoro, David Raposo, David G Barrett, Mateusz Malinowski, Razvan Pascanu, Peter Battaglia, and Timothy Lillicrap. A simple neural network module for relational reasoning. In *NeurIPS*, 2017.
- Vishwanath A. Sindagi and Vishal M. Patel. A survey of recent advances in cnn-based single image crowd counting and density estimation. PR Letters, 2017.

- Alexander Trott, Caiming Xiong, and Richard Socher. Interpretable counting for visual question answering. In *ICLR*, 2018.
- Ashish Vaswani, Noam Shazeer, Niki Parmar, Jakob Uszkoreit, Llion Jones, Aidan N Gomez, Łukasz Kaiser, and Illia Polosukhin. Attention is all you need. In *NeurIPS*, 2017.
- Weiyao Wang, Du Tran, and Matt Feiszli. What makes training multi-modal networks hard? *arXiv* preprint arXiv:1905.12681, 2019.
- Yuxin Wu, Alexander Kirillov, Francisco Massa, Wan-Yen Lo, and Ross Girshick. Detectron2, 2019. URL https://github.com/facebookresearch/detectron2.
- Saining Xie, Ross B. Girshick, Piotr Dollár, Zhuowen Tu, and Kaiming He. Aggregated residual transformations for deep neural networks. In *CVPR*, 2017.
- Weidi Xie, J Alison Noble, and Andrew Zisserman. Microscopy cell counting and detection with fully convolutional regression networks. *Computer methods in biomechanics and biomedical engineering: Imaging & Visualization*, 2018.
- Zhou Yu, Jun Yu, Jianping Fan, and Dacheng Tao. Multi-modal factorized bilinear pooling with co-attention learning for visual question answering. In *ICCV*, 2017.
- Zhou Yu, Jun Yu, Yuhao Cui, Dacheng Tao, and Qi Tian. Deep modular co-attention networks for visual question answering. In *CVPR*, 2019.
- Jianming Zhang, Shugao Ma, Mehrnoosh Sameki, Stan Sclaroff, Margrit Betke, Zhe Lin, Xiaohui Shen, Brian Price, and Radomir Mech. Salient object subitizing. In *CVPR*, 2015.
- Yan Zhang, Jonathon S. Hare, and Adam Prügel-Bennett. Learning to count objects in natural images for visual question answering. In *ICLR*, 2018.