Age of Information for Single Buffer Systems with Vacation Server

Jin Xu, I-Hong Hou and Natarajan Gautam

Abstract—In this research, we study the information freshness in M/G/1 queueing system with a single buffer and the server taking multiple vacations. This system has wide applications in communication systems. We aim to evaluate the information freshness in this system with both i.i.d. and non-i.i.d. vacations under three different scheduling policies, namely Conventional Buffer System (CBS), Buffer Relaxation System (BRS), and Conventional Buffer System with Preemption in Service (CBS-P). For the systems with i.i.d. vacations, we derive the closed-form expressions of information freshness metrics such as the expected Age of Information (AoI), the expected Peak Age of Information (PAoI), and the variance of peak age under each policy. For systems with non-i.i.d. vacations, we use the polling system as an example and provide the closed-form expression of its PAoI under each policy. We explore the conditions under which one of these policies has advantages over the others for each information freshness metric. We further perform numerical studies to validate our results and develop insights.

Index Terms—Age of information, queues with server vacations, polling system, performance analysis

1 Introduction

Information freshness has recently drawn the wide attention of researchers due to its applications in many communication settings [1], [2]. In a communication system, the data receiver (user) usually needs fresh information sampled at the physical process for on-the-fly decision-making. Unlike long-established queueing metrics such as throughput or waiting time, information freshness measures how timely the user is informed about the physical process, and a large information freshness would enable the user to react timely to different changes in the physical process [3], [4], [5]. Therefore, guaranteeing the information freshness for users in communication systems is of great importance.

This paper studies the information freshness in a queueing system where a data source generates data packets and sends them to a server over time. The server needs to process the packets to extract useful information for the user. The server would take vacations after processing a packet, and the server would resume working if it finds a packet in the queue after returning from a vacation period. Such a vacation server system where information freshness is of interest is an abstraction of real-life communication systems, and it can be found in many application scenarios.

One scenario is in a smart manufacturing system where fresh data sampled at machines would be helpful for the decision-maker (user) in estimating the Remaining Useful Life (RUL) [6], detecting defects of manufactured products [7], or making process controls [8]. In such a system, the energy-saving sleeping period that the server (computer or

Jin Xu is with School of Science and Engineering, the Chinese University of Hong Kong, Shenzhen, China; Shenzhen Institute of Artificial Intelligence and Robotics for Society, Shenzhen, China; and University of Science and Technology of China, Hefei, Anhui, China (Email: xujin@cuhk.edu.cn) I-Hong Hou is with Department of Electrical and Computer Engineering, Texas A&M University, College Station, TX, USA (Email:ihou@tamu.edu) Natarajan Gautam is with Department of Industrial and Systems Engineering, Texas A&M University, College Station, TX, USA (Email:gautam@tamu.edu)

processor) takes when it has no information to process can be regarded as a vacation period [9].

Another scenario of such a system is in underwater sensor networks of the petroleum industry or aquatic environment monitoring, where people need to obtain timely updates about underwater environment status. A rechargeable autonomous underwater vehicle can be sent from the surface to upload or collect data from the underwater node in a periodic manner (see [10], [11]). This way of collecting data can avoid frequent battery replacement resulted from acoustic transmissions (see [12], [13]), and the period that the vehicle travels between the surface and underwater node can be regarded as the server vacation.

The third scenario is in remote health monitoring, where the health data is acquired by a wearable device from a patient and transmitted to the healthcare provider over time (see [14], [15]). The most recent health status of the patient will be useful for tracking the patient's health status, but the doctor at the health center cannot wait for the update from a single patient all the time without performing other duties.

Besides the examples mentioned above, the vacation server systems also exist in sensor networks and computer-communication systems where the server has additional tasks aside from processing the primary data source of interest, such as priority queue systems [16], [17], [18] and polling systems [19]. Systems with server maintenance (see [20]) and systems with on/off servers (see [21]) can be regarded as vacation server systems as well.

Although the vacation server system widely exists in various applications, its performance on information freshness has not been fully understood. In this work, we aim to answer the following key research questions:

 There are several widely discussed metrics to measure information freshness, such as Age of Information (AoI) [1], Peak Age of Information (PAoI) [4], and variance of peak age [22]. How do we evaluate these metrics in the systems with server vacations?

- How are these information freshness metrics determined by packet arrival rate, service time, vacation time, and scheduling policies?
- For different scheduling policies applied in this system, which policy performs the best in terms of each information freshness metric?

Answering those research questions would provide us with theoretical performance guarantees and guidelines for designing scheduling policies in various communication systems and real-life applications, thereby improving information freshness for users. Several challenges exist in answering these questions, which are: 1) the information freshness metrics in vacation server systems have not been fully studied, and results for systems with no vacations cannot be applied in our system; 2) when the packet processing time and vacation time are non-exponential, the technics that rely on exponential assumptions (such as Continuous Time Markov Chain analysis [23] and Stochastic Hybrid System analysis [24]) cannot be applied; 3) when the vacation time is non-i.i.d., the age metrics could be difficult to solve.

To address the research questions and overcome the challenges above, we focus our discussion on scheduling policies applied to the single buffer system due to the benefit of having a single buffer in improving information freshness [17], [25]. In particular, we study three different scheduling policies in the single buffer system, denoted as Conventional Buffer System (CBS), Buffer Relaxation System (BRS), and Conventional Buffer System with Preemption in Service (CBS-P), with detailed descriptions provided in Section 3. We show that the information freshness metrics under these policies can be decomposed into several computable components. Using this decomposition approach, we further evaluate the AoI, PAoI, and variance of peak age for systems with i.i.d. vacations, and PAoI for systems with non-i.i.d. vacations, under each scheduling policy. The main contributions of this paper are summarized as follows:

- We propose a novel analytical approach to derive the closed-form expressions of AoI, PAoI, and variance of peak age for CBS, BRS, and CBS-P in systems with i.i.d. vacations. For systems with non-i.i.d. vacations, we derive the PAoI for polling systems with Markovian polling schemes. We show that this analytical approach can be potentially applied to evaluate the age metrics for systems with other types of server vacations.
- We provide the conditions under which one scheduling policy has the advantage over the others. Specifically, we prove that when vacation times are i.i.d., the PAoI in BRS is always no greater than that in CBS, regardless of the vacation or service time distributions. We also show that when the arrival rate is low, BRS can have a significant advantage over CBS in minimizing AoI, PAoI, and variance of peak age, which shows the advantage of allowing the buffer to be available all the time in light-traffic systems.

- We provide sufficient conditions under which CBS-P has a smaller PAoI than CBS. Our analysis reveals the advantage of having packet preemption in vacation server systems when the packet processing time is Gamma distributed with small scale parameters.
- Our results show that under some specific processing time distributions, reducing vacation time does not always decrease the AoI, due to the particular definition of AoI.
- Our work reveals that for polling systems with multiple queues, reducing the vacation time for a specific queue could reduce the PAoI for this queue but significantly increase the PAoI for other queues. So the cyclic routing scheme is recommended in polling systems for minimizing the average PAoI across queues.

The rest of this paper is organized as follows: Section 2 provides a summary of the literature. The system model is then introduced in Section 3. In Section 4, we consider the cases where the server takes i.i.d. vacations. In Section 5, we consider the case with non-i.i.d. vacations and discuss the polling system as an example of the non-i.i.d. vacation model. We perform numerical studies, develop insights in Section 6, and provide concluding remarks and insights for future work in Section 7.

2 RELATED WORK

The queueing systems with server vacations have been widely investigated due to their wide applications. Most of the early studies focused on classic queueing metrics such as average waiting time, queue length, throughput, and blocking probability in vacation server systems, without considering information freshness. Fuhrmann [26] studied the sojourn time in M/G/1 system with the server following the multiple vacation scheme. Lee studied the queue length distribution for M/G/1/N queue with vacations in [27], [28]. Kella and Yechiali [18] studied the moments for waiting time in M/G/1 system with server vacations and customer priorities. Other models about server vacations can be found in [29], [30], [31], [32]. As a concept developed recently, information freshness was not considered in these early works.

Most of the studies about information freshness focused on queueing systems without vacations. Kaul et al. [1] provided the average AoI for M/M/1, M/D/1, and D/M/1 queues. Costa et al. [2] provided the average AoI and PAoI for M/M/1/1, M/M/1/2, and M/M/1/2* queues (the asterisk means keeping the most recent packet in the buffer). Najm and Telatar [33] considered M/G/1/1 queue with preemption. Zou et al. [34] discussed the waiting procedure in M/G/1/1 and M/G/1/2* systems. Huang and Modiano [4] considered PAoI of multi-class M/G/1 and M/G/1/1 queues. Kaul and Yates [35] considered a model with priority queues for preempted packets with and without waiting rooms. Other queueing systems with AoI consideration can be found in [24], [35], [36], [37], [38], [39], [40], [41], [42], [43]. Scheduling policies for optimizing information freshness in discrete-time queueing systems have been studied in [25], [44], [45], [46], [47], [48]. However,

all these studies only considered the systems without server vacations.

There are very few papers discussing information freshness in systems with server vacations. Maatouk et al. [23] considered a system where the server sleeps and wakes randomly following exponential distributions. We will show later in our work that allowing the service time to be non-exponential will lead to some counterintuitive results. Moreover, the Continuous Time Markov Chain analysis used in [23] cannot be applied to systems where vacation and service times are generally distributed. Najm et al. [49] considered a system of two data streams with different priorities, and discussed several service disciplines for the low priority stream. Xu and Gautam [17] discussed the PAoI in $M/G/1/2^*$ and M/G/1 priority queueing systems. However, the priority queue system is a special type of vacation model. The analysis in [17], [49] cannot be applied in our vacation server system under different scheduling policies. Tripathi et al. [50], [51] provided analysis for discrete-time FCFS Ber/G/1 vacation server queue. However, Talak et al. [47] found that the AoI and PAoI in discrete-time queues could be significantly different from their counterparts in continuoustime systems. Therefore, there is a need to investigate a continuous-time vacation server model. Moreover, as pointed out in [17], the single buffer systems are usually more efficient than FCFS in guaranteeing information freshness. It thus motivates us to consider the systems with a single buffer. The technics to derive age-related metrics for FCFS discipline systems cannot be applied to single buffer

In summary, the information freshness metrics in systems with server vacations have not been fully investigated. It is still unclear which scheduling policy in the single buffer system achieves the smallest AoI or PAoI. The methodologies used in previous studies cannot be applied in our models to derive the information freshness metrics. This paper aims to provide a general mathematical framework to compute the information freshness in systems with server vacations. We also hope to understand how to manage the single buffer to guarantee information freshness for both independent and dependent vacation cases.

3 SYSTEM MODEL

To better describe the models we analyze in this paper, we first describe the single-queue system with server vacations. In Section 5 we will show that a polling system with multiple queues can be regarded as a single-queue system with non-i.i.d. vacations. To avoid introducing more notations at this stage, we leave the detailed description of the polling system in Section 5.

We consider a single-server system, where a data source generates data packets following a Poisson process with rate λ . The data packets are sent to the server as soon as they are generated. The processing time (service time) H for each packet is i.i.d. and generally distributed. Once a packet has been processed, the server takes a vacation. If the server finds no packet waiting in the buffer upon returning from a vacation, it takes another vacation. Otherwise, it starts processing the packet. This type of vacation scheme is

called *multiple vacation* scheme, and it has wide applications (see [52], [53]). In Section 4, we discuss the case where each vacation period is i.i.d., and we discuss the case of non-i.i.d. vacations in Section 5.We suppose that the buffer at the server only holds the freshest data packet, i.e, the new packet will replace the old one in the buffer, if the buffer is available. The buffer availability is determined by scheduling policies defined as follows:

- Conventional Buffer System (CBS) (see [54], [55], [56], [57]): In this system, the buffer becomes available only when the server is on vacation. Packets that arrive when the server is processing will be rejected. The vacation starts once a packet has been processed.
- Buffer Relaxation System (BRS) (see [55], [56]): The buffer becomes available as soon as the server starts serving. After completing a packet, the server will start a vacation, regardless of whether the buffer is empty or not.
- Conventional Buffer System with Preemption in Service (CBS-P): In this system, new arrival during processing will preempt the packet in service. The preempted packet will be discarded. The vacation starts once the system becomes empty.

When the vacation time becomes zero, CBS becomes M/G/1/1 system, BRS collapses into $M/G/1/2^*$ system, and CBS-P reduces to M/G/1/1/preemptive system. We will discuss these special cases in Subsection 4.5.

We consider age-related metrics in these systems. The age at time t, for a single queue system, is defined as $\Delta(t) =$ $t - \max\{r_{\{l\}}: C_{\{l\}} \leq t\}$, where $C_{\{l\}}$ is the completion time of the lth packet that completes processing at the server, and $r_{\{l\}}$ is the generation time of this packet. Note that the preempted or discarded packets are not indexed, and we refer to those packets that complete the service (incur age drops) as informative packets. The time-average age is then defined as $\bar{\Delta} = \lim_{T \to \infty} \frac{1}{T} \int_0^T \Delta(t) dt$. By assuming the system is ergodic, we have $E[\Delta] = \lim_{t \to \infty} E[\Delta(t)] = \bar{\Delta}$, and we use the term "AoI" to refer $E[\Delta]$. While AoI is a useful metric to measure data freshness, many researchers also analyzed a metric called Peak Age of Information (PAoI) due to its tractability [2], [4], [39]. We let the l^{th} peak of $\Delta(t)$ be $A_{\{l\}}$, and the time-average peak value is then given by $\bar{A} = \lim_{k \to \infty} \frac{1}{k} \sum_{l=1}^{k} A_{\{l\}}$. Again, by assuming the ergodicity, we have the expected peak age value, i.e., $E[A] = \lim_{l \to \infty} E[A_{\{l\}}]$, to be equal to \bar{A} . In this paper, we use the term "PAoI" to refer E[A]. Throughout this paper, we let $X^*(s)$ denote the Laplace–Stieltjes Transform (LST) of random variable X, $X^{*(n)}(s)$ be the n^{th} derivative of $X^*(s)$, and $F_X(x)$ be the cumulative distribution function (CDF) for X.

4 Age of Information for Systems with i.i.d. Vacations

We now consider three variations of the system, i.e., CBS, BRS, and CBS-P, which we defined earlier in Section 3, in the scenarios where each vacation V that the server takes is i.i.d. with LST $V^*(s)$. The AoI, PAoI, and variance of peak age of these three systems can be calculated by decomposing the peak age into different computable components. In

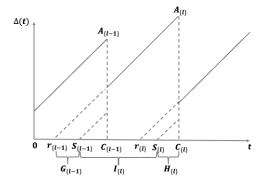


Fig. 1: Age of Information Decomposition For Non-preemptive Service Systems. The second age peak $A_{\{l\}}$ is decomposed into three components $A_{\{l\}}=G_{\{l-1\}}+I_{\{l\}}+I_{\{l\}}$. The first component $G_{\{l-1\}}$ is the waiting time of the $(l-1)^{th}$ served packet. The second component $I_{\{l\}}$ is the time between the server starts serving two packets. The third component $H_{\{l\}}$ is the service time of the l^{th} served packet.

this section, we only discuss the decomposition method that applies to non-preemptive service systems, i.e., CBS and BRS. The decomposition approach for CBS-P shares a similar idea but requires a different set of notations. So we leave the derivations for CBS-P in Appendix D of the supplementary material.

We now let $S_{\{l\}}$ be the time when the server starts processing the l^{th} informative packet, and this informative packet is completed at time $C_{\{l\}}$. From Fig. 1, we find that the l^{th} age peak $A_{\{l\}}$ in CBS or BRS is the time span from the completion time $C_{\{l\}}$ of the l^{th} informative packet, to the generation time (arrival time) of its previous informative packet, i.e., $r_{\{l-1\}}$. This time span can then be divided into three components: waiting time $G_{\{l-1\}}$ (in queue) of the $(l-1)^{th}$ informative packet, time span $I_{\{l\}}$ from the service starting time $S_{\{l-1\}}$ of the $(l-1)^{th}$ informative packet till the time when the l^{th} informative packet starts service (which we call regenerative cycle), and service time $H_{\{l\}}$ of the l^{th} packet. These three components are mutually independent for the following reasons. For both CBS and BRS, the regenerative cycle $I_{\{l\}}$ contains processing time $H_{\{l-1\}}$ and a vacation period. Since how long the vacation lasts only depends on the events during $I_{\{l\}}$, and the processing time $H_{\{l-1\}}$ is independent of $G_{\{l-1\}}$ and $H_{\{l\}}$, we have $I_{\{l\}}$ to be independent of $G_{\{l-1\}}$ and $H_{\{l\}}$. It is also obvious that $H_{\{l\}}$ is independent of $G_{\{l-1\}}$. Therefore $G_{\{l-1\}}$, $I_{\{l\}}$ and $H_{\{l\}}$ are mutually independent. By letting G, I and Hdenote the limit distribution of $G_{\{l\}}$, $I_{\{l\}}$ and $H_{\{l\}}$, the PAoI can be given as

$$\mathbf{E}[A] = \lim_{l \to \infty} \mathbf{E}[A_{\{l\}}]
= \lim_{l \to \infty} (\mathbf{E}[G_{\{l-1\}}] + \mathbf{E}[I_{\{l\}}] + \mathbf{E}[H_{\{l\}}])
= \mathbf{E}[G] + \mathbf{E}[I] + \mathbf{E}[H],$$
(1)

and the system AoI can be given as

$$E[\Delta]$$
 derivations later.
$$= \lim_{l \to \infty} \frac{1}{2E[C_{\{l\}} - C_{\{l-1\}}]} \left[E[(G_{\{l-1\}} + I_{\{l\}} + H_{\{l\}})^2] \right]$$
 Lemma 1. For CBS, BRS, and CBS-P, it holds that $G^*(s) = \frac{\lambda}{\lambda + s} + \frac{s}{\lambda + s} W^*(\lambda + s)$.

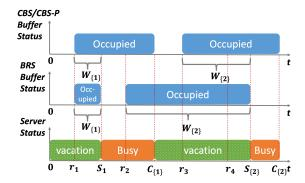


Fig. 2: Buffer Status, with $W_{\{l\}}$ being W within the l^{th} regenerative

$$-\mathbf{E}[(G_{\{l\}} + H_{\{l\}})^{2}]]$$

$$= \lim_{l \to \infty} \frac{1}{2\mathbf{E}[I_{\{l\}} + H_{\{l\}} - H_{\{l-1\}}]}$$

$$\left[\mathbf{E}[(G_{\{l-1\}} + I_{\{l\}} + H_{\{l\}})^{2}] - \mathbf{E}[(G_{\{l\}} + H_{\{l\}})^{2}]\right]$$

$$= \frac{\mathbf{E}[I^{2}]}{2\mathbf{E}[I]} + \mathbf{E}[G] + \mathbf{E}[H]. \tag{2}$$

Note that Equation (1) and (2) are for non-preemptive service systems, i.e., CBS and BRS. In Appendix A of the supplementary material we show that the PAoI and AoI for CBS-P can be calculated in a similar manner. Let the LST of G, I and H be $G^*(s), I^*(s)$ and $H^*(s)$, and then the LST of A can be given as

$$A^*(s) = G^*(s)I^*(s)H^*(s). (3)$$

PAoI can be easily obtained by calculating the first moment of $A^*(s)$ at s=0. The variance of peak age can be used as a metric to measure the age violations, and the variance of peak age can be given as

$$Var(A) = Var(G) + Var(I) + Var(H).$$
 (4)

In this work, H is a system parameter. We only need to obtain $G^*(s)$ and $I^*(s)$ to derive E[A], $E[\Delta]$ and Var(A).

We now define a random variable that is useful in deriving $G^*(s)$. Let W be the period that starts from when the buffer becomes non-empty within a regenerative cycle I, to the end of the regenerative cycle. Note that W in CBS and CBS-P only starts when the server is on vacation (i.e., the system is empty). But W in BRS could start when the server is processing because the buffer becomes available as soon as processing starts. Another way to understand W is as follows. We consider a dummy system for each of the three systems. In each dummy system, packet replacement in the buffer is not allowed. Each dummy system has the same vacation distribution as its original counterpart, so that W is equivalent to the packet waiting time in the dummy system. A demonstrative graph about buffer status and period W is provided in Fig. 2. The following lemma reveals the relation between $G^*(s)$ and $W^*(s)$, which will be useful for our derivations later.

Proof: Since G is the waiting time of the last packet that arrived during W, from Campbell Theorem (P173, Theorem 5.14 in [58]), we have that $P(G \leq x|m(t) = m, W = t) = 1 - (\frac{t-x}{t})^m$ for $x \leq t$ and $m \geq 1$. Since W is the period during which the buffer is occupied, if there is no arrival during W, then G = W. So that $E[e^{-sG}|m(t) = 0, W = t] = e^{-st}$, and we have

$$E[e^{-sG}|W=t]$$

$$= \int_{x=0}^{t} e^{-sx} \sum_{m=1}^{\infty} \frac{m(t-x)^{m-1}}{t^m} e^{-\lambda t} \frac{(\lambda t)^m}{m!} dx$$

$$+e^{-st} e^{-\lambda t}$$

$$= \frac{\lambda}{\lambda + s} + \frac{s}{\lambda + s} e^{-(\lambda + s)t}.$$

By unconditioning on W=t, the lemma can be proven. $\ \square$ From Lemma 1 we can get

$$\boldsymbol{E}[G] = \frac{1}{\lambda} (1 - \boldsymbol{E}[e^{-\lambda W}]), \tag{5}$$

Lemma 1 implies that one can derive $G^*(s)$ by obtaining the LST of waiting time in the dummy system. This result will be useful in our derivation later. It was shown in [17] that $\boldsymbol{E}[I] = \frac{1}{\lambda} + \boldsymbol{E}[W]$ for systems with Poisson arrivals. However, this fact cannot be used to calculate AoI or variance of peak age, as the time period during which the buffer is empty (with expectation $\frac{1}{\lambda}$) and the time period W are not independent. As we will show later in this section, the relation between $W^*(s)$ and $I^*(s)$ could be involved. Therefore, to obtain the AoI, PAoI, and variance of peak age for CBS, BRS, and CBS-P with i.i.d. vacations, we will need to derive $I^*(s)$ first, and then characterize the relation between $W^*(s)$ and $I^*(s)$.

4.1 Conventional Buffer System

In this subsection, we will derive the information freshness metrics for CBS. Recall that in CBS, the buffer will not be available until the processing is completed, and the server will start a vacation once the buffer becomes empty. We provide the results for CBS in the following theorem.

Theorem 2. The AoI of CBS is

$$\begin{split} & \boldsymbol{E}[\Delta_{CBS}] \\ & = -\frac{1}{2(H^{*(1)}(0) + \frac{V^{*(1)}(0)}{1 - V^{*}(\lambda)})} \bigg[H^{*(2)}(0) \\ & + 2H^{*(1)}(0) \frac{V^{*(1)}(0)}{1 - V^{*}(\lambda)} + \frac{2V^{*(1)}(0)V^{*(1)}(\lambda)}{(1 - V^{*}(\lambda))^{2}} \\ & + \frac{V^{*(2)}(0)}{1 - V^{*}(\lambda)} \bigg] + \frac{1}{\lambda} + \frac{V^{*(1)}(\lambda)}{1 - V^{*}(\lambda)} - H^{*(1)}(0), \end{split}$$

the PAoI of CBS is

$$E[A_{CBS}] = \frac{1}{\lambda} + \frac{V^{*(1)}(\lambda) - V^{*(1)}(0)}{1 - V^{*}(\lambda)} - 2H^{*(1)}(0),$$

and the variance of peak age of CBS is

$$= \frac{Var(A_{CBS})}{1 - V^{*(2)}(\lambda)} - \left(\frac{V^{*(1)}(\lambda) - V^{*(1)}(0)}{1 - V^{*(\lambda)}}\right)^{2}$$

$$+\frac{1}{\lambda^2} + 2H^{*(2)}(0) - 2\left(H^{*(1)}(0)\right)^2$$
.

Proof: We first show that $I^*(s) = H^*(s) \frac{V^*(s) - V^*(s + \lambda)}{1 - V^*(s + \lambda)}$ for CBS. Notice that the period I starts once the server starts processing, and ends when the server returns from a vacation and observes a packet waiting in the buffer. Therefore $I^*(s) = E[e^{-s(H+B)}]$, where B is the time period during which the server is continuously on vacation within I. Note that B may consist multiple vacations. Let $B^*(s)$ be the LST of B. We let V_1 be the first vacation taken during B, and V_∞ be the last vacation. Let $m(V_1)$ be the number of arrivals during vacation V_1 . If $m(V_1) \geq 1$, then $V_1 = V_\infty = B$. Therefore, by conditioning on V_1 and $m(V_1)$, we obtain $E[e^{-sB}|V_1 = v_1, m(V_1) \geq 1] = e^{-sv_1}$ and $E[e^{-sB}|V_1 = v_1, m(V_1) = 0] = e^{-sv_1}B^*(s)$. Unconditioning on $m(v_1)$, we have $E[e^{-sB}|V_1 = v_1] = e^{-sv_1}(1 - e^{-\lambda v_1}) + e^{-sv_1}B^*(s)e^{-\lambda v_1}$. We then obtain $B^*(s) = \frac{V^*(s) - V^*(s + \lambda)}{1 - V^*(s + \lambda)}$ by further unconditioning on V_1 . Then $I^*(s) = H^*(s) \frac{V^*(s) - V^*(s + \lambda)}{1 - V^*(s + \lambda)}$.

Now we derive $W^*(s)$. We notice a fact that W only occurs in V_∞ within period B. So the number of arrivals during the last vacation $m(V_\infty)$ always satisfies $m(V_\infty) \geq 1$. From Campbell's Theorem (P173, Theorem 5.14 in [58]), it holds that $\mathbf{E}[e^{-sW}|m(t)=m,V_\infty=t]=\int_0^t e^{-sx}\frac{mx^{m-1}}{t^m}dx$. Unconditioning on m(t)=m and using the fact that $\mathbf{P}(m(t)=m|m(t)\geq 1)=\frac{(\lambda t)^m}{m!}\frac{e^{-\lambda t}}{1-e^{-\lambda t}},$ we have

$$E[e^{-sW}|V_{\infty} = t, m(V_{\infty}) \ge 1]$$

$$= \sum_{m=1}^{\infty} \int_{x=0}^{t} e^{-sx} \frac{mx^{m-1}}{t^m} \frac{e^{-\lambda t}}{1 - e^{-\lambda t}} \frac{(\lambda t)^m}{m!} dx$$

$$= \int_{x=0}^{t} e^{-sx} \frac{e^{-\lambda t}}{1 - e^{-\lambda t}} \sum_{m=1}^{\infty} \frac{(\lambda x)^{m-1}}{(m-1)!} \lambda dx$$

$$= \frac{e^{-\lambda t} - e^{-st}}{(s-\lambda)(1 - e^{-\lambda t})} \lambda.$$

Now we need to derive $P(t < V_{\infty} \le t + dt | m(V_{\infty}) \ge 1)$. From

$$\begin{split} & \boldsymbol{P}(V_{\infty} \leq x | m(V_{\infty}) \geq 1) \\ & = \frac{\boldsymbol{P}(V_{\infty} \leq x, m(V_{\infty}) \geq 1)}{\boldsymbol{P}(m(V_{\infty}) \geq 1)} = \frac{\int_0^x (1 - e^{-\lambda u}) dF_V(u)}{\int_0^\infty (1 - e^{-\lambda u}) dF_V(u)} \\ & = \frac{\int_0^x (1 - e^{-\lambda u}) dF_V(u)}{1 - V^*(\lambda)}, \end{split}$$

we have $P(t < V_{\infty} \le t + dt | m(V_{\infty}) \ge 1) = \frac{(1 - e^{-\lambda t})dF_V(t)}{1 - V^*(\lambda)}$. Therefore

$$\begin{split} & \boldsymbol{E}[e^{-sW}|m(V_{\infty}) \geq 1] \\ & = \int_{0}^{\infty} \boldsymbol{E}[e^{-sW}|V_{\infty} = t, m(V_{\infty}) \geq 1] \frac{(1 - e^{-\lambda t})dF_{V}(t)}{1 - V^{*}(\lambda)} \\ & = \int_{0}^{\infty} \frac{e^{-\lambda t} - e^{-st}}{(s - \lambda)(1 - e^{-\lambda t})} \lambda \frac{(1 - e^{-\lambda t})dF_{V}(t)}{1 - V^{*}(\lambda)} \\ & = \frac{V^{*}(\lambda) - V^{*}(s)}{(s - \lambda)(1 - V^{*}(\lambda))} \lambda. \end{split}$$

Since W only occurs in the last vacation, and the last vacation always has $m(V_{\infty}) \geq 1$, we thus have $\boldsymbol{E}[e^{-sW}|m(V_{\infty}) \geq 1] = \boldsymbol{E}[e^{-sW}]$. We then have $W^*(s) =$

 $\frac{V^*(\lambda)-V^*(s)}{(s-\lambda)(1-V^*(\lambda))}\lambda.$ By Lemma 1, it holds that $G^*(s)=\frac{\lambda}{\lambda+s}\frac{1-V^*(s+\lambda)}{1-V^*(\lambda)}$ and $\boldsymbol{E}[G]=\frac{1}{\lambda}+\frac{V^{*(1)}(\lambda)}{1-V^*(\lambda)}.$ By taking the second derivative of $G^*(s)$, we obtain

$$G^{*(2)}(0) = \frac{2}{\lambda^2} + \frac{2}{\lambda} \frac{V^{*(1)}(\lambda)}{1 - V^*(\lambda)} - \frac{V^{*(2)}(\lambda)}{1 - V^*(\lambda)}.$$

Using Equation (4) we can obtain Var(A).

In the proof of Theorem 2, we used the fact that W only occurs in the last V during period B that comprises a sequence of vacations. This fact also holds for BRS and CBS-P since we assume the multiple vacation scheme for all three systems.

We find from Theorem 2 that $E[A_{CBS}]$ is determined by E[H], which means that different service time distributions may have the same expression for $E[A_{CBS}]$, as long as their mean values are equivalent. However, $E[\Delta_{CBS}]$ and $Var(A_{CBS})$ are determined by both E[H] and $E[H^2]$. When fixing E[H], the processing time distribution with a small $E[H^2]$ (i.e., a small variance) will reduce both $E[A_{CBS}]$ and $Var(A_{CBS})$. We also find that the distribution of vacation time V uniquely determines the expressions of $E[\Delta_{CBS}]$, $E[A_{CBS}]$, and $Var(A_{CBS})$ since these three metrics are functions of the LST of V. As the expressions for $E[\Delta_{CBS}]$, $E[A_{CBS}]$, and $Var(A_{CBS})$ in Theorem 2 are involved, in the next corollary, we provide the results for CBS with exponential service and vacation times.

Corollary 3. For exponential vacation time with parameter v and exponential service time with parameter μ , we have

$$E[\Delta_{CBS}] = \frac{1}{\lambda} + \frac{1}{v} - \frac{\lambda + v + \mu}{v\lambda + \mu\lambda + \mu v} + \frac{1}{v + \lambda} + \frac{2}{\mu},$$

$$E[A_{CBS}] = \frac{1}{\lambda} + \frac{1}{v} + \frac{1}{v + \lambda} + \frac{2}{\mu},$$

and $Var(A_{CBS}) = \frac{1}{(\lambda + v)^2} + \frac{1}{\lambda^2} + \frac{1}{v^2} + \frac{2}{\mu^2}$.

Proof: When the vacation time is exponentially distributed, we have $I^*(s) = \frac{\mu v \lambda}{(\mu + s)(v + s)(\lambda + s)}$. So from $\boldsymbol{E}[I] = \frac{v \lambda + \mu \lambda + \mu v}{\mu v \lambda}$ and $\boldsymbol{E}[I^2] = 2 \frac{(v \lambda + \mu \lambda + \mu v)^2}{\mu^2 v^2 \lambda^2} - 2 \frac{\lambda + v + \mu}{\mu v \lambda}$, we have $Var(I) = \frac{1}{\mu^2} + \frac{1}{v^2} + \frac{1}{\lambda^2}$. Also we know $\boldsymbol{E}[G] = \frac{1}{v + \lambda}$ and $\boldsymbol{E}[G^2] = \frac{2}{(v + \lambda)^2}$. So that the results can be obtained from Equations (1) and (2).

We find from Corollary 3 that $E[A_{CBS}]$ is an upper bound for $E[\Delta_{CBS}]$ in this special case. One can easily verify from Corollary 3 that $E[\Delta_{CBS}]$, $E[A_{CBS}]$, and $Var(A_{CBS})$ are decreasing on λ , μ and v, which means that increasing the sampling, service, and vacation rates can reduce $E[\Delta_{CBS}]$, $E[A_{CBS}]$ and $Var(A_{CBS})$ for CBS, when both service and vacation times are exponential. We will show in Section 6 that when the service times are not exponentially distributed, increasing the vacation rate does not always reduce $E[\Delta_{CBS}]$.

4.2 Buffer Relaxation System

In BRS, the server will take a vacation after processing a packet, and the packet arriving during processing will be processed only when the vacation is over. This service discipline is also called "gated" in some literature about vacation server systems (see [30], [59], [60]). This gated policy prevents the server from serving the buffer continuously without taking vacations when the arrival rate is large, which is helpful for systems where vacations have to be taken, such as the priority queue systems [17] where vacations correspond to "serving the prioritized queues". Also, as we will see in Section 4.4, BRS has the advantage over CBS in terms of minimizing PAoI. We now provide the AoI and PAoI for BRS in the following theorem.

Theorem 4. The AoI of BRS is

$$\begin{split} & \boldsymbol{E}[\Delta_{BRS}] \\ &= \frac{-I^{*(2)}(0)}{2I^{*(1)}(0)} + V^{*(1)}(\lambda)H^{*}(\lambda) + V^{*}(\lambda)H^{*(1)}(\lambda) \\ &+ \frac{V^{*(1)}(\lambda)}{1 - V^{*}(\lambda)}V^{*}(\lambda)H^{*}(\lambda) + \frac{1}{\lambda} - H^{*(1)}(0), \end{split}$$

where $I^*(s)=H^*(s)V^*(s)+H^*(\lambda+s)\frac{V^*(s+\lambda)(V^*(s)-1)}{1-V^*(s+\lambda)}$. The PAoI of BRS is

$$E[A_{BRS}] = -2H^{*(1)}(0) - V^{*(1)}(0) + \frac{1}{\lambda} + V^{*(1)}(\lambda)H^{*}(\lambda) + V^{*}(\lambda)H^{*(1)}(\lambda) + \frac{H^{*}(\lambda)V^{*}(\lambda)}{1 - V^{*}(\lambda)}(V^{*(1)}(\lambda) - V^{*(1)}(0)).$$

Proof: The proof relies on the renewal argument, which is similar to the proof of Theorem 2. The detail of the proof is shown in Appendix B of the supplementary material.

We can also obtain the variance of peak age for BRS, albeit its closed-form expression is involved. To obtain the variance of peak age, we need the LST of G, I, and H, as shown in Equation (4). The LST of I has been given in Theorem 4, which is

$$I^*(s) = H^*(s)V^*(s) + H^*(\lambda + s)\frac{V^*(s + \lambda)(V^*(s) - 1)}{1 - V^*(s + \lambda)}.$$

The expression of $W^*(s)$ is given in the proof of Theorem 4, from which we can obtain

$$G^*(s) = \frac{\lambda}{\lambda + s} \left[1 + \frac{V^*(\lambda)H^*(\lambda)}{1 - V^*(\lambda)} (1 - V^*(\lambda + s)) - V^*(\lambda + s)H^*(\lambda + s) \right].$$

One can see from Theorem 4 that both $E[\Delta_{BRS}]$ and $E[A_{BRS}]$ are uniquely determined by the distributions of vacation time V and processing time H. We will show the numerical results for the variance of peak age for BRS in Section 6. In the next corollary, we provide the results for BRS with exponential service and exponential vacation times.

Corollary 5. For exponential vacation time with parameter v and exponential service time with parameter μ , we have

$$\begin{split} & \boldsymbol{E}[\Delta_{BRS}] \\ &= \left[\frac{1}{v^2} + \frac{1}{v\mu} + \frac{1}{\mu^2} + \frac{\mu}{\lambda v(\lambda + \mu)} + \frac{\mu}{\lambda^2(\lambda + \mu)} \right. \\ & \left. + \frac{\mu}{\lambda(\lambda + \mu)^2} \right] \bigg/ (\frac{1}{v} + \frac{1}{\mu} + \frac{\mu}{\lambda(\lambda + \mu)}) \end{split}$$

$$+\frac{1}{\lambda+v}+\frac{\lambda v}{(\lambda+\mu)^2(\lambda+v)}+\frac{1}{\mu}$$

and

$$\boldsymbol{E}[A_{BRS}] \quad = \quad \frac{\mu^2 - \mu v + \lambda \mu}{(\lambda + \mu)^2 (\lambda + v)} + \frac{1}{v} + \frac{2}{\mu} + \frac{1}{\lambda}.$$

Proof: The results follow from Theorem 4 with $V^*(s)=\frac{v}{v+s}$ and $H^*(s)=\frac{\mu}{\mu+s}$.

One can easily verify that $\boldsymbol{E}[A_{BRS}]$ decreases on λ , μ , and v by taking the derivative. It implies that increasing the generation, service, and vacation rates can reduce PAoI in this special case. In Section 6, we will show $\boldsymbol{E}[\Delta_{BRS}]$ does not always decrease as the vacation rate v increases when the service time is not exponential.

4.3 Conventional Buffer System with Preemption in Service

Note that when allowing preemption in service, both CBS and BRS will reduce to CBS-P. Unlike the non-preemptive service case, in CBS-P, the age peak cannot be decomposed as shown in Equation (1), simply because a packet that results in age peak may not have the waiting time G (as it may be a preemptive packet). A detailed decomposition approach for CBS-P is given in Appendix A of the supplementary material. The AoI and PAoI are CBS-P is given in the following theorem.

Theorem 6. The AoI for CBS-P is

$$= \frac{E[\Delta_{CBS-P}]}{2(-\frac{V^{*(1)}(0)}{1-V^{*}(\lambda)} + \frac{1-H^{*}(\lambda)}{\lambda H^{*}(\lambda)})} \left\{ \frac{V^{*(2)}(0)}{1-V^{*}(\lambda)} + 2\frac{V^{*(1)}(0)V^{*(1)}(\lambda)}{(1-V^{*}(\lambda))^{2}} - 2\frac{V^{*(1)}(0)}{1-V^{*}(\lambda)} \frac{1-H^{*}(\lambda)}{\lambda H^{*}(\lambda)} + \frac{2}{\lambda H^{*}(\lambda)^{2}} \left[\frac{1}{\lambda} - \frac{H^{*}(\lambda)}{\lambda} + H^{*(1)}(\lambda) \right] \right\} - \frac{H^{*(1)}(\lambda)}{H^{*}(\lambda)} + H^{*}(\lambda) \left(\frac{1}{\lambda} + \frac{V^{*(1)}(\lambda)}{1-V^{*}(\lambda)} \right),$$

and the PAoI for CBS-P is

$$E[A_{CBS-P}] = \frac{1 - H^*(\lambda) - \lambda H^{*(1)}(\lambda) + H^*(\lambda)^2}{\lambda H^*(\lambda)} + \frac{H^*(\lambda)V^{*(1)}(\lambda) - V^{*(1)}(0)}{1 - V^*(\lambda)}.$$

Proof: See Appendix A of the supplementary material.

We also find from Theorem 6 that $\boldsymbol{E}[\Delta_{CBS-P}]$ and $\boldsymbol{E}[A_{CBS-P}]$ are uniquely determined by the distributions of vacation time V and processing time H. In the next corollary, we provide the expressions for $\boldsymbol{E}[\Delta_{CBS-P}]$ and $\boldsymbol{E}[A_{CBS-P}]$ when both vacation and processing time distributions are exponential.

Corollary 7. For exponential vacation time with parameter v and exponential service time with parameter μ , we have

$$E[A_{CBS-P}] = \frac{1}{\lambda} + \frac{1}{\mu} + \frac{1}{\nu} + \frac{\lambda + \mu + \nu}{(\lambda + \mu)(\lambda + \nu)}$$

and

$$E[\Delta_{CBS-P}] = \frac{1}{v} + \frac{1}{\lambda} + \frac{1}{\mu} - \frac{\mu + v + \lambda}{\lambda \mu + v\mu + \lambda v} + \frac{v + \mu + \lambda}{(\mu + \lambda)(v + \lambda)}.$$

It can be observed from Corollary 7 that when service and vacation times are both exponential, $\boldsymbol{E}[\Delta_{CBS-P}]$ is always upper bounded by $\boldsymbol{E}[A_{CBS-P}]$. One can also verify that in this case, $\boldsymbol{E}[A_{CBS-P}]$ and $\boldsymbol{E}[\Delta_{CBS-P}]$ are decreasing on parameters λ , μ , and v by taking the derivatives. The variance of peak age for CBS-P can also be obtained by the decomposition approach given in Appendix A, but its expression is involved. We will show it numerically in Section 6.

4.4 System Comparison

We mainly compare the AoI and PAoI under different policies in this subsection. The expressions for variance of peak age for BRS and CBS-P are involved, so that we will compare the variance of peak age numerically in Section 6. We first compare the PAoI for CBS and BRS in the following theorem.

Theorem 8. The PAoI in BRS is always no greater than that in CBS, if the vacation times are i.i.d.

Proof: See Appendix C of the supplementary material.

Theorem 8 shows that allowing the buffer to be available all the time, i.e., adopting BRS, can achieve a smaller PAoI than CBS. However, as shown in Fig. 3, BRS does not always have a smaller AoI than CBS, which implies that a policy that reduces PAoI does not necessarily reduce AoI. One can also find from Fig. 3 that CBS has a smaller AoI than BRS when both v and λ are large, but the advantage that CBS has over BRS is not significant. When both v and λ are small, $E[\Delta_{BRS}]$ could be much smaller than $E[\Delta_{CBS}]$. This observation shows the advantage of adopting BRS when the vacation time is large and the data generation rate is low.

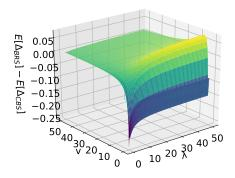


Fig. 3: AoI in CBS vs AoI in BRS, $H \sim exp(1), V \sim exp(v)$

We then compare CBS-P with CBS, and we have the following theorems.

Theorem 9. If the service time is exponentially distributed, then the AoI and PAoI in CBS-P are no greater than those in CBS, when vacation times are i.i.d.

Proof: See Appendix D of the supplementary material.

Note that Theorem 9 holds for systems with vacation time being general and service time being exponential. It does not always hold when the service time is non-exponential, as shown numerically in Section 6. In the following theorem, we provide a sufficient condition under which CBS-P will always have a PAoI no greater than CBS.

Theorem 10. If the service time H satisfies $E[H] \ge \frac{1-H^*(s)}{sH^*(s)}$ for all s > 0, then CBS-P always has a PAoI no greater than that in CBS, when vacation times are i.i.d.

Proof: See Appendix E of the supplementary material.

Theorem 10 provides a simple condition for checking whether CBS-P has a smaller PAoI than CBS, and this sufficient condition does not rely on the vacation time distribution. We now provide some examples of how Theorem 10 can be applied. When the service time is exponential, we have $\frac{1-H^*(s)}{sH^*(s)}=\boldsymbol{E}[H]$. Then by Theorem 10 we can conclude that CBS-P has a PAoI than no greater than that in CBS, which is the same as our conclusion in Theorem 9. We next give an example where the processing time is Gamma distributed with parameters α and β . Since the LST of Gamma distribution is given by $H^*(s) = (1 + \beta s)^{-\alpha}$, we have $\frac{1-H^*(s)}{sH^*(s)} = \frac{(1+\beta s)^{\alpha}-1}{s}$. By Bernoulli's inequality we have that $(1+\beta s)^{\alpha} \ge 1+\alpha\beta s$ when $\alpha \ge 1$, and $(1+\beta s)^{\alpha} < 1$ $1 + \alpha \beta s$ when $\alpha < 1$. From the fact that ${\pmb E}[H] = \alpha \beta$, we have $\frac{1-H^*(s)}{sH^*(s)}>E[H]$ when $\alpha>1$, and $\frac{1-H^*(s)}{sH^*(s)}\leq E[H]$ when $\alpha\leq 1$. By Theorem 10, CBS-P will have an advantage over CBS when the service time is Gamma distributed with scale parameter $\alpha \leq 1$. For Gamma distributions with $\alpha \leq 1$, the probability density functions are more skewed than the exponential distribution. Therefore, Theorem 10 implies that when service time distribution is more skewed than the exponential distribution, allowing preemption in processing would reduce PAoI. A numerical study of this example is given in Fig. 4, from which we find that when $\alpha = 2$, CBS-P does not always have a smaller PAoI than CBS. When $\alpha = \frac{1}{2}$, CBS-P has a smaller PAoI than CBS for all the positive values of λ and v.

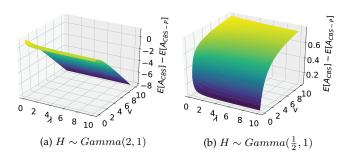


Fig. 4: PAoI in CBS vs. PAoI in CBS-P. Service time is Gamma distributed. Vacation time is exponentially distributed.

Using the results of Theorems 2, 4, and 6, one can also derive other sufficient and necessary conditions under which one policy performs better than the others, by simply comparing the closed-form expressions. However, those conditions may be complicated due to the closedform expressions for information freshness metrics being involved.

4.5 Discussions for Systems without Server Vacation

When the server takes no vacations (or takes vacation infinitely fast), then CBS reduces to the M/G/1/1 nonpreemptive system, BRS becomes the $M/G/1/2^*$ system (the asterisk means that only the most recent packet is kept in the buffer as defined in [2], [34]), and CBS-P becomes M/G/1/1/preemptive system. Different variations of these systems have been discussed in [2], [4], [33], [34], [38], [39]. However, the variance of peak age in these single buffer systems has not been studied. We here provide the variance of peak age for the systems without server vacations as an extension of our discussion about vacation server systems. With the decomposition approach that we introduced earlier, we can provide the variance of peak age for M/G/1/1, $M/G/1/2^*$, and M/G/1/1/preemptive systems, as shown in Table 1. The detailed derivations for Table 1 are provided in Appendix F of the supplementary material. When the service time is exponentially distributed, we have Table 2.

The AoI and PAoI results for M/M/1/1 and M/M/1/2* systems in Table 2 are the same as the ones obtained in [2]. The AoI and PAoI results for M/G/1/1/preemptivesystem in Table 1 are the same as the ones obtained in [33]. The AoI and PAoI results in Table 2 can also be obtained from Corollaries 3, 5 and 7, by letting $v \rightarrow$ ∞ . These closed-form expressions enable us to evaluate the information freshness in M/M/1/1, M/M/1/2*, and M/M/1/1/Preemptive systems. Interestingly, no system always performs better or worse than the other two systems in terms of all the three metrics: AoI, PAoI, and variance of peak age. As shown in Table 3, although M/M/1/1/Preemptive has the smallest AoI among the three systems, it does not have a smaller PAoI or variance of peak age than the other two systems. M/M/1/1 turns out to perform worse than the other two systems in terms of PAoI and variance of peak age, but its AoI is not always greater than that in $M/M/1/2^*$ system. Note that Table 3 only compares the systems with exponential service times. When service times are generally distributed, one can easily verify that Theorems 8 and 10 still hold for systems with no vacations. More numerical comparisons are provided in Section 6.

5 PEAK AGE OF INFORMATION FOR SYSTEMS WITH DEPENDENT VACATIONS

We now extend our discussion to a more general case by allowing the vacations to be non-i.i.d. Equations (2) and (3) may no longer hold in this case as G and I may not be independent. However, we can still rely on Equation (1) to compute the PAoI for each system. This section will discuss the approach for deriving the exact solution for PAoI, and use PAoI to evaluate the information freshness under each scheduling policy. In Section 4.4, we showed that when vacation times are i.i.d., the PAoI in BRS is always no greater than that in CBS, and the PAoI in CBS-P is always no greater

Systems	$oldsymbol{E}[\Delta]$	$\boldsymbol{E}[A]$	Var(A)
M/G/1/1	$ \frac{\left[\frac{2}{\lambda^2} - \frac{2}{\lambda} H^{*(1)}(0) + H^{*(2)}(0)\right] / \left[\frac{1}{\lambda} - H^{*(1)}(0)\right] - H^{*(1)}(0) }{\left[\frac{1}{\lambda} - H^{*(1)}(0)\right] - H^{*(1)}(0) } $	$\frac{1}{\lambda} - 2H^{*(1)}(0)$	$\frac{1}{\lambda^2} + 2H^{*(2)}(0) - 2\{H^{*(1)}(0)\}^2$
M/G/1/2*	$ \frac{\left[\frac{1}{2}H^{*(2)}(0) + \frac{1}{\lambda^{2}}H^{*}(\lambda) - \frac{1}{\lambda}H^{*(1)}(\lambda)\right] / \left[-H^{*(1)}(0) + \frac{H^{*}(\lambda)}{\lambda}\right] + }{ \frac{1}{\lambda}H^{*(1)}(\lambda) + $	$-2H^{*(1)}(0) + \frac{1}{\lambda} + H^{*(1)}(\lambda)$	$\frac{2H^{*(2)}(0) - 2H^{*(1)}(0) + \frac{2H^{*}(\lambda)(1 - H^{*}(\lambda))}{\lambda^{2}} + \frac{2H^{*}(\lambda)(1 - H^{*}(\lambda)(1 - H^{*}(\lambda)$
	$\frac{\frac{1}{\lambda} - \frac{1}{\lambda} H^*(\lambda) + H^{*(1)}(\lambda) - H^{*(1)}(0)}{1 + \frac{1}{\lambda} H^*(\lambda) + \frac{1}{\lambda} H^*(\lambda) + \frac{1}{\lambda} H^*(\lambda) - \frac{1}{\lambda} H^*(\lambda) + \frac{1}{\lambda} H^*($		$ \frac{\frac{2H^*(\lambda)}{\lambda}[H^{*(1)}(0) + H^{*(1)}(\lambda)] + \frac{1}{\lambda^2} - H^{*(2)}(\lambda) - \frac{2}{\lambda}H^{*(1)}(\lambda) - H^{*(1)}(\lambda)^2 } $
M/G/1/1/Preemptive	$\frac{1}{\lambda H^*(\lambda)}$	$\frac{-H^{*(1)}(\lambda)}{H^*(\lambda)} + \frac{1}{\lambda H^*(\lambda)}$	$\frac{H^{*(2)}(\lambda)}{H^{*}(\lambda)} - \frac{\{H^{*(1)}(\lambda)\}^{2}}{H^{*}(\lambda)^{2}} + $
			$\frac{1}{\lambda^2 H^*(\lambda)^2} + \frac{2H^{*(1)}(\lambda)}{\lambda H^*(\lambda)^2}$

TABLE 1: Information Freshness Metrics for Systems without Vacations

Systems	$oldsymbol{E}[\Delta]$	$oldsymbol{E}[A]$	Var(A)
M/M/1/1	$\frac{1}{\lambda} + \frac{2}{\mu} - \frac{1}{\lambda + \mu}$	$\frac{1}{\lambda} + \frac{2}{\mu}$	$\frac{1}{\lambda^2} + \frac{2}{\mu^2}$
M/M/1/2*	$\frac{1}{\lambda} + \frac{2}{\mu} + \frac{\lambda}{(\lambda + \mu)^2} + \frac{1}{\lambda + \mu} - \frac{2(\lambda + \mu)}{\lambda^2 + \lambda \mu + \mu^2}$	$\frac{1}{\mu} + \frac{1}{\lambda} + \frac{\lambda}{(\mu + \lambda)^2} + \frac{\lambda}{\mu(\mu + \lambda)}$	$\frac{1}{\lambda^2} + \frac{2}{\mu^2} - \frac{2\lambda^2 + 4\lambda\mu + 3\mu^2}{(\lambda + \mu)^4}$
M/M/1/1/Preemptive	$\frac{1}{\mu} + \frac{1}{\lambda}$	$\frac{1}{\mu+\lambda}+\frac{1}{\mu}+\frac{1}{\lambda}$	$\frac{1}{(\lambda+\mu)^2} + \frac{1}{\lambda^2} + \frac{1}{\mu^2}$

TABLE 2: Information Freshness Metrics for Exponential Service Systems without Vacations

Systems	$m{E}[\Delta]$	$\boldsymbol{E}[A]$	Var(A)
M/M/1/1	Could be	Largest	Largest
	smaller	_	_
	than		
	M/M/1/2*		
M/M/1/2*	Could be	Could be	Could be
	smaller	the	the
	than	smallest	smallest
	M/M/1/1		
M/M/1/1/Preemptive	Smallest	Could be	Could be
		the	the
		smallest	smallest

TABLE 3: Comparison for Systems without Vacations

than that in CBS when the service time is exponential. We aim to understand whether these results hold when vacation times are non-i.i.d.

Because of the memoryless property of exponential interarrival times, the component $\boldsymbol{E}[I]$ in Equation (1) satisfies $\boldsymbol{E}[I] = \frac{1}{\lambda} + \boldsymbol{E}[W]$ for CBS and BRS. By Equation (5) $\boldsymbol{E}[G] = \frac{1}{\lambda}(1-W^*(\lambda))$, we can write the PAoI in CBS and BRS in terms of $\boldsymbol{E}[W]$ and $W^*(\lambda)$. Similarly, the PAoI in CBS-P can also be written as a function of $\boldsymbol{E}[W]$ and $W^*(\lambda)$, with detailed derivations in Appendix G of the supplementary material. Then we have Equation (6) in the following:

$$\boldsymbol{E}[A] = \begin{cases} -\frac{1}{\lambda}W^*(\lambda) + \frac{2}{\lambda} + \boldsymbol{E}[W] + 2\boldsymbol{E}[H] & \text{for CBS,} \\ -\frac{1}{\lambda}W^*(\lambda) + \frac{2}{\lambda} + \boldsymbol{E}[W] + \boldsymbol{E}[H] & \text{for BRS, and} \\ -\frac{H^{*(1)}(\lambda)}{H^*(\lambda)} + H^*(\lambda)\frac{1}{\lambda}(1 - W^*(\lambda)) & \\ +\boldsymbol{E}[W] + \frac{1}{\lambda H^*(\lambda)} & \text{for CBS-P.} \end{cases}$$

As we mentioned in Section 4, W can be regarded as the waiting time of a packet in the dummy system where packet replacement in the buffer is not allowed. Once $W^*(s)$ is available, the closed-form expression of PAoI can be obtained. Equation (6) does not require the vacation to be i.i.d., so it can be applied to derive PAoI for general systems with server vacations. One only needs to obtain the LST of packet waiting time in the dummy system to calculate PAoI. In the remaining part of this section, we will focus

our discussion on the polling system, as it is a system where the server takes non-i.i.d. vacations (see [61]). We will show how to obtain $W^*(s)$ for polling systems, and then derive the PAoI for polling systems based on Equation (6).

A polling system is a queueing system that contains a single server and k classes of packets. Each packet class would have its own queue, so there are k queues in the system. The server serves packets by switching between queues, and a switchover time is incurred when the server switches from one queue to another. A demonstrative graph of polling systems is provided in Fig. 5. Polling systems have a wide application in communication networks and other networks (see [19], [62], [63]), but the PAoI in polling systems has not been fully studied. Specifically, suppose there are multiple data nodes in the underwater sensor network example which we discussed in Section 1 (also see [10], [11]). In this case, we can model the underwater system as a polling system, where each data node can be modeled as a queue/buffer, and the autonomous vehicle can be regarded as the server that collects/processes data from each node in a periodic manner.

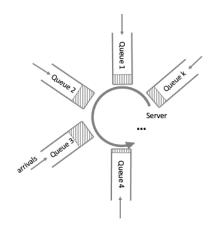


Fig. 5: A k-queue Polling System with Cyclic Polling Scheme

In this paper, we are interested in single buffer systems, so we assume that each queue has a single buffer that can hold only one packet at a time. Similar to our discussion in Section 4, we assume that only the most recently arrived packet is kept in the buffer, and we consider three variations of the polling system by making different assumptions about the buffer availability and service preemption. We still denote the polling systems under the three scheduling policies as CBS, BRS, and CBS-P. In CBS, the buffer is not available until the current packet completes its service. When the server is busy processing, newly arrived packets in this queue will be rejected. In BRS, the buffer becomes available once the service has started, and the new arrival during the service time will be served in the next polling instant. In CBS-P, the new arrival will preempt the packet in service, and the preempted packet will be discarded. The server will switch to the next queue when the service of a packet is complete. In all these three systems, the server will start another switching process immediately if it observes an empty queue. We assume that the arrival process of packets in each queue i follows a Poisson process with rate λ_i , and the service time H_i for packets at each queue is i.i.d. with mean h_i and LST $H_i^*(s)$. The switchover time U_{ij} from queue i to queue j has mean u_{ij} and LST $U_{ij}^*(s)$. In the remaining part of this section, we use the subscript i to denote the parameter for queue i in the polling system.

There are multiple widely used routing schemes that determine which queue to switch to next for the server. Routing schemes include cyclic [55], [57], [64], [65], random polling [54], and Markovian polling [56], [66]. In this work, we focus on the Markovian polling scheme since the random polling and cyclic polling schemes are both special cases of the Markovian polling scheme, as we will show later. In the Markovian polling scheme, after serving queue i, the probability of serving queue j next is given by p_{ij} . Considering all the possible queue indices before and after switching, we can characterize the switching process by a discrete Markov chain with transition matrix $P = [p_{ij}]$. We assume that P is irreducible positive recurrent.

For the cyclic polling scheme, the transition matrix is given by

$$p_{ij} = \begin{cases} 1 & \text{if } j = i+1, \\ 0 & \text{otherwise,} \end{cases} \text{ for } i, j \in \{1, 2, ..., k\}.$$

Two other polling schemes were discussed in [56]. One is called load-oriented-policy (LOP), which is defined by the transition matrix with $p_{ij} = \frac{\lambda_j}{\sum_{l=1}^k \lambda_l}$ for all i and j. The other polling scheme is called symmetric random polling, in which $p_{ij} = \frac{1}{k}$ for all i and j. We will show the performance of these schemes numerically in Section 6.

The service process for each queue in polling systems can be modeled as a single server with multiple vacations: when the server polls the queue, it serves the packet if the queue is not empty, and takes a vacation (switches out and serves other queues) once the service completes; if the queue is empty when polled, the server takes another vacation. It is important to note that as pointed out by Kofman in [61], even when the cyclic polling scheme is applied, the vacations that the server takes in a polling system are non-i.i.d. Suppose W_i is the packet waiting time in queue i of the dummy system, with LST $W_i^*(s)$. Our methods for deriving

 $W^*(s)$ for systems with i.i.d. vacations in Section 4 cannot be applied here for deriving $W_i^*(s)$ in polling systems.

Chung et al. [56] provided the LST for waiting time W_i in the dummy systems of CBS and BRS i.e., without packet replacement in the buffer. We can borrow the expressions of $W_i^*(s)$ for our system as whether there is preemption or not in the buffer for CBS and BRS does not influence the vacation process. We now summarize how $W_i^*(s)$ is obtained by Chung et al. [56] and use it to derive the PAoI for queue i (i.e., $E[A_i]$). The main idea in [56] of deriving $W_i^*(s)$ is to solve Equation (7),

$$F_{i}(z_{1},...,z_{k})$$

$$= \sum_{j=1}^{k} \frac{\pi_{j}}{\pi_{i}} p_{ji} \tilde{U}_{ij}^{*} \left\{ (1 - \tilde{H}_{j}^{*}) F_{j}(z_{1},...,z_{k})_{z_{j}=0} + \tilde{H}_{j}^{*} F_{j}(z_{1},...,z_{k})_{z_{j}=1} \right\}$$
 for $i = 1,...,k$, (7)

where $F_i(z_1,...,z_k)$ is a probability generating function with $F_i(1,...,1)=1$, $(\pi_1,...,\pi_k)$ is the stationary distribution of the transition matrix P, $\tilde{U}^*_{ij}=U^*_{ij}(\sum_{l=1}^k \lambda_l(1-z_l))$, and \tilde{H}^*_j is given in Equation (8) with $\tilde{\lambda}_j(z)=\sum_{l=1,l\neq j}^k \lambda_l(1-z_l)$.

$$\tilde{H}_{j}^{*} = \begin{cases} H_{j}^{*}(\tilde{\lambda}_{j}(z)) & \text{for CBS,} \\ H_{j}^{*}(\sum_{l=1}^{k} \lambda_{l}(1-z_{l})) & \text{for BRS, and} \\ \frac{H_{j}^{*}(\tilde{\lambda}_{j}(z)+\lambda_{j})}{\frac{\tilde{\lambda}_{j}(z)}{\tilde{\lambda}_{j}(z)+\lambda_{j}} + \frac{\lambda_{j}}{\tilde{\lambda}_{j}(z)+\lambda_{j}} H_{j}^{*}(\tilde{\lambda}_{j}(z)+\lambda_{j})} & \text{for CBS-P.} \end{cases}$$
(8)

Chung et al. [56] only showed that Equation (7) holds for CBS and BRS. However, we show that Equation (7) also holds for CBS-P, with \tilde{H}_j^* given in Equation (8). The analysis is as follows. In CBS-P, the server switches out from queue j only when one packet has been completely served. If we regard the period during which the server is continuously serving packets as the service time for "one packet", then we can also regard CBS-P as CBS. The only difference is in the distribution of completing one packet. In CBS, completing one packet in queue j takes H_j amount of time. While in CBS-P, completing one packet in queue j takes time L_j with LST

$$L_j^*(s) = \frac{H_j^*(s+\lambda_j)}{\frac{s}{s+\lambda_j} + \frac{\lambda_j}{s+\lambda_j} H_j^*(s+\lambda_j)}.$$
 (9)

A detailed derivation of Equation (9) can be found in Appendix A of the supplementary material. Then, the formula of \tilde{H}_{j}^{*} for CBS-P in Equation (8) is obtained by simply combining Equation (9) with the formula \tilde{H}_{j}^{*} for CBS in Equation (8). Equation (7) thus holds for CBS-P as well, with only \tilde{H}_{j}^{*} being different from CBS.

Solving the system (7) is quite involved, as shown in [56]. However, the expected value of W_i can be obtained by solving the system (7) with $z_j=0$ or 1 for j=1,...,k, where only $k(2^k-1)$ linear equations need to be solved. The expected time W_i is then given as $\boldsymbol{E}[W_i]=\frac{\gamma_i}{\lambda_i\alpha_i}-\frac{1}{\lambda_i}$, where

 $\alpha_i = 1 - F_i(1,...,\stackrel{i}{0},...,1)$ (the notation $F_i(1,...,\stackrel{i}{0},...,1)$ means that $z_i = 0$ and $z_{l \neq i} = 1$ in $F_i(z_1,...,z_k)$) and γ_i is given in Equation (10).

To obtain $E[G_i]$, we need to get $W_i^*(\lambda_i)$. From [55], [56] we have $W_i^*(s) = \frac{1}{\alpha_i} \frac{\lambda_i}{s - \lambda_i} \left\{ 1 - \alpha_i - f_i (1 - \frac{s}{\lambda_i}) \right\}$, where

 $f_i(z)=F_i(1,...,rac{i}{z},...,1).$ Using L'Hospital rule, we have $W_i^*(\lambda_i)=rac{f_i^{(1)}(0)}{lpha_i}=rac{1}{lpha_i}rac{\partial F_i(1,...,z,...,1)}{\partial z}|_{z=0},$ in which the derivative of $F_i(1,...,z,...,1)$ is needed. Therefore we need to compute the partial derivative of Equation (7) with respect to z_l for l=1,...,k, which is to solve Equation (11).

Note here we only need to solve system (11) for $z_j=0$ or 1 for j=1,...,k to obtain $W_i^*(\lambda_i)$, so that k^22^k number of equations need to be solved. After solving system (7) and (11), the closed-form expression of PAoI can be obtained from the Equation (12), and we can also have the following theorem.

$$\gamma_{i} = \begin{cases} \frac{\lambda_{i}}{\pi_{i}} \sum_{j=1}^{k} \pi_{j}(\alpha_{j}h_{j} + \sum_{l=1}^{k} p_{jl}u_{jl}) - \lambda_{i}\alpha_{i}h_{i} & \text{for CBS,} \\ \frac{\lambda_{i}}{\pi_{i}} \sum_{j=1}^{k} \pi_{j}(\alpha_{j}h_{j} + \sum_{l=1}^{k} p_{jl}u_{jl}) & \text{for BRS, and} \\ \frac{\lambda_{i}}{\pi_{i}} \sum_{j=1}^{k} \pi_{j}(\alpha_{j} \frac{1 - H_{j}^{*}(\lambda_{j})}{\lambda H_{j}^{*}(\lambda_{j})} + \sum_{l=1}^{k} p_{jl}u_{jl}) - \lambda_{i}\alpha_{i} \frac{1 - H_{i}^{*}(\lambda_{i})}{\lambda_{i}H^{*}(\lambda_{i})} & \text{for CBS-P.} \end{cases}$$

$$(10)$$

$$\frac{\partial F_{i}(z_{1},...,z_{k})}{\partial z_{l}} = \frac{\partial}{\partial z_{l}} \left\{ \sum_{j=1}^{k} \frac{\pi_{j}}{\pi_{i}} p_{ji} \tilde{U}_{ij}^{*} \left((1 - \tilde{H}_{j}^{*}) F_{j}(z_{1},...,z_{k})_{z_{j}=0} + \tilde{H}_{j}^{*} F_{j}(z_{1},...,z_{k})_{z_{j}=1} \right) \right\}$$
for $i = 1,...,k$ and $l = 1,...,k$. (11)

$$\mathbf{E}[A_{i}] = \begin{cases}
-\frac{1}{\lambda_{i}}W_{i}^{*}(\lambda_{i}) + \frac{2}{\lambda_{i}} + \mathbf{E}[W_{i}] + 2\mathbf{E}[H_{i}] & \text{for CBS,} \\
-\frac{1}{\lambda_{i}}W_{i}^{*}(\lambda_{i}) + \frac{2}{\lambda_{i}} + \mathbf{E}[W_{i}] + \mathbf{E}[H_{i}] & \text{for BRS, and} \\
-\frac{H_{i}^{*(1)}(\lambda_{i})}{H_{i}^{*}(\lambda_{i})} + H_{i}^{*}(\lambda_{i})\frac{1}{\lambda_{i}}(1 - W_{i}^{*}(\lambda_{i})) + \mathbf{E}[W_{i}] + \frac{1}{\lambda_{i}H_{i}^{*}(\lambda_{i})} & \text{for CBS-P.}
\end{cases}$$
(12)

Theorem 11. If the service time for each queue is exponentially distributed in a polling system, then CBS-P will always have a PAoI than that in CBS.

Proof: See Appendix H of the supplementary material. \Box

However, when the service time is not exponential, CBS-P does not always have a smaller PAoI than CBS. We will show more computational results in Section 6.

6 Numerical Study: Verification, Findings, and Explanations

In this section, we first perform a set of numerical experiments for systems with i.i.d. vacations, and then provide the numerical results to verify the exact solution of PAoI for polling systems. We then provide the results for the polling system under different Markovian polling schemes and develop insights.

6.1 CBS, BRS and CBS-P with i.i.d. Vacations

We begin our discussion by comparing the AoI, PAoI, and variance of peak age for CBS, BRS, and CBS-P, as shown in Fig. 6. In each subfigure of Fig. 6, the simulation results match the exact results, which verifies our analysis.

Fig. 6(a) and Fig. 6(d) compare the AoI for these three systems under different service and vacation times. It is shown in Fig. 6(a) that CBS-P has the advantage over the other two systems in minimizing AoI, when service time is exponentially distributed. When the arrival rate is large, this advantage becomes more significant. However, in Fig. 6(d) where service time is deterministic, AoI in CBS-P is greater than that in the other two systems when the arrival rate is large. In CBS-P, the server would process the new packet when an arrival preempts the service. The server will continuously serve only until an inter-arrival time is smaller

than the constant service time. If the arrival rate is large (which means the expected inter-arrival time is small), then the probability of the inter-arrival time being smaller than the constant service time is small. Thus the AoI of CBS-P becomes large when the arrival rate is large for deterministic service time cases. In Section 6.2 we will observe a similar phenomenon when the server does not take vacations.

In Fig. 6(b) and Fig. 6(e) we compare the PAoI of these three systems. We find that CBS always has a larger PAoI than BRS for both exponential and deterministic service times, which matches Theorem 8. It can be observed from Fig. 6(a) and Fig. 6(b) that CBS-P has smaller AoI and PAoI than CBS for the exponential service cases, which matches the results in Theorem 9. In Fig. 6(c) and Fig. 6(f), we compare the variance of peak age for these three systems. When service time is exponential, CBS has a larger variance of peak age than the other two systems when λ is large. From all the subfigures in Fig. 6, we find that for both CBS and BRS, increasing the arrival rate would reduce AoI, PAoI, and variance of peak age for the given service time and vacation time distributions.

In Fig. 7 we plot the age metrics as functions of the vacation rate v. We compare the metrics with $H \sim Gamma(0.1,100)$ and $H \sim exp(0.1)$. Interestingly, we find that reducing the vacation time decreases the PAoI and Var(A) for CBS, BRS, and CBS-P, but it does not always reduce the AoI, as shown in Fig. 7(a). When $H \sim Gamma(0.1,100)$, the AoI under CBS and BRS does not always decrease as v increases. The reason is that as shown in Theorems 2 and 6, $E[\Delta_{CBS}]$ and $E[\Delta_{BRS}]$ depend on the term $\frac{E[I^2]}{2E[I]}$. While reducing vacation time would reduce E[I], it does not always reduce $\frac{E[I^2]}{2E[I]}$, especially when $E[H^2]$ is large. We also find from Fig. 7 that the AoI, PAoI, and variance of peak age under CBS-P is significantly smaller than those under CBS and BRS

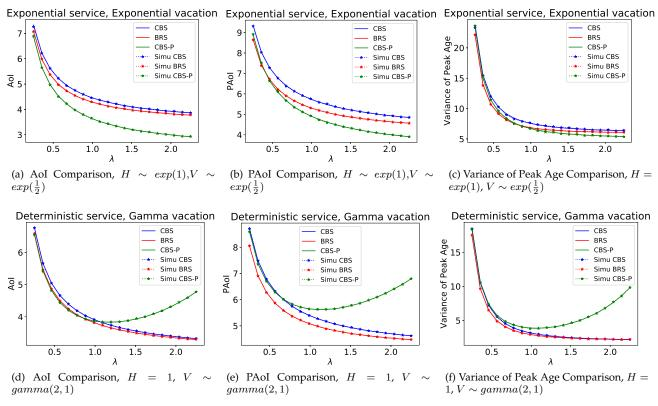


Fig. 6: Vacation Server Systems with E[H] = 1 and E[V] = 2

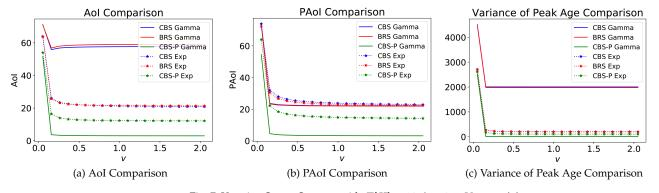


Fig. 7: Vacation Server Systems with $\textbf{\textit{E}}[H]=10$, $\lambda=0.5$, $V\sim exp(v)$

when $H \sim Gamma(0.1,100)$, which shows the advantage of having preemption in processing when H is Gamma distributed with a small scale parameter.

6.2 Systems with No Vacations

We next compare the AoI, PAoI, and variance of peak age for M/G/1/1, $M/G/1/2^*$, and M/G/1/1/preemptive systems under exponential and deterministic service cases. The simulation results match the exact results in Section 4.5 for each system, as shown in Fig. 8. We find that although the AoI in $M/G/1/2^*$ system is not always smaller than that in M/G/1/1 system, the PAoI and variance of peak age in $M/G/1/2^*$ system are smaller than those in M/G/1/1 system. Especially when the arrival rate is low, the advantage that $M/G/1/2^*$ system has over M/G/1/1 system in minimizing PAoI and variance of peak

age becomes significant. For M/G/1/1/preemptive system, the AoI, PAoI, and variance of peak age will increase dramatically when the arrival rate becomes large when the service time is deterministic. We also find that when the service time is exponential, M/M/1/1 system has the largest variance of peak age among all the three systems, which verifies our discussion in Section 4.5. When the service time is deterministic, $M/D/1/2^*$ system has a lower variance of peak age than the other two systems.

6.3 Polling Systems

We now perform numerical studies for different polling systems. In Fig. 9 we compare the exact solutions of PAoI that we provided in Section 5 with the simulation results for the polling system with k=3 and cyclic polling scheme. We find that the exact results match the simulation results

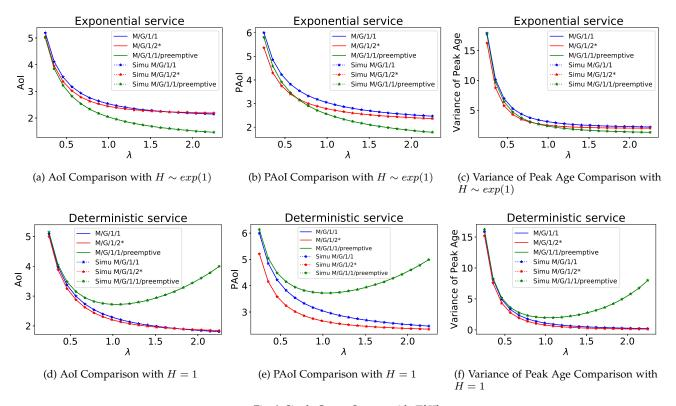


Fig. 8: Single Queue System with E[H] = 1

from Fig. 9. Interestingly, we find that increasing the traffic load will not always reduce the PAoI for CBS, BRS, and CBS-P. This observation is different from that for i.i.d. vacation systems, where increasing the traffic rate can reduce the PAoI when service time is exponential. As we observed from Fig. 9(c), the PAoI of queue 3 in all three systems will increase when the traffic load increases. This phenomenon is because the numerical test of Fig. 9 is based on the cyclic polling scheme. For queue 3, the vacation time increases since the other queues are more likely to be served during the server's vacation. Although increasing the traffic load will reduce the waiting time of an informative packet (i.e., the server is more likely to find a fresh packet when a vacation is over), the increase in vacation time for queue 3 would overshadow the reduction in G, so that the PAoI is increasing for queue 3 as the total traffic load increases.

The numerical study for a polling system with k=8 and cyclic scheme is provided in Table 4. We choose the same system parameters as the numerical study in [55] by heavily loading two queues (each queue takes 45% of the total load). We proved in Theorem 8 that BRS always has a no greater PAoI than CBS when the server's vacations are i.i.d. However, Table 4 shows that the PAoI of BRS is not always smaller than PAoI of CBS in the polling system. [61]. The non-i.i.d. vacations in the polling system thus prevent Theorem 8 from holding true. However, we can see that when the arrival rate is low, BRS still has a smaller PAoI than CBS. Table 4 also shows that PAoI in CBS is larger than that in CBS-P when the service time is exponential, as we proved in Theorem 11.

Now we consider the PAoI of the polling system under different polling schemes described in Section 5. We keep

Queue		BS		BRS		CBS-P	
Queue	PAoI	Simu	PAoI	Simu	PAoI	Simu	
1	5.4396	5.4235	5.0996	5.1078	5.0688	5.0567	
2	74.2941	75.7875	73.6306	73.9982	74.2684	74.1001	
3	74.2984	74.6491	73.6372	74.9442	74.2726	72.9671	
4	5.4386	5.4292	5.0985	5.1076	5.0677	5.0804	
5	74.2897	73.3433	73.6236	75.2181	74.2639	74.6225	
6	74.2938	73.2033	73.6300	74.3852	74.2680	75.7437	
7	74.2980	75.8521	73.6366	74.2756	74.2723	75.8249	
8	74.3024	75.7529	73.6433	73.2163	74.2766	73.6263	

(a) Total load = 0.85

Queue	Cl	BS		RS	CBS-P	
Queue	PAoI	Simu	PAoI	Simu	PAoI	Simu
1	8.7298	8.7368	8.8934	8.8892	7.7298	7.7360
2	10.9433	10.9366	10.9663	10.9606	10.0502	10.0833
3	10.9513	10.9366	10.9697	10.9589	10.0584	10.0699
4	8.7296	8.7433	8.8935	8.8942	7.72963	7.7357
5	10.9352	10.9290	10.9630	10.9432	10.0419	10.0419
6	10.9426	10.9026	10.9662	10.9835	10.0494	10.0817
7	10.9509	10.9874	10.9698	10.9990	10.0578	10.0799
8	10.9601	10.9653	10.9735	10.9509	10.0672	10.0768

(b) Total load = 30

TABLE 4: Exact PAoI for the system with k=8 and cyclic scheme. Queue 1 and 4 are heavily loaded: each with 45% total load. $H_i=H\sim exp(1), U_{ij}=U=\frac{1}{80}$.

the same set of parameters for service and switching time for Table 5 and 6, and provide the computational results for cyclic, LOP, and symmetric random polling schemes with different total traffic loads. From both Tables 5 and 6, we find that cyclic and symmetric random schemes perform similarly when the total traffic load is low. When the traffic load is high, the symmetric scheme provides a lower PAoI for those queues with high arrival rates than the cyclic scheme, but provides higher PAoI for other queues than the cyclic scheme. LOP has a lower PAoI than the other

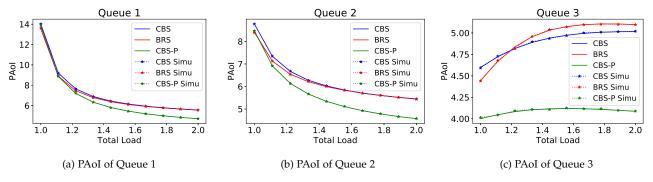


Fig. 9: PAoI of Polling Systems with Cyclic Scheme, $\lambda = (0.1, 0.2, 0.7) * Total Load$, $H_i = H \sim exp(1), U_{ij} = U = 0.2$

two schemes for queues with high arrival rates, especially when the total traffic load is high. However, LOP causes very large PAoI for queues with low arrival rates. This is because the server under LOP would serve queues with high arrival rates more frequently. Note that Theorem 11 does not specify the polling scheme for CBS or CBS-P. So when service time is exponential, CBS-P will always have a PAoI no greater than that in CBS regardless of the polling scheme, as shown in Tables 5 and 6.

Next, we consider the average PAoI across queues (i.e., $\frac{1}{k} \sum_{i=1}^{k} \boldsymbol{E}[A_i]$) under those three different Markovian polling schemes, as shown in Fig. 10. The average PAoI across queues was also considered in [17], [67]. In Fig. 10 we find that the cyclic scheme achieves the lowest average PAoI under different traffic loads for CBS, BRS, and CBS-P. LOP has the highest average PAoI among these three polling schemes. This is because, under LOP, the server would likely serve the queues with high arrival rates, and queues with low arrival rates would be polled infrequently. Since PAoI is more sensitive to the arrival rate change when the arrival rate is low (which we can observe from Fig. 6 and 8), the PAoI reduction in queues with high arrival rates would be overshadowed by the PAoI increase in queues with low arrival rates, when LOP is applied. This observation implies that if one wants to reduce the average PAoI for the entire system, a potential strategy is to avoid polling specific queues too frequently. Therefore, policies with even polling frequency for queues, such as the cyclic scheme, are recommended for achieving a small average PAoI.

7 CONCLUDING REMARKS

In this paper, we investigated the information freshness on queueing systems with server vacations. We evaluated the performance of three scheduling policies, i.e., CBS, BRS, and CBS-P, in systems with both i.i.d. vacations and non-i.i.d. vacations. For i.i.d. vacation systems, we provided a general decomposition approach that decomposes the system age into independent components. We further used the decomposition approach to derive information freshness metrics such as AoI, PAoI, and the variance of peak age for these three policies. We showed that BRS always achieves a PAoI no greater than CBS regardless of the service time and vacation time distributions, and BRS has the advantage over CBS in minimizing information freshness metrics when the arrival rate is low. We also proved that the AoI and

PAoI in CBS-P are always no greater than those in CBS when the service time is exponential, and we showed that CBS-P has the advantage over CBS in minimizing information freshness metrics when the service time is Gamma distributed with a small scale parameter. However, no system always performs better than the other two in terms of AoI, PAoI, and variance of peak age altogether. We also found that reducing vacation time does not always reduce AoI, due to the special definition of AoI.

For systems with non-i.i.d. vacations, we investigated the polling system as an example. We provided an approach to calculate the PAoI for the three policies in the polling system and proved that when service times are exponential, CBS-P has a PAoI no greater than that in CBS, under any Markovian polling schemes. Our numerical studies showed that BRS no longer has a smaller PAoI than CBS in the polling system. However, when the arrival rate is low, the PAoI in BRS can still be much smaller than that in CBS. We also found that the cyclic polling scheme performs better than the symmetric scheme and LOP in reducing the average PAoI across queues in polling systems. In our future work, we will consider the closed-form expressions of AoI for systems with non-i.i.d. vacations, such as polling systems. We will also consider the optimal switching scheme and scheduling scheme for polling systems in the future.

REFERENCES

- [1] S. Kaul, R. Yates, and M. Gruteser, "Real-time status: How often should one update?" in *INFOCOM*, 2012 *Proceedings IEEE*. IEEE, 2012, pp. 2731–2735.
- [2] M. Costa, M. Codreanu, and A. Ephremides, "On the age of information in status update systems with packet management," *IEEE Transactions on Information Theory*, vol. 62, no. 4, pp. 1897– 1910, 2016.
- [3] J. Zhong, R. D. Yates, and E. Soljanin, "Two freshness metrics for local cache refresh," in 2018 IEEE International Symposium on Information Theory (ISIT). IEEE, 2018, pp. 1924–1928.
- [4] L. Huang and E. Modiano, "Optimizing age-of-information in a multi-class queueing system," in 2015 IEEE International Symposium on Information Theory (ISIT). IEEE, 2015, pp. 1681– 1685.
- [5] A. M. Bedewy, Y. Sun, and N. B. Shroff, "The age of information in multihop networks," *IEEE/ACM Transactions on Networking*, vol. 27, no. 3, pp. 1248–1257, 2019.
- [6] C. Song, K. Liu, and X. Zhang, "A generic framework for multisensor degradation modeling based on supervised classification and failure surface," *IISE Transactions*, vol. 51, no. 11, pp. 1288–1302, 2019. [Online]. Available: https://doi.org/ 10.1080/24725854.2018.1555384

Queue		CBS			BRS			CBS-P		
Queue	Cyclic	LOP	Symmetric	Cyclic	LOP	Symmetric	Cyclic	LOP	Symmetric	
1	7.0216	6.9340	7.1243	6.4694	6.3262	6.5428	6.7901	6.7137	6.8840	
2	123.1109	125.6743	123.2638	122.2918	126.2261	122.6218	123.0980	125.5646	123.2504	
3	123.1121	125.6743	123.2638	122.2935	126.2261	122.6218	123.0992	125.5646	123.2504	
4	7.0212	6.9340	7.1243	6.4690	6.3262	6.5428	6.7897	6.7137	6.8840	
5	123.1097	125.6743	123.2638	122.2900	126.2261	122.6218	123.0969	125.5646	123.2504	
6	123.1108	125.6743	123.2638	122.2917	126.2261	122.6218	123.0980	125.5646	123.2504	
7	123.1120	125.6743	123.2638	122.2933	126.2261	122.6218	123.0991	125.5646	123.2504	
8	123.1131	125.6743	123.2638	122.2951	126.2261	122.6218	123.1003	125.5646	123.2504	

TABLE 5: Exact PAoI for the system with k=8 and different polling schemes. Queue 1 and 4 are heavily loaded: each with 45% total load. Total load = 0.5. $H_i = H \sim exp(1), U_{ij} = U = \frac{1}{80}$.

Oueue	CBS			BRS			CBS-P		
Queue	Cyclic	LOP	Symmetric	Cyclic	LOP	Symmetric	Cyclic	LOP	Symmetric
1	8.0632	3.5189	6.9849	8.3780	3.3630	7.0477	7.0635	2.5353	5.9902
2	11.6450	42.6585	12.2968	11.6605	63.3207	12.3081	10.8810	41.7180	11.5688
3	11.6663	42.6585	12.2968	11.6715	63.3207	12.3081	10.9019	41.7180	11.5688
4	8.0620	3.5189	6.9849	8.3778	3.3630	7.0477	7.0622	2.5353	5.9902
5	11.6232	42.6585	12.2968	11.6493	63.3207	12.3081	10.8596	41.7180	11.5688
6	11.6413	42.6585	12.2968	11.6590	63.3207	12.3081	10.8773	41.7180	11.5688
7	11.6624	42.6585	12.2968	11.6700	63.3207	12.3081	10.8980	41.7180	11.5688
8	11.6870	42.6585	12.2968	11.6825	63.3207	12.3081	10.9221	41.7180	11.5688

TABLE 6: Exact PAoI for the system with k=8 and different polling schemes. Queue 1 and 4 are heavily loaded: each with 45% total load. Total load = 20. $H_i = H \sim exp(1), U_{ij} = U = \frac{1}{80}$.

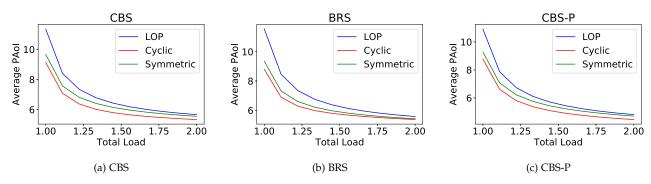


Fig. 10: Average PAoI Across Queues in Polling Systems, $\lambda = (0.1, 0.2, 0.7) * Total Load$, $H_i = H \sim exp(1), U_{ij} = U = 0.2$

- [7] Y. Cheng and M. A. Jafari, "Vision-based online process control in manufacturing applications," *IEEE Transactions on Automation Science and Engineering*, vol. 5, no. 1, pp. 140–153, 2008.
- [8] B. Yao and H. Yang, "Constrained markov decision process modeling for sequential optimization of additive manufacturing build quality," *IEEE Access*, vol. 6, pp. 54786–54794, 2018.
- [9] X. Guo, Z. Niu, S. Zhou, and P. Kumar, "Delay-constrained energy-optimal base station sleeping control," *IEEE Journal on Selected Areas in Communications*, vol. 34, no. 5, pp. 1073–1085, 2016.
- [10] J. Heidemann, M. Stojanovic, and M. Zorzi, "Underwater sensor networks: applications, advances and challenges," *Philosophical Transactions of the Royal Society A: Mathematical, Physical and Engineering Sciences*, vol. 370, no. 1958, pp. 158–175, 2012.
- [11] I. Vasilescu, K. Kotay, D. Rus, M. Dunbabin, and P. Corke, "Data collection, storage, and retrieval with an underwater sensor network," in *Proceedings of the 3rd international conference on Embedded networked sensor systems*, 2005, pp. 154–165.
- [12] A. K. Mohapatra, N. Gautam, and R. L. Gibson, "Combined routing and node replacement in energy-efficient underwater sensor networks for seismic monitoring," *IEEE Journal of Oceanic Engineering*, vol. 38, no. 1, pp. 80–90, 2012.
- [13] J. Heidemann, W. Ye, J. Wills, A. Syed, and Y. Li, "Research challenges and applications for underwater sensor networking," in *IEEE Wireless Communications and Networking Conference*, 2006. WCNC 2006., vol. 1. IEEE, 2006, pp. 228–235.
- [14] C. Doukas and I. Maglogiannis, "Managing wearable sensor data through cloud computing," in 2011 IEEE Third International Conference on Cloud Computing Technology and Science. IEEE, 2011, pp. 440–445.
- [15] S. Majumder, T. Mondal, and M. J. Deen, "Wearable sensors for

- remote health monitoring," Sensors, vol. 17, no. 1, p. 130, 2017.
- [16] H. Takagi and Y. Takahashi, "Priority queues with batch poisson arrivals," Operations Research Letters, vol. 10, no. 4, pp. 225–232, 1991
- [17] J. Xu and N. Gautam, "Peak age of information in priority queuing systems," *IEEE Transactions on Information Theory*, vol. 67, no. 1, pp. 373–390, 2021.
- [18] O. Kella and U. Yechiali, "Priorities in M/G/1 queue with server vacations," Naval Research Logistics (NRL), vol. 35, no. 1, pp. 23–34, 1988.
- [19] M. A. Boon, R. Van der Mei, and E. M. Winands, "Applications of polling systems," Surveys in Operations Research and Management Science, vol. 16, no. 2, pp. 67–82, 2011.
- [20] S. W. Fuhrmann and R. B. Cooper, "Stochastic decompositions in the M/G/1 queue with generalized vacations," *Operations research*, vol. 33, no. 5, pp. 1117–1129, 1985.
- [21] V. J. Maccio and D. G. Down, "On optimal policies for energy-aware servers," *Performance Evaluation*, vol. 90, pp. 36–52, 2015.
- [22] P. D. Mankar, M. A. Abd-Elmagid, and H. S. Dhillon, "Spatial distribution of the mean peak age of information in wireless networks," *IEEE Transactions on Wireless Communications*, 2021.
- [23] A. Maatouk, M. Assaad, and A. Ephremides, "The age of updates in a simple relay network," in 2018 IEEE Information Theory Workshop (ITW). IEEE, 2018, pp. 1–5.
- [24] R. D. Yates and S. K. Kaul, "The age of information: Realtime status updating by multiple sources," *IEEE Transactions on Information Theory*, vol. 65, no. 3, pp. 1807–1827, 2019.
- [25] A. Kosta, N. Pappas, A. Ephremides, and V. Angelakis, "Age of information performance of multiaccess strategies with packet

- management," Journal of Communications and Networks, vol. 21, no. 3, pp. 244–255, 2019.
- [26] S. Fuhrmann, "A note on the M/G/1 queue with server vacations," *Operations research*, vol. 32, no. 6, pp. 1368–1373, 1984.
- [27] T. T. Lee, "M/G/1/N queue with vacation time and exhaustive service discipline," Operations Research, vol. 32, no. 4, pp. 774–784, 1984.
- [28] —, "M/G/1/N queue with vacation time and limited service discipline," *Performance Evaluation*, vol. 9, no. 3, pp. 181–190, 1989.
- [29] A. Frey and Y. Takahashi, "A note on an M/GI/1/N queue with vacation time and exhaustive service discipline," *Operations Research ILetters*, vol. 21, no. 2, pp. 95–100, 1997.
- [30] H. Takagi, "Analysis of finite-capacity polling systems," Advances in Applied Probability, vol. 23, no. 2, pp. 373–387, 1991.
- [31] S. Hur, J. Kim, and C. Kang, "An analysis of the m/g/1 system with n and t policy," *Applied Mathematical Modelling*, vol. 27, no. 8, pp. 665–675, 2003.
- [32] J. R. Artalejo, "On the m/g/1 queue with d-policy," *Applied Mathematical Modelling*, vol. 25, no. 12, pp. 1055–1069, 2001.
- [33] E. Najm and E. Telatar, "Status updates in a multi-stream M/G/1/1 preemptive queue," in *IEEE Infocom 2018-IEEE Conference On Computer Communications Workshops* (Infocom Wkshps). IEEE, 2018, pp. 124–129.
- [34] P. Zou, O. Ozel, and S. Subramaniam, "Waiting before serving: A companion to packet management in status update systems," *IEEE Transactions on Information Theory*, vol. 66, no. 6, pp. 3864–3877, 2020.
- [35] S. K. Kaul and R. D. Yates, "Age of information: Updates with priority," in 2018 IEEE International Symposium on Information Theory (ISIT). IEEE, 2018, pp. 2644–2648.
- [36] A. Maatouk, M. Assaad, and A. Ephremides, "Age of information with prioritized streams: When to buffer preempted packets?" in 2019 IEEE International Symposium on Information Theory (ISIT). IEEE, 2019, pp. 325–329.
- [37] M. Moltafet, M. Leinonen, and M. Codreanu, "On the age of information in multi-source queueing models," arXiv preprint arXiv:1911.07029, 2019.
- [38] C. Kam, S. Kompella, G. D. Nguyen, J. E. Wieselthier, and A. Ephremides, "On the age of information with packet deadlines," *IEEE Transactions on Information Theory*, vol. 64, no. 9, pp. 6419–6428, 2018.
- [39] Y. Inoue, H. Masuyama, T. Takine, and T. Tanaka, "A general formula for the stationary distribution of the age of information and its application to single-server queues," *IEEE Transactions on Information Theory*, vol. 65, no. 12, pp. 8305–8324, 2019.
- [40] A. Soysal and S. Ulukus, "Age of information in G/G/1/1 systems," arXiv preprint arXiv:1805.12586, 2018.
- [41] E. Najm and R. Nasser, "Age of information: The gamma awakening," in 2016 IEEE International Symposium on Information Theory (ISIT). IEEE, 2016, pp. 2574–2578.
- [42] E. Najm, R. Yates, and E. Soljanin, "Status updates through M/G/1/1 queues with HARQ," in 2017 IEEE International Symposium on Information Theory (ISIT). IEEE, 2017, pp. 131–135.
- [43] K. Chen and L. Huang, "Age-of-information in the presence of error," in 2016 IEEE International Symposium on Information Theory (ISIT). IEEE, 2016, pp. 2579–2583.
- [44] Z. Jiang, B. Krishnamachari, X. Zheng, S. Zhou, and Z. Niu, "Timely status update in wireless uplinks: Analytical solutions with asymptotic optimality," *IEEE Internet of Things Journal*, vol. 6, no. 2, pp. 3885–3898, 2019.
- [45] Q. He, D. Yuan, and A. Ephremides, "Optimal link scheduling for age minimization in wireless systems," *IEEE Transactions on Information Theory*, vol. 64, no. 7, pp. 5381–5394, 2017.
- [46] Y.-P. Hsu, E. Modiano, and L. Duan, "Age of information: Design and analysis of optimal scheduling algorithms," in 2017 IEEE International Symposium on Information Theory (ISIT). IEEE, 2017, pp. 561–565.
- [47] R. Talak, S. Karaman, and E. Modiano, "Optimizing information freshness in wireless networks under general interference constraints," *IEEE/ACM Transactions on Networking*, vol. 28, no. 1, pp. 15–28, 2020.
- [48] I. Kadota, A. Sinha, E. Uysal-Biyikoglu, R. Singh, and E. Modiano, "Scheduling policies for minimizing age of information in broadcast wireless networks," *IEEE/ACM Transactions on Networking*, vol. 26, no. 6, pp. 2637–2650, 2018.
- [49] E. Najm, Ř. Nasser, and E. Telatar, "Content based status updates," IEEE Transactions on Information Theory, 2019.

- [50] V. Tripathi, R. Talak, and E. Modiano, "Age of information for discrete time queues," arXiv preprint arXiv:1901.10463, 2019.
- [51] —, "Age optimal information gathering and dissemination on graphs," in *IEEE INFOCOM 2019-IEEE Conference on Computer Communications*. IEEE, 2019, pp. 2422–2430.
- [52] Z. Niu, T. Shu, and Y. Takahashi, "A vacation queue with setup and close-down times and batch markovian arrival processes," *Performance Evaluation*, vol. 54, no. 3, pp. 225–248, 2003.
- [53] U. Gupta and K. Sikdar, "Computing queue length distributions in map/g/1/n queue under single and multiple vacation," *Applied mathematics and computation*, vol. 174, no. 2, pp. 1498–1525, 2006.
- [54] T. Y. S. Lee and J. Sunjaya, "Exact analysis of asymmetric random polling systems with single buffers and correlated input process," *Queueing Systems*, vol. 23, no. 1-4, pp. 131–156, 1996.
- [55] T. Takine, Y. Takahashi, and T. Hasegawa, "Exact analysis of asymmetric polling systems with single buffers," *IEEE Transactions* on Communications, vol. 36, no. 10, pp. 1119–1127, 1988.
- [56] H. Chung, C. K. Un, and W. Y. Jung, "Performance analysis of markovian polling systems with single buffers," *Performance Evaluation*, vol. 19, no. 4, pp. 303–315, 1994.
- [57] B. Mukherjee, C. K. Kwok, A. C. Lantz, and W.-H. Moh, "Comments on" exact analysis of asymmetric polling systems with single buffers," *IEEE Transactions on Communications*, vol. 38, no. 7, pp. 944–946, 1990.
- [58] V. G. Kulkarni, Modeling and analysis of stochastic systems. Chapman and Hall/CRC, 2016.
- [59] H. Takagi, "Queuing analysis of polling models," ACM Computing Surveys (CSUR), vol. 20, no. 1, pp. 5–28, 1988.
- [60] N. Gautam, Analysis of queues: methods and applications. CRC Press, 2012.
- [61] D. Kofman, "Blocking probability, throughput and waiting time in finite capacity polling systems," *Queueing Systems*, vol. 14, no. 3-4, pp. 385–411, 1993.
- [62] A. Wierman, E. M. Winands, and O. J. Boxma, "Scheduling in polling systems," *Performance Evaluation*, vol. 64, no. 9, pp. 1009– 1028, 2007.
- [63] J. Xu and N. Gautam, "On competitive analysis for polling systems," Naval Research Logistics (NRL), vol. 67, no. 6, pp. 404– 419, 2020.
- [64] H. Takagi, "Analysis and application of polling models," in Performance Evaluation: Origins and Directions. Springer, 2000, pp. 423–442.
- [65] M. Ferguson and Y. Aminetzah, "Exact results for nonsymmetric token ring systems," *IEEE Transactions on Communications*, vol. 33, no. 3, pp. 223–231, 1985.
- [66] O. J. Boxma and J. A. Weststrate, "Waiting times in polling systems with markovian server routing," in Messung, Modellierung und Bewertung von Rechensystemen und Netzen. Springer, 1989, pp. 89–104.
- [67] A. M. Bedewy, Y. Sun, S. Kompella, and N. B. Shroff, "Age-optimal sampling and transmission scheduling in multi-source systems," arXiv preprint arXiv:1812.09463, 2018.
- [68] E. L. Lehmann, "Some concepts of dependence," The Annals of Mathematical Statistics, pp. 1137–1153, 1966.

Supplementary Material for the paper "Age of Information for Single Buffer Systems with Vacation Server"

APPENDIX A PROOF FOR THEOREM 6

Proof: Different from the case of non-preemptive service, in the case where service is preempted by new arrivals, we decompose the age peak into three pieces

$$E[A_{\{l\}}] = E[D_{\{l-1\}}] + E[B_{\{l\}}] + E[L_{\{l+1\}}],$$
 (13)

where $D_{\{l-1\}}$ is the delay (time in the system) of an informative packet, $B_{\{l\}}$ is the time period when the server is on vacation during the l^{th} regenerative cycle (the same as we defined in Theorem 2), and $L_{\{l+1\}}$ is the time when the server is processing during the l^{th} regenerative cycle. We let r_j , S_j , and C_j be the arrival time, time to start service, and completion time of the j^{th} packet that arrives in the system from time 0. Note that not all the packets have S_j and C_j , as some packets are preempted and discarded. A demonstrative graph is given in Fig. 11, and the three decomposed components are mutually independent. This is because $B_{\{l\}}$ is the time when the server is on vacation, which is independent of delay $D_{\{l-1\}}$ and processing time $L_{\{l+1\}}$. $L_{\{l+1\}}$ is independent of $D_{\{l-1\}}$. Therefore the AoI of this system can be given as

$$E[\Delta] = \lim_{l \to \infty} \frac{E[(D_{\{l-1\}} + B_{\{l\}} + L_{\{l+1\}})^2] - E[D_{\{l\}}^2]}{2(E[L_{\{l+1\}}] + E[B_{\{l\}}])}$$

$$= \frac{E[L^2] + 2E[L]E[B] + E[B^2]}{2(E[L] + E[B])} + E[D]. \quad (14)$$

We now derive the LST of D, denoted as $D^*(s)$. We first notice that if the service time of a packet H is smaller than the inter-arrival time T, then the packet is served without being preempted. Therefore, all the packets that are eventually processed must have the service time smaller than the inter-arrival time. If the packet that we serve arrives during the last vacation, then its delay D is its waiting time G plus its service time. If it arrives during service (it preempts the previous packet in service), then the delay is its service time only. Thus we have $E[e^{-sD}|H < T] = G^*(s)\hat{H}(s)$ and $E[e^{-sD}|H \ge T] = \hat{H}(s)$, where $\hat{H}(s) = E[e^{-sH}|H < T]$.

Since the inter-arrival time is exponential, we have $\hat{H}(s) = \frac{\int_{u=0}^{\infty} \int_{x=u}^{\infty} \lambda e^{-\lambda x} e^{-su} dF_H(u) dx}{P(H < I)} = \frac{\int_{u=0}^{\infty} e^{-(s+\lambda)u} dF_H(u)}{\int_{u=0}^{\infty} \int_{x=u}^{\infty} \lambda e^{-\lambda x} dF_H(u) dx} = \frac{H^*(\lambda + s)}{H^*(\lambda)}$. Then we have

$$D^{*}(s) = G^{*}(s) \frac{H^{*}(\lambda + s)}{H^{*}(\lambda)} H^{*}(\lambda) + \frac{H^{*}(\lambda + s)}{H^{*}(\lambda)} (1 - H^{*}(\lambda))$$

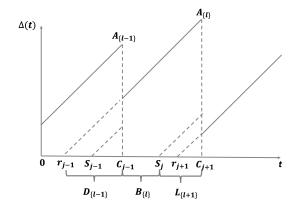


Fig. 11: Age of Information Decomposition for Preemptive Service Systems. The l^{th} age peak is decomposed into three components: $A_{\{l\}} = D_{\{l-1\}} + B_{\{l\}} + L_{\{l+1\}}$, where $D_{\{l-1\}}$ is the delay of the $(l-1)^{th}$ informative packet, $B_{\{l\}}$ is period when the server is on vacation, and $L_{\{l+1\}}$ is the time period when the server is serving. In CBS-P, packet indices may differ from the indices for age peaks. In this example, packet j is preempted by packet j+1 at time $r_{\{j+1\}}$, and packet j+1 is not preempted by any packet.

$$= H^*(\lambda + s) \left(G^*(s) + \frac{1}{H^*(\lambda)} - 1 \right).$$

Using the expression for E[G] in Theorem 2, we have

$$E[D] = -\frac{H^{*(1)}(\lambda)}{H^{*}(\lambda)} - H^{*}(\lambda)G^{*(1)}(0)$$

$$= -\frac{H^{*(1)}(\lambda)}{H^{*}(\lambda)} + H^{*}(\lambda)\left(\frac{1}{\lambda} + \frac{V^{*(1)}(\lambda)}{1 - V^{*}(\lambda)}\right). (15)$$

The LST of B is given in Theorem 2 as $B^*(s)=\frac{V^*(s)-V^*(s+\lambda)}{1-V^*(s+\lambda)},$ with $\boldsymbol{E}[B]=-\frac{V^{*(1)}(0)}{1-V^*(\lambda)}$ and $\boldsymbol{E}[B^2]=\frac{V^{*(2)}(0)}{1-V^*(\lambda)}+2\frac{V^{*(1)}(0)V^{*(1)}(\lambda)}{(1-V^*(\lambda))^2}.$ Now we derive the LST for L, i.e., $L^*(s).$ Notice that if the inter-arrival time T is greater than service time H, then the packet is processed without being preempted. If the inter-arrival time T is smaller than H, then a new period L is started after T. We then have $\boldsymbol{E}[e^{-sL}|H<T]=\hat{H}(s)$ and $\boldsymbol{E}[e^{-sL}|H\geq T]=\boldsymbol{E}[e^{-sT}L(s)|H\geq T].$ Thus

$$L^*(s) = \int_{u=0}^{\infty} \int_{x=u}^{\infty} \lambda e^{-\lambda x} e^{-su} dF_H(u) dx$$
$$+L(s) \int_{u=0}^{\infty} \int_{x=0}^{u} e^{-sx} \lambda e^{-\lambda x} dF_H(u) dx$$
$$= H^*(s+\lambda) + L^*(s) \frac{\lambda}{s+\lambda} (1 - H^*(s+\lambda)).$$

We can then get

$$L^*(s) = \frac{H^*(s+\lambda)}{\frac{s}{s+\lambda} + \frac{\lambda}{s+\lambda} H^*(s+\lambda)},$$
 (16)

$$\boldsymbol{E}[L] = \frac{1 - H^*(\lambda)}{\lambda H^*(\lambda)},\tag{17}$$

and

$$\boldsymbol{E}[L^2] = \frac{2}{\lambda H^*(\lambda)^2} \left(\frac{1}{\lambda} - \frac{H^*(\lambda)}{\lambda} + H^{*(1)}(\lambda) \right).$$

The PAoI for the system can now be given as

$$\begin{split} \boldsymbol{E}[A] &= \boldsymbol{E}[D] + \boldsymbol{E}[B] + \boldsymbol{E}[L] \\ &= \frac{1 - H^*(\lambda) - \lambda H^{*(1)}(\lambda) + H^*(\lambda)^2}{\lambda H^*(\lambda)} \\ &+ \frac{H^*(\lambda) V^{*(1)}(\lambda) - V^{*(1)}(0)}{1 - V^*(\lambda)}. \end{split}$$

The variance of peak age can be given as Var(A) = Var(L) + Var(B) + Var(D), where the variance of each component can be computed using corresponding LST. The expression for Var(A) is involved, and we do not present here. $\hfill \Box$

Appendix B Proof for Theorem 4.

Proof: We first derive $I^*(s)$ in BRS. Since each I starts with processing a packet with processing time H, if there is more than one arrival during the processing time H, then the server only takes one vacation after processing the current packet. If there is no arrival during this processing time, the server takes vacations until a packet is observed in buffer when a vacation is over. By conditioning on scenarios during H, we have $\mathbf{E}[e^{-sI}|H=h,m(H)\geq 1]=e^{-sh}V^*(s),$ and $\mathbf{E}[e^{-sI}|H=h,m(H)=0]=e^{-sh}B^*(s).$ We thus have $\mathbf{E}[e^{-sI}|H=h]=e^{-sh}V^*(s)(1-e^{-\lambda h})+e^{-sh}B^*(s)e^{-\lambda h}.$ Therefore $\mathbf{E}[e^{-sI}]=H^*(s)V^*(s)-H^*(\lambda+s)V^*(s)+H^*(\lambda+s)B^*(s),$ where $B^*(s)=\frac{V^*(s)-V^*(s+\lambda)}{1-V^*(s+\lambda)}.$

We next derive $\boldsymbol{E}[G]$ for BRS. From Equation (5) we know that $\boldsymbol{E}[G]$ can be written as a formula of the LST of W. So in the following we first derive the LST of W. If there is more than one arrival before the server returns from the first vacation, then $\boldsymbol{E}[e^{-sW}|m(V_1+H)\geq 1]=\frac{V^*(\lambda)H^*(\lambda)-V^*(s)H^*(s)}{(s-\lambda)(1-V^*(\lambda)H^*(\lambda))}\lambda$. If there is no arrival before the server returns from the first vacation, we have $\boldsymbol{E}[e^{-sW}|m(V_1+H)=0]=\frac{V^*(\lambda)-V^*(s)}{(s-\lambda)(1-V^*(\lambda))}\lambda$. We thus have

$$\begin{split} \boldsymbol{E}[e^{-sW}] &= \frac{\lambda[1 - V^*(\lambda)H^*(\lambda)]}{(s - \lambda)(1 - V^*(\lambda)H^*(\lambda))} \bigg\{ V^*(\lambda)H^*(\lambda) \\ &- V^*(s)H^*(s) \bigg\} \\ &+ \frac{V^*(\lambda) - V^*(s)}{(s - \lambda)(1 - V^*(\lambda))} \lambda V^*(\lambda)H^*(\lambda). \end{split}$$

Using L'Hospital rule at $s = \lambda$, we have

$$\boldsymbol{E}[e^{-\lambda W}] = -\lambda V^{*(1)}(\lambda)H^*(\lambda) - \lambda V^*(\lambda)H^{*(1)}(\lambda)$$

$$-\frac{V^{*(1)}(\lambda)}{1 - V^{*}(\lambda)} \lambda V^{*}(\lambda) H^{*}(\lambda).$$

Therefore $\boldsymbol{E}[G] = \frac{1}{\lambda} + V^{*(1)}(\lambda)H^*(\lambda) + V^*(\lambda)H^{*(1)}(\lambda) + \frac{V^{*(1)}(\lambda)}{1-V^*(\lambda)}V^*(\lambda)H^*(\lambda)$. Using Equation (1) and (2) we can then obtain the PAoI and AoI of BRS.

APPENDIX C PROOF FOR THEOREM 8

Proof: From Theorems 2 and 4 we have

$$\begin{split} & \boldsymbol{E}[A_{CBS}] - \boldsymbol{E}[A_{BRS}] \\ &= \frac{1}{1 - V^*(\lambda)} \bigg\{ [V^{*(1)}(\lambda) - V^{*(1)}(0)V^*(\lambda)][1 - H^*(\lambda)] \\ &\quad + V^*(\lambda)H^{*(1)}(\lambda)(V^*(\lambda) - 1) \bigg\}. \end{split}$$

Notice that $H^{*(1)}(\lambda) \leq 0$ and $0 \leq V^*(\lambda) \leq 1$, we have $V^*(\lambda)H^{*(1)}(\lambda)(V^*(\lambda)-1) \geq 0$. Since $0 \leq H^*(\lambda) \leq 1$, to show that $\boldsymbol{E}[A_{CBS}] - \boldsymbol{E}[A_{BRS}] \geq 0$, we only need to show $V^{*(1)}(\lambda) - V^{*(1)}(0)V^*(\lambda) \geq 0$. Since $V^{*(1)}(\lambda) - V^{*(1)}(0)V^*(\lambda) = -\boldsymbol{E}[Ve^{-\lambda V}] + \boldsymbol{E}[V]\boldsymbol{E}[e^{-\lambda V}]$, we let X = V, $Y = e^{-\lambda V}$ with CDF $F_X(x)$, $F_Y(x)$ and joint CDF F(x,y). We now show that $\boldsymbol{P}(X \leq x, Y \leq y) \leq \boldsymbol{P}(X \leq x)\boldsymbol{P}(Y \leq y)$. Notice that

$$F(x,y) = \mathbf{P}(X \le x, Y \le y)$$

$$= \mathbf{P}(V \le x, e^{-\lambda V} \le y) = \mathbf{P}(-\frac{\ln y}{\lambda} \le V \le x)$$

$$= \mathbf{P}(V \le x) - \mathbf{P}(V \le -\frac{\ln y}{\lambda})$$

$$\le \mathbf{P}(V \le x) - \mathbf{P}(V \le -\frac{\ln y}{\lambda})\mathbf{P}(V \le x)$$

$$= F_X(x)F_Y(y).$$

From [68] we know $\boldsymbol{E}[XY] - \boldsymbol{E}[X]\boldsymbol{E}[Y] = \int_{-\infty}^{\infty} \int_{-\infty}^{\infty} \left[F(x,y) - F_X(x)F_Y(y) \right] dxdy$. Therefore, $V^{*(1)}(\lambda) - V^{*(1)}(0)V^*(\lambda) = \boldsymbol{E}[X]\boldsymbol{E}[Y] - \boldsymbol{E}[XY] \ge 0$ and $\boldsymbol{E}[A_{CBS}] - \boldsymbol{E}[A_{BRS}] \ge 0$.

APPENDIX D PROOF FOR THEOREM 9

We first provide a lemma that will be useful in Proof of Theorem 9.

Lemma 12. It holds true for any LST function $V^*(s)$ that $\frac{V^{*(1)}(\lambda)}{1-V^*(\lambda)} \geq -\frac{1}{\lambda}$ for any positive λ .

Proof: Since $\frac{1}{\lambda} + \frac{V^{*(1)}(\lambda)}{1 - V^*(\lambda)} = \frac{1 - \boldsymbol{E}[e^{-\lambda V}] - \boldsymbol{E}[\lambda V e^{-\lambda V}]}{\lambda (1 - \boldsymbol{E}[e^{-\lambda V}])}$, we only need to show that $\boldsymbol{E}[1 - e^{-\lambda V} - \lambda V e^{-\lambda V}] \geq 0$. Let $\beta(v) = 1 - e^{-\lambda v} - \lambda v e^{-\lambda v}$, then $\beta(0) = 0$ and $\frac{\partial \beta(v)}{\partial v} = \lambda^2 v e^{-\lambda v} \geq 0$ for $v \geq 0$. Therefore $\frac{V^{*(1)}(\lambda)}{1 - V^*(\lambda)} \geq -\frac{1}{\lambda}$.

Proof for Theorem 9:

Proof: We assume that the service time is exponentially distributed with parameter μ . We first show the conclusion holds for AoI. When the service time is exponentially distributed, by Lemma 12, we have

$$E[\Delta_{CBS}] - E[\Delta_{CBS-P}]$$

$$= \frac{\lambda}{\mu(\mu+\lambda)} + \frac{\lambda}{\mu+\lambda} \left(\frac{1}{\lambda} + \frac{V^{*(1)}(\lambda)}{1 - V^{*}(\lambda)}\right) \ge 0$$

Now we show the result holds true for PAoI. Since we have
$$\begin{split} \pmb{E}[A_{CBS}] &= \frac{1}{\lambda} + \frac{V^{*(1)}(\lambda) - V^{*(1)}(0)}{1 - V^{*}(\lambda)} + \frac{2}{\mu} \text{ and } \pmb{E}[A_{CBS-P}] = \\ \frac{1 - \frac{\mu}{\mu + \lambda} + \frac{\lambda \mu}{(\mu + \lambda)^2} + (\frac{\mu}{\mu + \lambda})^2}{\frac{\lambda \mu}{\mu + \lambda}} + \frac{\frac{\mu}{\mu + \lambda} V^{*(1)}(\lambda) - V^{*(1)}(0)}{1 - V^{*}(\lambda)}, \text{ then} \\ \pmb{E}[A_{CBS}] - \pmb{E}[A_{CBS-P}] \\ &= \frac{1}{\lambda} + \frac{1}{\mu} - \frac{1}{\lambda} + \frac{\lambda}{\mu + \lambda} \frac{V^{*(1)}(\lambda)}{1 - V^{*}(\lambda)} \\ &\geq \frac{1}{\mu} - \frac{1}{\mu + \lambda} \geq 0. \end{split}$$

Appendix E Proof for Theorem 10

Proof: We first have

$$\begin{split} & \boldsymbol{E}[A_{CBS}] - \boldsymbol{E}[A_{CBS-P}] \\ &= \frac{1}{\lambda} + \frac{V^{*(1)}(\lambda) - V^{*(1)}(0)}{1 - V^{*}(\lambda)} + 2\boldsymbol{E}[H] \\ &- \frac{1 - H^{*}(\lambda) - \lambda H^{*(1)}(\lambda) + H^{*}(\lambda)^{2}}{\lambda H^{*}(\lambda)} \\ &- \frac{H^{*}(\lambda)V^{*(1)}(\lambda) - V^{*(1)}(0)}{1 - V^{*}(\lambda)} \\ &= (1 - H^{*}(\lambda)) \left(\frac{1}{\lambda} + \frac{V^{*(1)}(\lambda)}{1 - V^{*}(\lambda)}\right) \\ &+ 2\boldsymbol{E}[H] - \frac{1 - H^{*}(\lambda) - \lambda H^{*(1)}(\lambda)}{\lambda H^{*}(\lambda)}. \end{split}$$

From Lemma 12 we know that $\frac{1}{\lambda} + \frac{V^{*(1)}(\lambda)}{1 - V^*(\lambda)} \ge 0$ and $1 - H^*(\lambda) \ge -\lambda H^{*(1)}(\lambda)$, then we have $\boldsymbol{E}[A_{CBS}] - \boldsymbol{E}[A_{CBS-P}] \ge 2\boldsymbol{E}[H] - 2\frac{1 - H^*(\lambda)}{\lambda H^*(\lambda)} \ge 0$.

APPENDIX F

DERIVATIONS FOR SYSTEMS WITHOUT VACATIONS.

We first derive the variance of peak age in M/G/1/1. Realizing that in M/G/1/1 system, once a packet arrives, the server will start processing it immediately. Thus there is no waiting time for all packets. Then the LST of peak age in M/G/1/1 can be given as $A^*(s) = I^*(s)H^*(s)$. The inter-service time I can be further decomposed into the idling time T (exponentially distributed) and service time H, i.e., I = T + H. We thus have $A^*(s) = T^*(s)H^*(s)^2$. By some simple algebra, we can obtain the results for M/G/1/1 system.

Similarly, for M/G/1/1/preemptive system, there is no waiting time for packets. Thus by the argument in Appendix A, we have $D^*(s) = \frac{H^*(s+\lambda)}{H^*(\lambda)}$. Then the LST of peak age can be given as $A^*(s) = D^*(s)T^*(s)L^*(s)$, where $L^*(s)$ is given by Equation (16). And the results for M/G/1/1/preemptive can be obtained.

For $M/G/1/2^*$ system, the inter-service time is H if there is an arrival during processing time. If there is no arrival during processing time, the next service starts when the next arrival occurs. By memoryless property of Poisson arrivals,

we have I=T in this case. Therefore $I=\max\{H,T\}$. To calculate the LST of I, we have

$$I^{*}(s) = \int_{h=0}^{\infty} \int_{t=h}^{\infty} \lambda e^{-\lambda t} e^{-st} dF_{H}(h) dt$$

$$+ \int_{h=0}^{\infty} \int_{t=0}^{h} e^{-sh} \lambda e^{-\lambda t} dF_{H}(h) dt$$

$$= \frac{\lambda}{\lambda + s} H^{*}(s + \lambda) + H^{*}(s) - H^{*}(s + \lambda)$$

$$= H^{*}(s) - \frac{s}{\lambda + s} H^{*}(s + \lambda).$$

We can then have $I^{*(1)}(0)=H^{*(1)}(0)-\frac{H^*(\lambda)}{\lambda}$, and $I^{*(2)}(0)=H^{*(2)}(0)+\frac{2}{\lambda^2}H^*(\lambda)-\frac{2}{\lambda}H^{*(1)}(\lambda)$. The waiting time only occurs when there is an arrival during processing time H, so that $W=\max\{H-T,0\}$. The LST of W is thus be given as

$$W^{*}(s) = \int_{h=0}^{\infty} \int_{t=0}^{h} e^{-s(h-t)} dF_{H}(h) \lambda e^{-\lambda t} dt$$
$$+ \int_{h=0}^{\infty} dF_{H}(h) \int_{t=h}^{\infty} \lambda e^{-\lambda t} dt$$
$$= \frac{\lambda}{\lambda - s} H^{*}(s) - \frac{s}{\lambda - s} H^{*}(\lambda).$$

From Lemma 1 we have

$$G^*(s) = \frac{\lambda}{\lambda + s} + \frac{s}{\lambda + s} W^*(\lambda + s)$$
$$= \frac{\lambda}{\lambda + s} - \frac{\lambda}{\lambda + s} H^*(\lambda + s) + H^*(\lambda).$$

By taking the first and second derivative of $G^*(s)$, we have $G^{*(1)}(0)=-\frac{1}{\lambda}+\frac{1}{\lambda}H^*(\lambda)-H^{*(1)}(\lambda)$ and $G^{*(2)}(0)=\frac{2}{\lambda^2}-\frac{2}{\lambda^2}H^*(\lambda)+\frac{2}{\lambda}H^{*(1)}(\lambda)-H^{*(2)}(\lambda).$ By Equation (1) and (2), we can directly obtain $\boldsymbol{E}[A_{M/G/1/2^*}]$ and $\boldsymbol{E}[\Delta_{M/G/1/2^*}].$ Using Equation (4), we can directly derive the variance of peak age.

APPENDIX G

EXACT SOLUTION FOR PAOI IN CBS-P WITH DEPENDENT VACATION

Notice that in CBS-P, the server's vacation time B can be divided into B=T+W, where T is the inter-arrival time of packets, which is exponentially distributed, and W is the time when the buffer is occupied. Because of the memoryless property of exponential distribution, we have $\mathbf{E}[B]=\frac{1}{\lambda}+\mathbf{E}[W]$. From Equation (15) we have $\mathbf{E}[D]=-\frac{H^{*(1)}(\lambda)}{H^*(\lambda)}-H^*(\lambda)G^{*(1)}(0)$. By combining it with Equations (5), (13), and (17), the PAoI for CBS-P can be written as

$$\begin{aligned} \boldsymbol{E}[A] &= \boldsymbol{E}[D] + \boldsymbol{E}[B] + \boldsymbol{E}[L] \\ &= -\frac{H^{*(1)}(\lambda)}{H^{*}(\lambda)} + H^{*}(\lambda)\frac{1}{\lambda}(1 - W^{*}(\lambda)) \\ &+ \boldsymbol{E}[W] + \frac{1}{\lambda H^{*}(\lambda)}. \end{aligned}$$

APPENDIX H PROOF FOR THEOREM 11

Proof: When the service time is exponentially distributed, from Equation (9), we have

$$L_{j}^{*}(s) = \frac{H_{j}^{*}(s + \lambda_{j})}{\frac{s}{s + \lambda_{j}} + \frac{\lambda_{j}}{s + \lambda_{i}} H_{j}^{*}(s + \lambda_{j})} = \frac{\frac{1}{h_{j}}}{s + \frac{1}{h_{j}}}.$$

So that the expressions for H_j^* in Equation (8) are identical for CBS and CBS-P. Both systems will have the same $F_j(z_1,...,z_k)$ for all j after solving for Equation (7). Similarly, since $\frac{1-H_j^*(\lambda_j)}{\lambda_j H^*(\lambda_j)} = h_j$, both CBS and CBS-P will have the same expression for γ_j in Equation (10) for all j. Therefore, CBS and CBS-P have the same expressions for $W_j^*(\lambda_j)$ and $E[W_j]$ for all queue j. We then have

$$\begin{split} & \boldsymbol{E}[A_{j}^{CBS}] - \boldsymbol{E}[A_{j}^{CBS-P}] \\ &= -\frac{1}{\lambda_{j}}W_{j}^{*}(\lambda_{j}) + \frac{2}{\lambda_{j}} + \boldsymbol{E}[W_{j}] + 2\boldsymbol{E}[H_{j}] \\ &- \left\{ -\frac{H_{j}^{*(1)}(\lambda_{j})}{H_{j}^{*}(\lambda_{j})} + H_{j}^{*}(\lambda_{j}) \frac{1}{\lambda_{j}} (1 - W_{j}^{*}(\lambda_{j})) \right. \\ &+ \frac{1}{\lambda_{j}} + \boldsymbol{E}[W_{j}] + \frac{1 - H_{j}^{*}(\lambda_{j})}{\lambda_{j}H_{j}^{*}(\lambda_{j})} \right\} \\ &= \left. \left. \left(1 - H_{j}^{*}(\lambda_{j}) \right) \frac{1}{\lambda_{j}} \left(1 - W_{j}^{*}(\lambda_{j}) \right) + h_{j} - \frac{1}{\frac{1}{h_{j}} + \lambda_{j}} \ge 0. \end{split}$$