Novel observation of isospin structure of short-range correlations in calcium isotopes

D. Nguyen,^{1, 2, *} Z. Ye,^{1, 3, †} P. Aguilera,⁴ Z. Ahmed,⁵ H. Albataineh,⁶ K. Allada,⁷ B. Anderson,⁸ D. Anez,⁹

K. Aniol,¹⁰ J. Annand,¹¹ J. Arrington,^{3, ‡} T. Averett,¹² H. Baghdasaryan,¹ X. Bai,¹³ A. Beck,¹⁴ S. Beck,¹⁴

V. Bellini,¹⁵ F. Benmokhtar,¹⁶ A. Camsonne,⁷ C. Chen,¹⁷ J.-P. Chen,⁷ K. Chirapatpimol,¹ E. Cisbani,¹⁸

M. M. Dalton,^{1,7} A. Daniel,¹⁹ D. Day,¹ W. Deconinck,² M. Defurne,²⁰ D. Flay,²¹ N. Fomin,²² M. Friend,²³

S. Frullani,¹⁸ E. Fuchey,²¹ F. Garibaldi,¹⁸ D. Gaskell,⁷ S. Gilad,² R. Gilman,²⁴ S. Glamazdin,²⁵ C. Gu,¹

P. Guèye,¹⁷ C. Hanretty,¹ J.-O. Hansen,⁷ M. Hashemi Shabestari,¹ D. W. Higinbotham,⁷ M. Huang,²⁶ S. Iqbal,¹⁰

G. Jin,¹ N. Kalantarians,¹ H. Kang,²⁷ A. Kelleher,² I. Korover,²⁸ J. LeRose,⁷ J. Leckey,²⁹ S. Li,³⁰

R. Lindgren,¹ E. Long,⁸ J. Mammei,³¹ D. J. Margaziotis,¹⁰ P. Markowitz,³² D. Meekins,⁷ Z.-E. Meziani,^{21,§}

R. Michaels,⁷ M. Mihovilovič,³³ N. Muangma,² C. Munoz Camacho,³⁴ B. E. Norum,¹ Nuruzzaman,³⁵

K. Pan,² S. Phillips,³⁰ E. Piasetzky,²⁸ I. Pomerantz,^{28,36} M. Posik,²¹ V. Punjabi,³⁷ X. Qian,²⁶ Y. Qiang,⁷

X. Qiu,³⁸ P. E. Reimer,³ A. Rakhman,⁵ S. Riordan,^{1,39} G. Ron,⁴⁰ O. Rondon-Aramayo,¹ A. Saha,⁷, ¶

L. Selvy,⁸ A. Shahinyan,⁴¹ R. Shneor,²⁸ S. Širca,^{42,33} K. Slifer,³⁰ P. Solvignon,^{30,7,¶} N. Sparveris,²¹

R. Subedi,¹ V. Sulkosky,² D. Wang,¹ J. W. Watson,⁸ L. B. Weinstein,⁴³ B. Wojtsekhowski,⁷ S. A. Wood,⁷

I. Yaron,²⁸ X. Zhan,^{3,**} J. Zhang,⁷ Y. W. Zhang,²⁴ B. Zhao,¹² X. Zheng,¹ P. Zhu,⁴⁴ and R. Zielinski³⁰

(The Jefferson Lab Hall A Collaboration)

¹University of Virginia, Charlottesville, Virginia 22904

²Massachusetts Institute of Technology, Cambridge, Massachusetts 02139

³Physics Division, Argonne National Laboratory, Argonne, Illinois 60439

⁴Institut de Physique Nucléaire (UMR 8608), CNRS/IN2P3 - Université Paris-Sud, F-91406 Orsay Cedex, France

⁵Syracuse University, Syracuse, New York 13244

⁶ Texas A&M University - Kingsville, Kingsville, Texas, 78363

⁷ Thomas Jefferson National Accelerator Facility, Newport News, Virginia 23606

⁸Kent State University, Kent, Ohio 44242

⁹Saint Mary's University, Halifax, Nova Scotia, Canada, B3H 3C3

¹⁰California State University, Los Angeles, Los Angeles, California 90032

¹¹University of Glasgow, Glasgow G12 8QQ, Scotland, United Kingdom

¹²College of William and Mary, Williamsburg, Virginia 23187

¹³China Institute of Atomic Energy, Beijing, 102413, China

¹⁴Nuclear Research Center Negev, Beer-Sheva, 84190, Israel

¹⁵ Universita di Catania, 95123 Catania, Italy

¹⁶Duquesne University, Pittsburgh, Pennsylvania 15282

¹⁷Hampton University, Hampton, Virginia 23668

¹⁸INFN, Sezione Sanità and Istituto Superiore di Sanità, 00161 Rome, Italy

¹⁹Ohio University, Athens, Ohio 45701

²⁰CEA Saclay, F-91191 Gif-sur-Yvette, France

²¹ Temple University, Philadelphia, Pennsylvania 19122

²²University of Tennessee, Knoxville, Tennessee 37996

²³Carnegie Mellon University, Pittsburgh, Pennsylvania 15213

²⁴Rutgers, The State University of New Jersey, Piscataway, New Jersey 08855

²⁵Kharkov Institute of Physics and Technology, Kharkov 61108, Ukraine

²⁶Duke University, Durham, North Carolina 27708

²⁷Seoul National University, Seoul 151-742, Korea

²⁸ Tel Aviv University, Tel Aviv 69978, Israel

²⁹Indiana University, Bloomington, Indiana 47405

³⁰University of New Hampshire, Durham, New Hampshire 03824

³¹ Virginia Polytechnic Inst. and State Univ., Blacksburg, Virginia 24061

³²Florida International University, Miami, Floria 33199

³³ Jozef Stefan Institute, Ljubljana 1001, Slovenia

³⁴ Université Blaise Pascal/IN2P3, F-63177 Aubière, France

³⁵Mississippi State University, Starkville, Mississippi 39762

³⁶ The University of Texas at Austin, Austin, Texas 78712

³⁷Norfolk State University, Norfolk, Virginia 23504

³⁸Lanzhou University, Lanzhou 730030, China

³⁹University of Massachusetts, Amherst, Massachusetts 01006

⁴⁰Racah Institute of Physics, Hebrew University of Jerusalem, Jerusalem 91905, Israel

⁴¹ Yerevan Physics Institute, Yerevan 375036, Armenia

⁴²Faculty of Mathematics and Physics, University of Ljubljana, Ljubljana 1000, Slovenia

 ⁴³Old Dominion University, Norfolk, Virginia 23529
 ⁴⁴University of Science and Technology, Hefei 230052, China (Dated: December 18, 2020)

Short Range Correlations (SRCs) have been identified as being responsible for the high momentum tail of the nucleon momentum distribution, n(k). Hard, short-range interactions of nucleon pairs generate the high momentum tail and imprint a universal character on n(k) for all nuclei at large momentum. Triple coincidence experiments have shown a strong dominance of np pairs, but these measurements involve large final state interactions. This paper presents the results from Jefferson Lab experiment E08014 which measured inclusive electron scattering cross-section from Ca isotopes. By comparing the inclusive cross section from ⁴⁸Ca to ⁴⁰Ca in a kinematic region dominated by SRCs we provide a new way to study the isospin structure of SRCs.

PACS numbers: 13.60.Hb, 25.10.+s, 25.30.Fj

INTRODUCTION

The naïve nuclear shell model has guided our understanding of nuclear properties for 60 years and it is still appealing as a predictive and illustrative nuclear model. This model, with nucleons moving in an average meanfield generated by the other nucleons in the nucleus, provides a quantitative account of a large body of nuclear properties. These include shell closures ("magic numbers"), the foundation of which is the appearance of gaps in the spectrum of single-particle energies [1].

The shell model is not without certain deficits which arise from what are generally called correlations - effects that are beyond mean field theories such as longrange correlations associated with collective phenomena: giant resonances, vibrations and rotations. In addition, electron-nucleus and nucleon-nucleus scattering experiments have unambiguously shown large deviations from the shell model predictions, arising from the occurrence of strong short-range nucleon-nucleon correlations. These two-nucleon SRCs (2N-SRC) move particles from the shell model states to large excitation energies and generate a high-momentum tail in the single particle momentum distribution. Consequently, over a large range in A the number of protons found in the valence shells orbitals is significantly less than expected, typically 60%-70% of the predicted shell model occupancy [2, 3].

Inclusive experiments are able to isolate the 2N-SRC through selective kinematics: working at large momentum transfer $(Q^2 \ge 1.5 \text{ (GeV/c)}^2)$ and small energy transfer $(\nu \le \frac{Q^2}{2m})$, corresponding to $x = \frac{Q^2}{2m\nu} > 1$, where *m* is the mass of the proton. In these kinematics, inelastic scattering is minimized and quasielastic scattering requires that the struck nucleon have a non-zero initial momentum, as scattering at x > 1 is kinematically forbidden for a stationary nucleon [4–6]. By selecting sufficiently large *x* and Q^2 , the minimum initial nucleon momentum can be set above the Fermi momentum, dramatically suppressing the contribution from mean-field nucleons and isolating scattering from 2N-SRCs. It was through inclusive experiments [7–10] that 2N-SRCs were first revealed by the appearance of

predicted plateaus [4] in the $A/^{2}$ H per-nucleon cross section ratio of nuclei to the deuteron. The height of the plateau is related to probability of finding a 2N-SRC in nucleus A, relative to the deuteron, indicating that ~20% of the protons and neutrons in medium-to-heavy mass nuclei have momenta greater than the Fermi momentum $k_F \simeq 250 \text{ MeV}/c$ [9]. The bulk of these nucleons do not arise in a shell model description as they are the result of brief short-range interaction among pairs of nucleons giving rise to large relative momenta and modest centerof-mass motion, $k_{CM} < k_F$ [4].

The isospin dependence of 2N-SRCs has been determined via A(p, p'pN) [11, 12] and A(e, e'pN) [13–15] reactions in which the scattered particle (either a proton or an electron) is measured in coincidence with a high-momentum proton. The struck proton's initial momentum, reconstructed assuming plane wave scattering, is approximately opposite that of the second highmomentum nucleon. These measurements exhibit a dominance of np pairs over pp pairs for initial nucleon momenta of 300-600 MeV/c which has been traced to the tensor part of the NN interaction [16–20]. These triplecoincidence experiments are sensitive to the isospin structure of the SRC through direct measurement of the final state nucleons. Because the signature of large backto-back momenta is also consistent with striking a lowmomentum nucleon which rescatters, there are large contributions from final state interactions (including charge exchange) that need to be accounted for in comparing ppand np pairs [13–15]. Isospin dependence has never been established in inclusive scattering, A(e, e') until now.

We present here new A(e, e') measurements performed as part of Jefferson Lab experiment E08-014 [21]. Initial results on the search for three-nucleon SRCs in helium isotopes were published in Ref. [22]. The present work focuses on a measurement of the isospin dependence of 2N-SRCs in the cross section ratio of scattering from ⁴⁸Ca and ⁴⁰Ca. The excess neutrons in ⁴⁸Ca change the relative ratio of potential pp, np, and nn pairs, but the impact on the cross section depends on whether the generation of high-momentum pairs is isospin independent or np dominated. This can be illustrated by making a very simple estimate. As a starting point, we take the fraction of nucleons in SRCs to be identical for these two targets, based on the observation of an A-independent value of a_2 , the $A/^2$ H cross section ratio for 1.5 < x < 2, for heavy nuclei [7, 10]. In the case of isospin-independent SRCs, protons and neutrons will have the same probability of appearing at momenta above k_F , giving a cross section ratio of $\frac{\sigma_{48}_{Ca}/48}{\sigma_{40}_{Ca}/40} = \frac{(20\sigma_{ep}+28\sigma_{en})/48}{(20\sigma_{ep}+20\sigma_{en})/40} \approx 0.93$ taking $\sigma_{ep}/\sigma_{en} \approx 2.5$, corresponding at the kinematics of this experiment. If SRCs are dominated by np pairs, the cross section ratio would be unity for isoscalar nuclei and slightly lower for non-isoscalar nuclei [23–26]. A more detailed cross section model is presented later and used to interpret the data.

EXPERIMENTAL DETAILS

Jefferson Lab experiment E08-014 [21] ran during the Spring of 2011. A 3.356 GeV continuous wave electron beam was directed onto a variety of targets, including ²H, ³He, ⁴He, ¹²C and targets of natural calcium (mainly ⁴⁰Ca) and an enriched target of 90.04% ⁴⁸Ca (referred to as the ⁴⁰Ca and ⁴⁸Ca targets, respectively). The scattered electrons were detected at angles of θ =21°, 23°, 25°, and 28°, though no calcium data were taken at 28°. The data presented here cover a kinematic region of 1.3 < Q^2 < 1.9 (GeV/c)² and 1 < x < 3.

The inclusive scattered electrons were detected using two nearly identical left and right high resolution spectrometers (LHRS and RHRS). The spectrometers consisted of a set of three quadrupole magnets and a dipole magnet which transported the events from the target to the detector plane. Each spectrometer was equipped with a detector package consisting of two vertical drift chambers (VDC) for tracking information [27], a Gas Cerenkov counter [28] and two layers of lead glass calorimeters for particle identification (PID), and two scintillator counter planes for triggering [29].

The accumulated charge for each experimental run was measured by beam current monitors with an uncertainty of 0.5%, based on the difference in the calculated charge using two sets of beam calibration parameters. The deadtime due to the inability of the data acquisition system to accept new triggers while processing an earlier event was corrected for each run using the trigger scaler information. The main trigger for data collection required a coincidence of signals from two scintillator planes and the Cerenkov, which had a local inefficiency region. A sample of events were taken with a second trigger which did not require the Cerenkov signal, allowing for continuous measurement of the inefficiency. The correction was applied to the measured yield in each x bin for every kinematic setting. Pions were rejected (with negligible remaining pion contamination) by applying additional cuts on both the Cerenkov counter and the lead glass calorimeter with efficiencies of 99.5% and 99.6% respectively, with a tracking efficiency of 98.5%. Detailed descriptions of the experimental setup and data analysis can be found in [30, 31].

The position and angle of the scattered electrons are measured at the VDCs. These are used to reconstruct the angle and momentum of the scattered electron using reconstruction matrices which parameterize the transformation between electron trajectory at the target and the VDCs. These were determined by a fit to special data runs where the particle angle or momentum were determined by taking data in over-constrained kinematics (e.g. elastic scattering) to define the momentum or using a collimator with small holes at the entrance to the first HRS magnet [29] to define the scattering angle. For the left HRS, the reconstruction matrix was fitted to data taken from the previous experiment [32] which had the same spectrometer and magnet settings as this experiment. The magnet tune for the RHRS had to be modified because the third quadrupole couldn't run at the desired field, and lack of a complete set of calibration data for to fit led to a reduced resolution in the RHRS. The reduced resolution affected the extraction of the cross section at large x values where the cross section falls extremely rapidly, requiring a larger correction. Because the RHRS was typically taking data in the same kinematics as the LHRS, we used only the data from the LHRS except for the 21° data, where the largest x values were measured only in the RHRS. For this setting we included the ratios from the RHRS, as the smearing has a negligible impact on the cross section ratios in the region where the ratio is flat.

The yield for the experiment was simulated using a detailed model of the HRS optics and acceptance, with events generated uniformly and weighted by a radiative cross section model [31, 33]. The model used a y-scaling fit [34, 35] for quasi-elastic cross section (initially based on previous data, and iteratively updated to match the extracted cross sections from this experiment) and a global fit [36] for the inelastic contribution. The Born cross section was extracted by taking the model cross section and correcting it by the ratio of measured to simulated yield. Comparing the results extracted with the final model and the model before being adjusted to match our data indicated a model uncertainty of 0.5% in both the absolute cross sections and the target ratios.

The cross section ratio obtained from the enriched and natural calcium targets was then corrected to yield ${}^{48}\text{Ca}/{}^{40}\text{Ca}$ ratio, based on the isotopic analysis of the targets. No correction was applied to the natural calcium, which was over 99.9% ${}^{40}\text{Ca}$. The enriched calcium target was 90.04% ${}^{48}\text{Ca}$ and 9.96% ${}^{40}\text{Ca}$, by number of atoms. Using the measured ${}^{40}\text{Ca}$ cross section, we correct for the ${}^{40}\text{Ca}$ contribution in the enriched target to extract the ${}^{48}\text{Ca}$ cross section. The correction is typically 0.5-1.5%.

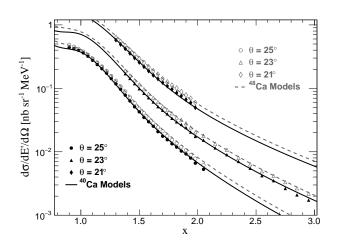


FIG. 1. 48 Ca and 40 Ca cross sections for three different angle settings, along with the cross section model used in the analysis. Uncertainties shown include statistical and point-to-point systematic uncertainties; an additional normalization uncertainty of 2.7% for 40 Ca and 3.0% for 48 Ca is not shown.

The measured cross sections are presented in Figure 1. For the cross sections, the point-to-point systematic uncertainty is estimated to be 1.9%, with dominant contribution coming from the acceptance (1.5%), radiative corrections (1%), and the model dependence of the cross section extraction (0.5%). In addition, there is an overall normalization uncertainty of 2.7%, coming mainly from the acceptance (2%), radiative correction (1%), and target thickness (1%). These are the uncertainties for the 40 Ca target. The dilution correction used to extract the 48 Ca cross section increases these, giving 2.1% point-to-point and 3.0% normalization uncertainties.

The point-to-point uncertainty due to the acceptance was determined by systematically selecting five different sets of acceptance cuts. The uncertainty was taken to be the variation in the extracted cross sections corresponding to these cuts, which was consistent with previous estimates of the HRS acceptance. The cross section model in this analysis was iterated three times. The variation in the extracted cross sections using different iterated models was assigned as the point-to-point uncertainty for the model dependence. Radiative corrections were applied using the prescription described in [37], with uncertainties that account for limitations of the procedure and uncertainty in the energy loss and radiation length of the target material.

The per nucleon cross-section ratio of ⁴⁸Ca to ⁴⁰Ca is presented in Figure 2 for each of the three scattering angles and in Figure 3 after combining of the data sets. Because the cross section and experimental conditions are very similar for the two targets, many of the uncer-

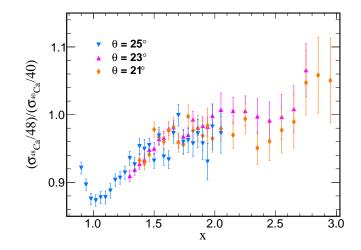


FIG. 2. Ratio of the cross section per nucleon for 48 Ca and 40 Ca for three scattering angles. Uncertainties shown include statistical and point-to-point systematic uncertainties; an additional normalization uncertainty of 1% is not shown.

tainties in the cross sections cancel or are reduced in the ratio. The systematic uncertainty on the ratios is 0.9%, dominated by the model dependence in the extraction (0.5%), measurement of the beam charge (0.5%) and the radiative correction (0.5%). An additional 1% normalization uncertainty, associated with the uncertainty in the relative target thicknesses, is not shown. For Fig. 3, we combined the statistics of the individual sets (for 3 angles) and then apply the 0.9% point-to-point uncertainty (and 1% normalization uncertainty) to the result.

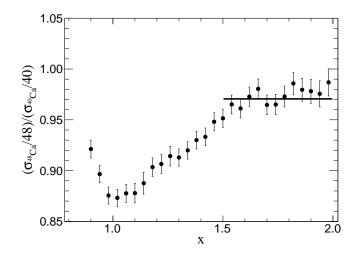


FIG. 3. Ratio of the cross section per nucleon for 48 Ca and 40 Ca combining all three data sets. A 1% normalization uncertainty is not shown. The line indicates the fit for the cross section ratio in the SRC region

Note that the rise from x = 1 to x = 1.6 looks

slightly different than it does for the ratios to ²H [7, 10]. This is expected as the shape in the $A/^{2}$ H ratios is driven by the deuterium cross section, which is narrowly peaked at and roughly symmetric about x = 1. The line in Fig. 3 indicates the value of R_{SRC} , the average in the plateau region: 1.5 < x < 2. The fit gives $R_{\text{SRC}}=0.971(3)(6)(10)=0.971(12)$ where the error contributions come from the point-to-point uncertainties, the cut dependence of the extracted R_{SRC} , and the normalization uncertainty of the ratios. The cut dependence is taken to be the RMS scatter of R_{SRC} values fit separately to the three scattering angles for three different minimum x values, $x_{min} = 1.5, 1.6$ and 1.7.

The observed value of $R_{\rm SRC} = 0.971(12)$ is more than three sigma above the prediction for isospin independence $(R_{\rm SRC} = 0.930$ for these kinematics). So while inclusive scattering cannot isolate contributions from protons and neutrons, comparing calcium isotopes with significantly different N/Z values is sensitive enough to provide evidence for an enhancement of np pairs over pp and nnpairs.

DISCUSSION

To quantitatively interpret this ratio in terms of relative np, pp, and nn SRC contributions, and to compare these results to observable from previous measurements, we use a simple model to estimate the inclusive, exclusive, and two-nucleon knockout ratios in terms of a few parameters. We take the number of 2N-SRCs to be a product of the number of total pairs, the probability for any two nucleons to be close enough together to interact via the short-range NN interaction (f_{sr}) , and the probability that the NN interaction generates a highmomentum pair (p_{NN}) . The total number of np, pp, and nn pairs are NZ, Z(Z-1)/2, and N(N-1)/2, respectively. The fraction of nucleons at short distance, f_{sr} , depends on the nucleus and is assumed to be identical for nn, np, and pp pairs. The probability that these nucleons generate high momentum pairs, p_{np} and $p_{pp} = p_{nn}$, depends on the momentum range of the initial nucleons, ΔP_i , defined by the experiment for coincidence measurements or by the kinematics in inclusive scattering. Given this, we can express the number of np and pp SRCs as:

$$N_{np} = NZ \cdot f_{sr}(A) \cdot p_{np}(\Delta P_i) \tag{1}$$

$$N_{pp} = Z(Z-1)/2 \cdot f_{sr}(A) \cdot p_{pp}(\Delta P_i)$$
⁽²⁾

While p_{np} and p_{pp} may depend strongly on ΔP_i , we assume that their ratio has a much weaker dependence, as observed in Ref. [15], and so their ratio extracted from different measurements should be comparable. This leaves only $f_{sr}(A)$ as an unknown. In comparing different observables on the same nucleus, e.g. taking the ratio of A(e, e'pp) to A(e, e'pn), $f_{sr}(A)$ cancels out. In the limit of large nuclei, any given nucleon will be sensitive to short-range interactions with nucleons in some fixed volume, while the number of nucleons grows with A, suggesting that $f_{sr}(A)$ should scale as 1/A. With this assumption, our model produces a constant value of a_2 for heavy isoscalar nuclei, consistent with the observation of approximate saturation [38]. Note that the result $f_{sr}(A) \propto 1/A$ is derived assuming np dominance. Under the isospin-independent assumption, $f_{sr}(A)$ must scale as 1/(A-1). For the comparison of ⁴⁸Ca to ⁴⁰Ca, the difference between these cases is less than 0.5%.

Within this model, we can calculate the number of pp, np, and nn SRCs in the ⁴⁰Ca and ⁴⁸Ca targets. Each SRC pair contributes to the incusive cross section in the SRC-dominated region based on the e-N elastic cross section for the two nucleons. In cross section ratio, only the A dependence of $f_{sr}(A)$ remains and the ratio depends only on the A dependence of $f_{sr}(A)$ which is taken to scale as 1/A. The cross section ratio thus depends only on the ratio of electron-proton to electron-neutron elastic scattering, and on the ratio p_{np}/p_{pp} , the enhancement factor of np pairs to high momentum relative to pp (and nn) pairs. The average value of σ_{ep}/σ_{en} is 2.55-2.60 for these kinematics, this model predicts the cross section ratio to be 0.930 for isospin independence, and 0.972 for np dominance.

The observed cross section ratio is significantly above the prediction for isospin-independent pairing. Taking into account its uncertainty, we find that $p_{np}/p_{pp} > 2.9$ at the 95% confidence level, and $p_{np}/p_{pp} > 1.6$ at the 99% confidence level, demonstrating np dominance using the isospin structure of the target, rather than the detected nucleons, to study the isospin structure.

Our prediction for the isospin-independent ratio neglects the difference between the size of the proton and neutron distributions in ⁴⁸Ca. Based on the estimated charge radius [39] and a neutron skin [40], the RMS radii of the proton and neutron distributions are 3.5 fm and 3.7 fm, respectively. Relative to our model, which assumes a uniform radius of 3.6 fm, the proton (neutron) distribution is roughly 8.5% smaller (larger) in volume which will increase proton pairing and decrease neutron pairing by similar amounts. Because the pp and nn pairs contribute nearly equally to the x > 1 cross section in 48 Ca, the net impact on the cross section is a very small (<0.5%) increase in the ⁴⁸Ca cross section. The contribution from np pairs, which dominate the cross section, will be decreased due to the reduced overlap between the proton and neutron distributions, providing a modest reduction to the ⁴⁸Ca cross section. The net effect should be a decrease in the prediction of $R_{\text{SRC}} = 0.930$ for the isospin-independent model, although the size of the effect is difficult to estimate precisely. However, taking $R_{\rm SBC} = 0.930$ as an upper limit, the indications for npdominance seen in the data will be at least as significant as estimated above.

The ratio p_{np}/p_{pp} cannot be directly compared to the enhancement factor of ~ 10 obtained in triple coincidence experiments [14, 15], as it removes the contribution from simple pair counting. For example, ⁴He has four nppairs and only one pp pair, and thus one would expect np pairs to dominate, even if the generation of highmomentum pairs had no isospin dependence. Using our simple model we can extract p_{np}/p_{pp} from other measurements, A(e, e'pp)/A(e, e'pn) or A(e, e'p)/A(e, e'n), allowing for a more direct comparison. As noted before, p_{np} and p_{pp} depend on the momentum of the struck nucleon in the initial-state SRC, while for the inclusive case, they correspond to an average over the momentum range probed in the scattering which depends on Q^2 and the x range of the data. Because of this, the extracted enhancement factor for inclusive scattering corresponds to a range of momenta that should be similar, but not identical, to the momentum range selected in the coincidence knockout reactions.

Writing out the ratio of A(e, e'pp)/A(e, e'pn) in terms of p_{np}/p_{pp} allows us to take the observed ratios and extract the np enhancement factor. For ⁴He [15], the pp/npfraction is $(5.5\pm3)\%$, giving a one-sigma range of 2.9 < $p_{np}/p_{pp} < 10$. For ¹²C, the pp/np fraction is $(5.6 \pm 1.8)\%$ leading to a one-sigma range of $5.6 < p_{np}/p_{pp} < 11$. The full expressions are provided in the supplementary material [41]. The triple-coincidence measurements quote their results in P_m (missing momentum) bins, which represent the reconstructed initial momentum of the struck nucleon [15]. We take the lowest P_m bins from the triplecoincidence measurements, covering momenta from 300-600 MeV/c, to more closely match the main contributions to the inclusive measurement. As noted above, these values are not exactly equivalent to the values extracted from the inclusive scattering, but they paint a consistent picture of significant np dominance in SRCs over a range of light and heavy nuclei.

CONCLUSIONS

In conclusion, the per nucleon cross section ratio of ${}^{48}\text{Ca}/{}^{40}\text{Ca}$ is consistent with significant np dominance in the creation of SRCs. It shows an enhancement of np pairs over pp pairs at more than the three sigma level.

This data provides the first evidence of np dominance from inclusive scattering, making use of the isospin structure of the target rather than the final NN pair. This approach avoids the significant corrections required to interpret triple-coincidence measurements, but does not provide a quantitative measure of the enhancement factor because of the small difference between isospinindependent and np-dominance assumptions. A recent experiment measured the inclusive ratio for scattering from ³H and ³He, which is significantly more sensitive [42]. The ³H/³He cross section ratio is approximately 0.75 for isospin independence and 1 for np dominance, giving almost an order of magnitude more sensitivity than the ⁴⁸Ca/⁴⁰Ca ratio, without having to make any assumption about the A dependence of $f_{sr}(A)$ in comparing the two nuclei. A measurement of this inclusive cross section ratio with comparable uncertainties may provide the best quantitative measurement of the enhancement of np pairs at high momentum.

ACKNOWLEDGMENTS

We acknowledge the outstanding support from the Hall A technical staff and the JLab target group. This work was supported in part by the Department of Energy's Office of Science, Office of Nuclear Physics, under contracts DE-AC02-06CH11357 and DE-FG02-96ER40950, and the National Science Foundation, and under DOE contract DE-AC05-06OR23177, under which JSA, LLC operates JLab. The ⁴⁸Ca isotope used in this research was supplied by the Isotope Program within the Office of Nuclear Physics in the Department of the Energy's Office of Science. Experiment E08-014 was developed by Patricia Solvignon whose passing is still mourned by our community.

- * contact email: dien@mit.edu
- [†] contact email: zhihong@jlab.org; present address: Canon Medical Research USA
- [‡] present address: Nuclear Science Division, Lawrence Berkeley National Laboratory
- [§] present address: Argonne National Laboratory
- ¶ deceased
- * present address: Canon Medical Research USA
- E. Caurier, G. Martinez-Pinedo, F. Nowacki, A. Poves, and A. P. Zuker, Rev. Mod. Phys. 77, 427 (2005).
- [2] J. Kelly, Adv. Nucl. Phys. 23, 75 (1996).
- [3] L. Lapikas, Nucl. Phys. A 553, 297 (1993).
- [4] L. Frankfurt and M. Strikman, Physics Reports 76, 215 (1981).
- [5] M. M. Sargsian *et al.*, J. Phys. **G29**, R1 (2003).
- [6] J. Arrington, D. Higinbotham, G. Rosner, and M. Sargsian, Prog. Part. Nucl. Phys. 67, 898 (2012).
- [7] L. L. Frankfurt, M. I. Strikman, D. B. Day, and M. Sargsyan, Phys. Rev. C 48, 2451 (1993).
- [8] K. S. Egiyan *et al.*, Phys. Rev. C 68, 014313 (2003).
- [9] K. S. Egiyan *et al.*, Phys. Rev. Lett. **96**, 082501 (2006).
- [10] N. Fomin *et al.*, Phys. Rev. Lett. **108**, 092502 (2012).
- [11] A. Tang *et al.*, Phys. Rev. Lett. **90**, 042301 (2003).
- [12] E. Piasetzky, M. Sargsian, L. Frankfurt, M. Strikman, and J. W. Watson, Phys. Rev. Lett. 97, 162504 (2006).
- [13] R. Shneor et al., Phys. Rev. Lett. 99, 072501 (2007).
- [14] R. Subedi *et al.*, Science **320**, 1476 (2008).
- [15] I. Korover et al., Phys. Rev. Lett. 113, 022501 (2014).
- [16] M. M. Sargsian, T. V. Abrahamyan, M. I. Strikman, and L. L. Frankfurt, Phys. Rev. C 71, 044615 (2005).

- [17] R. Schiavilla, R. B. Wiringa, S. C. Pieper, and J. Carlson, Phys. Rev. Lett. 98, 132501 (2007).
- [18] M. Alvioli, C. Ciofi degli Atti, and H. Morita, Phys. Rev. Lett. **100**, 162503 (2008).
- [19] R. B. Wiringa, R. Schiavilla, S. C. Pieper, and J. Carlson, Phys. Rev. C 78, 021001 (2008).
- [20] R. Wiringa, R. Schiavilla, S. C. Pieper, and J. Carlson, Phys. Rev. C 89, 024305 (2014).
- [21] J. Arrington, D. Day, D. Higinbotham, and P. Solvignon, "Three-nucleon short range correlations studies in inclusive scattering for $0.8 < Q^2 < 2.8 (GeV/c)^2$," http://hallaweb.jlab.org/experiment/E08-014/ (2011).
- [22] Z. Ye et al., Phys. Rev. C 97, 065204 (2018).
- [23] M. Vanhalst, W. Cosyn, and J. Ryckebusch, Phys. Rev. C 84, 031302 (2011).
- [24] M. Vanhalst, J. Ryckebusch, and W. Cosyn, Phys. Rev. C 86, 044619 (2012).
- [25] J. Ryckebusch, W. Cosyn, S. Stevens, C. Casert, and J. Nys, Phys. Lett. B **792**, 21 (2019).
- [26] J. Ryckebusch, W. Cosyn, T. Vieijra, and C. Casert, Phys. Rev. C 100, 054620 (2019).
- [27] K. G. Fissum *et al.*, Nucl. Instrum. Meth. A474, 108 (2001).
- [28] M. Iodice et al., Nucl. Instrum. Meth. A411, 223 (1998).
- [29] J. Alcorn *et al.*, Nucl. Instrum. Meth. **A522**, 294 (2004).
- [30] D. Nguyen, "Ph.D Thesis, University of Virginia," (2019).
- [31] Z. Ye, "Ph.D Thesis, University of Virginia," (2013), arXiv:1408.5861.

- [32] B.Wojtsekhowski, J. Arrington, M. E. Christy, S. Gilad, and V. Sulkosky, "Precision measurement of the proton elastic cross section at high q^2 ," Jefferson Lab Experiment Proposal E12-07-108 (2007).
- [33] "XEMC: Quasielastic Cross Section Model, https://www.jlab.org/~yez/XEMC/,".
- [34] G. B. West, Physics Reports 18, 263 (1975).
- [35] D. B. Day, J. S. McCarthy, T. W. Donnelly, and I. Sick, Annual Review of Nuclear and Particle Science 40, 357 (1990).
- [36] P. E. Bosted and V. Mamyan, (2012), arXiv:1203.2262 [nucl-th].
- [37] S. Stein, W. B. Atwood, E. D. Bloom, R. L. A. Cottrell, H. DeStaebler, C. L. Jordan, H. G. Piel, C. Y. Prescott, R. Siemann, and R. E. Taylor, Phys. Rev. D 12, 1884 (1975).
- [38] J. Arrington, A. Daniel, D. Day, N. Fomin, D. Gaskell, and P. Solvignon, Phys. Rev. C 86, 065204 (2012).
- [39] I. Angelia and K. P. Marinova, Atomic and Nuc. Data Tables 99, 69 (2013).
- [40] J. Piekarewicz, B. Agrawal, G. Colo, W. Nazarewicz, N. Paar, P. Reinhard, X. Roca-Maza, and D. Vretenar, Phys. Rev. C 85, 041302 (2012).
- [41] See Supplemental Material at [URL will be inserted by publisher] for detailed expressions and tables of cross section results.
- [42] J. Arrington, D. Day, D. W. Higinbotham, and P. Solvignon, "Precision measurement of the isospin dependence in the 2N and 3N short range correlation region," Jefferson Lab Experiment Proposal E12-11-112 (2011).