# Transliteration of Judeo-Arabic Texts into Arabic Script **Using Recurrent Neural Networks**

#### **Ori Terner**

School of Computer Science School of Computer Science Tel Aviv University Ramat Aviv, Israel

oriterner@gmail.com

#### Kfir Bar

College of Management Academic Studies Rishon LeZion, Israel

kfirb@colman.ac.il

#### **Nachum Dershowitz**

School of Computer Science Tel Aviv University Ramat Aviv, Israel nachum@tau.ac.il

#### **Abstract**

We trained a model to automatically transliterate Judeo-Arabic texts into Arabic script, enabling Arabic readers to access those writings. We employ a recurrent neural network (RNN), combined with the connectionist temporal classification (CTC) loss to deal with unequal input/output lengths. This obligates adjustments in the training data to avoid input sequences that are shorter than their corresponding outputs. We also utilize a pretraining stage with a different loss function to improve network converge. Since only a single source of parallel text was available for training, we take advantage of the possibility of generating data synthetically. We train a model that has the capability to memorize words in the output language, and that also utilizes context for distinguishing ambiguities in the transliteration. We obtain an improvement over the baseline 9.5% character error, achieving 2% error with our best configuration. To measure the contribution of context to learning, we also tested word-shuffled data, for which the error rises to 2.5%.

#### Introduction

Many great Jewish literary works of the Middle Ages were written in Judeo-Arabic, a Jewish dialect of the Arabic language family that adopts the Hebrew script as its writing system. Prominent authors include Maimonides (12th c.), Judah Halevi (11th-12th c.), and Saadia Gaon (10th c.). In this work, we develop an automatic transliteration system that converts Hebrew-letter Judeo-Arabic into readable Arabic text.

Generally speaking, given a text, transliteration is a process of converting the original graphemes to a sequence of graphemes in a target script. Specifically, transliterating a Judeo-Arabic text into the Arabic script almost invariably results in a text that has a similar number of letters. Yet, the correspondence between the letters in the transliteration is not one to one. Judeo-Arabic Hebrew script includes matres lectionis (e.g. (5 (9 (1))) to mark some of the vowels but it typically does not include nunation – tanween in Arabic (e.g.  $\mathcal{V}$ ). Additionally, the *hamza* letter (s), a relative latecomer to the Arabic writing system (Shaddel, 2018), is missing in the Judeo-Arabic script when it is placed "on the line" and not as a decoration for one of the matres lectionis.

Some other challenges are: (1) Authors of Judeo-Arabic texts sometimes use different mappings between Hebrew and Arabic letters. Some authors use the Hebrew letter 1 to transliterate the Arabic letter and others will use it to transliterate the Arabic letter  $\dot{\xi}$ . (2) Diacritic marks (small dots placed either above or below letters) are often omitted in the Hebrew script, another source of ambiguity. For example, the Arabic letters 2 and 3 are sometimes represented by the same letter in Hebrew. When the diacritic marks are maintained in the original Hebrew script, usually they are used in an inconsistent way. Even if they are used in the original manuscript, in many cases those marks appear differently or are completely missing in digital editions (such as those we used in this work). Figure 1 shows a few examples of this problem. The apostrophe is the only diacritic mark that is used in the digital texts we used. One important diacritic mark that is often missing from digital versions is shadda (gemination), which may be used to easily resolve some lexical ambiguities. For example, the word درس ("he studied") has a different meaning when it appears with a shadda on the second consonant درّس ("he taught"). (3) There are several Arabic letters that do not have a one-to-one mapping with a Hebrew letter. For example, the Hebrew



יתה



(a) Left: manuscript, right: printed edition, but digital-text reads: ניתא (missing *shadda* diacritic)

(b) Left: manuscript, right: printed edition, but digital-text reads: נאקצא (missing tanwin diacritic)

Figure 1: Information missing from the digital text and present in the manuscript and critical edition.

letter 'typically refers either to ב or ב when appearing at the end of a word. (4) Judeo-Arabic is heavily affected by Hebrew and Aramaic; therefore, Judeo-Arabic texts are typically enriched with Hebrew and Aramaic citations, as well as with borrowed words and expressions from the two languages. Those citations and borrowings should not be blithely transliterated into Arabic, but rather need to be either left in the original script, semantically translated into Arabic, or otherwise annotated. Sometimes those borrowed words get inflected as if they were original Arabic words. For example, the word אלשכינה (shkhina, "divine spirit") and Arabic definite article אל (in Arabic U); see (Bar et al., 2015).

The Friedberg Jewish Manuscript Society (https://fjms.genizah.org) has recently released a collection of hundreds of Judeo-Arabic works from different periods of time, formatted digitally as plain text and decorated with HTML tags. Hebrew and Aramaic citations and borrowings are annotated in those texts by domain experts. In the present work, we use texts from this collection. We noticed that some common borrowings were missed by the annotators; therefore, in this work we focus on the task of the transliteration of Judeo-Arabic words that originated in Arabic words only. Detecting the boundaries between Arabic-origin words and borrowings from other languages, a task that is known as "code switching", is left for future improvements. Since in our approach we consider the context of a word that needs to be transliterated, mostly to resolve lexical ambiguity, we masked those citation and borrowings, allowing the model to handle a continuous sequence of characters.

This Judeo-Arabic-to-Arabic transliteration problem has been addressed in one previous work (Bar et al., 2015). We elaborate on this and some other relevant previous works in the next section. In this work, we propose an end-to-end model to handle the transliteration task, by training a flavor of a recurrent neural network (RNN) on relatively short parallel texts, augmented with some synthetically generated data. Our model was designed with the capability of memorizing words in the output language. Section 3 describes the texts at our disposal. It is followed by a description of the baseline algorithm, and then our RNN solution.

### 2 Related Work

The only previous effort dealing with the transliteration of Judeo-Arabic texts (Bar et al., 2015) employed a method inspired by statistical machine translation, which was state of the art before deep neural nets took over. It consisted of a log linear model where the main component is a phrase table that counts the number of occurrences in the training data. As in (Rosca and Breuel, 2016), they also regarded transliteration as translation at the character level, that is, imagining single letters to be words. They improved their results by reranking their model's top predictions using a word-level language model. This is expected to be beneficial since using a character-level mechanism would incur the danger of generating non-words and nonsensical sequences of letters. A word-level language model that is rich enough to avoid high unknown rates would screen those results out.

Proper noun transliteration is a related task, which has been addressed previously in many works. The input term is usually provided without context, and the task is to rewrite the name in the target script, maintaining the way the name is pronounced. A direct phrase-based statistical approach to transliterating proper nouns from English to Arabic script is described in (AbdulJaleel and Larkey, 2002). It was preceded by largely handcrafted methods for romanization from Arabic to English such as (Arbabi et

al., 1994; Stalls and Knight, 1998). A deep-belief approach for proper names was taken in (Deselaers et al., 2009). An attention-based method for transliteration from Arabic named entities to English and vice-versa is taken in (Hadj Ameur et al., 2017).

In Rosca and Breuel (2016), a transliteration system of names that employs a recurrent neural network (RNN), in two different ways, was described. In one way, they developed a sequence-to-sequence model that elegantly handles the different lengths of the input and output, with CTC alignment (see Section 5.1). A minor difference is their use of "epsilon insertion" to deal with input sequences that are shorter than the matching output, which CTC cannot handle. We instead use a similar solution of letter doubling discussed later. The second approach is a model inspired by recent work in the field of machine translation applying an encoder-decoder architecture with an attention mechanism. They report on improved results using RNN compared to previous methods, as is usually the case when employing deep learning techniques with problem previously solved by other means.

Another closely related problem is the transcription of *Arabizi*, which is a romanized transcription of Arabic that emerged naturally as a means for writing Arabic in chats, especially in the days of limited keyboards. Transcription into Arabic graphemes was studied by (Bies et al., 2014). Except for the different dialects and code switches from colloquial Arabic of different dialects to modern standard Arabic (MSA), they also had to handle changes in the language induced by the platform it appears in, including *emoticons* and deliberate manipulation of words, such as repetition of a single letter for emphasis common with internet social media. The same problem was addressed in (Al-Badrashiny et al., 2014), which maps Roman letters to Arabic scripts to produce a set of possibilities and chooses from them using a language model.

In another related task, the goal was to translate written text to the International Phonetic Alphabet (IPA), capturing the pronunciation of the written text. The work in (Rao et al., 2015) tried different RNN models, handling unequal sized input-output pairs by epsilon post-padding. They experimented with time delays, that is, postponing the output by a few timestamps (by pre-padding the output while post-padding the input accordingly). This allows the network to catch more of the input before deciding on the output. They also compared this with a bidirectional long-short-term-memory (LSTM) network that is able to see the entire context backward and forward. They combined the bidirectional LSTM with a CTC layer, handling the longer-output-than-input issue with epsilon post-padding (we used doubling). They reported, as expected, that greater contextual information contributes to performance. The bidirectional LSTM performs better than the unidirectional one even when the full context (whole word) is fed to the network before it starts its prediction. The best performance was obtained using the bidirectional LSTM, combined with an n-gram (non-RNN) model.

This transcription from a written language to IPA can potentially be used as a mediator to transcribe between any two languages were we to have an encoder from IPA to the source language and a decoder from IPA for the target script. Another potential use for this ability of transliteration to IPA would be for improved spell checking and correction (for those who only have basic knowledge of the sounds of the letters). A model could predict the utterances from the graphemes and recognize the word by similarity in the sound domain, to arrive at the correct spelling. For example:  $neyber \rightarrow nelber \rightarrow neighbor$ .

## 3 Data

*Kuzari*. To train and evaluate our RNN model, we needed a considerable amount of parallel text in Judeo-Arabic along with its Arabic transliteration. Thankfully, the *Kuzari* (*Kitab al Khazari*), a medieval philosophical treatise composed by Judah Halevi in Andalusia around 1140, was recast in Arabic by Nabih Bashir (Halevi, 2012). We use this Arabic version and the original Judeo-Arabic as a parallel resource for training. The original Judeo-Arabic text of the Kuzari is taken from the Friedberg repository, and is derived from the critical edition edited by David H. Baneth. It was based on several manuscripts and comprises 47,348 word tokens (15,532 unique types), about 11% of which are Hebrew and Aramaic insertions. It is important to mention that Bashir's book provides translations for those insertions, and that there is no distinction in his edition between the *transliterated* and *translated* words. As mentioned before, we postpone handling the Hebrew and Aramaic citation and borrowings in our work, and we use

the annotations provided by the Friedberg's experts in the Judeo-Arabic text, to mask out all words that are not originated in Arabic.

After cleaning the data from translation comments, section numbering and other elements irrelevant for transliteration, we needed to align the Arabic translation with the Judeo-Arabic source, on the word level. Aligning the texts is necessary because Bashir's translation does not perfectly match the Judeo-Arabic text, there being some word insertions, deletions and edits. To do that, we begin by breaking the two texts into words, and then iterating the two sequences of words. At each iteration we choose between skipping a word from the source (Judeo-Arabic) text, skipping a word from the target (Arabic) text, or adding both as an aligned source/target pair. The decision is the choice that minimizes the total edit distance of the alignment. To calculate edit distance between strings of different scripts, we applied the simple map to the Arabic source to get a basic transliteration into Hebrew letters. (The details of the algorithm are given in (Terner, 2020, Appendix).) After this alignment process we only keep pairs of words in the alignment that are close enough edit-distance wise. We set the threshold for edit-distance similarity heuristically, after normalizing the edit distance result by the maximum length of the two words that were compared, to the value of 0.5. This left us with a total of 47,083 word pairs, of which 20% were chosen randomly as test data, and the rest left for training. We are aware of the generalization problem of training and testing on data from the same source.

Words that do not align well according to the predefined threshold, such as Hebrew insertions, are removed and replaced by a fixed symbol (H) both in the source and target texts. We do the same for Hebrew insertions that are annotated as such by Friedberg's annotators. We do this to preserve the sentence structure since we suspect that this information is of value to the model for making better predictions.

We see punctuation as an important feature of the language and we want to keep this information for the model to train with. Where there are disagreements (e.g. comma vs. period) in the source and target languages, we favor the source language.

Additionally, we removed from the Arabic text the *harakat* marks (short vowel marks): *fathah*, *kasrah*, *dammah* and *sukun*. They appear rarely in written Arabic (except for text intended for children or in religious texts) and are usually considered "noise" for language-related algorithms due to their scarcity (Habash, 2010). In the Judeo-Arabic text, the equivalent to these diacritics is the Hebrew *niqqud* signs. They appear only for Hebrew insertions; hence they are removed incidentally by the replacement of Hebrew insertions. Sometimes we even make use of those marks to identify Hebrew insertions missed by Friedberg's experts. Note that the *tanwīn* symbols when combined with *alif* were standardised to the modern style, so the diacritic symbol appears on top of the *alif* and not on the letter preceding it.

**Beliefs and Opinions.** We identified an additional parallel text, namely Sa'adiah Gaon's *The Book of Beliefs and Opinions* (*Kitāb al-Amānāt wa l-I'tiqādāt*). It contains roughly the same quantity of data and was also transliterated by Bashir. We did not use it as training data; rather, we extracted 20% of it as additional test data, for evaluating how well the model performs on unseen text.

**Synthetic data.** Although we have a considerable amount of parallel data, since we use only one text source for training, we faced the problem of the model fitting to the specific writing style of the training data, but generalizing poorly to other texts. To improve the model and make it more robust, we generated synthetic data, using a simple technique, again leveraging the fact that the opposite direction of transliteration, that is, from Arabic to Hebrew, has almost no ambiguities (at least in the sources that we worked with in this study).

We found some additional texts online that correspond to the same era in which our texts were written. We used a simple mapping to produce a pseudo-transliteration from Arabic to Judeo-Arabic for them (Table 2 in Appendix). For instance, for the first two words in the text of *Ilāhiyyāt*, בווע השבים, a pseudo-Judeo-Arabic transliteration is generated: כתאב אלשפא. The generated Judeo-Arabic text along with its Arabic counterpart are added to the parallel data for training the model.

This gave us parallel data that are genuine on the Arabic side but fictitious on the Judeo-Arabic side. Thus, it might include words written in a different way than an original Judeo-Arabic author might have written them. The use of such training data is justified partly by the fact that we are likewise only

سُئِلْتُ	סילת
إسرائيل	אסראיל

Table 1: Different transliterations of ... In the first row it matches Hebrew, while in the second row it matches x. The unusual transliteration might stem from the spelling of the translation.

interested in the accuracy of our model's predictions on the target (Arabic) side. Therefore, we are less concerned about providing the model with noisy examples. This synthetic data significantly enlarged the quantity available for training.

## 4 Baseline Algorithm

The evaluation metric that we use is simply the average edit distance over all examples in the test dataset. The edit distance (ED) that we use is the Levenshtein distance, which is calculated between the predicted characters and the ground truth. It is then normalized by the length of the ground truth. The formula for label error rate (LER) is  $\frac{1}{|S|} \sum_{(x,z) \in S} ED(h(x),z)/|z|$  for model h on test data  $S \subseteq X \times Z$ , where X are the inputs, z is ground truth and |z| is the length of z. This is a natural measure for a model where the aim is to produce a correct label sequence (Graves et al., 2006).

To evaluate results, we start by creating a baseline transliteration on the test data that translate each Hebrew letter to the most common letter according to the predefined mapping mentioned earlier (Table 2 in Appendix). We produced the list manually according to a modern convention for transliterating Arabic into Hebrew. This simple mapping achieves a relatively high accuracy (LER 9.51%) and demonstrates the nature of this Judeo-Arabic transliteration problem. Though it is easy to achieve high accuracy, to produce readable text and to be able to confront ambiguities in the text, some language ability is desirable. The baseline results still do not guarantee fluent reading of the generated target text.

**Common baseline mistakes.** The baseline errors arise mainly from ambiguous letters that have more than a single mapping. In what follows, we enumerate the most prominent ambiguities.

Transliteration of Hebrew *alef*. The letter *alef* (\*) most commonly should be transliterated as the Arabic letter *alif* (†). This Arabic grapheme usually indicates an elongated /a/ vowel attached to the preceding consonant. However, it can also sometimes indicate a glottal stop, that is an *alif with hamza on top* (†). As (Habash, 2010) mentions, Arabic writers often ignore writing the *hamza* (especially with stem-initial *alifs*) and it is "de-facto optional". This will also lead to false negatives for the test data, deciding that the transliteration is an error while in fact it would be accepted by a human reader, unjustifiably increasing LER; see (Rosca and Breuel, 2016, Section 2.3). A more complex model could hopefully predict the places were *hamza* is required for disambiguation (for instance words with stem-non-initial *alifs*). Alternatively, such a model would hopefully have a rich enough memory of the Arabic words it has seen, attaching the *hamza* sign for words it has seen in the training data. If indeed there are two legitimate forms, this model will also know to disambiguate according to the context, as we train on sequences, that is, words in context.

Rarer cases for transliteration of  $\aleph$  are as follows: hamza on the line ( $\mathfrak s$ ) even though it is usually not transcribed in Hebrew. Also it can mean an  $alif\ maqsura\ (\mathfrak s)$  at the end of a word, but  $alif\ maqsura$  is usually mapped to the letter  $yod\ (\mathfrak s)$ . For instance, the 3-letter word  $\mathfrak s$  is transliterated as the 4-letter  $\mathfrak s$ . Here it is not clear whether the letter  $\mathfrak s$  corresponds to the hamza or to the long vowel alif that precedes it, in which case the hamza is missing from the transliteration. In the baseline algorithm, we map  $\aleph$  to the most common transliteration, that is, a non- $hamza\ alif$ . Thus we miss all the other variations.

**Transliteration of Hebrew yod.** The two most common uses of the yod ( $^{\circ}$ ) are for the Arabic letter ya ( $_{\circ}$ ) and for alif maqsura ( $_{\circ}$ ), a dotless ya appearing always at the end of a word. Less frequently it can also be a transliteration of ya hamza ( $_{\circ}$ ). But there are variations. For instance, in the first of the examples in Table 1, the ya hamza is transliterated as yod ( $^{\circ}$ ), while in the second when followed by a

```
באלרוחאניאת ואן יוצף | بالروحانيات وأن يوصف | بالروحانيات وأن يوصف | 0.0500 מכ' אטבה' אללה לה פיקפון | مخاطبة الله له فيقفون | مخاطبة الله له فيقفون | 0.0000 יר פיהא את'ר אלאהי מע | ير فيها أثر إلهي مع | ير فيها اثر الاهي مع | 0.2000 קאבל מע אלשראיט אלשרעיה | لها قابل مع الشرائط الشرعية | لها قابل مع الشرايط الشرعية | لها قابل مع الشرايط الشرعية | 40.0741 אלי אלגבוה כל מן אסתעד | إلى النبوة كلّ من استعد | الى النبوه كل من استعد | 0.2400
```

Figure 2: Baseline results. Columns, right to left: Judeo-Arabic text, ground truth, baseline prediction, error rate. Errors are marked in blue. Observe, for instance, the 4th word in row 3, missing a *shadda* in the prediction and with an extra  $\aleph$  in the source sentence.

regular ya, it can be seen as either transliterated to a Hebrew  $alef(\aleph)$  or dropped. In this example, the variation can be due to the spelling in Hebrew of the translation that uses  $\aleph$ : "עשראל" (Israel in Hebrew).

In Egypt, but not necessarily in other Arabic countries, a final ya is often written dotless, that is, as an alif maqsura (Habash, 2010). This seems to be the case in the transliteration of Maimonides' book, The Guide for the Perplexed (Dalālat al-ḥā'irīn; http://sepehr.mohamadi.name/download/DelalatolHaerin.pdf), as transliterated by Hussein Attai (e.g. p. 45). Unfortunately, the book is not available as a digital text. (A page of the Guide, with human and machine transliterations, is shown in Figure 6 in Appendix.) In the baseline algorithm, we map yod invariably to a regular ya.

Arabic shadda (gemination). Another critical issue is the shadda diacritic (e.g. ب). The shadda is not present in the Judeo-Arabic text, or was omitted in the digitized version of the text as described above. Unfortunately, we could not figure out a simple rule of thumb to handle the presence or absence of shadda that could be adopted for the baseline algorithm.

**Baseline results.** As mentioned above, the baseline algorithm fully disregards *shadda*, *hamza*, *alif maqsura*, *tanwin* and a few other marks. Nonetheless the error on the test data does not increase (LER 9.5%). Some results of the baseline algorithm are shown in Figure 2.

#### 5 Method and Results

#### 5.1 Training using CTC Loss with Letter Doubling

The connectionist temporal classification (CTC) loss is a method introduced in (Graves et al., 2006) that enables a tagging recurrent neural network (RNN) to learn to predict discrete labels from a continuous signal without requiring the training data to be aligned input to output. Instead, the model produces a distribution over all alignments of all possible labels while facilitating an extra character (the *blank* symbol) added to its softmax layer in order to produce the alignment. Thus, the probability of any label conditioned on the input can be calculated as the sum over all possible alignments of the given label. CTC is appropriate for our mission because the Judeo-Arabic inputs and Arabic outputs are not always of equal length. Also, there is no available alignment of the two texts at the character level.

Applying CTC loss is a convenient solution for handling this problem. However, the CTC loss is only defined when the input sequence is longer than the output sequence, which is not always the case for us. Actually, since there are diacritic signs in the Arabic transliteration included in the character count that do not appear in the Judeo-Arabic source—this is a prevalent situation. This will require an adaptation of the dataset below.

It should be noted that, as (Chan et al., 2016) describes, the CTC mechanism implicitly assumes independence of characters over time. By using the multiplicative rule between probabilities over time, it disregards the dependencies between timestamps. In spite of this strong assumption, CTC achieves a substantial improvement in performance for various sequential tasks, such as speech recognition (Graves et al., 2006), OCR (Shi et al., 2017) and handwriting recognition (Graves et al., 2007).

**Doubling.** This technique of dealing with shorter input than output sequences that we use is similar to that used by (Rosca and Breuel, 2016). But instead of using a special character (epsilon) inserted between each timestamps a constant number of times, known as *epsilon insertions*, we filled the extra spaces by repetition of the previous timestamp label. For instance, the sequence עלי מא שהד וג'א פי would

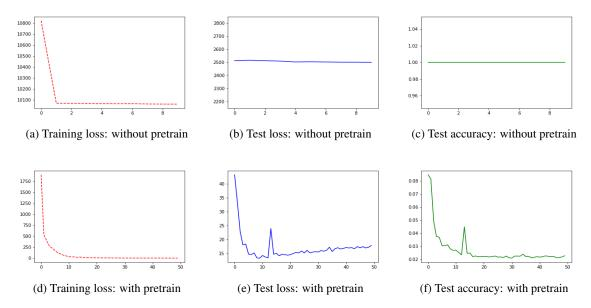


Figure 3: Comparing results with pretraining with single graphemes with CE loss (bottom) and without (top). Beware of the differences in scales.

become עעלליי ממאא ששההדד ווגג"אא פפיי. Note the doubling of the apostrophe sign, which is performed separately from the letter **ג** that it decorates.

Aesthetically speaking, this brings the usage of CTC closer to its original usage of transcribing a continuous signal to discrete labeling (as in speech recognition) in the sense that the input text obtains the appearance of a continuous signal, whereas epsilon insertions break the succession. Further work is required to examine the impact on performance of these two alternatives.

# 5.2 Training the RNN

We use for our model GRU (Cho et al., 2014) cells, stacked in four layers, followed by a linear layer activated by softmax for the CTC loss. Each layer is bidirectional (meaning the cells observed the input both backwards and forwards), and contains 1,024 units. We use letter embedding for the input of dimension 8. The model is implemented with TensorFlow, and optimized with RMSprop. The text is divided into short 20 characters sequences (according to the lengths in the input side). The sequences contain complete words. If the 20th character happens to be midword, the rest of the word was included in the sequence. The batch size is 128.

## 5.3 Pretraining on Single Letters

A method that was beneficial for speeding up convergence of the network was to pretrain the network with single letters according to the simple letter mapping between the Hebrew and Arabic alphabet. This is as if "to set the model in the right direction". This is intuitively reasonable if you think of the way children learn how to read. First they learn to identify the individual letters and then to assemble them into words. We use for this training step the *sparse cross entropy loss* trained on generated random parallel character sequences of length 10. As we show, this makes it feasible to train deeper networks. It might also be helpful, for instance in the task of speech recognition, to pretrain the network first on single time samples from a certain phoneme to teach the network to map to the correct grapheme, before training on continuous speech with CTC loss, which is more complex, and with which it is less obvious for the network how to start to optimize than with the simpler cross entropy loss.

**Intermediate results.** With pretraining with the cross entropy loss, the network converges quite fast to reach error rate of 2% on the test data. On the other hand, without pretraining, it gets stuck at a local minimum, transliterating each character in the input to the most prevalent character in the target data,

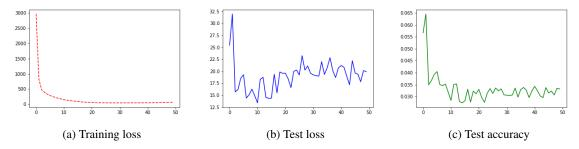


Figure 4: Results of training with added synthetic data.

which is a space character, producing as output strings of repeating spaces. Figure 3 shows the losses and accuracy measures. In the remainder of the experiments, we include this pretrain stage.

Running this model against the additional text of *Emunoth ve-Deoth* yields a higher error rate of 3.24%. In other words, we see a decrease in performance for unseen texts. We continue with an exploration of ways for improving prediction for unseen texts.

## 5.4 Training with Synthetic Data

As described in Section 3, we propose a technique to augment the training data by generating pseudo-parallel texts using Arabic writings of roughly the same era in which our Judeo-Arabic texts were written.

The texts we used for this purpose in the current experiments are: (1) Avicenna's *Ilāhiyyāt*, (2) Al-Farabi's *Kitab Rilasa al-Huruf*, (3) Al-Farabi's *Kitab Tahsil al-Saida* and (4) Averroes's *Al-Darurī fī Isul al-Fiqh*. To all that we add the original "real" dataset of the *Kuzari*. By doing this, we significantly enlarge the amount of data that we have for training.

**Results.** With the synthetic data, the accuracy on the original text data *decreased*, as expected, to 2.48%. On the additional data the accuracy also *decreased* but to a lesser extent, to 3.37%. This drop in performance might indicate that the Arabic texts that we chose for generating the synthetic data are not perfectly suitable for Judeo-Arabic. Perhaps there are other sources to consider that are more suitable. Note that the degree of fluctuation in the learning curve on the test is greater. This might be because the synthetic data is shuffled between epochs. The results are presented in Figure 4.

# 5.5 Dropout

We are mainly interested in making the network to remember what would make sensible Arabic outputs, relying on the letter mapping, but allowing some flexibility. It should be able to output Arabic words that were seen during training even though the input sequence is not the exact one seen during training. Experimenting with a small model showed the plausibility of this direction of thinking. An immediate implication was to use *dropout* on the input sequence to make the network more robust to noise in the Judeo-Arabic input. We achieved this by randomly setting a percentile of the nonspace symbols in the input sequence (before doubling the letters) to the *blank* symbol.

**Results.** With dropout rate of 15% of the nonspace symbols that was performed on the synthetic data, the test results for the original test of the *Kuzari* is set at 2.26%, which is worse than the accuracy without synthetic data and without dropout but better than the results when trained on the synthetic data without the dropout. On the other hand, for the additional text of *Emunot*, a marked improvement is achieved, yielding an error rate of 3.14% (a 0.1 percent improvement).

## 6 Discussion

We designed a model for automatic transliteration of Judeo-Arabic texts into Arabic scripts. Endeavoring to overcome the problem of ambiguous mappings in the transliteration, we trained an RNN model using the CTC loss that has enabled us to cope with unequal length input/output sequences due to the addition of diacritics in the target (Arabic) side of the data. As mentioned, we wanted to create a network that will

Figure 5: Example transliteration results for proposed model. Right to left: Judeo-Arabic, ground truth, baseline prediction, error rate. In (b), for the last word the network misses the ground truth. Notice the correct positioning of the Alif Hamza. In (d) the mistake is partly due to noise in the data since the ground truth form מפשל is a conjugation of the noun موصل (meaning "recommender"), which the Judeo-Arabic form resembles more. The form that the network finally produced also exists. Example (i) shows a mistake in distinguishing between word senses since both diacritizations of by produce legitimate words.

have memory, along with some language capability in the output side that will enable it to distinguish between different word senses and overcome small variations in the transliteration.

The results demonstrate a substantial decrease in error compared to the baseline, from 9.5% to 2% LER, showing that the network is capable of attaching correct diacritics to the Arabic. On unseen text, the network incurs a 3.24% error rate. This is important since Judeo-Arabic texts vary according to the writer, time period, and region. Examples and some remaining problems are included in Figure 5.

We experimented with several methods to enhance training. First, we exercised pre-training of the network with cross-entropy loss to teach the network the simple mapping used in the baseline transliteration. This can enlarge and deepen the network and still guarantee convergence. Without this pretraining stage, the network failed to discover this mapping by itself. Since we only train on parallel text from a single source, and we are interested in making the model generalize better to unseen texts, we augment the training dataset by generating parallel texts out of available medieval Arabic texts. This had a slight adverse affect on accuracy and might depend on the choice of Arab texts that were used for the synthetic data. Dropout was considered and implemented on the synthetic data with the desired affect. While accuracy on the first test data, taken from the same source as the original training data decreased as expected, accuracy for the additional test data improved. We suspect that the network assimilates more language skills due to the dropout on the training data.

Examining the top 5 results of the CTC-decode beam search, instead of only the top one, reveals that sometimes the correct transliteration, at least the one that was chosen by the human transliterator, is among those five. Therefore, running a pure Arabic language model should enhance model accuracy.

One question that arises is how much of the language the network catches. To examine this, we perform a forward pass on the shuffled test data. Shuffling is done at word level. This generates a parallel dataset of words that lack context, sharing the same word distribution as the real test data. Indeed as expected, on the shuffled test data the error increases by  $\sim 0.5\%$  on average.

#### References

- Nasreen AbdulJaleel and Leah Larkey. 2002. English to Arabic transliteration for information retrieval: A statistical approach. Technical Report IR-261, Center for Intelligent Information Retrieval Computer Science, University of Massachusetts.
- Mohamed Al-Badrashiny, Ramy Eskander, Nizar Habash, and Owen Rambow. 2014. Automatic transliteration of romanized dialectal Arabic. In *Proceedings of the Eighteenth Conference on Computational Natural Language Learning (CoNLL-2014)*, pages 30–38, June.
- Mansur Arbabi, Scott M. Fischthal, Vincent C. Cheng, and Elizabeth Bar. 1994. Algorithms for Arabic name transliteration. *IBM Journal of Research and Development*, 38(2):183–193.
- Kfir Bar, Nachum Dershowitz, Lior Wolf, Yackov Lubarsky, and Yaacov Choueka. 2015. Processing Judeo-Arabic texts. In *Proceedings of the First International Conference on Arabic Computational Linguistics (ACLing '15, Cairo)*, pages 138–144, April.
- Ann Bies, Zhiyi Song, Mohamed Maamouri, Stephen Grimes, Haejoong Lee, Jonathan Wright, Stephanie Strassel, Nizar Habash, Ramy Eskander, and Owen Rambow. 2014. Transliteration of Arabizi into Arabic orthography: Developing a parallel annotated Arabizi-Arabic script SMS/chat corpus. In *Proceedings of the EMNLP 2014 Workshop on Arabic Natural Language Processing (ANLP)*, pages 93–103.
- William Chan, Navdeep Jaitly, Quoc V. Le, and Oriol Vinyals. 2016. Listen, attend and spell: A neural network for large vocabulary conversational speech recognition. In 2016 IEEE International Conference on Acoustics, Speech and Signal Processing (ICASSP), pages 4960–4964.
- Kyunghyun Cho, Bart van Merriënboer, Caglar Gulcehre, Dzmitry Bahdanau, Fethi Bougares, Holger Schwenk, and Yoshua Bengio. 2014. Learning phrase representations using RNN encoder–decoder for statistical machine translation. In *Proceedings of the 2014 Conference on Empirical Methods in Natural Language Processing (EMNLP)*, pages 1724–1734, Doha, Qatar, October. Association for Computational Linguistics.
- Thomas Deselaers, Saša Hasan, Oliver Bender, and Hermann Ney. 2009. A deep learning approach to machine transliteration. In *Proceedings of the Fourth Workshop on Statistical Machine Translation*, StatMT '09, pages 233–241. Association for Computational Linguistics.
- Alex Graves, Santiago Fernández, Faustino Gomez, and Jürgen Schmidhuber. 2006. Connectionist temporal classification: Labelling unsegmented sequence data with recurrent neural networks. In *Proceedings of the 23rd International Conference on Machine Learning*, pages 369–376. ACM.
- Alex Graves, Santiago Fernández, Marcus Liwicki, Horst Bunke, and Jürgen Schmidhuber. 2007. Unconstrained on-line handwriting recognition with recurrent neural networks. In J. C. Platt, D. Koller, Y. Singer, and S. T. Roweis, editors, *Advances in Neural Information Processing Systems 20 (NIPS 2007)*, volume 20, pages 577–584, January.
- Nizar Y. Habash. 2010. *Arabic Natural Language Processing*. Synthesis Digital Library of Engineering and Computer Science. Morgan & Claypool Publishers.
- Mohamed Seghir Hadj Ameur, Farid Meziane, and Ahmed Guessoum. 2017. Arabic machine transliteration using an attention-based encoder-decoder model. In *Third International Conference On Arabic Computational Linguistics (ACLING 2017, November 2017, Dubai, United Arab Emirates)*, volume 117 of *Procedia Computer Science*, pages 287–297, November.
- Yehuda Halevi. 2012. *The Kuzari In Defense of the Despised Faith*. Al-Kamel Verlag, Beirut. Transliterated, translated into Arabic and annotated by Nabih Bashir.
- Kanishka Rao, Fuchun Peng, Haşim Sak, and Françoise Beaufays. 2015. Grapheme-to-phoneme conversion using long short-term memory recurrent neural networks. In *IEEE International Conference on Acoustics, Speech and Signal Processing (ICASSP)*, pages 4225–4229.
- Mihaela Rosca and Thomas Breuel. 2016. Sequence-to-sequence neural network models for transliteration. *CoRR*, abs/1610.09565.
- Mehdy Shaddel. 2018. Traces of the hamza in the early Arabic script: The inscriptions of Zuhayr, Qays the Scribe, and "Yazd the King". *Arabian Epigraphic Notes*, 4:35–52.
- Baoguang Shi, Xiang Bai, and Cong Yao. 2017. An end-to-end trainable neural network for image-based sequence recognition and its application to scene text recognition. *IEEE Transactions on Pattern Analysis & Machine Intelligence*, 39(11):2298–2304, November.
- Bonnie Glover Stalls and Kevin Knight. 1998. Translating names and technical terms in Arabic text. In *Proceedings of the COLING/ACL Workshop on Computational Approaches to Semitic Languages (Semitic '98)*, pages 34–41, August.
- Ori Terner. 2020. Transliteration of Judeo-Arabic texts to Arabic using RNN. M.Sc. thesis, School of Computer Science, Tel Aviv University.

# **Appendix: Figures and Tables**

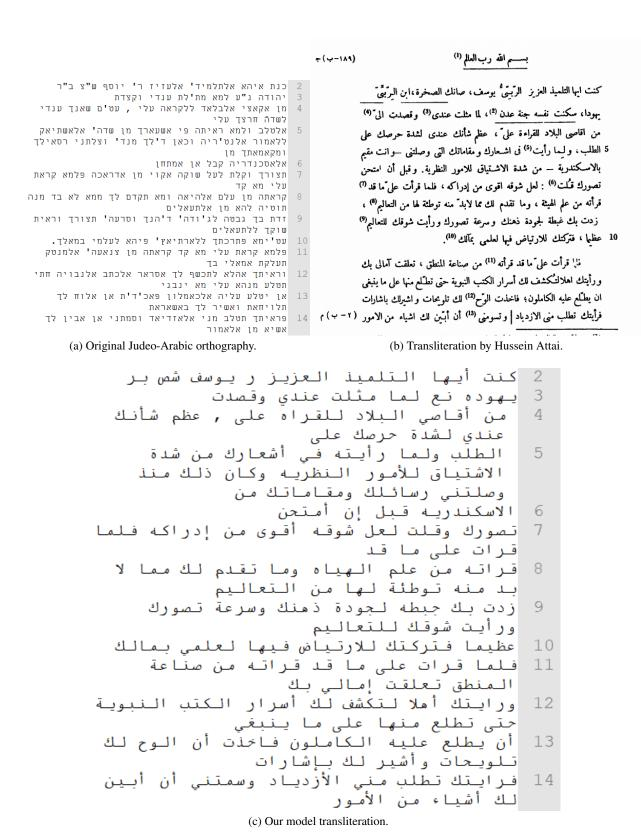


Figure 6: First page of Maimonides' The Guide for the Perplexed.

Table 2: Simple mapping rules for baseline transliteration.

Judeo-Arabic	Arabic	Judeo-Arabic	Arabic
א	1	כ	ك
ב	Ļ	כ'	خ
'ג	3	ל	ل
λ	غ	מ	م
Т	7	3	ن
Ť	7	0	<u>س</u>
ה	۵	ע	ع
ה'	8	9	و.
1	و	Z	ص
7	ز	צ'	ض
n	ح	ק	ق
υ	ط	ר	J
ט'	ظ	ש	ش
1	ي	ת	Ú
		'ת	٠J