Learning Large Logic Programs By Going Beyond Entailment

Andrew Cropper¹ and Sebastijan Dumančić²

¹University of Oxford ²KU Leuven andrew.cropper@cs.ox.ac.uk, sebastijan.dumancic@cs.kuleuven.be

Abstract

A major challenge in inductive logic programming (ILP) is learning large programs. We argue that a key limitation of existing systems is that they use entailment to guide the hypothesis search. This approach is limited because entailment is a binary decision: a hypothesis either entails an example or does not, and there is no intermediate position. To address this limitation, we go beyond entailment and use exampledependent loss functions to guide the search, where a hypothesis can partially cover an example. We implement our idea in Brute, a new ILP system which uses best-first search, guided by an example-dependent loss function, to incrementally build programs. Our experiments on three diverse program synthesis domains (robot planning, string transformations, and ASCII art), show that Brute can substantially outperform existing ILP systems, both in terms of predictive accuracies and learning times, and can learn programs 20 times larger than state-of-the-art systems.

1 Introduction

A major challenge in inductive logic programming (ILP) is learning large programs [Cropper *et al.*, 2019a]. We argue that a key limitation of existing systems is that they use entailment to guide the hypothesis search [Muggleton, 1995; Blockeel and De Raedt, 1998; Srinivasan, 2001; Law *et al.*, 2014; Cropper and Muggleton, 2016]. This approach is limited because entailment is a binary decision: a hypothesis either entails an example or does not, and there is no intermediate position.

To illustrate this limitation, imagine learning image transformation programs from input/output examples. Figure 1 shows a scenario where the goal is to learn a program to transform the corner squares from red to white. Suppose that an entailment-guided ILP system is evaluating two hypotheses h_1 and h_2 which generate the outputs o_1 and o_2 respectively shown in Figure 2. Although o_1 is clearly closer to the example output than o_2 (because only 1 pixel needs to change compared to 7 in o_2), the ILP system would deem

the two hypotheses equal because neither entails the example, and would thus have no reason to prefer h_1 to h_2 during the search.






Figure 2: Outputs o_1 and o_2 from hypotheses h_1 and h_2 respectively.

To address this limitation, we take inspiration from how humans write programs. To paraphrase Ellis et al. (2019), writing code is often a process of trial and error: write code, execute it, evaluate the output, and revise the code if necessary. Our approach allows an ILP system to perform similarly: build a program, execute it on example input to generate output, compare the output with the expected output, and revise the program if necessary.

To allow an ILP system to evaluate a program (i.e. to compare the generated output with the expected output), we give it domain-specific knowledge. Specifically, we use *example-dependent* loss functions: loss functions that consider information about the examples, other than whether they are entailed. For instance, in the image transformation problem, we could use Hamming distance to measure how close an output is to the desired one (how many pixels differ), which would allow an ILP system to prefer h_1 to h_2 .

We claim that our approach can improve learning performance, especially when the target hypothesis is large. To support this claim, we make the following contributions:

• We describe Brute, a new ILP system (Section 3) which combines techniques from search (best-first search) and answer set programming (ASP) [Lifschitz, 2008]

to learn programs with recursion and predicate invention [Muggleton *et al.*, 2015].

• We evaluate Brute on three diverse program synthesis domains: robot planning, real-world string transformations, and a new problem of drawing ASCII art (Section 4). Our experiments show that Brute can substantially outperform existing ILP systems both in terms of predictive accuracies and learning times, and can learn programs 20 times larger than state-of-the-art systems.

2 Related Work

The goal of program synthesis is to automatically generate computer programs from input/output examples. The topic is considered the holy grail of AI [Gulwani *et al.*, 2017; Singh and Kohli, 2017].

Neural approaches typically need lots of training data and large training times [Balog et al., 2017; Devlin et al., 2017; Ellis et al., 2018]. For instance, REPL [Ellis et al., 2019] combines an interpreter with AlphaGo [Silver et al., 2017] approach to learn programs. However, REPL takes multiple days to train on a single domain using one P100 GPU. By contrast, Brute can learn programs in under 60 seconds using a standard single-core computer. Another disadvantage of neural approaches is that they often require hand-crafted neural architectures for each domain. For instance, REPL needs a hand-crafted grammar, interpreter, and neural architecture for each By contrast, Brute uses logic programming domain. as a uniform representation for examples, background knowledge, hypotheses, and for itself (i.e. Brute is written in Prolog), so can be applied to arbitrary domains.

Classical ILP systems, such as FOIL [Quinlan, 1990], Progol [Muggleton, 1995], TILDE [Blockeel and De Raedt, 1998], and Aleph [Srinivasan, 2001], cannot (in general) learn recursive programs and so often struggle on synthesis problems. By contrast, Brute can learn recursive programs, so can learn programs that generalise to arbitrary sized inputs.

Most ILP systems use entailment-based loss functions (also called cost or scoring functions) to guide the hypothesis search, often in combination with the hypothesis size [Quinlan, 1990; Muggleton, 1995; Blockeel and De Raedt, 1998; Srinivasan, 2001; Law et al., 2014; Cropper and Muggleton, 2016; Kaminski *et al.*, 2018]. For instance, Aleph's default loss function is p - n, where p and n are the number of positive (p) and negative (n) examples entailed by a clause. However, as our introductory image transformation example shows, entailment-based loss functions can be uninformative because entailment is a binary decision.

Metaopt [Cropper and Muggleton, 2019] and FastLAS [Law *et al.*, 2020] both use *domain-specific* loss functions to find optimal hypotheses, such as the most efficient program [Cropper and Muggleton, 2019]. Brute also uses domain-specific loss functions (specifically example-dependent), not to learn optimal programs, but to instead search efficiently.

Most authors measure the size of a logic program as either the number of literals [Law et al., 2014] or clauses [Cropper et al., 2019b] in it. What defines a large program is unclear. Given n examples, ILP systems can learn programs with n clauses by simply memorising the examples. ILP systems can also learn clauses with many literals when the variable depth is small [Muggleton, 1995]. In contrast to most ILP systems, which focus on concept learning (i.e. classification), Brute focuses on learning recursive programs that compute something, i.e. program synthesis [Flener and Yilmaz, 1999]. In this area, Metagol [Cropper and Muggleton, 2016] is a state-of-the-art system, yet struggles to learn programs with more than 8 clauses (or approximately 24 literals) [Cropper et al., 2019a]. Our experiments show that Brute can learn programs 20 times larger than Metagol, whilst still maintaining the ability to generalise.

works in two stages: Brute invent and [Law et al., 2014] search. ILASP and ∂ILP [Evans and Grefenstette, 2018] also work in two stages. Both precompute a set of clauses and then find a subset of the clauses, where ILASP uses ASP and ∂ ILP uses a neural network. Brute also finds a subset of clauses, but additionally finds how to compose the clauses to build new clauses.

3 Brute

Brute is a new ILP system which we intentionally designed to be simple to clearly demonstrate our idea. Given:

- positive (e⁺) and negative (e⁻) examples formed of sets of dyadic atoms p(x_i, y_i) where p is the target predicate symbol and x_i and y_i are terms denoting input and output values respectively
- background knowledge *bk* described as a definite logic program
- an example-dependent loss function $\mathcal{L} : \mathcal{C} \times \mathcal{C} \to R$ where \mathcal{C} is the constant signature of $e^+ \cup e^- \cup bk$

Brute searches for a hypothesis (a definite logic program) h such that $\forall e \in e^+, h \cup bk \models e$ and $\forall e \in e^-, h \cup bk \not\models e$.

Brute works in two stages: **invent** and **search**. In the invent stage, Brute invents *library predicates*, which it later uses to build a hypothesis. In the search stage, Brute searches to find which library predicates to add to a hypothesis and in which sequence to execute them. Algorithm 1 sketches the Brute algorithm¹. We describe the two stages in detail.

3.1 Invent

Brute takes as input background knowledge which defines *primitive* predicates. In the invent stage, Brute uses the primitive predicates to invent *library predicates*. A **library predicate** is set of definite clauses defined by the same predicate symbol, similar to a predicate in a Prolog library, e.g. *max_list/2*. We call the set of library predicates the **library**.

¹Brute is implemented in Prolog.

Algorithm 1 Brute

def brute(e^+ , e^- ,bk, \mathcal{L}): 1 2 library = invent(bk)3 $prog = search(e^+, e^-, bk, \mathcal{L}, library)$ 4 return prog 5 6 **def** search(e⁺,e⁻,bk,*L*,library): 7 queue = empty priority queue() 8 initial spec = { $(x, y) | p(x, y) \in e^+$ } 9 initial_hypothesis = [] 10 initial_state = (initial_spec , initial_hypothesis) initial_loss = $\sum_{(x,y)\in initial_spec} \mathscr{L}(x,y)$ 11 queue.push(initial_loss, initial_state) 12 13 14 while not queue.empty(): 15 loss, state = queue.pop()(spec, hypothesis) = state16 17 18 if loss == 0 and consistent(hypothesis,e⁻,bk): 19 return hypothesis + induce_target(hypothesis) 20 21 for library predicate in library: 22 new spec = apply(library predicate,bk,spec) 23 new hypothesis = hypothesis + library predicate new_loss = $\sum_{(x,y) \in new_spec} \mathcal{L}(x,y)$ 24 25 new state = (new spec,new hypothesis) q.push(new_loss,new_state) 26 27 return []

To invent library predicates, Brute uses an ASP encoding to generate programs that compose the primitive predicates, and assigns each program a unique new predicate symbol. Because the set of such programs is infinite, Brute follows common convention [Srinivasan, 2001; Law *et al.*, 2014; Cropper and Muggleton, 2016] and restricts the maximum number of (1) clauses, (2) distinct variables in a clause, and (3) body literals in a clause.

Example 1. Given the primitive predicates *right/2*, *draw_black/2*, *draw_white/2*, *at_end/1* and suitable restrictions on the number of clauses, distinct variables, and body literals, Brute would invent the predicate:

 $f1(A,B) \leftarrow at end(A), draw white(A,B)$

Brute would also invent recursive predicates, such as:

 $f2(A,B) \leftarrow at_end(A), draw_black(A,B)$ $f2(A,B) \leftarrow draw white(A,C), right(C,D), f2(D,B)$

Brute uses ASP constraints to eliminate pointless predicates. These constraints are important because they improve efficiency in the search stage by reducing the branching factor of the search tree. Due to space restrictions we cannot detail these constraints but instead give a few examples.

Example 2. Given the same input as in Example 1, Brute does not invent the following predicate (due to pruning constraints) because the literal *at_start(C)* is not connected to the rest of the clause.

$$f3(A,B) \leftarrow at_start(B), at_start(C)$$

Brute does not invent the following predicate because the variable *A* is in the head but not in the body (a Datalog-like constraint):

$$f4(A,B) \leftarrow at_start(B)$$

Brute does not invent the following predicate because it has a recursive clause without a base clause:

$$f5(A,B) \leftarrow right(A,C), f5(C,B)$$

3.2 Search

In the search stage, Brute tries to build a hypothesis using the library predicates. To do so, Brute performs a best-first search [Russell and Norvig, 2010] guided by a given loss function.

A **specification** is a set of (x, y) pairs denoting input (x) and output (y) values. Given *n* positive examples $\{p(x_1, y_1), \ldots, p(x_n, y_n)\}$, the initial specification (line 8) is $\{(x_1, y_1), \ldots, (x_n, y_n)\}$. The initial hypothesis is an empty list, denoted as [] (line 9). A **state** is a \langle *specification*, *hypothesis* \rangle pair. The initial state (line 10) is a pair of the initial specification and the initial hypothesis. The initial **loss** is the sum of the losses of the initial specification (line 11). Brute adds the initial loss and the initial state to a priority queue (line 12) and then performs a best-first search.

Example 3. Suppose we have the positive examples f(1,4) and f(7,10), the loss function $\mathcal{L}(x, y) = |x - y|$, and four library predicates:

 $\begin{array}{l} f1(A,B) \leftarrow succ(A,B) \\ f2(A,B) \leftarrow double(A,B) \\ f3(A,B) \leftarrow double(A,C), double(C,B) \\ f4(A,B) \leftarrow succ(A,C), succ(C,B) \end{array}$

The initial specification *s* is $\{(1, 4), (7, 10)\}$, the initial state is $\langle s, [] \rangle$ and the initial loss is |1-4|+|7-10| = 6. Because the loss is not zero, Brute searches for a better state.

To search for a better state, Brute **applies** each library predicate to every pair in the current specification to generate a new specification (line 22). For instance, applying the library predicate $f1(A,B) \leftarrow succ(A,B)$ to the specification pair (1,4) means to call f1(1,B) to deduce a value for *B* (i.e. 2) to form the new specification pair (2,4). Formally²:

Definition 1 (**Application**). Given background knowledge bk, a library l, a library predicate p/2, and a specification pair (x, y), an *application* forms a new specification pair (z, y) where z is the computed answer for B in an SLD-refutation of $bk \cup l \cup \{\leftarrow p(x, B)\}$.

Example 4. Applying the library predicate $f4(A,B) \leftarrow$ succ(A,C),succ(C,B) to the specification {(1,4), (7,10)} generates the new specification {(3,4), (9,10)} from the computed answers of the SLD-refutations of $bk \cup l \cup \{\leftarrow f4(1,B_1)\}$ and $bk \cup l \cup \{\leftarrow f4(7,B_2)\}$ respectively.

²We assume reader familiarity with logic programming especially the concepts of an *answer substitution* and a *computed answer* [Lloyd, 2012].

After generating a new specification, Brute adds the library predicate to the hypothesis (line 23), calculates the loss of the new specification (line 24), and adds the new state with the new loss to the priority queue (line 25).

Example 5. Continuing our running example, the state is $\langle \{(1,4), (7,10)\}, [] \rangle$ and the loss is |1-4| + |7-10| = 6. Brute can apply the library predicate $f4(A,B) \leftarrow succ(A,C), succ(C,B)$ to generate the new state:

$$\langle \{(3,4),(9,10)\}, [f4(A,B) \leftarrow succ(A,C), succ(C,B)] \rangle$$

The loss of this new state is |3-4| + |9-10| = 2, so Brute again searches for a better state.

The search continues until either (1) there are no more states to consider, or (2) the loss at the current state is 0 and the hypothesis does not entail any negative examples (line 18). When the search finishes, Brute induces a target-clause from the sequence of used library predicates and adds it to the hypothesis, which it returns (line 19). A target clause defines the target predicate p and is of the form $p(S_1, S_{m+1}) \leftarrow p_1(S_1, S_2), p_2(S_2, S_3), \dots, p_m(S_m, S_{m+1})$ where each p_i is the *i*th clause in the hypothesis and each S_i is a variable.

Example 6. To finish our running example, our state is:

$$\{\{(3,4),(9,10)\},[f4(A,B) \leftarrow succ(A,C), succ(C,B)]\}$$

And our loss is |3-4| + |9-10| = 2. Brute can apply the predicate $f1(A,B) \leftarrow succ(A,B)$ to generate the new state:

$$\{\{(4,4),(10,10)\}, [(f4(A,B) \leftarrow succ(A,C), succ(C,B)), (f1(A,B) \leftarrow succ(A,B))]\}$$

The loss is now 0, so the search stops. Brute then induces a target clause from the sequence of library predicates and adds it to the hypothesis to form:

$$\begin{array}{l} f(A,B) \leftarrow f4(A,C), f1(C,B) \\ f4(A,B) \leftarrow succ(A,C), succ(C,B) \\ f1(A,B) \leftarrow succ(A,B) \end{array}$$

4 **Experiments**

We claim that example-dependent loss functions can improve improve learning performance. Our experiments therefore aim to answer the question:

Q1 Can example-dependent loss functions outperform entailment-based loss functions?

To answer **Q1**, we compare Brute against Brute_{\models} , a variant which mimics an entailment-based approach using the loss function:

$$\mathcal{L}(x,y) = \begin{cases} 0 & \text{if } x = y \\ 1 & \text{otherwise} \end{cases}$$

In other words, if the output from the hypothesis exactly matches the desired output then there is no loss; otherwise the loss is 1.

We also claim that Brute can outperform existing ILP systems, especially when the target hypothesis is large, because it uses example-dependent loss functions to guide the search. Our experiments therefore aim to answer the question: Q2 Can Brute outperform state-of-the-art ILP systems?

To answer **Q2**, we compare Brute against Metagol, a stateof-the-art ILP system, which can learn recursive programs.

To answer questions **Q1** and **Q2**, we consider three diverse domains: robot planning, string transformations, and drawing ASCII art.

Experimental Settings

In each experiment, we enforce a learning timeout of 60 seconds per task. We repeat each experiment 10 times and plot 95% confidence intervals. We use only positive training examples. We describe below the system settings used in the experiments.

Brute We restrict Brute to only invent library predicates with at most two clauses, where each clause has at most three variables and at most two body literals.

Metagol Metagol uses metarules [Muggleton *et al.*, 2015], higher-order Horn clauses, to guide the proof search. We provide Metagol with the *ident*, *precon*, *postcon*, *chain*, and *tailrec* metarules, which are commonly used in the Metagol literature. We also force Metagol to learn functional logic programs [Lin *et al.*, 2014], which ensures that for any induced program and for any input value there is exactly one output value. This constraint helps Metagol when learning from only positive examples because otherwise it tends to learn overly general recursive programs.

4.1 Experiment 1 - Robot Planning

Our first experiment is on learning robot plans, a domain often used to evaluate Metagol [Cropper, 2019; Cropper and Muggleton, 2019].

Materials

A robot and a ball are in a n^2 grid. An example is an atom f(x, y), where f is the target predicate and x and y are initial and final states respectively. A state describes the positions of the robot and the ball, and whether the robot is holding the ball. The task is to learn to transform the initial state to the final state. We provide as background knowledge the dyadic predicates up, down, right, left, grab, drop, and the monadic predicates at_top , at_bottom , at_left , at_right . Brute uses a Manhattan distance loss function.

Method

For each *n* in $\{2, 4, 6, ..., 10\}$, we generate a single training example for a n^2 world, i.e. this is a one-shot learning task. As the grid size grows, so should the size of the target hypothesis. We measure the percentage of tasks solved (i.e. where an induced hypothesis entails all the positive and no negative examples) and learning times.

Results

Figure 3 shows that for a 2^2 grid, all three systems solve 100% of the tasks. However, as the grid size grows, the performance of Metagol quickly degrades. For a 6^2 grid, Metagol only solves 8% of the tasks. By contrast, for a 10^2 grid, Brute solves 67% of the tasks. Figure 3 also shows that Brute learns programs substantially quicker than Metagol.

Figure 3 shows that Brute outperforms $Brute_{\models}$ for a 6² grid or bigger, both in terms of learning times and percentage of tasks solved. These results suggest that the answers to **Q1** and **Q2** are both yes.

Metagol struggles on larger grids because it must learn larger programs. The biggest program learned by Metagol has 5 clauses and 15 literals. By contrast, the biggest program learned by Brute has 18 clauses and 69 literals. Brute starts to struggle on larger grids because of local optima. For instance, suppose that the robot starts at position 1/1, the ball at position 3/1, and the goal is to move the ball to position 1/3. In this scenario, Brute first tries to find a program to move the robot to position 1/3 to minimise the loss function (Manhattan distance). Brute then explores the space around 1/3, before eventually finding the ball at position 3/1, at which point it quickly finds the target hypothesis. Despite occasional local optima, Brute substantially outperforms both Brute_{\models} and Metagol.

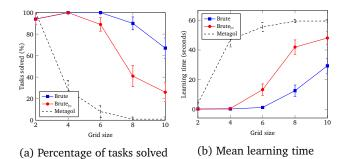


Figure 3: Robot experimental results.

4.2 Experiment 2 - String Transformations

Our second experiment is on real-world string transformations, a domain often used to evaluate program synthesis systems [Lin *et al.*, 2014; Balog *et al.*, 2017; Ellis *et al.*, 2019].

Materials

We use 130 string transformation tasks from [Cropper, 2019]. Each task has 10 examples. An example is an atom f(x, y) where f is the task name and x and y are input and output states respectively. A state is a (s, p) pair, where s is the string and p is a cursor pointing to a specific position in the string. Figure 4 shows a task with three examples, where the goal is to extract the first three letters of the month and make them uppercase.

Input	Output
22 July,1983 (35 years old)	JUL
30 October,1955 (63 years old)	OCT
2 November, 1954 (64 years old)	NOV

Figure 4: Example string transformation task.

We provide as background knowledge the dyadic predicates *drop*, *right*, *mk_uppercase*, *mk_lowercase*, and the monadic predicates *is_letter*, *is_uppercase*, *is_space*,

is_number, *at_start*, *at_end*. The predicates *right*, *at_start*, and *at_end* all manipulate the cursor. The rest manipulate the string. Brute uses a Levenshtein distance loss function.

Method

For each task and for each *n* in $\{1, 3, 5, 7, 9\}$, we sample uniformly without replacement *n* examples as training examples and use the other 10-n examples as testing examples. We measure predictive accuracies and learning times.

Results

Figure 5 shows that $Brute_{\models}$ slightly outperforms Brute in all cases, which contradicts the results from Experiment 1. Figure 5 also shows that Brute significantly outperforms Metagol in all cases, which again suggests that the answer to **Q2** is yes.

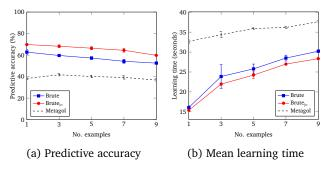


Figure 5: String experimental results.

Brute sometimes performs worse than Brute \models because of local optima. For instance, when trying to learn a program that takes a string and returns the first letter made uppercase, e.g. "*james*" \mapsto "J", Brute first uses an invented recursive predicate to delete all but the last character from the input to minimise the loss (edit distance), e.g. "*james*" \mapsto "s" (where the loss is only 1). Brute then searches in this region of the search space, but is unable to find the target hypothesis in the allocated time (60 seconds).

Brute typically outperforms $Brute_{\models}$ and Metagol on tasks that require larger programs. For instance, consider trying to learn a program to extract the number of logical inferences per second (Lips) from the output of *time/1* in Prolog, e.g. "16,079 inferences, 0.003 CPU in 0.003 seconds (95% CPU, 5842660 Lips)" \mapsto "5842660". For this task, Brute learns the general program shown in Figure 6, which contains four invented recursive predicates. Figure 7 shows the execution trace of this program on the aforementioned example.

4.3 Experiment 3 - ASCII Art

Our third experiment is on a new problem of learning to draw ASCII art.

Materials

An image is the pixel representation of an ASCII string according to the text2art³ library with the font 3x5. Figure 8 shows an example image for the string "*LJCAI*". An example

³https://pypi.org/project/text2art/

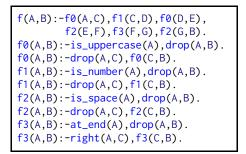


Figure 6: Program learned by Brute for task p49.

```
"16,079 inferences, 0.003 CPU in 0.003 seconds (95%

CPU, 5842660 Lips)"

\downarrow f0

"PU in 0.003 seconds (95% CPU, 5842660 Lips)"

\downarrow f1

".003 seconds (95% CPU, 5842660 Lips)"

\downarrow f0

"PU, 5842660 Lips)"

\downarrow f2

"5842660 Lips)"

\downarrow f3

"5842660 Lips"

\downarrow f2

"5842660 Lips"

\downarrow f2

"5842660 Lips"

\downarrow f2

"5842660 Lips"

\downarrow f2
```

Figure 7: Execution trace of the program from Figure 6 on the example "16,079 inferences, 0.003 CPU in 0.003 seconds (95% CPU, 5842660 Lips)" \mapsto "5842660".

is an atom f(x, y), where f is the target predicate and xand y are input and output states respectively. A state is a (i, p) pair, where i is the image, represented as a list, and p is a cursor pointing to a specific pixel in the image. We provide as background knowledge the dyadic predicates up, down, right, left, draw1, draw0, and the monadic predicates $at_top, at_bottom, at_left, at_right$. The predicates draw0and draw1 manipulate the image. The rest manipulate the cursor. Brute uses a Hamming distance loss function.

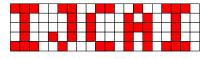


Figure 8: Example ASCII image.

Method

For each n in $\{1, 2, ..., 5\}$, we sample uniformly at random with replacement an ASCII string of length n. As the string grows, so should the size of the target hypothesis. We use the text2art library to transform a string to a pixel representation which forms our output image. We use the empty image as the input image. We measure the percentage of tasks solved and learning times.

Results

Figure 9 shows that Metagol and Brute $_{\models}$ cannot learn any solutions. By contrast, Brute learns programs for 86% of

the images with 3 characters, and still manages to learn programs for 25% of the images with 5 characters. The largest program learned by Brute has 79 clauses and 294 literals. These results again suggest that the answer to questions **Q1** and **Q2** is yes.

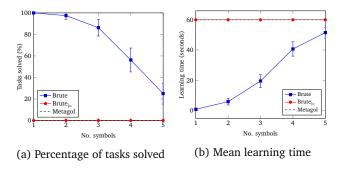


Figure 9: ASCII art experimental results.

5 Conclusions and Limitations

A major challenge in ILP (and program synthesis in general) is learning large programs. To tackle this problem, we have proposed an approach inspired by how humans write programs. In our approach, an ILP system builds a program, executes it on some example input to generate output, compares the output with the expected output, and revises the program if needed. To evaluate a hypothesis, we use *example-dependent* loss functions. We implemented our idea in Brute, a new ILP which first invents a library of predicates, including recursive predicates, and then performs a best-first search informed by a given loss function to build a hypothesis using the library predicates.

Our experiments on three diverse program synthesis domains (robot planning, real-world string transformations, and a new problem of drawing ASCII art), show that (1) example-dependent loss functions can outperform entailment-based loss functions, and (2) Brute can outperform Metagol, a state-of-the-art ILP system. In our experiments, given only 60 seconds to learn a program, the largest program learned by Metagol had 5 clauses and 15 literals. By contrast, the largest program learned by Brute had 79 clauses and 294 literals.

Limitations and Future Work

Generality In contrast to classical ILP systems, which focus on concept learning (i.e. classification), Brute focuses on learning recursive programs from input/output examples. Brute cannot therefore currently solve some classical ILP problems, such as Mutagenesis [Srinivasan *et al.*, 1994], because the examples in these domains are not dyadic. To address this limitation, we could represent classification tasks as program synthesis tasks, where the output is the label.

Search To clearly demonstrate our idea, we intentionally designed Brute to be simple in two ways (1) *brute*force inventing library predicates, and (2) using simple best-first search. As our experiments show, our intentionally simple approach can drastically outperform existing systems. To further improve performance, we want to (1) dynamically invent library predicates during the search to reduce the branching factor, and (2) use better search techniques, such as A* or iterative budgeted exponential search [Helmert *et al.*, 2019].

Loss functions Brute uses example-dependent (domainspecific) loss functions to guide the search, which our experiments show are important for high performance. By contrast, most ILP systems use general entailment-based loss functions. An important direction for future work is to bridge the gap between the two approaches. An exciting idea is to *learn* suitable loss functions for a given problem through *meta-learning* [Thrun and Pratt, 2012].

Summary

To conclude, we think that Brute is an important contribution to ILP and program synthesis, and that the ideas introduced in this paper open up new and exciting research opportunities for learning large programs.

References

- [Balog et al., 2017] Matej Balog, Alexander L. Gaunt, Marc Brockschmidt, Sebastian Nowozin, and Daniel Tarlow. Deepcoder: Learning to write programs. In *ICLR*. OpenReview.net, 2017.
- [Blockeel and De Raedt, 1998] Hendrik Blockeel and Luc De Raedt. Top-down induction of first-order logical decision trees. *Artif. Intell.*, 101(1-2):285–297, 1998.
- [Cropper and Muggleton, 2016] Andrew Cropper and Stephen H. Muggleton. Metagol system. https://github.com/metagol/metagol, 2016.
- [Cropper and Muggleton, 2019] Andrew Cropper and Stephen H. Muggleton. Learning efficient logic programs. *Machine Learning*, 108(7):1063–1083, 2019.
- [Cropper *et al.*, 2019a] Andrew Cropper, Richard Evans, and Mark Law. Inductive general game playing. *Machine Learning*, Nov 2019.
- [Cropper *et al.*, 2019b] Andrew Cropper, Rolf Morel, and Stephen Muggleton. Learning higher-order logic programs. *Machine Learning*, Dec 2019.
- [Cropper, 2019] Andrew Cropper. Playgol: Learning programs through play. In *IJCAI 2019*, pages 6074–6080. ijcai.org, 2019.
- [Devlin *et al.*, 2017] Jacob Devlin, Rudy Bunel, Rishabh Singh, Matthew J. Hausknecht, and Pushmeet Kohli. Neural program meta-induction. In *NIPS 2017*, pages 2080–2088, 2017.
- [Ellis et al., 2018] Kevin Ellis, Lucas Morales, Mathias Sablé-Meyer, Armando Solar-Lezama, and Josh Tenenbaum. Learning libraries of subroutines for neurallyguided bayesian program induction. In *NeurIPS 2018*, pages 7816–7826, 2018.

- [Ellis *et al.*, 2019] Kevin Ellis, Maxwell I. Nye, Yewen Pu, Felix Sosa, Josh Tenenbaum, and Armando Solar-Lezama. Write, execute, assess: Program synthesis with a REPL. *CoRR*, abs/1906.04604, 2019.
- [Evans and Grefenstette, 2018] Richard Evans and Edward Grefenstette. Learning explanatory rules from noisy data. *J. Artif. Intell. Res.*, 61:1–64, 2018.
- [Flener and Yilmaz, 1999] Pierre Flener and Serap Yilmaz. Inductive synthesis of recursive logic programs: Achievements and prospects. J. Log. Program., 41(2-3):141–195, 1999.
- [Gulwani et al., 2017] Sumit Gulwani, Oleksandr Polozov, and Rishabh Singh. Program synthesis. *Foundations and Trends in Programming Languages*, 4(1-2):1–119, 2017.
- [Helmert *et al.*, 2019] Malte Helmert, Tor Lattimore, Levi H. S. Lelis, Laurent Orseau, and Nathan R. Sturtevant. Iterative budgeted exponential search. In *IJCAI*, pages 1249–1257. ijcai.org, 2019.
- [Kaminski et al., 2018] Tobias Kaminski, Thomas Eiter, and Katsumi Inoue. Exploiting answer set programming with external sources for meta-interpretive learning. *TPLP*, 18(3-4):571–588, 2018.
- [Law *et al.*, 2014] Mark Law, Alessandra Russo, and Krysia Broda. Inductive learning of answer set programs. In *JELIA 2014*, pages 311–325, 2014.
- [Law *et al.*, 2020] Mark Law, Alessandra Russo, Elisa Bertino, Krysia Broda, and Jorge Lobo. Fastlas: scalable inductive logic programming incorporating domainspecific optimisation criteria. In *AAAI*. AAAI Press, 2020.
- [Lifschitz, 2008] Vladimir Lifschitz. What is answer set programming? In AAAI 2008, pages 1594–1597. AAAI Press, 2008.
- [Lin *et al.*, 2014] Dianhuan Lin, Eyal Dechter, Kevin Ellis, Joshua B. Tenenbaum, and Stephen Muggleton. Bias reformulation for one-shot function induction. In *ECAI* 2014, pages 525–530, 2014.
- [Lloyd, 2012] John W Lloyd. Foundations of logic programming. Springer Science & Business Media, 2012.
- [Muggleton *et al.*, 2015] Stephen H. Muggleton, Dianhuan Lin, and Alireza Tamaddoni-Nezhad. Metainterpretive learning of higher-order dyadic datalog: predicate invention revisited. *Machine Learning*, 100(1):49–73, 2015.
- [Muggleton, 1995] Stephen Muggleton. Inverse entailment and progol. *New Generation Comput.*, 13(3&4):245–286, 1995.
- [Quinlan, 1990] J. Ross Quinlan. Learning logical definitions from relations. *Machine Learning*, 5:239–266, 1990.
- [Russell and Norvig, 2010] S.J. Russell and P. Norvig. *Artificial Intelligence: A Modern Approach*. Pearson, New Jersey, 2010. Third Edition.
- [Silver et al., 2017] David Silver, Julian Schrittwieser, Karen Simonyan, Ioannis Antonoglou, Aja Huang,

Arthur Guez, Thomas Hubert, Lucas Baker, Matthew Lai, Adrian Bolton, et al. Mastering the game of go without human knowledge. *nature*, 550(7676):354–359, 2017.

- [Singh and Kohli, 2017] Rishabh Singh and Pushmeet Kohli. AP: artificial programming. In 2nd Summit on Advances in Programming Languages, SNAPL 2017, volume 71 of LIPIcs, pages 16:1–16:12. Schloss Dagstuhl -Leibniz-Zentrum fuer Informatik, 2017.
- [Srinivasan et al., 1994] Ashwin Srinivasan, Stephen Muggleton, Ross D King, and Micheal JE Sternberg. Mutagenesis: Ilp experiments in a non-determinate biological domain. In Proceedings of the 4th international workshop on inductive logic programming, volume 237, pages 217– 232. Citeseer, 1994.
- [Srinivasan, 2001] A. Srinivasan. The ALEPH manual. *Machine Learning at the Computing Laboratory, Oxford University*, 2001.
- [Thrun and Pratt, 2012] Sebastian Thrun and Lorien Pratt. *Learning to learn*. Springer Science & Business Media, 2012.