BEAT DETECTION AND AUTOMATIC ANNOTATION OF THE MUSIC OF BHARATANATYAM DANCE USING SPEECH RECOGNITION TECHNIQUES

A PREPRINT

Tanwi Mallick, Partha Pratim Das, Arun Kumar Majumdar Department of Computer Science and Engineering Indian Institute of Technology, Kharagpur, India, 721302 tanwimallick@gmail.com, ppd@cse.iitkgp.ac.in, akmj@cse.iitkgp.ac.in

April 20, 2020

ABSTRACT

Bharatanatyam, an Indian Classical Dance form, represents the rich cultural heritage of India. Analysis and recognition of such dance forms are critical for preservation of cultural heritage. Like in most dance forms, a *Bharatanatyam* dancer performs in synchronization with structured rhythmic music, called *Sollukattu*, that comprises instrumental beats and vocalized utterances (*bols*) to create a rhythmic music structure. Computer analysis of *Bharatanatyam*, therefore, requires structural analysis of *Sollukattus*. In this paper, we use speech processing techniques to recognize *bols*. Exploiting the predefined structures of *Sollukattus* and the detected *bols*, we recognize the *Sollukattu*. We estimate the tempo period by two methods. Finally we generate a complete annotation of the audio signal by beat marking. For this we also use information of beats detected from the onset envelope of a *Sollukattu* signal [13]. For training and test, we create a data set for *Sollukattus* and annotate them. We achieve 85% accuracy in *bol* recognition, 95% in *Sollukattu* recognition, 96% in tempo period estimation, and over 90% in beat marking. This is the maiden attempt to fully structurally analyze the music of an Indian Classical Dance form and the use of speech processing techniques for beat marking.

Keywords Bharatanatyam Dance, Ontological model, Heritage preservation, Indian Classical Dance, Beat Marking, Audio annotation, Gaussian Mixture Model, Tempo estimation, Comb filter, MFCC feature

1 Introduction

Bharatanatyam, an *Indian Classical Dance* (ICD) form, represents the rich cultural heritage of India. Modeling, analysis, recognition and interpretation of such dance forms are important to preserve intangible cultural heritage by dance transcription and automatic annotation of dance videos, to create dance tutoring systems, to create animation with avatars, and so on. *Bharatanatyam* has a complex language in which the dancers communicate to their audience by telling a story through craftily synchronized visual (postures, gestures, and movements), auditory (beats and *bols* or utterances), and textual (narration and lyrics) information.

Like in most dance forms, a *Bharatanatyam* dancer performs in sync with structured rhythmic music, called *Sollukattu*. Specific rhythms are created in a *Sollukattu* with instrumental beats using *Tatta Kazhi*¹, *Mridangam* etc. Monosyllabic vocal utterances, called *bols*, often accentuate the beats and serve as cues for actions of the dancer. Vocal music may also be used for embellishment. Analysis of a *Bharatanatyam* performance, therefore, is critically dependent on understanding the structures of *Sollukattus*.

¹Traditionally, a beater beats a *Tatta Kazhi* (wooden stick) on a *Tatta Palahai* (wooden block) for the instrumental sound and speaks out *bols* like *tat*, *tei*, *ta* etc. as distinct vocalizations of the rhythm.

In this paper, we attempt to automatically annotate the audio signal of a *Sollukattu* by detecting its beats, recognizing the *sollukattu*, estimating its tempo period, and marking the time-stamps of the beats on the signal. The annotation may be used to denote interesting events like key postures and elemental motion elements, on the *Bharatanatyam* dance video and segmented for further visual analysis.

To keep the complexity of the problem manageable, we work only with *Adavus* of *Bharatanatyam*. An *Adavu* is a basic unit of *Bharatanatyam* performance comprising well-defined sets of postures, gestures, movements and their transitions, and is typically used to train the dancers. There are 58 *Adavus* commonly used² in *Bharatanatyam* and each *Adavu* is synchronized with one of the 23 *Sollukattus*. Analysis of a *Sollukattu* is a challenging task because it may contain various sources of noise and there are several events (like full-beat, half-beat, and *bol*) in the signal to detect. The generation of the music itself may be imperfect due to the lack of skill of the beater or simple human error and fatigue. So we engage a combination of signal processing and speech recognition techniques for the tasks.

We start with a brief look into various approaches to similar problems in Sec. 2. We classify the events for a *Sollukattu* in Sec. 3 and present an ontological model. The problem is formally stated in Sec. 4 and the approach to solution is outlined. Sec. 5 presents the data set and annotation. A recognizer for *bols* is discussed in Sec. 6 along with the signature of audio signals. Sec. 7 introduces the signature of a *Sollukattu* and then presents a recognizer for *Sollukattus*. Tempo period is estimated in Sec. 8. Based on the analysis and outputs from the earlier sections, we present an algorithm to mark the beats (annotate) on a *Sollukattu* signal in Sec. 9. Finally, we conclude in Sec. 10.

2 Related Work & Approach of Analysis

Music is usually created by various instruments like idiophones (percussion instruments), membranophones (vibrating membranes), aerophones (wind instruments), or chordophones (stringed instruments). Often it is accompanied by human voice which may either function as an instrument, or render speech in melody and harmony to the underlying music, or both. Music usually has rhythm that defines its pattern in time and comprises pitch of high and low tones. Rhythm defines the way the musical sounds and silences are put together in a sequence and often has regular beats. When accompanied by speech-like vocal line (or song), music usually carries a lyrics composed of verses. While there exist several variations to these notions of music and multitude of more parameters (like dynamics, timbre) to define it; the above is a typical characterization of music used in research on acoustic musical signals. Consequently, research has been focused mainly in two areas: (1) Structural Analysis of Music (beat detection, tempo estimation, beat tracking etc.) and (2) Semantic Analysis of Lyrics (song retrieval, segmentation, labeling, and recognition, genre classification, transcription of lyrics, etc.). We take a brief look into these before putting our work into context.

For structural analysis of music, various algorithms for beat detection, tempo estimation, and beat tracking have been reported. Many of these, like [3], [5], and [6], work on a common framework where first the onset locations are extracted from a time-frequency or sub-band analysis of the signal by using a filter bank or *Fast Fourier Transform* (FFT), and then a periodicity estimation algorithm is employed to determine the rate at which these events occur. There are variants of this approach. For example, Peeters et al. [16] propose a probabilistic framework for estimation of beat and downbeat locations in an audio by considering the tempo period and meter as input. The variations notwithstanding, we observe that researchers mostly do not consider the vocal sound, if present in the music, for structural analysis.

Semantic analysis, on the other hand, is primarily undertaken for songs that may consist of musically relevant sounds by the human voice along with the instrumental sound. For example, Mesaros et al. [15] recognize phonemes and words in the audio to align textual lyrics and to retrieve songs, Cheng et al. [2] process lyrics for extracting semantically meaningful segments, Berenzweig et al. [1] locate singing voice segments in music using a speech recognition system, Goto et al. [8] design for speech completion and spotter interface in a background-music playback system, and Scheirer et al. [19] present large selection of signal-level features to discriminate regular speech from music. **Most of these use different speech processing techniques for analysis.**

We intend to perform detailed structural analysis of the *Sollukattu*³ signals to cater to the requirements of the dance. Interestingly, a *Sollukattu* uses human vocalizations in terms of *bols*⁴, which are speech-like signals, to accentuate the rhythm. Hence it calls for speech processing techniques for structural analysis. **Unlike most other work that use beat analysis for estimating music structure and speech recognition for music classification, we also use speech recognition for structural analysis (beat marking and** *Sollukattu* **recognition).**

²There are variations between schools – we follow *Kalakshetra*.

³The word '*sollukattu*' originates from the words *sollum* (syllables) and *kattu* (speaking). It literally means a rhythmic syllable. Here, we refer to the combined audio of instrumental beats and the vocalization as a *Sollukattu*.

⁴*Bol*, meaning *bolna* (*to speak*), is a mnemonic syllable to define *taalam*.

Since *Sollukattus* belong to *Carnatic Music*, we briefly refer to the related work in *Indian Hindustani & Carnatic Music*⁵ Structural analyses have been used by [11], [10], [23], and [9], to address the problem of estimating the meter of a musical piece. The two stage comb filter-based approach (originally proposed for double / triple meter estimation) is extended to septuple meter (such as 7/8 time-signature) in [9]. Its performance is evaluated on a sizable Indian music database. In [22], Sridhar and Geetha propose an algorithm to segment the instrumental and the vocal signals. The frequency components of the signal are determined on the voice signal and mapped onto the *swara*⁶ sequence. Srinivasamurthy et al. present an algorithm [23] using a beat similarity matrix and inter-onset interval histogram to automatically extract the sub-beat structure and the long-term periodicity of a musical piece. They achieve 79.3% accuracy on an annotated *Carnatic* music data set. There has, however, been no attempt to structurally analyze the music of ICD.

3 Sollukattu – The Audio of Adavus

Sollukattus follow rhythmic musical patterns, called Taalam⁷, created by combination of instrumental and vocal sounds to accompany *Bharatanatyam Adavu* performances. A repeated cycle of Taalam consists of λ number of equally spaced beats grouped into combinations of patterns. Time interval between any two beats is always equal and is called the *Tempo Period*. The specific way the beats are marked is determined by the *Taalam*. While different *Taalams* are used in *Bharatanatyam*, *Adi* ($\lambda = 8$ beats' pattern) and *Roopakam Taalam* ($\lambda = 6$) are most common. Finally, a *Taalam* is devoid of a physical unit of time and is acceptable as long as it is rhythmic in some unit. With a base time unit, however, *Bharatanatyam* deals with three speeds⁸ called *Kaalam* or *Tempo*.

In a *Sollukattu*, instrument and voice both follow in sync to create a pattern of beats consisting of: (1) *Instrumental Sub-stream* from instrumental strikes, and (2) *Vocal Sub-stream* from vocalizations or *bols*. In *Instrumental* and *Vocal Sub-streams* of a *Sollukattu*, beating and *bols* are created in sync by the *beater*. To analyze this musical structure we first identify events in it and then formulate a model for it.

3.1 Audio Events of *Sollukattus*

An *Event* denotes the occurrence of a *Causal Activity* in the audio stream as listed in Tab. 1. An event has:

- 1. Type: Type relates to the causal activity of an event.
- 2. *Time-stamp / range*: The time of occurrence of the causal activity of the event. This is elapsed time from the beginning of the stream and is marked by a function $\tau(.)$. Often a causal activity may spread over an interval $[\tau_s, \tau_e]$ which will be associated with the event.
- 3. Label: One or more optional labels may be attached to an event annotating details for the causal activity.
- 4. *ID*: Every instance of an event in a stream is distinguishable. These are sequentially numbered in the temporal order of their occurrence.

3.2 Ontological Model of *Sollukattus*

We present the ontology of a *Sollukattu* in Fig. 1 highlighting the taxonomy, the partonomy, and the major relationships in the musical structure. The concept classes are shown in ellipses and the instances are marked with rectangles (related by *isInstanceOf*).

Fig. 1(a) represents the relationships between various types of beats, strikes, and *bols* as discussed above. Using T as tempo period (1-beat to 1-beat gap), we then show the possible transitions (*nextBeatTransition* relation) between two consecutive 1-beat instances – *Beat_i* and *Beat_{i+1}*. The transition can be of any one of three kinds that either has no intervening $\frac{1}{2}$ -beat, or has one $\frac{1}{2}$ -beat (vertical bars), or has one $\frac{1}{2}$ -beat and one or two $\frac{1}{4}$ -beats (horizontal bars). It also marks the events and the time-stamps.

Fig. 1(b) shows that a *Sollukattu* is formed of a (has_a) sequence of $p \times \lambda$ number of beat-to-beat transitions by some specialization of nextBeatTransition where $p = 1, 2, 4, 6, 8, \cdots$. This defines the basic rhythmic structure in terms of its *Taalam*. We show the *Adi* ($\lambda = 8$) and *Roopakam* ($\lambda = 6$) *Taalam*s as specializations. A *Sollukattu* based

⁵Hindustani and Carnatic Music are two main sub-genres of Indian Classical Music. *Bharatanatyam* uses Carnatic Music.

⁶*Swara*, in Sanskrit, means a note in the successive steps of the octave.

⁷*Taalam* is the Indian system for organizing and playing metrical music.

⁸Kaalams or Tempos are – Base speed or Vilambitha Laya, Double (of base) speed or Madhya Laya, and Quadruple (of base) speed or Duritha Laya.

Event	Description	Label
α^{fb}	Full-beat ¹ or 1-beat or B with	bol^2 ,
	bol	downbeat ³ ,
		upbeat ⁴
α^{hb}	Half-beat ⁵ or $\frac{1}{2}$ -beat or HB	bol
	with bol	
α^{qb}	Quarter-beat ⁶ or $\frac{1}{4}$ -beat or QB	bol
	with <i>bol</i>	
α^{fn}	1-beat having no <i>bol</i>	upbeat, stick-beat ⁷ (\perp)
		stick-beat ⁷ (\perp)
β	<i>bol</i> is vocalized	bol

Table 1: List of Events of Sollukattus

1: A beat, often referred to as full-beat or 1-beat, is the basic unit of time – an instance on the timescale

- 2: *bols* accompany some beats $(1, \frac{1}{2}, \text{ or } \frac{1}{4})$
- 3: The first 1-beat of a bar
- 4: The last 1-beat in the previous bar which immediately precedes, and hence anticipates, the downbeat
- 5: A $\frac{1}{2}$ -beat is a soft strike at the middle of a 1-beat to 1-beat gap or tempo period
- 6: A $\frac{1}{4}$ -beat is a soft strike at the middle of a 1-beat to $\frac{1}{2}$ -beat or a $\frac{1}{2}$ -beat to 1-beat gap
- 7: Å stick-beat (\bot) has only beating and no *bol*

on Adi (Roopakam) Taalam, is called a 8-(6-) Recurrent Sollukattu. There are 23 Sollukattus in total. 6 of these – Kartati-Utsanga-Mandi-Sarikkal (KUMS), Tatta B & G, Tirmana A, B & C – are 6-Recurrent while the rest – Joining A, B & C, Kuditta Mettu, Kuditta Nattal A & B, Kuditta Tattal, Natta, Paikkal, Pakka, Sarika, Tatta A, C, D, E & F, Tei Tei Dhatta (TTD) – are 8-Recurrent. Tirmana A, B & C use p = 2 while others use p = 1.

4 Problem Statement & Solution Approach

Let S be the set of Sollukattus. The recording of a Sollukattu $s \in S$ is a discrete-time audio signal $f^s(t)$ defined as:

$$f^{s} \equiv f^{s}(t) \equiv \{f_{0}^{s}, f_{1}^{s}, \cdots, f_{n-1}^{s}\}$$
(1)

where $0 \le t \le T$, T is the duration of the signal, $f^s(t)$ is a sequence $\{f_i^s\}$ of sampled and quantized values, $n = T \times r$ is the number of samples, and r is the sampling rate.

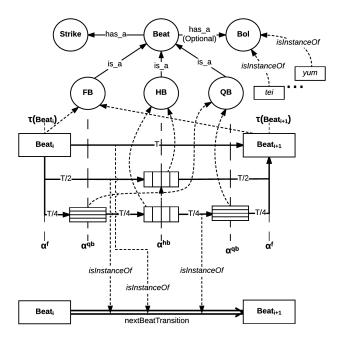
The sampling and quantization of audio is performed by the recorder at a rate of r = 44100 sample /sec. $\approx 22.7 \ \mu s = \delta_s$. Hence there is a time-stamp every δ_s sec. available on the audio packets of f^s . Thus we can mark f^s in time with δ_s sec. resolution. However, we deal with coarse-grained events like beats and *bols* that usually span over 100 ms.

Given an audio signal f^s , we want to solve for following:

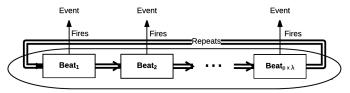
- 1. Recognize the Sollukattu s of f^s
- 2. Mark f^s with time-stamps of beats, beat information $(1, \frac{1}{2} \text{ or } \frac{1}{4})$ and associated *bols*

This, in turn, needs the solution of the following:

- 1. Recognize and build the sequence of *bols* in f^s (Sec. 6)
 - To detect bols (β events), we first segment f^s using silence intervals. The MFCC (Mel Frequency Cepstral Coefficients) features of segmented non-silent slices are used with Gaussian Mixture Model (GMM) to classify the bols. The signal f^s is then represented in terms of a string signature (called, Signal Signature) comprising the recognized bols.
- 2. Recognize the *Sollukattu s* of f^s (Sec. 7)



(a) Model of Beats, Bols and Transitions



(b) Model of *Sollukattu*

Figure 1: Event-Driven Ontological Model of Audio

- To recognize the *Sollukattus*, we build a dictionary of string signatures of *bols* (called, *Sollukattu Signature*) for every *Sollukattu*. We match the *Signal Signature* of f^s with the *Sollukattu Signatures* in the dictionary using an edit distance.
- 3. Estimate the tempo period T^s of s from f^s (Sec. 8)
 - We estimate the tempo period using two methods:
 - (a) Working directly with the signal f^s , we estimate the tempo period by Comb (resonating) filter
 - (b) We estimate the tempo period from the Longest Common Sub-string (LCS) between *Signal Signature* and *Sollukattu Signature*
- 4. Mark time-stamps and *bols* of beats in f^s (Sec. 9)
 - Beat Positions are a sequence of time-stamps τ_i, i ≥ 0 on f^s. For tempo period T^s of s, if there is a 1-beat (α^f event) at τ_i, we have τ_{i+1} τ_i ≈ T^s, ∀i. For a ½-beat (α^h event), τ_{i+1} τ_i ≈ T^s/2. In [13] we detect beats using detection of onsets in f^s and subsequent refinement of the set of detected onsets. This, however, works only for 1-beats.
 - We use the information of detected beats, detected *bols* and estimated tempo period to design an algorithm that traverses on *f*^s and marks various events, time-stamps and *bols* on the signal by exploiting the structural properties of a *Sollukattu*.

5 Data Set & Annotation

No data set for *Sollukattus* are available for training and testing purposes of the research. Hence, we had to create a data set by recording performances and then annotating them with the help of expert *Bharatanatyam* dancers. A part of the data set (SR1) has been published in *Audio Data (Sollukattu)* [12] for reference and use by researchers.

5.1 Data Set

We record 6 sets (Tab. 2) of 23 *Sollukattus* using a *Zoom H2N Portable Handy Recorder*. The first of the sets (SR1) was recorded for only a single bar (cycle) while others are done for 4 bars. Also, in SR1 and SR2, few *Sollukattus* are recorded multiple times. 162 *Sollukattu* files corresponding to recording sets SR1–SR6 (Tab. 2) have been recorded and subsequently annotated as follows.

Recording Set #	Beater #	# of <i>Sollukattu</i> s	# of Cycles	# of Recordings
SR1	Beater 1	23	1	30
SR2	Beater 1	23	4	40
SR3	Beater 1	23	4	23
SR4	Beater 1	23	4	23
SR5	Beater 2	23	4	23
SR6	Beater 3	23	4	23
Total				162

Table 2: Sollukattu Data Set as recorded

• In SR1 and SR2, a few Sollukattus are recorded multiple times

5.2 Annotation

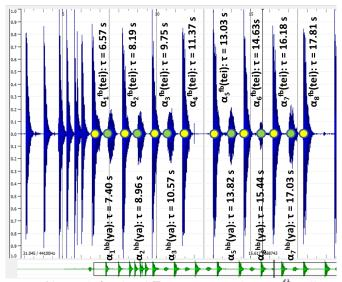
Annotation of a *Sollukattu* involves the following:

- 1. Identification the beats and marking them on the signal. Every beat should be marked with its time-stamp as a 1-, $\frac{1}{2}$ -, $\frac{1}{4}$ -, or stick beat.
- 2. Identification the *bols* and their associations with beats.
- 3. Marking parts of the signal that are silent.
- 4. Estimation of the tempo period.
- 5. Marking of the bars and determination of the number of beats in a bar.
- 6. Documentation of the annotations in Excel.

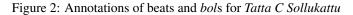
Typical annotations are illustrated in Tab. 3 and Fig. 2. We often write the *bols* of a *Sollukattu* as a sequence, grouping the *bols* of the same tempo period with [] brackets. Hence, for the *Tatta C Sollukattu* (Tab. 3), the *bol* sequence is: [*tei* ya][*tei* ya][*tei*

Event	Time	В	HB	Event	Time	В	HB
α_1^{fb} (tei)	6.57			α_5^{fb} (tei)	13.03	1.66	
$\alpha_1^{hb}(ya)$	7.40		0.83	$\alpha_5^{hb}(ya)$	13.82		0.79
α_2^{fb} (tei)	8.19	1.62		α_6^{fb} (tei)	14.63	1.60	
$\alpha_2^{hb}(ya)$	8.96		0.77	$\alpha_6^{hb}(ya)$	15.44		0.81
α_3^{fb} (tei)	9.75	1.56		α_7^{fb} (tei)	16.18	1.55	
$\alpha_3^{hb}(ya)$	10.57		0.82	$\alpha_7^{hb}(ya)$	17.03		0.85
α_4^{fb} (tei)	11.37	1.62		α_8^{fb} (tei)	17.81	1.63	

Table 3: Annotations of Tatta C Sollukattu (Fig. 2)



• No. of bars = 2, λ = 8 and T = 1.56 sec. 1-beats (α^{fb} , yellow) and $\frac{1}{2}$ -beats (α^{hb} , green) are highlighted with *bols* and time-stamps (Tab. 3).



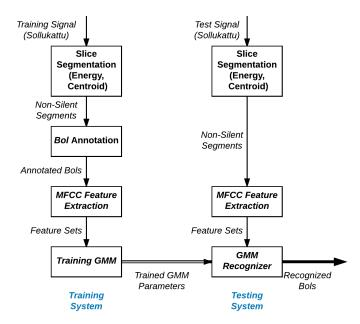


Figure 3: Overview of the Bol Recognition System

6 Bol Recognition

The *bol* recognition system is shown in Fig. 3. In order to train the system, we manually segment the audio signal of every *Sollukattu* by removing the silence parts (during annotation). This step generates a number of segmented signals of *bols* and *stick-beats*. We collect the segments from all *Sollukattu* signals in the training set and annotate every segment with the *bol* class. MFCC features are extracted for the *bol* classes and a GMM classifier is trained.

For testing, we segment the test *Sollukattu* audio signal (Sec. 6.1), extract MFCC features for every segment, and then recognize every *bol* using a GMM. Finally, we build a sequence of recognized *bols* into a signature (Sec. 6.2).

6.1 Segmentation of Audio Signal into Bol Segments

To segment $f^s \equiv f^s(t)$ into individual *bol* signals, we detect the silence periods in f^s (having value very close to zero) and segment it into a sequence of non-silent slices. A *bol* (or *stick-beat*) can only be a non-silent slice of signal. A non-silent slice $\hat{f}_i^s(t)$ is non-zero in the interval $\tau(\hat{f}_i^s(t)) = [\tau_{s_i}, \tau_{e_i}]$ and is (almost) zero elsewhere. It is defined as:

$$\begin{array}{rcl} \dot{f}_i^s(t) &=& 0, & 0 \leq t < \tau_{s_i} \\ &=& f^s(t), & \tau_{s_i} \leq t \leq \tau_e \\ &=& 0, & \tau_{e_i} < t \leq \mathcal{T} \end{array}$$

The signal f^s , approximated in terms of non-silent slices, is:

$$f^{s}(t) \approx \sum_{i=0}^{k^{s}-1} \hat{f}_{i}^{s}(t)$$
 (2)

where $\tau(\hat{f}_i^s(t)) = [\tau_{s_i}, \tau_{e_i}], \forall i, 0 \le i < k^s - 1, k^s$ is the number of non-silent slices in $f^s(t)$, and $0 \le \tau_{s_i} < \tau_{e_i} < \tau_{s_{i+1}} < \tau_{e_{i+1}} \le \mathcal{T}$. That is, the non-zero parts of the non-silent slices are non-overlapping. Typically, $k^s \gg \lambda^s$, number of 1-beats in a bar of *Sollukattu s*. Hence, the signal has lot more beats or events than a bar of a *Sollukattu s*. Ignoring the silence periods, $f^s(t)$ can be expressed by a sequence of slices as:

$$f^{s}(t) \approx \langle \hat{f}^{s}_{i}(t) | 0 \le i < k^{s} - 1 \rangle$$
(3)

Every $\hat{f}_i^s(t)$ represents a *bol* or *stick-beat*, that is, α^{fb} , α^{hb} , or α^{fn} events. To convert $f^s(t)$ into the sequence of nonsilent slices as above, we use the *signal energy* and the *spectral centroid* ([7]) of the audio signal for silence removal and segmentation because the energy of the mixed sound (voice and instrumental) is expected to be larger than the energy of the silent segments.

6.1.1 Segmentation by Silence Detection

We divide the signal $f^s(t)$ into overlapping short-term frames, each having a time window win = 0.090 sec., to compute the silence / non-silence periods. The overlap is taken as step = 0.010 sec. Thus the i^{th} frame has $N = win * \delta_s$ samples given by $x_i(n), n = 1, ..., N$ where $\delta_s = 44100 \sec^{-1}$ is the sampling rate. Signal energy (E_i) and spectral centroid (C_i) features are then calculated for every frame as (1) Signal Energy, $E_i = \sum_{n=1}^N x_i^2(n)/N$, and (2) Spectral Centroid, $C_i = (\sum_{n=1}^N (n+1)X_i(n))/(\sum_{n=1}^N X_i(n))$, where $X_i(n), n = 1, ..., N$ are the DFT coefficients of samples of the i^{th} frame.

The sequence of frames are now converted to sequence of feature values. We threshold based on feature values to remove the silence parts in the audio signal. The thresholds are computed in 3 steps: (1) Compute the histogram of the values in the feature sequence, (2) Detect the local maxima of the histograms, and (3) Let M_1 and M_2 be the positions of the first and second local maxima respectively. The threshold value is computed as $T = (W * M_1 + M_2)/(W + 1)$ where W is a weight to control the cut-off. This process is performed for both feature sequences, leading to two thresholds: T_E (energy) and T_C (spectral centroid). For the i^{th} frame, if either $E_i < T_E$ or $C_i < T_C$ holds, it is considered a part of the silent segment and marked accordingly. The sequence of the remaining frames form the non-silent segments $\hat{f}_i^s(t), 0 \le i < k^s$, each representing a *bol* or a *stick-beat*. For every segment $\hat{f}_i^s(t)$ we also mark the start and the end times $\tau(\hat{f}_i^s(t))$ from the frames involved in it. In Fig. 4, we illustrate the silence detection for an audio signal.

We use W = 0. As a number of *Sollukattus* have 1- as well as $\frac{1}{2}$ -beats, and as the beating is relatively weak for a $\frac{1}{2}$ -beat (though the vocalization is done with the same loudness), the two maxima M_1 and M_2 in the histograms correspond to the energy from 1- and $\frac{1}{2}$ -beats respectively. Hence the use of W > 0 removes part of the $\frac{1}{2}$ -beat and weakens the corresponding *bol* signal.

6.2 Signature of Audio Signal

Let G be a *bol recognizer* that takes a non-silent signal slice and recognizes the *bol*:

$$G : \mathcal{F} \to \mathcal{B} \cup \{\top\}$$
(4)

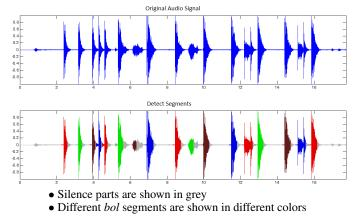


Figure 4: Silence Removal and Segmentation

where \mathcal{F} is a set of slices $\hat{f}_i^s(t)$, $0 \le i < k$, $k = |\mathcal{F}|$ is the number of slices in \mathcal{F} , \mathcal{B} is the set of *bols*, \top denotes Undefined / Unrecognized *bol* arising from *stick-beat* (or from some failed recognition). So a *bol* event $\hat{\beta}_i$ is recognized as:

$$G(\hat{f}_i^s(t)) = \hat{\beta}_i \in \mathcal{B} \cup \{\top\}$$

with *bol* event time interval $\tau(\hat{\beta}_i) = \tau(\hat{f}_i^s(t)) = [\tau_{s_i}, \tau_{e_i}]$. We use $\tau(\hat{\beta}_i) = \tau_{s_i}$ or $\tau(\hat{\beta}_i) = (\tau_{s_i} + \tau_{e_i})/2$ when we need one instant in place of an interval. Repeatedly using G (Eqn. 4) on every slice of an audio signal $f^s(t)$ (Eqn. 3), we get a sequence $\Gamma(f^s)$ of recognized *bols* for $f^s(t)$ as:

$$\Gamma(f^s) = \langle \hat{\beta}_i \mid 0 \le i < k, \hat{\beta}_i \in \mathcal{B} \rangle$$
(5)

 $\Gamma(f^s)$ is called the *Signal Signature* of $f^s(t)$. While building the sequence $\Gamma(f^s)$ we drop the unrecognized symbol, \top . We use $\Gamma(f^s)$ later for recognizing *Sollukattus*.

6.3 Bol Recognizer

To build G, we first construct a *Bol* vocabulary comprising all *bols* in \mathcal{B} , use MFCC features to represent every *bol* and engage *Gaussian Mixture Model* (GMM) as a recognizer.

6.3.1 Bol Vocabulary

The *bol* vocabulary, as identified by the experts, is given in Tab. 4. We also denote a class for *stick-beats* or \perp (no *bol*) to eliminate α^{fn} segments from the rest. We encode every class with a unique number (*Bol* Code) in Tab. 4.

6.3.2 Features of Bols

Since most segmented audio signals (with the exception of *stick-beats*) contain utterances, we use MFCC [17] features, common for speech recognition tasks, to represent them. For each of segmented *bol* signal $\hat{f}_i^s(t)$ we calculate 13 dimensional MFCC features using the algorithm in [4]. We also concatenate the dynamics features – 13 *delta* and 13 *delta-delta* (1st- and 2nd-order frame-to-frame difference) coefficients to get 39 features. Our choice is guided by the experimental results of [21] showing robustness of the extended features to background noise.

6.3.3 GMM Training

For recognition of *bols* from MFCC features we use GMM [18]. GMM parameters are estimated from training data using the iterative *Expectation-Maximization* (EM) algorithm.

As noted in Tab. 4, we have $n_b = 32$ Bol classes $C = \{C_1, \dots, C_{n_b}\}$. The GMM is trained using MFCC feature vectors of these classes. The parameters of the GMM for C_j are estimated from the training data set. We train the GMM with 80% of the bols from the total sample of each class and save the mean, variance (diagonal covariance) and weight for each vocab class C_j as the model for this class. We use M = 15 Gaussian components based on trials with a subset of data.

Bol	Bol	Trg.	Test	Bol	Bol	Trg.	Test
Class	Code	Data	Data	Class	Code	Data	Data
a	1	139	34	ka	17	155	38
da	2	93	19	ki	18	193	50
dha	3	100	26	ku	19	48	13
dhat	4	142	35	na	20	383	95
dhi	5	55	16	ri	21	44	9
dhin	6	324	81	ta	22	1212	306
dhit	7	1052	264	tak	23	138	35
ding	8	80	21	tam	24	484	121
e	9	142	35	tan	25	353	89
gadu	10	181	46	tat	26	1825	457
gin	11	93	23	tei	27	4060	1019
ha	12	447	112	tom	28	194	50
hat	13	171	42	tta	29	160	40
hi	14	154	37	ya	30	158	39
jag	15	22	8	yum	31	284	71
jham	16	32	11	Stick/⊥	32		
				(no bol)	or 99		

Table 4: Bol data from SR1-SR6 data sets for Bol classes

6.3.4 Recognition Test

We use remaining 20% data of each class to test the model. Given the Gaussian mixture parameters for each *bol* class, a test vector \mathbf{x} is assigned to the class C_j that maximizes $p(C_j|\mathbf{x})$. That is, $p(C_j|\mathbf{x}) > p(C_i|\mathbf{x}), \forall i, 1 \le i \le n_b$. We assume that each class has equal a priori probability $p(C_j) = 1/n_b$. Hence, maximizing $p(C_j|\mathbf{x})$ is equivalent to maximizing $p(\mathbf{x}|C_j)$ because: $p(C_j|\mathbf{x}) = p(\mathbf{x}|C_j)p(C_j) = p(\mathbf{x}|C_j)/n_b$.

As the occurrences of different *bols* in the *Sollukattus* are known, $p(C_j)$ s may be estimated from these distributions provided the distribution of the *Sollukattus* is known. We do not assume uniform distribution and choose to use $p(C_j) = 1/n_b$ for simplicity.

6.4 Results & Analysis

The distribution of *bols* in various classes and their partitions in training and test sets are shown in Tab. 4. We have performed the *bol* recognition for each of SR1 through SR6 data sets and also by taking all the data sets together. In each data set we use 80% of the data in each class for training and 20% for testing. The results are summarized in Tab. 5. Overall, **it was possible to achieve 85.13% accuracy in** *bol* **recognition.**

The confusion matrix for SR1-SR6 data set is shown in Tab. 6. From the confusion matrix we find that a group of *bols* '*ta*', '*tak*', '*tam*', '*tan*' are often mis-classified among themselves. This is due to the strong similarity of their sound.

	ta	tak	tam	tan	tat	tei	tom	tta	Tota
ta	32.4	15.4	13.1	0.3	6.9	0.0	0.3	14.1	306
tak	11.4	68.6	2.9	0.0	0.0	0.0	0.0	17.1	35
tam	9.1	0.0	86.0	0.0	0.0	0.8	0.0	0.0	121
tan	15.7	0.0	46.1	37.1	0.0	0.0	0.0	0.0	89
tat	0.4	2.2	0.0	0.0	88.4	0.0	0.7	1.8	457
tei	0.0	0.0	0.0	0.0	0.3	90.9	0.3	0.0	1019
tom	0.0	0.0	0.0	0.0	0.0	4.0	94.0	0.0	50
tta	0.0	5.0	0.0	0.0	0.0	0.0	0.0	95.0	40

Table 5:	Results	of Bol	recognition
----------	---------	--------	-------------

Data Set	Recognition Rate (%)	Data Set	Recognition Rate (%)
SR1	85.79	SR4	91.05
SR2	87.27	SR5	84.03
SR3	94.53	SR6	88.06
SR1-SR6	85.13		

Similar cases may also be found of 'ta' and 'tak' mis-classified as 'tta', 'ta' as 'ka', 'jham' as 'jag', and so on. To reduce mis-classifications and improve accuracy, we certainly need to improve training. For example, 'jham' has only

				Predic	ted Bo	l			
	Bol	Self	Error	Total	Bol	Self	Error	Total	
	a	58.8	(17.6, ta)	34	ka	92.1		38	
	da	84.2		19	ki	72.0		50	
	dha	84.6		26	ku	92.3		13	
	dhat	82.9		35	na	61.1	(11.6, tam)	95	
	dhi	56.3	(12.5, dhit),	16	ri	77.8	(11.1, dha),	9	
			(12.5, gin)				(11.1, ding)		
	dhin	87.7		81	ta	32.4	(11.4, ka),	306	
							(15.4 , tak),		
7							(13.1, tam), (14.1, tta)		
Actual Bol	dhit	87.9		264	tak	68.6		25	
[ma]	anit	87.9		204	так	08.0	(11.4, ta), (17.1, tta)	35	
Act	ding	90.5		21	tam	86.0	(17.1, tta)	121	
	e	91.4		35	tan	37.1	(15.7, ta),	89	
	c	91.4		35	lan	57.1	(13.7, ta), (46.1, tam)	09	
	gadu	100.0		46	tat	88.4	(1011, 1111)	457	
	gin	82.6		23	tei	90.9		1019	
	ha	88.4		112	tom	94.0		50	
	hat	90.5		42	tta	95.0		40	
	hi	78.4	(16.2, e)	37	va	87.2		39	
		87.5	(10.2, c) (12.5, tat)	8		100.0		71	
	jag				yum	100.0		/1	
	jham	54.5	(36.4, jag)	11					

Table 6: Confusion matrix for Bol recognition Predicted Bol

Results for SR1–SR6 data sets (Tab. 2). For test data (Tab. 4), the diagonal entries (in %) of the confusion matrix are shown as 'Self'. Entries with 10%+ error are shown under 'Error'. For example, for Bol = a, the diagonal entry is 58.8% and it is mis-classified as ta in 17.6% cases. 'Total' shows the number of symbols in the class

32 training samples and ends up with 54.5% accuracy. Interestingly, lack of training does not necessarily result in poor accuracy – '*jag*' attains 87.5% accuracy with only 22 training samples and '*ta*' ends up with 32.4% in spite of having 1212 training samples. In some cases, however, completely differently sounding *bols* are also mis-classified like '*ri*' as '*dha*'. This is due to error in segmentation by silence removal because they occur side-by-side in *Tirmana C Sollukattu*. It was observed that the following factors influence the accuracy of *bol* recognition:

- More similar sounding *bols* degrade performance. Distinctiveness of the sound of a *bol* helps better recognition.
- More training samples should improve performance.
- The context of a *bol* may have significant impact on the accuracy (due to the segmentation) particularly the time gap with the previous and next *bols*.

Using the *Bol* recognizer G as above, we construct the Signal Signature $\Gamma(f^s)$ of the *Sollukattu* signal f^s of s and recognize s.

7 Sollukattu Recognition

To recognize *Sollukattus* we associate a *Signature* with a *Sollukattu*. Let us define a *Sollukattu Sequence* $\Omega(s)$ of $s \in S$ as:

$$\Omega(s) = \langle \omega_i | \omega_i = (\alpha_i, \beta_i), \alpha_i \in A, \\ \beta_i \in \mathcal{B} \cup \{\bot\}, 0 \le i < n_e^s >$$

where A is the set of beat events, *i* denotes serial position of 1- or $\frac{1}{2}$ - or $\frac{1}{4}$ -beat in s, and n_e^s is the number of beat (α) events in s. If a beat does not have a *bol* (*stick-beat*), \perp is marked for the β event as a placeholder.

By now we know part of the α events (1-beats, α^f from beat detection in [13]), all the β events, and *Signal Signature* $\Gamma(f^{\hat{s}})$ (Sec. 6.2) of $f^{\hat{s}}$, where \hat{s} is the placeholder for the unknown *Sollukattu*. We also know the time-stamps of the events, that is, $\tau(\alpha)$ and $\tau(\beta)$. So we next define *Signatures of Sollukattus*.

7.1 Signature of Sollukattu

The Signature $\zeta(s)$ of a Sollukattu $s \in S$ is defined as:

$$\zeta(s) = <\beta_i \mid \beta_i \in \mathcal{B}, 0 \le i < \mathcal{K}^s > \tag{6}$$

by first dropping the α part of every ω in a *Sollukattu Sequence* $\Omega(s)$ and then dropping the *stick-beats* (\perp) . The signature, therefore, is a pure syntactic representation (string over set of *bols* \mathcal{B}) of a *Sollukattu* that preserves the sequencing but ignores the temporal arrangement. The length of the signature $|\zeta(s)| = \mathcal{K}^s$ denotes the number of *bols* $(\beta$ events) in a bar of *Sollukattu* s. For example, for *Natta Sollukattu*, the *bols* are as (in the notation of Sec. 5.2):

[tei yum][tat tat][tei yum][ta][tei yum][tat tat][tei yum][ta]

Ignoring the α part (1- or $\frac{1}{2}$ -beat information), we get:

 $\zeta(Natta) = tei - yum - tat - tei - yum - ta - tei - yum - tat - tat - tei - yum - ta.$

Similarly, for *Tirmana A*, the *bols* are as:

[ta][hat ta][jham][ta ri][ta][B][jham][tari][jag][ta ri][tei][B], where [B] is a beat without *bol*. After dropping the α , we get:

ta hat ta jham ta ri ta \perp jham tari jag ta ri tei \perp

Hence, after skipping the stick-beats, we get:

 $\zeta(Tirmana\;A) = ta - hat - ta - jham - ta - ri - ta - jham - tari - jag - ta - ri - tei$

All *Sollukattus*, with the exception of *Tatta B* and *Tatta E*, have distinct signatures. Hence we build a dictionary \mathcal{D} of *Sollukattu Signatures*. Once we recognize the *bols* in an audio stream f^s and form its *Signal Signature* $\Gamma(f^s)$ as the sequence of recognized *bols*, we attempt to recognize the corresponding *Sollukattu* by matching it against the signatures in \mathcal{D} .

7.2 Sollukattu Recognizer

Signature of the signal $\Gamma(f^{\hat{s}})$ and signatures of *Sollukattus* $\zeta(s)$ s are both strings defined over the same alphabet \mathcal{B} . However, they have different lengths. $|\Gamma(f^{\hat{s}})| = k^{\hat{s}}$ and $|\zeta(s)| = \mathcal{K}^s$, $s \in S$. Typically, the signal contains multiple cycles (bars) of the *Sollukattu* \hat{s} . Hence, often $k^{\hat{s}} \gg \mathcal{K}^s$. So every $\zeta(s)$ is repeated $\lceil k^{\hat{s}}/\mathcal{K}^s \rceil$ number of times and then $(\mathcal{K}^s - (k^{\hat{s}} \mod \mathcal{K}^s))$ symbols are truncated from the end to bring both signatures to the same length $k^{\hat{s}}$. $\zeta(s)$, so extended, is represented as $\zeta^*(s)$.

To recognize the *Sollukattu*, we use approximate string matching. For this we encode the *bols* in the strings using the encoding scheme given in Tab. 4. We then compute the *Best Match* between $\Gamma(f^{\hat{s}})$ and $\zeta^*(s), s \in S$ using *Levenshtein (Edit) Distance*, d_{Lev} .

7.2.1 Matching by Levenshtein (Edit) Distance

For two strings a and b, $d_{Lev}(a, b)$ is defined as $d_{Lev}(a, b : |a|, |b|)$ where, $d_{Lev}(a, b : i, j)$ is the distance between the first i characters of a and the first j characters of b given by:

$$d_{Lev}(a, b: i, j) = max(i, j), \text{ if } min(i, j) = 0$$

= $min\{d_{Lev}(a, b: i - 1, j) + 1, \text{ otherwise} d_{Lev}(a, b: i, j - 1) + 1, d_{Lev}(a, b: i - 1, j - 1) + cost(a_i, b_j)\}$

where $cost(a_i, b_j) = 0$ if $a_i = b_j$, and = 1, otherwise. d_{Lev} is computed assuming unit cost of insert, delete, and replace operations. We compute $d_{Lev}(\Gamma, \zeta^*(s)), \forall s \in S$ and find the minima. The *Sollukattu* of $\Gamma(f)$ is recognized as s if

$$d_{Lev}(\Gamma,\zeta(s)) = \min_{s' \in S} d_{Lev}(\Gamma,\zeta^*(s'))$$

7.3 Results & Analysis

The distance matrix for SR2 data set (Tab. 2) having 40 Sollukattu audio files is shown in Tab. 7.

We see that recognition fails for two Sollukattus:

Test	Self	Next min. distance or						
Sollukattu file	Dist.	all min. distances below the correct match						
Joining A	5	Tattal, 17						
Joining B	0	Joining C, 11						
Joining C	1	Tatta G, 14						
Kartari	50	Tirmana B, 160						
Utsanga	25	Nattal A, 21; Tatta F, 21; Nattal B, 22;						
Mandi 1	70	<i>Natta</i> , 24; <i>Tatta B / E</i> , 25; <i>Joining A</i> , 25						
Sarikkal 1	70 64	Natta, 292 Natta, 316; Tatta F, 316						
Sarikkal 2	29	Tirmana B, 72						
Kuditta Mettu 1	29	Sarika, 32						
Kuditta Mettu 1 Kuditta Mettu 2								
Kuditta Mettu 2 Kuditta Mettu 3	2	Sarika, 18 Sarika, 64						
Kuditta Nattal A1	7	Nattal B, 21						
Kuditta Nattal A1 Kuditta Nattal A2	29	Nattal B, 21 Nattal B, 35						
Kuditta Nattal A2 Kuditta Nattal B1	- 29	Nattal A, 21						
Kuditta Nattal B1 Kuditta Nattal B2	2	Nattal A, 18						
Kuditta Tattal 1	3	Paikkal, 120; TTD, 120						
Kuditta Tattal 1 Kuditta Tattal 2	4	TTD, 221						
Kuditta Tattal 2 Kuditta Tattal 3	0	Paikkal, 80; Pakka, 80; TTD, 80						
Kuditta Tattal 3 Kuditta Tattal 4	2	Paikkal, 41; TTD, 41						
Natta 1	2	Tatta F, 23						
Natta 1 Natta 2	33	Tatta F, 29						
Natta 2 Natta 3	11	Tatta F. 99						
Paikkal 1	27	Tatta F, 103						
Pakka 1	4	Tatta F, 61						
Pakka 2	4	Tatta F, 120						
Pakka 43	4	Tatta F, 32; Tatta G, 32; TTD, 32						
Sarika 1	5	Nattal A, 63						
Sarika 2	7	Nattal A, 13						
Tatta A	26	Tatta C, 27						
Tatta B	0	Tatta F, 9						
Tatta C	2	Tatta A, 12						
Tatta D	0	Tatta B / E, 11						
Tatta E	5	Tatta A, 20; Tatta F, 20						
Tatta F	1	Tatta B / E, 22						
Tatta G	1	KUMS, 19						
Tei Tei Dhatta 1	33	Pakka, 58						
Tei Tei Dhatta 2	20	Pakka, 36						
Tirmana A	25	Tattal, 44; TTD, 44						
Tirmana B	24	Tirmana C, 135						
Tirmana C	111	Tirmana B, 201						

 Table 7: Distance matrix of edit distance for SR2

• KUMS is Kartati Utsanga Mandi Sarikkal, Mettu is Kuditta Mettu, Nattal is Kuditta Nattal, Tattal is Kuditta Tattal and Tei Tei Dhatta is TTD

• Self Distance is the distance with the correct entry for the input *Sollukattu* in the dictionary. If it is the minimum (correct match), we show the next minimum for an estimate of discrimination of edit distance. If it is not the minimum (wrong match), we show all distances that are smaller than it.

• Some *Sollukattus* have multiple recorded files as shown with serial numbers. 40 files for 23 *Sollukattus* in SR2

 \bullet Two Sollukattus (shown in red, bold) are wrongly classified. Hence the accuracy is (40-2)/40=95% (Tab. 9)

• *Tatta B* and *Tatta E* have the same signature (differ only in *stick-beats*)

- Ut sanga_HB2.wav (KUMS) is mis-classified as Kuditta Nattal A. It may noted (Tab. 8(a)) that the key bol 'tan' of KUMS is repeatedly mis-classified, often as 'tam'. The other key bol 'gadu' is often missed. In contrast, 'tei' is getting recognized which does not exist in this Sollukattu. This results in a stronger similarity with and classification to Kuditta Nattal A.
- Natta_35678_HB2.wav (*Natta*) is mis-classified as *Tatta F*. The *bol 'yum'* of *Natta* is totally missing making it very close to the signature of *Tatta F* (Tab. 8(b)).

$\Gamma({\tt Utsanga}_{\tt HB2.wav})$														
hi	tam	gadu	tat	tat	na	tam	tat	tat	tei	ta	tam	tat	tei	
14	24	10	26	26	20	24	26	26	27	22	24	26	27	
	$\zeta(KUMS)$: [tan gadu] [tat tat] [dhin na] [tan gadu] [tat tat] [dhin na]													
tan	gadu	tat	tat	dhin	na	tan	gadu	tat	tat	dhin	na	tan	gadu	
25	10	26	26	06	20	25	10	26	26	06	20	25	10	
	ζ(Kuditta Nattal A): [tat] [tei] [tam] [B] [dhit] [tei] [tam] [B]													
tat	tei	tam	dhit	tei	tam	tat	tei	tam	dhit	tei	tam	tat	tei	• • •
26	27	24	07	27	24	26	27	24	07	27	24	26	27	•••
							(a)							
		4-4	4-1		(35678			/			4-	
	tat 26	tat 26	tei 27	ta	tei	tat	35678 tei	ta	tei	tat	tat 26	tei 27	ta 22	
	26	26	27	ta 22	tei 27	tat 26	35678	ta 22	tei 27	tat 26	26	27	22	•••
27 tei	26 ζ(Λ yum	26	27	ta 22	tei 27	tat 26	35678 tei 27 <i>[um] [t</i> tei	ta 22	tei 27	tat 26	26	27	22	
27 tei	26 ζ(Λ	26 latta):	27 [tei y	ta 22 um] [t	tei 27 tat tat]	tat 26 [<i>tei</i> y	35678 tei 27 zum] [t	ta 22 a] [tei	tei 27 yum]	tat 26	26 ut] [te	27 i yumj	22 [ta]	•••
tei 27 tei 27	26 ζ(<i>N</i> yum 31	26 <i>latta</i>): tat	27 [tei y tat 26	ta 22 <i>um] [t</i> tei 27 <i>utta F</i>)	tei 27 <i>(at tat)</i> yum 31 : [<i>tei</i>]	tat 26 / <i>[tei</i> y ta 22	35678 tei 27 <i>[tei</i> 27 [<i>tat</i>] [<i>t</i>	ta 22 a] [tei yum 31 fat] [te	tei 27 yum] tat 26	tat 26 [<i>tat ta</i> 26	26 <i>ut] [te</i> tei 27 <i>[B]</i>	27 <i>i yum</i> yum 31	22 [<i>ta</i>] ta	•••
27 tei	26 ζ(Λ yum	26 <i>latta</i>): tat	27 [tei y tat 26	ta 22 <i>um] [t</i> tei 27	tei 27 <i>tat tat]</i> yum 31	tat 26 / <i>[tei</i> y ta 22	235678 tei 27 <i>pum] [t</i> tei 27	ta 22 <i>a] [tei</i> yum 31	tei 27 yum] tat 26	tat 26 [<i>tat ta</i> 26	26 <i>at] [te</i> tei 27	27 <i>i yum</i> yum 31	22 [<i>ta</i>] ta	••••

Table 8: Error cases in Sollukattu recognition

Of the total 162 *Sollukattu* recordings, 8 were partially corrupted and could not be used. Of the remaining 154 files, 7 were mis-classified. So we achieve 95.45% accuracy in *Sollukattu* recognition (Tab. 9). Next we estimate the tempo period.

(b)

Data	No. of	No. Correctly	% Rate of	Mis-classification	Remarks
Set	Audio Files	Recognized	Recognition	File: Actual Sollukattu → Predicted Sollukattu	
SR1	30	29	96.67	Tirmana_1_HB1.wav: Tirmana $A \rightarrow$ Joining A	
SR2	40	38	95.00		Edit distance matrix shown in Tab. 7
				Utsanga_HB2.wav: KUMS \rightarrow Kuditta Nattal A	
SR3	20	19	95.00	Tatta_4_HB4.wav: Tatta C \rightarrow Tatta D	3 files were partially corrupted & skipped:
					Joining A, Kuditta Nattal A, KUMS
SR4	22	21	95.45	Tatta_4_HB4.wav: Tatta C \rightarrow Tatta D	1 file was partially corrupted & skipped:
					Tatta B
SR5	22	20	90.91	Tatta_12_MD1.wav: Tatta A \rightarrow Tatta D	1 file was partially corrupted & skipped:
				Tatta_4_MD1.wav: Tatta C \rightarrow Tatta A	Joining C
SR6	20	20	100.00		3 files were partially corrupted & skipped:
					Kuditta Tattal, KUMS, Tatta A
Total	154	147	95.45		

Table 9: Results of *Sollukattu* recognition

• Data Sets from Tab. 2. KUMS is Kartati Utsanga Mandi Sarikkal

8 Tempo Period Estimation

In an earlier paper [13] we reported the detection of 1-beats with their time-stamps. This approach can be used to compute the tempo period from the difference of time-stamps of two consecutive 1-beats. This difference should be identical for two consecutive 1-beats and be the same as T^s . An estimator may also be designed based on the time-stamps of detected *bols*. However, these strategies do not work well due to human errors in creating the signal and due to limitations of the detection algorithms. We outline the issues below:

- 1. The difference of time-stamp of two consecutive 1-beats vary (substantially at times) due to the human error in beating the stick or uttering the *bols* or both. Situation worsens when the *Sollukattu* has $\frac{1}{2}$ and $\frac{1}{4}$ -beats.
- 2. The segmentation of $f^{s}(t)$ by silence (Sec. 6.1) may have some errors. This propagates to the estimated time-stamp of the detected *bol*.

3. Many *Sollukattus* have $\frac{1}{2}$ -beats, some even have $\frac{1}{4}$ -beats. Due to the error in *bol* recognition, at times it may not be possible to correctly identify if a slice (and its time-stamp) corresponds to a 1-beat or a $\frac{1}{2}$ -beat. This may cause errors in time gaps.

We explore two approaches for estimation of tempo period:

- Estimation from the audio signal f^s using *Resonating / Comb Filter*
 - This operates at the low level, working directly with the signal
- Estimation using Longest Common Sub-string (LCS) between Signal signature and Sollukattu Signature
 - This operates at the high level, exploiting the structural information extracted so far

8.1 Estimation using Comb Filter

A comb filter is often used for tempo estimation and beat tracking in music signal processing ([20]). If a piece of music can be characterized as consisting of musical events which are often *on the beat*, then we may expect that signal processing methods such as comb filtering and auto-correlation to succeed in locating the beats.

To estimate the tempo period, we use the method in [20].

- 1. Frequency Filter-bank: First the audio signal f^s is passed through a bank of 3 filters corresponding to 3 typical bands; namely, vocal (0-900Hz), instrumental beating (900-2600Hz) and harmonics (2600-22100Hz). Output of each filter, in time domain, is processed through the following steps.
- 2. Envelop Extractor: The signal f^s has a range of frequencies in every band. However, we are interested only in the overall trend (the slow periodicity of the signal devoid of the fine changes at every frequency). And we expect this trend to be similar in every band. So we need to compute the envelop of the signal where only sudden changes in the signal can strongly manifest. Naturally, we need to filter the frequency-banded signals using low-pass filters. Hence, we first full-wave rectify the signals to reduce high-frequency content and restrict to the positive half of the envelope. We then convolve each signal by the right half of a *Hanning Window* for low-pass filtering. Much of this computation is performed in the frequency domain for ease of implementation and computational efficiency.
- 3. **Differentiator**: The envelop signal is next differentiated in time domain to manifest sudden changes in its amplitude.
- 4. **Half-wave Rectifier**: The differentiated signal is half-wave rectified to enhance the changes. Now the signal resembles a sequence of (imperfect) impulses. The temporal periodicity in these impulses indicate the tempo period. We intend to estimate that by combing.
- 5. **Resonant Filter-bank**: We construct a set of equi-spaced impulse trains having adjustable periodicity (spacing) for impulses. We expect that the periodicity of one of these impulse trains will match the periodicity of our sequence of impulses. So if we convolve the impulse train with our sequence, the resulting energy will maximize (*resonate*) when their periods match. We perform this in frequency domain with periodicity varying from 33 bpm (bpm_{min} = 33 \approx 1.8 sec.) to 75 bpm (bpm_{max} = 75 \approx 0.8 sec.) in unit steps. We convolve to compute the energy in each band. The bpm *p* corresponding to maximum sum of energy is taken to be the fundamental bpm of the audio signal. The tempo period is then computed as 60/*p* sec.

The results of tempo period estimation by this methods are shown in Tab. 10. We analyze in Sec. 8.3.

8.2 Estimation using LCS between Signatures

After recognizing the *Sollukattu s* for test signal f^s , we know the following:

- The Signal Signature Γ(f^s) has detected sequence of bols with time-stamps. Some bols in this sequence may be wrong, time-stamps may be erroneous, and bols may be at 1-beat or ¹/₂-beat positions (and we do not know which is at 1-beat and which is at ¹/₂-beat). So we cannot compute the tempo period (1-beat to 1-beat gap) directly from such a signature.
- The *Sollukattu Signature* $\zeta(s)$ having correct sequence of *bols*. We also know if these *bols* are at 1- or $\frac{1}{2}$ -beats positions. However, we do not know their time-stamps.

If the recognition of *bols* in $\Gamma(f^s)$ were all correct, we could just match it up with $\zeta^*(s)$ (Sec. 7.2) symbol by symbol to know the *bols* at 1-beat and then use their time-stamps to get the tempo period. This is not possible because

there will be wrong *bols* in $\Gamma(f^s)$. However, if we assume that most *bols* are correctly recognized in $\Gamma(f^s)$ (which is often the case), then we can expect long sub-strings of *bols* that are correct and match them against $\zeta(s)$. The longer the sub-string, better will be the quality of the match. Hence we look for longest common sub-string $\mathcal{L}(\Gamma, \zeta)$ between $\Gamma(f^s)$ and $\zeta(s)$. It is expected that such a sequence will be long enough to contain multiple 1-beats $(\alpha_i^f, 0 \le i < |\mathcal{L}(\Gamma, \zeta)|)$ that can now be correctly known for their time-stamps. Thus one can have a number of estimates $(T_{est}^i = \tau(\alpha_{i+1}^f) - \tau(\alpha_i^f), 0 < i \le |\mathcal{L}(\Gamma, \zeta)|)$ for the tempo period and choose their median as a robust estimator. Formally:

8.2.1 Longest Common Sub-strings (LCS)

Let a be a string of length |a| = n. $a_{i..j}$, $i \le j$ is a sub-string of a containing i^{th} to j^{th} symbols. For two strings a (|a| = n) and b (|b| = m) over the same alphabet, the length of the longest common suffix for all pairs of prefixes of the strings are defined by the following recursion:

$$LCS_{Suff}(a_{1..n}, b_{1..m}) = LCS_{Suff}(a_{1..n-1}, b_{1..m-1}) + 1, \text{ if } a_n = b_m = 0, \text{ otherwise}$$

 LCS_{Suff} can be computed efficiently using dynamic programming. The longest suffix strings may be constructed by tracing back on the updates of the DP tableau. The length of the longest common sub-strings (LCS) of a and b is the maximum of the lengths of the longest common suffixes:

$$LCS(a_{1\dots n}, b_{1\dots m}) = \max_{1 \le i \le n, 1 \le j \le m} LCS_{Suff}(a_{1\dots i}, b_{1\dots j})$$

There may be multiple suffixes having this maximum value. All of them are longest common sub-strings of *a* and *b*. Consider *Joining B*. Given $\zeta(Joining B)$:

ſ	dhit	dhit	tei									
	7	7	27	7	7	27	7	7	27	7	7	27
	В	HB	В	В	HB	В	В	HB	В	В	HB	B

and $\Gamma(f^{Joining B})$ for a sample audio:

the LCS and time-stamps are obtained as:

LCS, $\mathcal{L}(\Gamma, \zeta)$	07	07	27	07	07	27
α	B	HB	B	В	HB	В
$\tau(\alpha)$ in sec.	1.04	1.97	2.90	4.58	5.38	6.19
T_{est} in sec.	1.86		1.68	1.61		1.53
LCS, $\mathcal{L}(\Gamma, \zeta)$	07	07	27	07	07	27
α	B	HB	В	В	HB	В
$\tau(\alpha)$ in sec.	7.72	8.46	9.23	10.62	11.37	12.11
T_{est} in sec.	1.51		1.39	1.49		

Hence, the estimated tempo period is the median of row T_{est} , that is, 1.53 sec. The annotated time for this is 1.52 sec.

8.3 Results & Analysis

8.3.1 By Comb filter

The estimation of tempo period by Comb filter has been tested with SR1 data set (Tab. 2). The result is given in Tab. 10. All tempo periods have been accurately estimated with the sole exception of *Joining B Sollukattu*. So we could achieve 96.67% accuracy in estimation of tempo period by Comb filter.

The tempo period of *Joining B* has been estimated as 0.72 sec. while it actually is 1.52 sec., that is, almost the double. Checking the signal (Fig. 5) we find that in this case the $\frac{1}{2}$ -beats have same energy as the 1-beat. Hence, there are equal peaks at $\frac{1}{2}$ -beats as well and the fundamental bpm has been computed based on the number of $\frac{1}{2}$ - and 1-beats instead of just the 1-beats. Such errors, however, may be easily corrected once the *Sollukattu* has been recognized and $\frac{1}{2}$ -beats are known.

		Estimation Methods					
		Comb	Filter	L			
Sollukattu Actual		Est.	Abs.	Est.	Abs.		
Name	Tempo	Tempo	Error	Tempo	Error		
Joining A	1.18	1.15	0.03	1.22	0.04		
Joining B	1.52	0.80	0.72	1.53	0.01		
Joining C	1.17	1.15	0.02	1.17	0.00		
Kartari Utsanga	1.07	1.02	0.05	1.11	0.04		
Mandi Sarikkal	1.00	1.09	0.09	1.05	0.05		
Kuditta Mettu 1	1.16	1.15	0.01	1.16	0.00		
Kuditta Mettu 2	1.16	1.07	0.09	1.08	0.08		
Kuditta Nattal A	0.99	0.98	0.01	1.05	0.06		
Kuditta Nattal B	1.30	1.30	0.00	1.31	0.01		
Kuditta Tattal 1	1.21	1.20	0.01	1.22	0.01		
Kuditta Tattal 2	1.21	1.15	0.06	1.13	0.08		
Kuditta Tattal 3	1.21	1.09	0.12	1.10	0.11		
Kuditta Tattal 4	1.21	1.18	0.03	1.15	0.06		
Natta 1	1.39	1.40	0.01	1.38	0.01		
Natta 2	1.39	1.36	0.03	1.36	0.03		
Paikkal	1.58	1.58	0.00	1.55	0.03		
Pakka 1	1.21	1.20	0.01	1.21	0.00		
Pakka 2	1.21	1.15	0.06	1.14	0.07		
Sarika	0.93	0.92	0.01	0.90	0.03		
Tatta A	1.51	1.50	0.01	1.52	0.01		
Tatta B	1.36	1.33	0.03	1.35	0.01		
Tatta C	1.56	1.58	0.02	1.55	0.01		
Tatta D	1.35	1.36	0.01	1.34	0.01		
Tatta E	1.17	1.18	0.01	1.20	0.03		
Tatta F	1.21	1.20	0.01	1.25	0.04		
Tatta G	1.41	1.30	0.11	1.32	0.09		
Tei Tei Dhatta	1.41	1.40	0.01	1.41	0.00		
Tirmana A	1.23	1.22	0.01	fail	fail		
Tirmana B	1.22	1.18	0.04	1.21	0.01		
Tirmana C	1.46	1.36	0.10	1.35	0.11		

Table 10: Results of tempo estimation from *Bols*

• Results for SR1 data set (Tab. 2). Multiple samples from a *Sollukattu* are serially numbered

• Tempo period for 29 out of 30 sample signals are correctly estimated by each method. Errors in estimation are highlighted

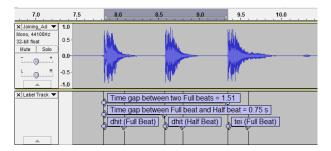


Figure 5: Signal of Joining B Sollukattu

8.3.2 By LCS

The estimation of tempo period by LCS has also been tested with SR1 data set (Tab. 2). The result is given in Tab. 10. We find that this method is as accurate as the Comb filter based method and we achieve 96.67% accuracy in estimation of tempo period by LCS.

This algorithm, however, fails for *Tirmana A*. Due to error in *bol* recognition, the LCS in this case contains only one 1-beat. Hence the tempo period cannot be computed.

We use the tempo period detected by LCS method for beat marking. Comb filter based tempo period is used when the LCS based method fails.

9 Beat Marking

Now we are ready to mark the beats (α events) on the audio signal $f^s(t)$. This would involve the following:

- 1. Mark time-stamps on $f^{s}(t)$ that are beats.
- 2. Annotate every such marking as a 1-beat (α^{fb}) , $\frac{1}{2}$ -beat (α^{hb}) , or stick-beat (α^{fn}) . Note that $\frac{1}{4}$ -beats (α^{qb}) are not considered.
- 3. For a 1- (α^{fb}) or a $\frac{1}{2}$ -beat (α^{hb}) , annotate the *bol* symbol.

With this it would be possible to automatically generate audio annotations as shown in Fig. 2.

For this task we use the following information as extracted:

- 1. Detected Beats: Array (DB) of 1-beats extracted using onset (as in [13]). Each beat has a time-stamp.
- 2. *Signal Signature*: Array (SS) of *bols* extracted through *bol* recognition (Sec. 6.2, 6.3). Each *bol* has an associated time-interval (from the non-silent slice).
- 3. Estimated tempo period T (Sec. 8).

In addition, we classify non-silent slices $\hat{f}_i^s(t)$, $0 \le i < k^s - 1$ (Eqn. 3) of the *bols* as having *high* or *low* energy. We calculate energy of every slice as in Sec. 6.1.1 and cluster the values by k-means clustering with k = 2. The energy class ϵ (*high* or *low*) is then marked on *Signal Signature* array SS.

To mark and annotate $f^{s}(t)$, we note the following structural properties of a *Sollukattu*:

- 1. The time gap between consecutive 1-beats should approximately match the tempo period T.
 - We use a wider period wide(T) = [T 0.25, T + 0.4] for a beat-to-beat gap.
- 2. A bol always occurs with a beat. Hence its offset from the previous 1-beat should
 - approximately match the tempo period (wide(T)) if it occurs with a 1-beat, or
 - be less than the tempo period if it occurs with a $\frac{1}{2}$ -beat
- 3. A 1-beat with *bol* has higher energy than a stick-beat.
 - This may help filter wrongly detected *bols* (from stick-beats) from being marked as a 1-beat.
- 4. There should be a 1-beat at the approximate periodicity of the tempo period.
 - If there is a long gap between 1-beats, say, more than $long_gap(T) = 2 * T 0.25$; a beat must have been missed and should be assumed.

Using DB, SS, and T as input, we compute the beat marking information as an array MB in Algorithm 1. MB carries the information of every beat type (1-, $\frac{1}{2}$ - or stick), the associated time interval and the *bol*, if any. The algorithm follows the structural properties stated above to compute MB.

9.1 Results and Analysis

We show examples of beat marking for samples of *Joining A* and *Joining B Sollukattus* in Tab. 11. For *Joining A*, the beats are correctly marked in the presence of stick-beat. For *Joining B*, 1- and $\frac{1}{2}$ -beats are correctly marked. We also illustrate a case of *Sarika Sollukattu* in Tab. 12. Here the annotation has 32 beats and the beat marking algorithm could mark only 26 beats. However, the correct match occurred only for 23 beats as in 3 cases a *bol* was falsely detected from a stick-beat in the input. This is partly due to segmentation error (hence the beat gets positioned as a $\frac{1}{2}$ -beat) and partly due to GMM error. Interestingly, there are 9 cases where the *bol* 'tei' is correctly recognized, but the beat still could not be marked as the energy of the slices of 'tei' are very low. But they have correct positions due to correct recognition of *bol*. Hence these get marked as stick-beats and cause lower accuracy.

To check for the overall accuracy of beat marking, we compare it against the annotations of beat information, timestamp, and *bol* for SR1 data set (Tab. 2). Consider an audio signal $f^s(t)$. Let $b \in MB$ be a marked beat where $b = [\tau_s, \tau_e, \beta(bol), \alpha], \alpha \in \{\alpha^{fb}, \alpha^{hb}, \alpha^{fn}\}$, and *MB* is computed from $f^s(t)$ by Algorithm 1. Also, let $a \in AB$ be a beat in the annotation *AB* of $f^s(t)$ and is represented in the same way. Now we compute the match between *MB* and *AB* based on three parameters:

1. Time Match: $b \in MB$ matches $a \in AB$ if they overlap in time. That is, $[b.\tau_s, b.\tau_e] \cap [a.\tau_s, a.\tau_e] \neq \phi$. If u out of |AB| beats match, we have u/|AB| * 100% time match.

Algorithm 1 : Beat Marking

1: Inputs:

- 2: DB = Array of time-stamps of 1-beats detected by onset
- 3: SS = Signal Signature (Sec. 6.2) as an array. Each element is a quadruple comprising [Bol β , Energy $\epsilon(\beta)$, Start time $\tau_s(\beta)$, End time $\tau_e(\beta)$]. Energy has values high or low.
- 4: T = Tempo Period as estimated in Sec. 8
- 5: Output:
- 6: MB = Sequence of marked beats as an array. Each element is a quadruple comprising [Bol β , Start time $\tau_s(\beta)$, End time $\tau_e(\beta)$, Beat Info]. Beat Info is an audio event one of α^{fb} , α^{hb} , α^{fn} .
- 7: Steps:
- 8: /* Computation of OB = Binary array of overlapped beats. OB(i) is set to true if there exists a beat b with time $\tau(b) \in DB$ such that $\tau(b)$ lies within $[SS(i).\tau_s(\beta), SS(i).\tau_e(\beta)]$. That is, the i^{th} bol $SS(i).\beta$ overlaps with a beat from onset. Otherwise, it is set to false. */
- 9: $p \leftarrow 1$;

10: while p < length(SS) do /* Initialize OB to false */ $OB \leftarrow false;$ 11: 12: end while 13: $p \leftarrow 1; q \leftarrow 1;$ 14: while ((p < length(SS)) & (q < length(DB))) do if $(\tilde{D}B(p) < SS(q).\tau_s)$ then 15: 16: $p \gets p+1;$ 17: else if $(DB(p) < SS(q).\tau_e)$ then 18: $OB \leftarrow true; q \leftarrow q + 1; /*$ Beat overlapped with bol */ 19: else 20: $OB \leftarrow false; q \leftarrow q + 1; /*$ No beat overlaps with *bol* */ 21: end if 22: end while 23: /* Mark the beats */ 24: $i \leftarrow 1$; $j \leftarrow 1$; /*i indexes input SS and j indexes output MB */ 25: $MB(1) \leftarrow [SS(1).\beta, SS(1).\tau_s, SS(1).\tau_e, \alpha^{fb}];$ /* Downbeat */ 26: /* Time-stamp of the last 1-beat as marked */ 27: $last_beat \leftarrow SS(1).\tau_s;$ 28: while i < length(SS) do 29: /* wide(T) = [T - 0.25, T + 0.4] */30: if $(SS(i+1).\tau_s - last_beat)$ is within wide(T) then 31: if $(SS(i+1)) \epsilon = high)$ then /* 1-beat */ $MB(j+1) \leftarrow$ 32: 33: $[SS(i+1).\beta, SS(i+1).\tau_s, SS(i+1).\tau_e, \alpha^{fb}];$ else if $((SS(i+1), \epsilon = low) \& (OB(i+1) = true))$ then 34: /* Stick-beat, \perp */ 35: $MB(j+1) \leftarrow$ $[\bot, SS(i+1).\tau_s, SS(i+1).\tau_e, \alpha^{fn}];$ 36: else /* Error – undefined beat, \top */ 37: 38: $MB(j+1) \leftarrow [SS(i+1).\beta, SS(i+1).\tau_s, SS(i+1).\tau_e, \top];$ 39: end if 40: $last_beat \leftarrow SS(i+1).\tau_s; i \leftarrow i+1; j \leftarrow j+1;$ 41: /* $\frac{1}{2}$ -beat; No update to *last_beat* */ else if $(SS(i+1).\tau_s - last_beat) < T$ then 42: $MB(i+1) \leftarrow [SS(i+1).\beta, SS(i+1).\tau_s, SS(i+1).\tau_e, \alpha^{hb}];$ 43: $i \leftarrow i + 1; j \leftarrow j + 1;$ 44: $/* long_gap(T) = 2 * T - 0.25 */$ 45: 46: else if $(SS(i+1), \tau_s - last_beat) > long_gap(T)$ then /* No beat in a long gap between $SS(i).\tau_s$ & $SS(i+1).\tau_s$ */ 47: 48: /* Stick-beat, \perp forced */ $MB(j+1) \leftarrow [\bot, last_beat + T, last_beat + T + 0.5, \alpha^{fn}];$ 49: 50: $last_beat \leftarrow last_beat + T; j \leftarrow j + 1;$ 51: end if 52: end while

Joining A Sollukattu				Joining B Sollukattu					
Start	End	bol	Beat	Start	End	bol	Beat		
Time	Time		Info	Time	Time		Info		
(sec.)	(sec.)			(sec.)	(sec.)				
4.36	4.72	tat	В	1.04	1.39	dhit	В		
5.63	6.00	dhit	В	1.97	2.32	dhit	HB		
6.85	7.41	ta	В	2.90	3.26	tei	В		
9.17	9.52	tat	В	4.58	4.91	dhit	В		
10.34	10.70	dhit	В	5.38	5.73	dhit	HB		
11.50	12.01	ta	В	6.19	6.53	tei	В		
				7.72	8.04	dhit	В		
				8.46	8.79	dhit	HB		
				9.23	9.56	tei	В		
				10.62	10.95	dhit	В		
				11.37	11.7	dhit	HB		
				12.11	12.46	tei	В		

 Table 11: Beat marking on Joining A & B Sollukattus

- 2. **bol Match**: If $b \in MB$ matches $a \in AB$ in time, we check if their **bols** agree. That is, $b.\beta(bol) = a.\beta(bol)$. If v out of |AB| bols match, we have v/|AB| * 100% bol match.
- 3. Event / Beat Info Match: If $b \in MB$ matches $a \in AB$ in time, we check if their events match. That is, $b.\alpha = a.\alpha$. If w out of |AB| events match, we have w/|AB| * 100% event match.

In Tab. 13, we have computed the matches in two sets – first using only 1-beats and then using 1- as well as $\frac{1}{2}$ -beats. These have been done for SR1 data set. Using 1-beats we achieve 94.46%, 91.83%, and 90.72% accuracy for time, *bol*, and event matches respectively. Using 1- as well as $\frac{1}{2}$ -beats, however, the accuracy drops by 5%–10% to 88.17%, 81.88%, and 84.75% respectively. This drop is due to less robust estimation of the time-stamps of $\frac{1}{2}$ -beats.

10 Conclusions

In this paper, we first detect the 1-beats from the onset envelope of the signal by using algorithms from [13]. We then apply speech processing techniques for *Sollukattu* recognition as it is a mixture of vocal and instrumental music. We also estimate the tempo period from the signal and generate a complete annotation of the audio signal by beat marking. We achieve 85% accuracy in *bol* recognition, 95% in *Sollukattu* recognition, 96% in tempo period estimation, and over 90% in beat marking. The proposed scheme offers a simple but effective approach to fully structurally analyze the music of an Indian Classical Dance form.

The algorithms developed in this paper can be used in many applications including:

- Automatic Audio Annotation: Our algorithm generates automatic annotation of *Bharatanatyam Adavu* from the accompanying audio. The audio events are detected and specified at multiple levels of granularity (Tab. 11).
- **Dance Video Segmentation**: Dance video segmentation is a challenging task. The researchers often do not attempt the problem and develop their video solutions on the pre-segmented data. The algorithms developed here can help to segments the video based on the inherent structure of the *Adavus*, as they are driven by the music. We use these annotations for video segmentation in [13] and *Adavu* recognition in [14].
- New Sollukattu Annotation: The algorithms work on dictionary based speech recognition. Hence, new *Sollukattus* can be recognized by just adding *bols* in the dictionary and training appropriately.

Acknowledgment

The work of the first author is supported by TCS Research Scholar Program of Tata Consultancy Services of India.

Annotation of Beats			Marking of Beats]	
Start	End	bol	Beat			bol		Remarks
Time	Time		Info	Time	Time		Info	
(sec.)	(sec.)			(sec.)	(sec.)			
1.94	2.45	tei	B	1.81	2.17	tei	B	Match
2.90	3.37	a	В	2.80	3.22	a	B	Match
3.93	4.39	tei	В					No ^a 'tei'
4.91	5.33	e	В	4.79	5.17	e	В	Match
5.86	6.35	tei	В	5.75	6.15	tei	В	Match
6.82	7.31	a	В	6.74	7.14	a	В	Match
7.80	8.26	tei	В					No ^a 'tei'
				7.23	7.43	tat	HB	HB^{b} 'tat'
8.74	9.17	e	В	8.63	9.00	e	В	Match
9.68	10.20	tei	В	9.59	9.96	tei	В	Match
10.64	11.07	a	В	10.54	10.93	a	В	Match
11.48	11.91	tei	В					No ^a 'tei'
				10.97	11.26	tat	HB	HB^{b} 'tat'
12.37	12.79	e	В	12.25	12.61	e	B	Match
13.30	13.75	tei	В					No ^a 'tei'
14.19	14.62	a	В	14.07	14.46	a	В	Match
15.14	15.59	tei	В					No ^a 'tei'
16.00	16.49	e	В	15.90	16.25	e	В	Match
16.95	17.37	tei	В	16.84	17.24	tei	В	Match
17.93	18.33	a	В	17.78	18.16	a	В	Match
18.86	19.24	tei	В					No ^a 'tei'
19.77	20.18	e	В	19.65	20.01	e	В	Match
20.64	21.11	tei	В	20.54	20.92	tei	В	Match
21.52	21.96	a	В	21.44	21.85	а	В	Match
22.43	22.84	tei	В					No ^a 'tei'
23.26	23.68	e	В	23.17	23.51	e	В	Match
24.17	24.61	tei	В	24.05	24.44	tei	В	Match
25.02	25.46	a	В	24.92	25.32	а	В	Match
25.90	26.32	tei	В					No ^a 'tei'
				25.34	25.60	na	HB	HB ^c 'na'
26.74	27.16	e	B	26.63	27.00	e	В	Match
27.65	28.17	tei	В	27.53	27.93	tei	В	Match
28.60	29.22	a	В	28.48	28.86	a	В	Match
29.52	29.97	tei	В					No ^a 'tei'
30.41	30.83	e	В	30.30	30.64	e	В	Match

Table 12: Beat marking on *Sarika Sollukattu*

• Every correct match of time, *bol* & event is marked 'Match'

• ^{*a*}: 'tei' is correctly detected but marked as stickbeat due to very low energy of the 'tei' slice and hence skipped

• $b^{:}$: 'tat' is wrongly detected (from \perp) and marked as HB

 \bullet $^c:$ 'na' is wrongly detected (from $\bot)$ and marked as HB

• # of beats in annotation = 32. # correctly matched = 23. Accuracy = 71.88%

References

- [1] Adam L Berenzweig and Daniel PW Ellis. Locating singing voice segments within music signals. In *Applications of Signal Processing to Audio and Acoustics, 2001 IEEE Workshop on the*, pages 119–122. IEEE, 2001.
- [2] Heng-Tze Cheng, Yi-Hsuan Yang, Yu-Ching Lin, and Homer H Chen. Multimodal structure segmentation and analysis of music using audio and textual information. In *Circuits and Systems*, 2009. ISCAS 2009. IEEE International Symposium on, pages 1677–1680. IEEE, 2009.
- [3] Matthew EP Davies and Mark D Plumbley. Context-dependent beat tracking of musical audio. IEEE Transactions on Audio,

	Percentage of Match in Beat Marking							
	F	or 1-bea	ts	For 1- & $\frac{1}{2}$ -beats				
Sollakattu	Time Bol Event		Time	Bol	Event			
Joining A	100.00	100.00	100.00	100.00	100.00	100.00		
Joining B	100.00	100.00	100.00	100.00	100.00	100.00		
Joining C	100.00	100.00	100.00	100.00	100.00	100.00		
Kartari Utsanga	66.67	66.67	66.67	60.42	37.50	45.83		
Mandi Sarikkal	89.58	77.08	35.42	60.42	44.79	37.50		
Kuditta Mettu 1	100.00	100.00	100.00	100.00	100.00	100.00		
Kuditta Mettu 2	100.00	100.00	100.00	100.00	100.00	100.00		
Kuditta Nattal A	54.17	54.17	54.17	54.17	54.17	54.17		
Kuditta Nattal B	81.25	81.25	81.25	87.50	87.50	87.50		
Kuditta Tattal 1	100.00	100.00	100.00	100.00	100.00	100.00		
Kuditta Tattal 2	100.00	97.50	100.00	100.00	97.50	100.00		
Kuditta Tattal 3	100.00	100.00	100.00	100.00	100.00	100.00		
Kuditta Tattal 4	100.00	87.50	100.00	100.00	87.50	100.00		
Natta 1	100.00	100.00	100.00	96.43	96.43	96.43		
Natta 2	100.00	100.00	100.00	100.00	100.00	100.00		
Paikkal	100.00	100.00	100.00	75.00	75.00	75.00		
Pakka 1	100.00	100.00	100.00	100.00	100.00	100.00		
Pakka 2	98.44	98.44	98.44	98.44	98.44	98.44		
Sarika	71.88	71.88	71.88	71.88	71.88	71.88		
Tatta A	100.00	100.00	100.00	100.00	75.00	100.00		
Tatta B	100.00	100.00	100.00	100.00	100.00	100.00		
Tatta C	100.00	100.00	100.00	100.00	100.00	100.00		
Tatta D	100.00	100.00	100.00	100.00	100.00	100.00		
Tatta E	100.00	91.67	100.00	100.00	91.67	100.00		
Tatta F	100.00	92.86	100.00	100.00	92.86	100.00		
Tatta G	100.00	100.00	100.00	100.00	100.00	100.00		
Tei Tei Dhatta	100.00	100.00	100.00	56.25	53.13	53.13		
Tirmana A	100.00	60.00	100.00	78.57	42.86	78.57		
Tirmana B	95.83	95.83	95.83	97.62	92.86	97.62		
Tirmana C	91.67	79.17	87.50	92.50	52.50	87.50		
Cumulative	94.46	91.83	90.72	88.17	81.88	84.75		

• Results for SR1 data set (Tab. 2)

• Multiple samples from the same Sollukattu are serially numbered

Speech, and Language Processing, 15(3):1009-1020, 2007.

- [4] Steven Davis and Paul Mermelstein. Comparison of parametric representations for monosyllabic word recognition in continuously spoken sentences. *IEEE transactions on acoustics, speech, and signal processing*, 28(4):357–366, 1980.
- [5] Simon Dixon. Evaluation of the audio beat tracking system beatroot. Journal of New Music Research, 36(1):39–50, 2007.
- [6] Daniel PW Ellis. Beat Tracking by Dynamic Programming. Journal of New Music Research, 36(1):51-60, 2007.
- [7] Theodoros Giannakopoulos. Study and application of acoustic information for the detection of harmful content, and fusion with visual information. *Department of Informatics and Telecommunications, vol. PhD. University of Athens, Greece*, 2009.
- [8] Masataka Goto, Katunobu Itou, Koji Kitayama, and Tetsunori Kobayashi. Speech-recognition interfaces for music information retrieval: 'speech completion' and 'speech spotter'. In *ISMIR*, 2004.
- [9] Sankalp Gulati, Vishweshwara Rao, and Preeti Rao. Meter detection from audio for indian music. In *Speech, Sound and Music Processing: Embracing Research in India*, pages 34–43. Springer, 2012.
- [10] Anssi Klapuri et al. Musical meter estimation and music transcription. In *Cambridge Music Processing Colloquium*, pages 40–45. Citeseer, 2003.
- [11] Anssi P Klapuri, Antti J Eronen, and Jaakko T Astola. Analysis of the meter of acoustic musical signals. *IEEE Transactions on Audio, Speech, and Language Processing*, 14(1):342–355, 2006.
- [12] Tanwi Mallick, Himadri Bhuyan, Partha Pratim Das, and Arun Kumar Majumdar. Annotated Bharatanatyam Audio Data Set: http://hci.cse.iitkgp.ac.in/Audio%20Data.html, 2017.
- [13] Tanwi Mallick, Partha Pratim Das, and Arun Kumar Majumdar. Characterization, Detection, and Synchronization of Audio-Video Events in *Bharatanatyam Adavus*. In *Digital Heritage*. Springer, 2017.

- [14] Tanwi Mallick, Partha Pratim Das, and Arun Kumar Majumdar. Posture and Sequence Recognition for *Bharatanatyam* Dance Performances. *IEEE Transactions on Multimedia*, Under Review.
- [15] Annamaria Mesaros and Tuomas Virtanen. Automatic recognition of lyrics in singing. EURASIP Journal on Audio, Speech, and Music Processing, 2010(1):546047, 2010.
- [16] Geoffroy Peeters and Helene Papadopoulos. Simultaneous beat and downbeat-tracking using a probabilistic framework: Theory and large-scale evaluation. *IEEE Transactions on Audio, Speech, and Language Processing*, 19(6):1754–1769, 2011.
- [17] Lawrence R. Rabiner and Ronald W. Schafer. Introduction to Digital Speech Processing (Foundations and Trends in Signal Processing). now the essence of knowledge, 2007.
- [18] Douglas Reynolds. Gaussian mixture models. Encyclopedia of biometrics, pages 827-832, 2015.
- [19] Eric Scheirer and Malcolm Slaney. Construction and evaluation of a robust multifeature speech/music discriminator. In Acoustics, Speech, and Signal Processing, 1997. ICASSP-97., 1997 IEEE International Conference on, volume 2, pages 1331–1334. IEEE, 1997.
- [20] Eric D Scheirer. Tempo and beat analysis of acoustic musical signals. *The Journal of the Acoustical Society of America*, 103(1):588–601, 1998.
- [21] Benjamin J Shannon and Kuldip K Paliwal. Feature extraction from higher-lag autocorrelation coefficients for robust speech recognition. Speech Communication, 48(11):1458–1485, 2006.
- [22] Rajeswari Sridhar and TV Geetha. Raga identification of carnatic music for music information retrieval. *International Journal of recent trends in Engineering*, 1(1), 2009.
- [23] Ajay Srinivasamurthy, Sidharth Subramanian, Gregoire Tronel, and Parag Chordia. A beat tracking approach to complete description of rhythm in indian classical music. In Proc. of the 2nd CompMusic Workshop, pages 72–78. Citeseer, 2012.