# A globally convergent method to accelerate topology optimization using on-the-fly model reduction

Masayuki Yano<sup>a,1</sup>, Tianci Huang<sup>b,2</sup>, Matthew J. Zahr<sup>b,3,\*</sup>

<sup>a</sup>Institute for Aerospace Studies, University of Toronto, Toronto, ON, M3H 5T6, Canada <sup>b</sup>Department of Aerospace and Mechanical Engineering, University of Notre Dame, Notre Dame, IN 46556, United States

# Abstract

We present a globally convergent method to accelerate density-based topology optimization using projectionbased reduced-order models (ROMs) and trust-region methods. To accelerate topology optimization, we replace the large-scale finite element simulation, which dominates the computational cost, with ROMs that reduce the cost of objective function and gradient evaluations by orders of magnitude. To guarantee convergence, we first introduce a trust-region method that employs generalized trust-region constraints and prove it is globally convergent. We then devise a class of globally convergent ROM-accelerated topology optimization methods informed by two theories: the aforementioned trust-region theory, which identifies the ROM accuracy conditions required to guarantee the method converges to a critical point of the original topology optimization problem; *a posteriori* error estimation theory for projection-based ROMs, which informs ROM construction procedure to meet the accuracy conditions. This leads to trust-region methods that construct and update the ROM on-the-fly during optimization; the methods are guaranteed to converge to a critical point of the original, unreduced topology optimization problem, regardless of starting point. Numerical experiments on three different structural topology optimization problems demonstrate the proposed reduced topology optimization methods accelerate convergence to the optimal design by up to an order of magnitude.

*Keywords:* topology optimization, reduced-order model, trust-region method, minimum compliance, on-the-fly sampling, global convergence

## 1. Introduction

Topology optimization enables the discovery of new, intricate, and non-intuitive structural designs, which can now be manufactured due to recent advances in additive manufacturing techniques [47]. However, topology optimization remains computationally expensive; for instance, density-based methods require billions of computational voxels to accurately represent complex geometries, and optimization requires hundreds of thousands of computing hours [1]. The computational cost increases further for robust optimization that accounts for uncertainties in loading conditions or material properties, often rendering it intractable in practical engineering settings.

A typical topology optimization approach uses first-order optimization methods and requires hundreds of design iterations for convergence. The dominant cost in each design iteration is the solution of the finite element problem associated with the (linear) elasticity equations. Hence, one class of approaches to improve the efficiency of topology optimization targets the (iterative) solver for the linear(ized) finite element system. Amir et al. [5] and Choi et al. [14] use inexact linear solves to efficiently compute approximate finite element solutions, while others have developed improved preconditioners, e.g., based on substructuring [16], multigrid [4], and Krylov methods with subspace recycling [40]. Alternatively, Rojas-Labanda et al. [31] investigate

<sup>\*</sup>Corresponding author

*Email addresses:* myano@utias.utoronto.ca (Masayuki Yano), thuang5@nd.edu (Tianci Huang), mzahr@nd.edu (Matthew J. Zahr)

<sup>&</sup>lt;sup>1</sup>Assistant Professor, Institute for Aerospace Studies, University of Toronto

 $<sup>^2{\</sup>rm Graduate}$  Student, Department of Aerospace and Mechanical Engineering, University of Notre Dame

 $<sup>^{3}</sup>$ Assistant Professor, Department of Aerospace and Mechanical Engineering, University of Notre Dame

the use of second-order optimization methods to reduce the number of design iterations. Nguyen et al. [27] introduce a multi-resolution approach to topology optimization that uses two different meshes for finite element analysis and geometry representation to reduce the analysis cost.

Another class of approaches [43, 17, 26, 14, 42] to reduce the computational cost of topology optimization is based on the concept of reanalysis [21, 48, 38, 34]; i.e., they recognize that the optimization problem is a "many-query" problem that requires the analysis of many closely related designs along the optimization path and use previous finite element solutions to reduce the cost of subsequent solutions. Most of these methods are based on projection-based reduced-order models (ROMs), which approximate the solution to the finite element problem using a low-dimensional reduced basis. Yoon [43] uses ROMs in the frequency domain, with a reduced basis consisting of eigenmodes, to reduce the cost of optimizing the frequency response of structures. Gogu [17] constructs ROMs on-the-fly, i.e., during the topology optimization procedure, using previously computed finite element solutions; the reduced basis is adapted when the finite element residual exceeds a predefined tolerance. Choi et al. [14] use a similar approach that adapts the residual tolerance based on the first-order optimality criteria to ensure more stringent accuracy requirements on the ROM are used near convergence; they also investigate its efficient implementation for large-scale problems. More recently, Xiao et al. [42] introduced a similar method to [17] that constructs a reduced basis on-the-fly using proper orthogonal decomposition (POD) [37] rather than Gram-Schmidt orthogonalization. A commonality of these approaches is they have been shown to effectively reduce the overall cost of topology optimization; however, to our knowledge, they make no attempt to rigorously assess the impact of ROM approximation on the convergence or to design algorithms that guarantee convergence to an optimal solution of the original (unreduced) problem. This work addresses the need for rigorous convergence theories and algorithms to accelerate topology optimization using ROMs constructed on-the-fly.

The first contribution of this work is the development of a model management framework [3] and global convergence theory for optimization problems with convex constraints based on generalized, error-aware trust regions [45]. Similar to (traditional) trust-region methods, error-aware trust-region methods (approximately) solve an inexpensive optimization problem associated with an approximate model within a trust region to advance the trust-region center toward the solution of the original optimization problem. The key difference is that error-aware trust-region methods consider a trust region based on the sublevel sets of an error indicator for the approximation model, whereas traditional trust regions are based on a notion of distance in the design space [15]. In this work, we generalize the error-aware trust-region method in [45], developed for unconstrained optimization, to problems with inexpensive convex constraints, which commonly arise in topology optimization, e.g., box constraints on the design variables and volume fraction bounds. We prove global convergence of the method assuming (i) the value and gradient of the approximation model at any iteration match the optimization objective function at the corresponding trust-region center and (ii) the trust-region constraint is the sublevel set of an asymptotic error bound for the approximation model. While assumptions (i) on the accuracy of the approximation model at the trust-region center can be weakened considerably by appealing to more general trust-region theory [13, 19, 22, 18, 23], this turns out to be unnecessary; the assumptions are easy to satisfy if projection-based ROMs are used as the approximation model. This error-aware trust-region method provides a general framework to develop globally convergent solvers for optimization problems constrained by partial differential equations using ROMs constructed onthe-fly, which leads to the second contribution of this work.

The second key contribution of this work is the development of an efficient, globally convergent topology optimization method that uses ROMs as the approximation model in the proposed error-aware trust-region framework. At a given iteration, the ROM is updated on-the-fly based on the solution and adjoint snapshots at all trust-region centers encountered and a POD compression procedure that guarantees the ROM satisfies the aforementioned accuracy requirements (i) and (ii) for the trust-region approximation model. We will consider two trust-region constraints: the traditional trust region based on distance from the center and the sublevel sets of the residual-based error indicator of the ROM. The latter choice follows the work in [46, 45] for general PDE-constrained optimization problems as well as the work in [17, 14, 42] that use the residual as an indicator to update the ROM. We appeal to *a posteriori* error estimation theory for projection-based ROMs (see, e.g., review paper [32] and textbook [20]) to prove that the procedure satisfies the criteria (i) and (ii) for global convergence in the error-aware trust-region framework; therefore, the method is guaranteed to converge to a local minimum of the original optimization problem from an arbitrary starting point. We use three benchmark topology optimization problems to demonstrate global convergence of the method and

demonstrate speedups up to a factor of ten relative to a standard topology optimization approach that applies the method of moving asymptotes [39] to the original (unreduced) topology optimization problem. This is not the first work to embed on-the-fly ROMs in a trust-region setting, e.g., [8, 9, 44, 2, 33, 46, 45, 30], or to use error-aware trust-regions [44, 46, 45, 30]; however, to our knowledge it is the first to do so in the context of topology optimization and incorporate convex side constraints into the error-aware trust region setting.

The remainder of the paper is organized as follows. Section 2 introduces a density-based topology optimization formulation with Helmholtz filtering and the adjoint method to compute gradients with respect to the design variables. Section 3 reviews projection-based reduced-order models for the linear elasticity finite element system and provides the associated error analysis that is required to establish global convergence of the proposed ROM-based topology optimization method. Section 4 introduces the error-aware trust-region method that utilizes generalized trust-region constraints and establishes its global convergence theory. Then we use projection-based reduced-order models and the error analysis from Section 3, and introduce a procedure to construct a reduced basis from state and adjoint snapshots, to define a class of globally convergent ROM-based topology optimization methods. These new methods are tested on a suite of benchmark topology optimization problems in Section 5. Finally, Section 6 offers conclusions.

## 2. Density-based topology optimization with Helmholtz filtering

In this section, we present a computational procedure for topology optimization where we seek a structure that minimizes a given objective function (e.g., compliance) under a volume constraint. Our presentation of topology optimization follows [35, 7]. We review a linear elasticity formulation (Section 2.1), review a Helmholtz filtering technique (Section 2.2), state the topology optimization problem (Section 2.3), derive the adjoint method to efficiently evaluate the objective function gradient (Section 2.4, Appendix A), and analyze the cost of the optimization procedure (Section 2.5).

#### 2.1. Linear elasticity

We first review the finite element approximation of the linear elasticity equation for density-based topology optimization. We represent the geometry of the structure by a density distribution over a *d*-dimensional design domain, where the (near) zero and unity density indicate the absence and presence, respectively, of the material in a given region. To this end, we partition our design domain  $\Omega$  into  $N_e$  non-overlapping polygonal elements,  $\{\Omega_e\}_{e=1}^{N_e}$ . This partition, or mesh, is delineated by  $N_v$  vertices. The element-wise discontinuous density is represented as a vector  $\boldsymbol{\rho} \in P \subset \mathbb{R}^{N_e}$  with entries  $\boldsymbol{\rho} = (\rho_1, \dots, \rho_{N_e})^T$ , where  $\rho_e$  is the density of element e and  $P := [\rho_l, 1]^{N_e} \subset \mathbb{R}^{N_e}$  is the space of admissible densities for a lower bound  $\rho_l = 10^{-3}$ . The volume constraint is expressed as

$$\sum_{e=1}^{N_e} \rho_e |\Omega_e| \leqslant V, \tag{1}$$

where  $|\Omega_e|$  is the volume of element e.

We model the response of the structure under the specified load condition using linear elasticity. To this end, we introduce a density-dependent stiffness matrix  $\mathbf{K}(\boldsymbol{\rho}) \in \mathbb{R}^{N_u \times N_u}$  and a (fixed) load vector  $\mathbf{f} \in \mathbb{R}^{N_u}$ associated with a bi-linear (in two dimensions) finite element approximation of the linear elasticity equations, where  $N_u$  is the number of global finite element degrees of freedom. To show the explicit dependence of the stiffness matrix on the density, we introduce the assembly operator  $\mathbf{P}_e \in \mathbb{R}^{N_u \times N_u^e}$  such that  $\mathbf{v}_e = \mathbf{P}_e^T \mathbf{v}$ , where  $\mathbf{v}_e \in \mathbb{R}^{N_u^e}$  is the element displacement vector and  $\mathbf{v} \in \mathbb{R}^{N_u}$  is the global displacement vector, for element  $e = 1, \ldots, N_e$ . The stiffness matrix and load vector are represented in terms of their element contributions as

$$\boldsymbol{K}(\boldsymbol{\rho}) = \sum_{e=1}^{N_e} \alpha(\rho_e) \boldsymbol{P}_e \boldsymbol{K}_e \boldsymbol{P}_e^T, \qquad \boldsymbol{f} = \sum_{e=1}^{N_e} \boldsymbol{P}_e \boldsymbol{f}_e, \tag{2}$$

where  $\alpha(\rho_e) := \rho_l + (1-\rho_l)\rho_e^p$  is the material property model,  $\mathbf{K}_e \in \mathbb{R}^{N_u^e \times N_u^e}$  is the element stiffness matrix for unity density, and  $\mathbf{f}_e \in \mathbb{R}^{N_u^e}$  is the element load vector. Both  $\mathbf{K}_e$  and  $\mathbf{f}_e$  are independent of  $\boldsymbol{\rho}$ . The exponent p is the penalization parameter; we choose p = 3 which ensures good convergence to 0-1 solutions [36]. If all elements are the same size and shape, all element stiffness matrices are identical; this is the case for typical density-based topology optimization problems [36].

Given element-wise density  $\rho \in P$ , the finite element solution  $u^*(\rho) \in \mathbb{R}^{N_u}$  must satisfy

$$\boldsymbol{r}_{\boldsymbol{u}}(\boldsymbol{u}^*(\boldsymbol{\rho});\boldsymbol{\rho}) = 0; \tag{3}$$

here  $r_u : \mathbb{R}^{N_u} \times P \to \mathbb{R}^{N_u}$  is the residual operator associated with the force-equilibrium condition given by

$$\boldsymbol{r}_{\boldsymbol{u}}(\boldsymbol{u};\boldsymbol{\rho}) \coloneqq \boldsymbol{K}(\boldsymbol{\rho})\boldsymbol{u} - \boldsymbol{f}. \tag{4}$$

While not explicitly stated, the degrees of freedom associated with homogeneous Dirichlet boundary conditions are eliminated in the definition of the residual, following the standard finite element formulation.

#### 2.2. Helmholtz density filter

As noted in numerous works and summarized in a review paper [36], the topology optimization problem is ill-posed if we choose the density field as the design variable  $\rho \in P$ , which defines the elemental density of the stiffness matrix  $\mathbf{K}(\rho)$ . To stabilize the formulation, we choose a separate "unfiltered" density field  $\psi$  as the design variable, which implicitly defines the "filtered" density  $\rho \in P$ . The unfiltered density  $\psi \in \Psi \subset \mathbb{R}^{N_e}$  is expressed as  $\psi = (\psi_1, \ldots, \psi_{N_e})^T$ , where  $\psi_e$  is the unfiltered density associated with element e and  $\Psi := [0, 1]^{N_e}$  is the space of admissible unfiltered densities. There exists many filtering procedures [36]; in this work we consider the so-called Helmholtz filter [24] projected onto the space of element-wise constant functions to preserve the structure of the stiffness matrix in (2).

We provide a brief description of the Helmholtz filter; we refer to [24] for details. The main idea behind the Helmholtz filter is to relate the (function representation of) the unfiltered density field  $\psi$  and the filtered density field  $\rho$  by the Helmholtz equation  $-r^2\Delta\phi + \phi = \psi$  with homogeneous Neumann boundary condition, where  $r = 2\sqrt{3}R$  and R is the characteristic radius of the filter. To this end, given an elemental unfiltered density vector  $\boldsymbol{\psi} \in \Psi \subset \mathbb{R}^{N_e}$ , we first compute nodal filtered density  $\boldsymbol{\phi}^*(\boldsymbol{\psi}) \in \mathbb{R}^{N_v}$  that satisfies a finite element approximation of the Helmholtz equation:

$$\boldsymbol{R}_{\boldsymbol{\phi}}(\boldsymbol{\phi}^{\star}(\boldsymbol{\psi});\boldsymbol{\psi}) = 0; \tag{5}$$

here  $\mathbf{R}_{\phi}: \mathbb{R}^{N_v} \times \Psi \to \mathbb{R}^{N_v}$  is the Helmholtz residual operator given by

$$\boldsymbol{R}_{\boldsymbol{\phi}}(\boldsymbol{\phi};\boldsymbol{\psi}) \coloneqq \boldsymbol{H}\boldsymbol{\phi} - \boldsymbol{b}(\boldsymbol{\psi}), \tag{6}$$

where  $\boldsymbol{H} \in \mathbb{R}^{N_v \times N_v}$  is the assembled Helmholtz "stiffness matrix", and  $\boldsymbol{b} : \Psi \to \mathbb{R}^{N_v}$  is an operator that maps the unfiltered density vector to the Helmholtz "load vector". To show the explicit dependence of the load vector on the density, we introduce the Helmholtz assembly operator  $\boldsymbol{Q}_e \in \mathbb{R}^{N_v \times N_v^e}$  such that  $\boldsymbol{w}_e = \boldsymbol{Q}_e^T \boldsymbol{w}$ , where  $\boldsymbol{w}_e \in \mathbb{R}^{N_v^e}$  is the element vector and  $\boldsymbol{w} \in \mathbb{R}^{N_v}$  is the global vector, for element  $e = 1, \ldots, N_e$ . The stiffness matrix and load vector are represented in terms of their element contributions as

$$\boldsymbol{H} = \sum_{e=1}^{N_e} \boldsymbol{Q}_e \boldsymbol{H}_e \boldsymbol{Q}_e^T, \qquad \boldsymbol{b}(\boldsymbol{\psi}) = \sum_{e=1}^{N_e} \psi_e \boldsymbol{Q}_e \boldsymbol{b}_e, \tag{7}$$

where  $\boldsymbol{H}_e \in \mathbb{R}^{N_v^e \times N_v^e}$  is the element Helmholtz stiffness matrix and  $\boldsymbol{b}_e \in \mathbb{R}^{N_v^e}$  is the element Helmholtz load vector, both of which are independent of  $\boldsymbol{\psi}$ . If all elements are the same size and shape, all element stiffness matrices are identical. Given the nodal filtered density  $\boldsymbol{\phi} \in \mathbb{R}^{N_v}$ , the elemental filtered density  $\boldsymbol{\rho}^{\star}(\boldsymbol{\phi}) \in P$  is given by an element-wise nodal averaging operator  $\boldsymbol{\rho}^* : \mathbb{R}^{N_v} \to P$  defined as

$$\rho_e^*(\boldsymbol{\phi}) \coloneqq \frac{1}{N_v^e} \mathbf{1}^T \boldsymbol{\phi}_e = \frac{1}{N_v^e} \mathbf{1}^T \boldsymbol{Q}_e^T \boldsymbol{\phi}, \qquad e = 1, \dots, N_e.$$
(8)

We also introduce the filtering operator  $\rho^*: \Psi \to P$  from elemental unfiltered density  $\psi \in \Psi$  to elemental

filtered density  $\rho \in P$  given by

$$\rho_e^{\star}(\boldsymbol{\psi}) \coloneqq \rho_e^{\star}(\boldsymbol{\phi}^{\star}(\boldsymbol{\psi})) = \frac{1}{N_v^e} \mathbf{1}^T \boldsymbol{Q}_e^T \boldsymbol{\phi}^{\star}(\boldsymbol{\psi}), \qquad e = 1, \dots, N_e.$$
(9)

Before we conclude this section, we recall that we wish to impose volume constraint (1) on the *filtered* density  $\rho$ , which describes the physically relevant density distribution. Owing to the volume preservation property of the Green operator of the Helmholtz equation [24], this volume constraint on the *filtered* density field  $\rho$  is satisfied as long as the *unfiltered* density field  $\psi$  satisfies the identical volume constraint

$$\sum_{e=1}^{N_e} \psi_e |\Omega_e| \leqslant V.$$

Hence, the volume constraint can be imposed as a linear constraint on the *unfiltered* density field.

**Remark 1.** The filter used in this work differs from the original Helmholtz filter [24] in that the nodal filtered density in  $H^1(\Omega)$  is projected onto the space of element-wise constant functions in  $L^2(\Omega)$ . The modification is made to preserve the structure of the stiffness matrix in (2) and to facilitate the ROM matrix assembly. However, the convergence theory for topology optimization in [24], which is an application of the theory in [11], does not apply to the present filter as not all regularity conditions are satisfied. Nevertheless, in practice, we did not observe convergence issues in our numerical studies.

#### 2.3. Optimization problem

We now introduce an objective function  $j : \mathbb{R}^{N_u} \times P \to \mathbb{R}$ . Our formulation will treat general objective functions, but we assume that the function is twice continuously differentiable to develop convergence proofs. One objective function that is of particular interest is the compliance output  $j_c : \mathbb{R}^{N_u} \times P \to \mathbb{R}$  given by

$$j_c(oldsymbol{u};oldsymbol{
ho})\coloneqqoldsymbol{f}^Toldsymbol{u}_c$$

where f is the load vector given by (2).

For notational convenience, we introduce the mapping  $\boldsymbol{u}^* : \Psi \to \mathbb{R}^{N_u}$  from the unfiltered density  $\boldsymbol{\psi}$  to the unconstrained elasticity displacements  $\boldsymbol{u}^*(\boldsymbol{\psi})$  given by  $\boldsymbol{u}^*(\boldsymbol{\psi}) \coloneqq \boldsymbol{u}^*(\boldsymbol{\rho}^*(\boldsymbol{\psi}))$ . Note that  $\boldsymbol{u}^*(\boldsymbol{\psi})$  satisfies  $\boldsymbol{r}_u(\boldsymbol{u}^*(\boldsymbol{\psi}), \boldsymbol{\rho}^*(\boldsymbol{\psi})) = \boldsymbol{0}$  for any  $\boldsymbol{\psi} \in \Psi$ . In the remainder, we will refer to the mapping  $\boldsymbol{u}^*$  as the (primal) high-dimensional model (HDM). We also introduce the topology optimization objective function  $J: \Psi \to \mathbb{R}$ that maps the unfiltered density  $\boldsymbol{\psi} \in \Psi$  to the output of the objective function  $j: \mathbb{R}^{N_u} \times P \to \mathbb{R}$  that properly accounts for the solution of the elasticity and Helmholtz equations, i.e.,

$$J(\boldsymbol{\psi}) \coloneqq j(\boldsymbol{u}^{\star}(\boldsymbol{\psi}), \boldsymbol{\rho}^{\star}(\boldsymbol{\psi})).$$
(10)

The final form of the topology optimization problem is as follows:

$$\begin{array}{ll}
\underset{\psi \in \Psi := [0,1]^{N_e}}{\text{minimize}} & J(\psi) \\
\text{subject to} & \sum_{e=1}^{N_e} \psi_e |\Omega_e| \leqslant V.
\end{array} \tag{11}$$

#### 2.4. Derivative computations via the adjoint method

Given the large number of design variables in topology optimization problems, its efficient solution requires gradient-based optimization methods. That is, in addition to the objective function  $J: \Psi \to \mathbb{R}$ , we also require its gradient  $\nabla J: \Psi \to \mathbb{R}^{N_e}$ . We here present an adjoint-based gradient expression; the derivation is provided in Appendix A. (Throughout this work, we adhere to the convention where the partial derivative of scalar-valued and vector-valued functions yield a row vector and a matrix, respectively.) The gradient can be expressed as

$$\frac{\partial J}{\partial \psi_e} = \frac{\partial \boldsymbol{\rho}^{\star}}{\partial \psi_e}^T \left( \frac{\partial j}{\partial \boldsymbol{\rho}}^T - \frac{\partial \boldsymbol{r_u}}{\partial \boldsymbol{\rho}}^T \boldsymbol{\lambda}^{\star}(\boldsymbol{\psi}) \right), \quad e = 1, \dots, N_e;$$
(12)

here

$$\frac{\partial \boldsymbol{r}_{\boldsymbol{u}}}{\partial \rho_{e}}^{T} \boldsymbol{\lambda}^{\star}(\boldsymbol{\psi}) = \alpha'(\rho_{e}) \boldsymbol{u}^{\star}(\boldsymbol{\psi})^{T} \boldsymbol{P}_{e} \boldsymbol{K}_{e} \boldsymbol{P}_{e}^{T} \boldsymbol{\lambda}^{\star}(\boldsymbol{\psi}), \quad e = 1, \dots, N_{e},$$
(13)

where  $\alpha'(\rho_e) = (1 - \rho_l)p\rho_e^{p-1}$ , and  $\lambda^{\star} : \mathbb{R}^{N_e} \to \mathbb{R}^{N_u}$  is the adjoint of the linear elasticity equation that satisfies

$$\boldsymbol{K}(\boldsymbol{\rho}^{\star}(\boldsymbol{\psi}))^{T}\boldsymbol{\lambda}^{\star}(\boldsymbol{\psi}) = \frac{\partial j}{\partial \boldsymbol{u}}(\boldsymbol{u}(\boldsymbol{\psi}), \boldsymbol{\psi})^{T},$$
(14)

and the application of  $\frac{\partial \boldsymbol{\rho}^{\star}}{\partial \psi_e}^T$  to any vector  $\boldsymbol{v} \in \mathbb{R}^{N_e}$  is given by

$$\frac{\partial \boldsymbol{\rho}^{\star}}{\partial \psi_{e}}^{T} \boldsymbol{v} = -\boldsymbol{b}_{e}^{T} \boldsymbol{Q}_{e}^{T} \boldsymbol{\mu}(\boldsymbol{v}), \quad e = 1, \dots, N_{e}$$

where  $\boldsymbol{\mu}: \mathbb{R}^{N_e} \to \mathbb{R}^{N_v}$  is the adjoint of the Helmholtz equation that satisfies

$$\boldsymbol{H}^{T}\boldsymbol{\mu}(\boldsymbol{v}) = \boldsymbol{q}(\boldsymbol{v}) \tag{15}$$

for an averaging operator  $\boldsymbol{q}: \mathbb{R}^{N_e} \to \mathbb{R}^{N_v}$  given by  $\boldsymbol{q}(\boldsymbol{v}) = \sum_{e=1}^{N_e} \frac{v_e}{N_v^e} \boldsymbol{Q}_e \mathbf{1}$ . (We again note that the degrees of freedom associated with Dirichlet boundary conditions are eliminated in (14).) The partial derivatives of  $j: \mathbb{R}^{N_u} \times \mathbb{R}^{N_e} \to \mathbb{R}$  can be derived analytically from the expression for  $j(\boldsymbol{u}, \boldsymbol{\rho})$ . For instance, for the compliance output, we have

$$\frac{\partial j_c}{\partial \boldsymbol{u}}(\boldsymbol{u},\boldsymbol{\rho})^T = \boldsymbol{f}, \qquad \frac{\partial j_c}{\partial \boldsymbol{\rho}}(\boldsymbol{u},\boldsymbol{\rho})^T = \boldsymbol{0}.$$
(16)

This shows that the primary operations required to compute the gradient are an elasticity adjoint solve (to compute  $\lambda^{\star}$ ) and a Helmholtz adjoint solve (to apply  $\frac{\partial \rho^{\star}}{\partial \psi}$  to a vector). We make two additional remarks.

**Remark 2.** The linear elasticity and Helmholtz equations are self-adjoint and therefore their stiffness matrices are symmetric positive definite, which makes the transpose operations on K and H in (15) and (14) unnecessary.

**Remark 3.** In the special case of compliance minimization, the gradient computation simplifies significantly. Due to the special form of the compliance function in (16) where  $\frac{\partial j}{\partial u}^T = \mathbf{f}$  and the symmetry of the matrix  $\mathbf{K}$ , the adjoint system in (14) is identical to the primal system in (4) and therefore we have

$$\boldsymbol{\lambda}^{\star}(\boldsymbol{\psi}) = \boldsymbol{u}^{\star}(\boldsymbol{\psi}). \tag{17}$$

Due to this equivalence between the primal and adjoint elasticity state in this special case, the adjoint solve would be redundant. Furthermore, the compliance does not directly depend on the density field (16) and the gradient reduces to

$$\nabla J = -\frac{\partial \boldsymbol{\rho}^{\star}}{\partial \boldsymbol{\psi}}^{T} \frac{\partial \boldsymbol{r}_{\boldsymbol{u}}}{\partial \boldsymbol{\rho}}^{T} \boldsymbol{u}^{\star}.$$
(18)

Thus the gradient computation only involves a Helmholtz adjoint solve to apply  $\frac{\partial \rho^{\star}}{\partial u}$  to a vector.

## 2.5. Computational cost

To close this section, we analyze the cost of topology optimization. For simplicity, we focus on compliance minimization problems for which  $\lambda^{\star}(\psi) = u^{\star}(\psi)$  and hence no explicit computation of the adjoint is required; see Remark 3. We decompose the mapping  $u^{\star} : \Psi \to \mathbb{R}^{N_u}$  from the (unfiltered) density  $\psi \in \Psi$  to the linear elasticity displacement  $u^{\star}(\psi)$  into five steps, and analyze the cost from both the theoretical and practical perspectives; the practical assessment is based on the absolute and fractional run-time result shown in Figure 1 for a typical two-dimensional topology optimization problem (MBB beam; Section 5.1).

1. The computation of  $\boldsymbol{b}(\boldsymbol{\psi}) \in \mathbb{R}^{N_v}$  by (7). This vector assembly requires  $\mathcal{O}(N_e)$  operations. Figure 1 shows that in practice this cost is negligible.

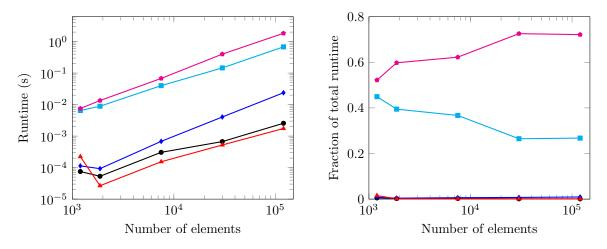


Figure 1: A decomposition of the run time to perform the mapping  $u^* : \psi \to \mathbb{R}^{N_u}$  for a typical two-dimensional problem: evaluation of  $b(\psi)$  ( $\longrightarrow$ ); solution of Helmholtz equation ( $\rightarrow$ ); evaluation of  $\rho^*(\psi)$  ( $\rightarrow$ ); assembly of  $K(\rho)$  ( $\neg$ ); solution of linear elasticity equation ( $\rightarrow$ ).

- 2. The solution of the Helmholtz equation (5) for  $\phi \in \mathbb{R}^{N_v}$ . Because the Helmholtz stiffness matrix  $H \in \mathbb{R}^{N_v \times N_v}$  does not depend on the design variable  $\psi \in \Psi$ , the Cholesky factorization of the matrix can be computed for once and for all. Given the Cholesky factors associated with a minimal-fill ordering, the marginal cost of each Helmholtz solve is  $\mathcal{O}(N_e \log(N_e))$  and  $\mathcal{O}(N_e^{4/3})$  in two- and three-dimensions, respectively. Figure 1 shows that in practice the cost grows superlinearly but is negligible.
- 3. The computation of  $\boldsymbol{\rho}^*(\boldsymbol{\phi}) \in P$  by (8). The vector assembly again requires  $\mathcal{O}(N_e)$  operations. Figure 1 shows that in practice this cost is negligible.
- 4. The assembly of the linear elasticity stiffness matrix  $\mathbf{K}(\boldsymbol{\rho})$  by (2). The assembly is done in two steps: the evaluation of the density-weighted elemental stiffness matrices  $\alpha(\rho_e)\mathbf{K}_e$ ; the assembly of the matrices into a sparse matrix. While both operations are  $\mathcal{O}(N_e)$  in theory, the latter operation dominates the run time on a modern computational platform as the operation requires unstructured memory access. Figure 1 shows that this is one of the dominant costs of the map  $\boldsymbol{u}^{\star}: \Psi \to \mathbb{R}^{N_u}$  in practice.
- 5. The solution of the linear elasticity system (3) for  $\boldsymbol{u}^*(\boldsymbol{\rho}) \in \mathbb{R}^{N_{\boldsymbol{u}}}$ . The operation is carried out using a sparse Cholesky solver. Using a minimal-fill ordering, the cost of the linear solve is  $\mathcal{O}(N_e^{3/2})$  and  $\mathcal{O}(N_e^2)$  in two- and three-dimensions, respectively. Figure 1 shows that this is the dominant cost of the map  $\boldsymbol{u}^*: \Psi \to \mathbb{R}^{N_{\boldsymbol{u}}}$  in practice, especially as the problem size increases.

The cost analysis shows that the assembly and solution of the linear elasticity system accounts for roughly 98% of the cost in computing  $u^* : \Psi \to \mathbb{R}^{N_u}$  and the cost of Helmholtz filtering is negligible. In Section 3 we introduced a surrogate model to accelerate the solution of the linear elasticity problem.

# 3. Projection-based model reduction for inexpensive approximation of linear elasticity equations

In this section we introduce the projection-based reduced-order model (ROM) which will be used as the approximation model in our trust-region method. We present the Galerkin ROMs to approximate the solution  $u^{\star}(\psi)$  and adjoint  $\lambda^{\star}(\psi)$  (Sections 3.1 and 3.2), residual-based error estimates for ROM solutions (Section 3.3), and the computational cost associated with the construction and evaluation of the ROM (Section 3.4).

#### 3.1. Galerkin reduced-order model for the primal solution

We first discuss the construction of the Galerkin ROM for the primal solution  $\boldsymbol{u}^{\star}(\boldsymbol{\psi})$ . To this end, we introduce a reduced basis (matrix)  $\boldsymbol{\Phi}_k \in \mathbb{R}^{N_u \times k}$ ; here,  $k \leq N_u$  formally, but  $k \ll N_u$  in practice. (We will detail the construction of  $\boldsymbol{\Phi}_k$  in Section 4.2; for now we assume it is given.) We then represent the ROM solution  $\boldsymbol{u}_k^{\star}(\boldsymbol{\psi}) \in \mathbb{R}^{N_u}$  as a linear combination of the reduced basis:  $\boldsymbol{u}_k^{\star}(\boldsymbol{\psi}) = \boldsymbol{\Phi}_k \hat{\boldsymbol{u}}_k^{\star}(\boldsymbol{\psi})$ . The coefficients  $\boldsymbol{u}_k^{\star}(\boldsymbol{\psi})$  are given by the following residual statement: given  $\boldsymbol{\psi} \in \mathbb{R}^{N_e}$ , find the ROM coefficients  $\hat{\boldsymbol{u}}_k^{\star}(\boldsymbol{\psi}) \in \mathbb{R}^k$  such that

$$\hat{\boldsymbol{r}}_k(\hat{\boldsymbol{u}}_k^{\star}(\boldsymbol{\psi}); \boldsymbol{\rho}^{\star}(\boldsymbol{\psi})) = 0 \quad \text{in } \mathbb{R}^k,$$
(19)

where the ROM residual  $\hat{\boldsymbol{r}}_k : \mathbb{R}^k \times N_e \to \mathbb{R}^k$  is given by

$$\hat{r}_k(\hat{w}; \boldsymbol{
ho}) \coloneqq \boldsymbol{\Phi}_k^T r(\boldsymbol{\Phi}_k \hat{w}; \boldsymbol{
ho}) = \hat{K}_k(\boldsymbol{
ho}) \hat{w} - \hat{f} \quad \forall \hat{w} \in \mathbb{R}^k, \; \forall \boldsymbol{
ho} \in \mathbb{R}^{N_e},$$

and the ROM stiffness matrix  $\hat{K}_k : \mathbb{R}^{N_e} \to \mathbb{R}^{k \times k}$  and load vector  $\hat{f}_k \in \mathbb{R}^k$  are given by

$$\hat{\boldsymbol{K}}_{k}(\boldsymbol{\rho}) \coloneqq \boldsymbol{\Phi}_{k}^{T} \boldsymbol{K}(\boldsymbol{\rho}) \boldsymbol{\Phi}_{k} = \sum_{e=1}^{N_{e}} \alpha(\rho_{e}) (\boldsymbol{P}_{e}^{T} \boldsymbol{\Phi}_{k})^{T} \boldsymbol{K}_{e} (\boldsymbol{P}_{e}^{T} \boldsymbol{\Phi}_{k}) \quad \forall \boldsymbol{\rho} \in \mathbb{R}^{N_{e}}$$

$$\hat{\boldsymbol{f}}_{k} \coloneqq \boldsymbol{\Phi}_{k}^{T} \boldsymbol{f} = \sum_{e=1}^{N_{e}} (\boldsymbol{P}_{e}^{T} \boldsymbol{\Phi}_{k})^{T} \boldsymbol{f}_{e}.$$
(20)

The solution to (19) satisfies a linear system: given  $\psi$ , find  $\hat{u}_k^{\star}(\psi)$  such that

$$\hat{\boldsymbol{K}}_k(\boldsymbol{
ho}^\star(\boldsymbol{\psi}))\hat{\boldsymbol{u}}_k^\star(\boldsymbol{\psi}) = \hat{\boldsymbol{f}}_k \quad ext{in } \mathbb{R}^k.$$

Finally, the ROM objective function  $J_k: \Psi \to \mathbb{R}$  is given by

$$J_k(\boldsymbol{\psi}) \coloneqq j(\boldsymbol{u}_k^{\star}(\boldsymbol{\psi}), \boldsymbol{\rho}^{\star}(\boldsymbol{\psi})).$$
(21)

We make a few remarks:

**Remark 4.** Assuming the columns of  $\Phi_k$  are linearly independent, the ROM stiffness matrix  $\dot{K}_k(\rho)$  is symmetric positive definite and the ROM problem is well-posed.

**Remark 5.** The Galerkin approximation is optimal in the energy norm in the sense that, for any given  $\psi \in \mathbb{R}^{N_e}$ ,

$$\|\boldsymbol{u}^{\star}(\boldsymbol{\psi}) - \boldsymbol{u}_{k}^{\star}(\boldsymbol{\psi})\|_{\boldsymbol{K}(\boldsymbol{\rho}^{\star}(\boldsymbol{\psi}))} = \min_{\boldsymbol{w}_{k} \in \mathrm{Img}(\boldsymbol{\Phi}_{k})} \|\boldsymbol{u}^{\star}(\boldsymbol{\psi}) - \boldsymbol{w}_{k}\|_{\boldsymbol{K}(\boldsymbol{\rho}^{\star}(\boldsymbol{\psi}))}$$

where the energy norm, which depends on  $\boldsymbol{\rho} \in \mathbb{R}^{N_e}$ , is defined by  $\|\boldsymbol{w}\|_{\boldsymbol{K}(\boldsymbol{\rho})} \coloneqq \sqrt{\boldsymbol{w}^T \boldsymbol{K}(\boldsymbol{\rho}) \boldsymbol{w}} \quad \forall \boldsymbol{w} \in \mathbb{R}^{N_u}, \forall \boldsymbol{\rho} \in \mathbb{R}^{N_e}.$ 

**Remark 6.** Suppose we are given a basis matrix  $\mathbf{\Phi}_k \in \mathbb{R}^{N_u \times k}$ , and we construct a new basis matrix  $\mathbf{\Phi}_{k+1} = [\mathbf{\Phi}_k, \mathbf{y}] \in \mathbb{R}^{N_u \times (k+1)}$  by augmenting  $\mathbf{\Phi}_k$  by a vector  $\mathbf{y} \in \mathbb{R}^{N_u}$ . If  $\mathbf{u}_k^{\star}(\psi)$  and  $\mathbf{u}_{k+1}^{\star}(\psi)$  are the ROM approximations associated with  $\mathbf{\Phi}_k$  and  $\mathbf{\Phi}_{k+1}$  respectively, then

$$\|\boldsymbol{u}^{\star}(\boldsymbol{\psi}) - \boldsymbol{u}_{k+1}^{\star}(\boldsymbol{\psi})\|_{\boldsymbol{K}(\boldsymbol{
ho}^{\star}(\boldsymbol{\psi}))} \leqslant \|\boldsymbol{u}^{\star}(\boldsymbol{\psi}) - \boldsymbol{u}_{k}^{\star}(\boldsymbol{\psi})\|_{\boldsymbol{K}(\boldsymbol{
ho}^{\star}(\boldsymbol{\psi}))};$$

the energy norm of the error is a non-increasing function under basis enrichment.

**Remark 7.** Suppose  $\Phi_k$  is chosen such that  $u^*(\psi) \in \text{Img}(\Phi_k)$ . Then the ROM reproduces the solution  $u^*(\psi)$ ; i.e.,  $u_k^*(\psi) = u^*(\psi)$ .

**Remark 8.** The expression  $\hat{\mathbf{K}}_k(\boldsymbol{\rho}) = \sum_{e=1}^{N_e} \alpha(\rho_e) (\mathbf{P}_e^T \mathbf{\Phi}_k)^T \mathbf{K}_e(\mathbf{P}_e^T \mathbf{\Phi}_k)$  emphasizes that the ROM stiffness matrix  $\hat{\mathbf{K}}_k(\boldsymbol{\rho})$  can be assembled using only dense operations. The elemental reduced basis  $\mathbf{P}_e^T \mathbf{\Phi}_k \in \mathbb{R}^{N_u^e \times k}$  comprises the rows of  $\mathbf{\Phi}_k$  associated with the element e; we then perform the dense operation  $(\mathbf{P}_e^T \mathbf{\Phi}_k)^T \mathbf{K}_e(\mathbf{P}_e^T \mathbf{\Phi}_k)$  for each element. The use of dense operations enables an efficient assembly of the ROM residual using BLAS operations. The same remark applies to the construction of  $\hat{f}_k$ .

#### 3.2. Galerkin reduced-order model for the adjoint solution

We now discuss the construction of the ROM for the approximation of the adjoint. We again assume that the reduced basis (matrix)  $\Phi_k \in \mathbb{R}^{N_u \times k}$  for  $k \ll N_u$  is given. As before, given  $\psi \in \mathbb{R}^{N_e}$ , we construct an approximation of the form  $\lambda_k^*(\psi) = \Phi_k \hat{\lambda}_k^*(\psi) \in \mathbb{R}^{N_u}$  to the solution  $\lambda^*(\psi) \in \mathbb{R}^{N_u}$  using Galerkin projection. The coefficients  $\hat{\lambda}_k^*(\psi) \in \mathbb{R}^k$  are given by the following adjoint problem: given  $\psi \in \mathbb{R}^{N_e}$ , find the ROM coefficients  $\hat{\lambda}_k^*(\psi) \in \mathbb{R}^k$  such that

$$\hat{oldsymbol{K}}_k(oldsymbol{
ho}^\star(oldsymbol{\psi}))\hat{oldsymbol{\lambda}}_k^\star(oldsymbol{\psi}) = \hat{oldsymbol{g}}_k(oldsymbol{u}_k^\star(oldsymbol{\psi}),oldsymbol{
ho}^\star(oldsymbol{\psi})) \quad ext{in } \mathbb{R}^k,$$

where the ROM stiffness matrix  $\hat{K}_k : \mathbb{R}^{N_e} \to \mathbb{R}^{k \times k}$  is given by (20) and the adjoint load vector  $\hat{g}_k : \mathbb{R}^k \times \mathbb{R}^{N_e} \to \mathbb{R}^k$  is given by

$$\hat{\boldsymbol{g}}_k(\boldsymbol{w}_k,\boldsymbol{\rho}) \coloneqq \boldsymbol{\Phi}_k^T \frac{\partial j}{\partial \boldsymbol{u}} (\boldsymbol{w}_k,\boldsymbol{\rho})^T = \sum_{e=1}^{N_e} (\boldsymbol{\mathbf{P}}_e^T \boldsymbol{\Phi}_k)^T \frac{\partial j}{\partial \boldsymbol{u}_e} (\boldsymbol{\mathbf{P}}_e^T \boldsymbol{w}_k,\rho_e)^T \quad \forall \boldsymbol{w}_k \in \mathbb{R}^k, \ \forall \boldsymbol{\rho} \in \mathbb{R}^{N_e}.$$

For the compliance output, the right hand side simplifies to  $\hat{g}_k(u_k^{\star}(\psi), \rho^{\star}(\psi)) = \hat{f}_k$  and hence  $\lambda_k^{\star}(\psi) = u_k^{\star}(\psi)$ .

**Remark 9.** Remarks 5-8 also hold for the adjoint system. Namely, the Galerkin approximation is optimal in the energy norm in the sense that, for any given  $\psi \in \mathbb{R}^{N_e}$ ,

$$\|\boldsymbol{\lambda}^{\star}(\boldsymbol{\psi}) - \boldsymbol{\lambda}_{k}^{\star}(\boldsymbol{\psi})\|_{\boldsymbol{K}(\boldsymbol{\rho}^{\star}(\boldsymbol{\psi}))} = \min_{\boldsymbol{v}_{k} \in \mathrm{Img}(\boldsymbol{\Phi}_{k})} \|\boldsymbol{\lambda}^{\star}(\boldsymbol{\psi}) - \boldsymbol{v}_{k}\|_{\boldsymbol{K}(\boldsymbol{\rho}^{\star}(\boldsymbol{\psi}))},$$

which is the counterpart of Remark 5. The optimality implies that the energy norm of the error in the adjoint is a non-increasing function under basis enrichment (Remark 6). In addition, if  $\Phi_k$  is chosen such that  $u^*(\psi) \in \text{Img}(\Phi_k)$  and  $\lambda^*(\psi) \in \text{Img}(\Phi_k)$ , then the ROM reproduces the adjoint  $\lambda^*(\psi)$ ; i.e.,  $\lambda_k^*(\psi) = \lambda^*(\psi)$ (Remark 7). Note that we require both  $u^*(\psi)$  and  $\lambda^*(\psi)$  to be in  $\text{Img}(\Phi_k)$ , because the adjoint equation itself depends on  $u_k^*(\psi)$  and the adjoint would not be exact if the primal solution  $u_k^*(\psi)$  is not exact. Finally, the adjoint system can be efficiently assembled using dense linear algebra operations (Remark 8).

## 3.3. Error estimation

We now introduce error estimates for our ROM approximation of the solution, adjoint, objective function, and objective function gradient. To begin, we introduce the key ingredients of our (*a posteriori*) error estimates. The (primal) residual, which has been defined earlier, is given by

$$oldsymbol{r}(oldsymbol{w};oldsymbol{
ho}^{\star}(oldsymbol{\psi}))\coloneqqoldsymbol{K}(oldsymbol{
ho}^{\star}(oldsymbol{\psi}))oldsymbol{w}-oldsymbol{f},\quadoralloldsymbol{w}\in\mathbb{R}^{N_{oldsymbol{u}}},\;oralloldsymbol{\psi}\in\mathbb{R}^{N_{oldsymbol{v}}}.$$

The adjoint residual is given by

$$\boldsymbol{r}^{\mathrm{adj}}(\boldsymbol{v};\boldsymbol{
ho}^{\star}(\boldsymbol{\psi})) \coloneqq \boldsymbol{K}(\boldsymbol{
ho}^{\star}(\boldsymbol{\psi}))\boldsymbol{v} - rac{\partial j}{\partial \boldsymbol{u}}(\boldsymbol{u}_{k}^{\star}(\boldsymbol{\psi});\boldsymbol{
ho}^{\star}(\boldsymbol{\psi})) \quad \forall \boldsymbol{v} \in \mathbb{R}^{N_{\boldsymbol{u}}}, \; \forall \boldsymbol{\psi} \in \mathbb{R}^{N_{\boldsymbol{e}}};$$

the adjoint residual depends on both the adjoint approximation  $\boldsymbol{v}$  and the linearization point of the ROM adjoint problem  $\boldsymbol{u}_{k}^{\star}(\boldsymbol{\psi})$ . In addition, given any arbitrary matrix  $\boldsymbol{A} \in \mathbb{R}^{m \times n}$ , we denote its maximum and minimum singular values by  $\sigma_{\max}(\boldsymbol{A})$  and  $\sigma_{\min}(\boldsymbol{A})$ , respectively. Finally, given a symmetric positive definite matrix  $\boldsymbol{A} \in \mathbb{R}^{m \times m}$ , the symmetric positive definite matrix  $\boldsymbol{A}^{1/2}$  is the matrix that satisfies  $\boldsymbol{A} = \boldsymbol{A}^{1/2} \boldsymbol{A}^{1/2}$ .

We now state a series of theorems that relates various errors to the residuals; the associated proofs are provided in Appendix D.

**Theorem 1.** For any given  $\psi \in \mathbb{R}^{N_e}$ , the energy norm of the error in the solution is bounded by

$$\|\boldsymbol{u}^{\star}(\boldsymbol{\psi}) - \boldsymbol{u}_{k}^{\star}(\boldsymbol{\psi})\|_{\boldsymbol{K}(\boldsymbol{\rho}^{\star}(\boldsymbol{\psi}))} \leqslant \sigma_{\min}(\boldsymbol{K}(\boldsymbol{\rho}^{\star}(\boldsymbol{\psi})))^{-1/2}\|\boldsymbol{r}(\boldsymbol{u}_{k}^{\star}(\boldsymbol{\psi});\boldsymbol{\rho}^{\star}(\boldsymbol{\psi}))\|_{2}$$

**Theorem 2.** For any given  $\psi \in \mathbb{R}^{N_e}$ , the energy norm of the error in the adjoint is bounded by

$$\|\boldsymbol{\lambda}^{\star}(\boldsymbol{\psi}) - \boldsymbol{\lambda}^{\star}_{k}(\boldsymbol{\psi})\|_{\boldsymbol{K}(\boldsymbol{\rho}^{\star}(\boldsymbol{\psi}))} \leqslant \sigma_{\min}(\boldsymbol{K}(\boldsymbol{\rho}^{\star}(\boldsymbol{\psi})))^{-1/2} \|\boldsymbol{r}^{\mathrm{adj}}(\boldsymbol{\lambda}^{\star}_{k}(\boldsymbol{\psi});\boldsymbol{\rho}^{\star}(\boldsymbol{\psi}))\|_{2} + \sigma_{\max}(\boldsymbol{A}) \|\boldsymbol{r}(\boldsymbol{u}^{\star}_{k}(\boldsymbol{\psi});\boldsymbol{\rho}^{\star}(\boldsymbol{\psi}))\|_{2},$$

where

$$\boldsymbol{A} \coloneqq \boldsymbol{K}^{-1/2} \left[ \int_{\theta=0}^{1} \frac{\partial^2 j}{\partial \boldsymbol{u}^2} (\theta \boldsymbol{u}^{\star} + (1-\theta) \boldsymbol{u}_k^{\star}) d\theta \right] \boldsymbol{K}^{-1},$$
(22)

with all variables and forms evaluated about  $\psi$  and  $\rho^{\star}(\psi)$ .

**Theorem 3.** For any given  $\psi \in \mathbb{R}^{N_e}$ , the error in the objective function is bounded by

$$\begin{aligned} |J(\boldsymbol{\psi}) - J_k(\boldsymbol{\psi})| &\leqslant \sigma_{\min}(\boldsymbol{K}(\boldsymbol{\rho}^{\star}(\boldsymbol{\psi})))^{-1} \|\boldsymbol{r}(\boldsymbol{u}_k^{\star}(\boldsymbol{\psi}); \boldsymbol{\rho}^{\star}(\boldsymbol{\psi}))\|_2 \|\boldsymbol{r}^{\mathrm{adj}}(\boldsymbol{\lambda}_k^{\star}(\boldsymbol{\psi}); \boldsymbol{\rho}^{\star}(\boldsymbol{\psi}))\|_2 \\ &+ \sigma_{\max}(\boldsymbol{B}) \|\boldsymbol{r}(\boldsymbol{u}_k^{\star}(\boldsymbol{\psi}); \boldsymbol{\rho}^{\star}(\boldsymbol{\psi}))\|_2^2, \end{aligned}$$

where

$$\boldsymbol{B} \coloneqq \boldsymbol{K}^{-1} \left[ \int_{\theta=0}^{1} \frac{\partial^2 j}{\partial \boldsymbol{u}^2} (\theta \boldsymbol{u}^{\star} + (1-\theta) \boldsymbol{u}_k^{\star}) \theta d\theta \right] \boldsymbol{K}^{-1}$$
(23)

with all variables and forms evaluated about  $\psi$  and  $\rho^{\star}(\psi)$ .

**Theorem 4.** For any given  $\boldsymbol{\psi} \in \mathbb{R}^{N_e}$ , the error in the objective function gradient is bounded by

$$\|\nabla J(\psi) - \nabla J_k(\psi)\|_2 \leq \sigma_{\max}(C) \|r(u_k^{\star}(\psi); \boldsymbol{\rho}^{\star}(\psi))\|_2 + \sigma_{\max}(D) \|r^{\mathrm{adj}}(\boldsymbol{\lambda}_k^{\star}(\psi); \boldsymbol{\rho}^{\star}(\psi))\|_2,$$

where the entries of matrices  $C \in \mathbb{R}^{N_e \times N_u}$  and  $D \in \mathbb{R}^{N_e \times N_u}$  are given by

$$\boldsymbol{C}_{pm} = -\frac{\partial \boldsymbol{\rho}_{q}^{\star}}{\partial \psi_{p}} \left[ \int_{\theta=0}^{1} \frac{\partial^{2} j}{\partial \boldsymbol{\rho}_{q} \partial \boldsymbol{u}_{s}} (\theta \boldsymbol{u}^{\star} + (1-\theta) \boldsymbol{u}_{k}^{\star}) d\theta - \boldsymbol{\lambda}_{k,i}^{\star} \int_{\theta=0}^{1} \frac{\partial^{2} \boldsymbol{r}_{i}}{\partial \boldsymbol{\rho}_{q} \partial \boldsymbol{u}_{s}} (\theta \boldsymbol{u}^{\star} + (1-\theta) \boldsymbol{u}_{k}^{\star}) d\theta - \boldsymbol{\lambda}_{k,i}^{\star} \int_{\theta=0}^{1} \frac{\partial^{2} \boldsymbol{r}_{i}}{\partial \boldsymbol{\rho}_{q} \partial \boldsymbol{u}_{s}} (\theta \boldsymbol{u}^{\star} + (1-\theta) \boldsymbol{u}_{k}^{\star}) d\theta \right] \boldsymbol{K}_{sm}^{-1}, \quad p = 1, \dots, N_{e}, \ m = 1, \dots, N_{u},$$

$$(24)$$

$$(24)$$

$$(24)$$

$$(24)$$

$$(24)$$

$$(24)$$

$$(25)$$

$$\boldsymbol{D}_{pm} = \frac{\partial \boldsymbol{\rho}_{q}^{\star}}{\partial \boldsymbol{\psi}_{p}} \frac{\partial \boldsymbol{r}_{i}}{\partial \boldsymbol{\rho}_{q}} (\boldsymbol{u}^{\star}) (\boldsymbol{K}^{-1})_{im}, \quad p = 1, \dots, N_{e}, \ m = 1, \dots, N_{\boldsymbol{u}},$$
(26)

where all variables and forms evaluated about  $\psi$  and  $\rho^{\star}(\psi)$ , and the summation on repeated indices is implied.

**Remark 10.** If the objective function  $j : \mathbb{R}^{N_u} \to \mathbb{R}$  is linear, then the matrix A given by (22) and consequently B vanishes. As a result, the adjoint and output error estimates in Theorems 2 and 3 simplify to

$$\begin{split} \|\boldsymbol{\lambda}^{\star}(\boldsymbol{\psi}) - \boldsymbol{\lambda}_{k}^{\star}(\boldsymbol{\psi})\|_{\boldsymbol{K}(\boldsymbol{\rho}^{\star}(\boldsymbol{\psi}))} &\leqslant \sigma_{\min}(\boldsymbol{K}(\boldsymbol{\rho}^{\star}(\boldsymbol{\psi})))^{-1} \|\boldsymbol{r}^{\mathrm{adj}}(\boldsymbol{\lambda}_{k}^{\star}(\boldsymbol{\psi});\boldsymbol{\rho}^{\star}(\boldsymbol{\psi}))\|_{2}, \\ |J(\boldsymbol{\psi}) - J_{k}(\boldsymbol{\psi})| &\leqslant \sigma_{\min}(\boldsymbol{K}(\boldsymbol{\rho}^{\star}(\boldsymbol{\psi})))^{-1} \|\boldsymbol{r}(\boldsymbol{u}_{k}^{\star}(\boldsymbol{\psi});\boldsymbol{\rho}^{\star}(\boldsymbol{\psi}))\|_{2} \|\boldsymbol{r}^{\mathrm{adj}}(\boldsymbol{\lambda}_{k}^{\star}(\boldsymbol{\psi});\boldsymbol{\rho}^{\star}(\boldsymbol{\psi}))\|_{2}. \end{split}$$

In addition, in Theorem 4, the last term of C in (25) vanishes.

**Remark 11.** For the compliance output, the objective value and gradient error estimates further simplify to

$$\begin{aligned} |J(\boldsymbol{\psi}) - J_k(\boldsymbol{\psi})| &\leq \sigma_{\min}(\boldsymbol{K}(\boldsymbol{\rho}^{\star}(\boldsymbol{\psi})))^{-1} \|\boldsymbol{r}(\boldsymbol{u}_k^{\star}(\boldsymbol{\psi}); \boldsymbol{\rho}^{\star}(\boldsymbol{\psi}))\|_2^2, \\ |\nabla J(\boldsymbol{\psi}) - \nabla J_k(\boldsymbol{\psi})\|_2 &\leq (\sigma_{\max}(\boldsymbol{C}) + \sigma_{\max}(\boldsymbol{D})) \|\boldsymbol{r}(\boldsymbol{u}_k^{\star}(\boldsymbol{\psi}); \boldsymbol{\rho}^{\star}(\boldsymbol{\psi}))\|_2 \end{aligned}$$

because  $\boldsymbol{\lambda}_k^{\star}(\boldsymbol{\psi}) = \boldsymbol{u}_k^{\star}(\boldsymbol{\psi})$  and  $\boldsymbol{r}(\cdot;\cdot) = \boldsymbol{r}^{\mathrm{adj}}(\cdot;\cdot).$ 

We may also obtain a "looser-version" of Theorem 3, which does not involve the adjoint residual:

**Theorem 5.** For any given  $\psi \in \mathbb{R}^{N_e}$ , the error in the objective function is bounded by

$$|J(\boldsymbol{\psi}) - J_k(\boldsymbol{\psi})| \leq \|\boldsymbol{\lambda}^\star\|_2 \|\boldsymbol{r}(\boldsymbol{u}_k^\star(\boldsymbol{\psi});\boldsymbol{\rho}^\star(\boldsymbol{\psi}))\|_2 + \sigma_{\max}(\boldsymbol{B}) \|\boldsymbol{r}(\boldsymbol{u}_k^\star(\boldsymbol{\psi});\boldsymbol{\rho}^\star(\boldsymbol{\psi}))\|_2^2,$$

where  $\boldsymbol{B}$  is given by (23).

Theorems 1–5 show that all quantities that are relevant in topology optimization—and in particular the objective function value and the associated gradient —are well approximated by the ROM as long as the

primal and adjoint residuals are small. In other words, the primal and adjoint residuals serve as an indicator of the errors in the ROM approximations (up to a constant). We will leverage this observation to devise residual-aware ROM-accelerated topology optimization strategies in Section 4.

## 3.4. Computational cost

We now assess the (online) computational cost of the ROM solution and the associated residual.

Solution evaluation. We first analyze the cost of ROM solution evaluation:  $\rho^{\star}(\psi) \mapsto \hat{u}_k(\psi)$ . We consider the evaluation of the primal solution; the cost for the adjoint solution can be analyzed in a similar manner. Given the density distribution  $\rho^{\star}(\psi) \in \mathbb{R}^{N_e}$  and a reduced basis matrix  $\Phi_k \in \mathbb{R}^{N_u \times k}$ , we decompose the computation of the ROM solution  $u_k(\rho) \in \mathbb{R}^{N_u}$  into three steps and assess the associated costs:

1. Assembly of the ROM stiffness matrix and load vector: given  $\rho^{\star}(\psi) \in \mathbb{R}^{N_e}$ , assemble

$$\hat{\boldsymbol{K}}_{k}(\boldsymbol{\rho}^{\star}(\boldsymbol{\psi})) = \sum_{e=1}^{N_{e}} \alpha(\rho_{e}^{\star}(\boldsymbol{\psi}))(\boldsymbol{\mathbf{P}}_{e}^{T}\boldsymbol{\Phi}_{k})^{T}\boldsymbol{K}_{e}(\boldsymbol{\mathbf{P}}_{e}^{T}\boldsymbol{\Phi}_{k}) \text{ and } \hat{\boldsymbol{f}}_{k} = \sum_{e=1}^{N_{e}} (\boldsymbol{\mathbf{P}}_{e}^{T}\boldsymbol{\Phi}_{k})^{T}\boldsymbol{f}_{e}.$$

The computation of  $\hat{K}_k(\rho^{\star}(\psi))$  dominates the cost of this step. The operation count is  $N_e(2k(N_u^e)^2 + 2k^2N_u^e)$ ; assuming  $k \geq N_u^e$ , the cost is hence  $\approx 2N_u^ek^2N_e$ . For  $\mathbb{Q}^1$  finite elements in two and three dimensions, the cost is  $\approx 16k^2N_e$  and  $48k^2N_e$ , respectively. The cost of this step scales linearly with the number of finite elements  $N_e$  and quadratically with the dimension of the reduced basis space k. We also note that  $\hat{f}_k$  is independent of  $\rho^{\star}(\psi)$ , and hence  $\hat{f}_k$  needs to be recomputed only when the reduced basis  $\Phi_k$  is updated; this is unlike  $\hat{K}_k(\rho^{\star}(\psi))$  which must be recomputed for every new density  $\rho^{\star}(\psi)$  encountered during the optimization procedure.

2. Solution of the ROM linear system: find  $\hat{u}_k(\psi) \in \mathbb{R}^k$  such that

$$\hat{K}_k(\boldsymbol{
ho}^{\star}(\boldsymbol{\psi}))\hat{u}_k^{\star}(\boldsymbol{\psi}) = \hat{f}_k \text{ in } \mathbb{R}^k.$$

The solution of the linear system requires  $\approx k^3/3$  operations using Cholesky factorization.

3. Representation of the solution in the original vector space

$$\boldsymbol{u}_{k}^{\star}(\boldsymbol{\psi}) = \boldsymbol{\Phi}_{k} \hat{\boldsymbol{u}}_{k}^{\star}(\boldsymbol{\psi}).$$

The multiplication requires  $2N_{u}k$  operations. For  $\mathbb{Q}^{1}$  finite element in two and three dimensions,  $N_{u} \approx dN_{e}$  and hence the cost of this step is  $\approx 4kN_{e}$  and  $6kN_{e}$ , respectively. The cost of this step scales linearly with both  $N_{e}$  and k.

The first step dominates the overall computational cost, and hence the cost of finding the ROM solution is approximately  $2(N_{\boldsymbol{u}}^e)k^2N_e$  (assuming  $k \gtrsim N_{\boldsymbol{u}}^e$ ); for  $\mathbb{Q}^1$  finite element in two and dimensions, the cost is  $\approx 16k^2N_e$  and  $48k^2N_e$ , respectively.

Residual evaluation. We next analyze the cost of evaluating the 2-norm of the residual:  $\hat{u}_k^*(\psi) \times \rho^*(\psi) \mapsto \|r(\Phi_k \hat{u}_k^*(\psi); \rho^*(\psi))\|_2$ . In particular, our interest is in the marginal cost of the residual evaluation for many different densities  $\rho^*(\psi)$  and ROM coefficients  $\hat{u}_k(\psi)$  for a fixed reduced basis  $\Phi_k$ . To minimize the marginal cost, we first precompute the density-independent quantity

$$\boldsymbol{A}_{e} = \boldsymbol{K}_{e}(\boldsymbol{P}_{e}^{T}\boldsymbol{\Phi}_{k}) \text{ in } \mathbb{R}^{N_{\boldsymbol{u}}^{e} \times k}$$

for each  $e = 1, ..., N_e$ . This computation requires  $(N_u^e)^2 k N_e$  operations, but can be performed once and for all for a fixed  $\Phi_k$ . Given the precomputed quantity  $A_e$ , the computation of the residual for each  $\rho^*(\psi)$  and the associated solution  $\hat{u}_k(\psi)$  is performed in two steps:

1. Construction of the residual vector  $r(u_k^{\star}(\psi); \rho^{\star}(\psi))$ : compute

$$oldsymbol{r}(oldsymbol{u}_k^{\star}(oldsymbol{\psi});oldsymbol{
ho}^{\star}(oldsymbol{\psi})) = \sum_{e=1}^{N_e} oldsymbol{P}_e[lpha(
ho_e^{\star}(oldsymbol{\psi}))oldsymbol{A}_e \hat{oldsymbol{u}}_k^{\star}(oldsymbol{\psi})] - oldsymbol{f} \quad ext{in } \mathbb{R}^{N_u}.$$

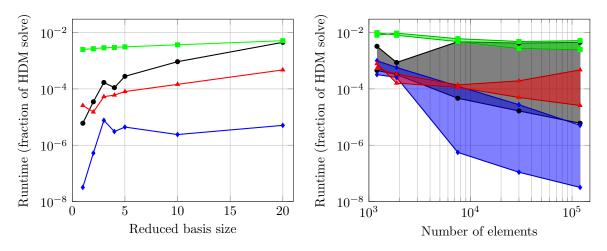


Figure 2: A decomposition of the runtime to perform the mappings  $\boldsymbol{u}_{k}^{*}: \boldsymbol{\rho} \mapsto \mathbb{R}^{N_{u}}$  and  $(\boldsymbol{u}, \boldsymbol{\rho}) \mapsto \|\boldsymbol{r}(\boldsymbol{u}, \boldsymbol{\rho})\|_{2}$  for a typical two-dimensional problem as a function of reduced basis size for a fixed mesh with  $600 \times 200 \mathbb{Q}^{1}$  elements (left) and as a function of mesh size for reduced basis sizes of  $k \in [5, 20]$  (*right*): evaluation and assembly of  $\hat{\boldsymbol{K}}_{k}(\boldsymbol{\rho})$  ( $\boldsymbol{--}$ ); solution of reduced elasticity equations ( $\boldsymbol{--}$ ); reconstruction of  $\boldsymbol{u}_{k} = \boldsymbol{\Phi}_{k} \hat{\boldsymbol{u}}_{k}$  ( $\boldsymbol{--}$ ); and evaluation of  $\|\boldsymbol{r}(\boldsymbol{u}, \boldsymbol{\rho})\|_{2}$  ( $\boldsymbol{--}$ ). In the right plot, for a fixed color, the lower line corresponds to a reduced basis of size k = 5, the upper line corresponds to k = 20, and the shaded region corresponds to  $k \in (5, 20)$ .

The two major costs of the evaluation are associated with (i) the computation of  $[\alpha(\rho_e^*(\psi))A_e u_k(\psi)]$ , which requires  $\approx N_u^e k N_e$  operations, and (ii) the assembly  $\sum_{e=1}^{N_e} P_e[\cdot]$ , which is  $\mathcal{O}(N_u^e N_e)$  (though the actual cost is highly dependent on the implementation and computer architecture). For a sufficiently large k, the overall cost is  $\approx N_u^e k N_e$ ; for  $\mathbb{Q}^1$  finite element in two and three dimensions, the cost is  $\approx 8k N_e$  and  $24k N_e$ .

2. Evaluation of the 2-norm  $\|\boldsymbol{r}(\boldsymbol{u}_k^{\star}(\boldsymbol{\psi}); \boldsymbol{\rho}^{\star}(\boldsymbol{\psi}))\|_2$ . This cost of the norm evaluation is  $\approx 2N_u$ . For  $\mathbb{Q}^1$  finite elements in two and three dimensions, the cost is  $\approx 4N_e$  and  $6N_e$ , respectively.

The first step dominates the overall computational cost, and hence the marginal cost of evaluating the residual is approximately  $\approx N_{u}^{e}kN_{e}$ , which evaluates to  $\approx 8kN_{e}$  and  $24kN_{e}$  for  $\mathbb{Q}^{1}$  finite element in two and three dimensions. For a sufficiently large k, the marginal cost of residual evaluation is insignificant compared to the cost of the solution evaluation.

We compare the cost of the ROM analysis to the finite element analysis. For the finite element analysis, we consider the MBB beam configuration in Section 5.1, which has three times as many  $\mathbb{Q}^1$  elements in the first dimension as in the second, and we employ a direct solver with an asymptotically optimal (i.e., nested dissection) ordering. We recall from Section 2.5 that the computational cost for the finite element analysis in two and three dimensions are  $\mathcal{O}(N_e^{3/2})$  and  $\mathcal{O}(N_e^2)$ , respectively. (We also note that the storage requirement in two and three dimensions are  $\mathcal{O}(N_e \log(N_e))$  and  $\mathcal{O}(N_e^{4/3})$ .)

To provide a concrete cost assessment of the ROM approximation in topology optimization, we show in Figure 2 a breakdown of the ROM runtime as a fraction of the HDM runtime. Consistent with the theory, for a sufficiently large k the dominant cost of the ROM solve and residual evaluation is associated with the construction of the ROM stiffness matrix; nevertheless, the runtime for the assembly is a small fraction of the HDM solve, varying from  $\approx 0.3\%$  for k = 5 to  $\approx 1\%$  for k = 20. In other words, we can perform  $\approx 100$  ROM solves and residual evaluations in the time it takes to complete a single HDM solve.

## 4. Globally convergent, error-aware trust-region method for efficient topology optimization

In this section, we introduce an extension of the error-aware trust-region method developed in [45] for unconstrained problems to problems with convex constraints. We specialize the method to the present topology optimization setting and use the projection-based ROM introduced in Section 3 as the trust-region model and the residual as the error-aware trust-region constraint. Global convergence theory for the proposed method is provided in Appendix B.

#### 4.1. Error-aware trust-region method

We begin by introducing the proposed error-aware trust-region method as a general method to solve an optimization problem with convex constraints. To this end, consider the following abstract optimization problem on a convex set  $\mathcal{C} \subset \mathbb{R}^N$ :

$$\min_{\boldsymbol{x} \in \mathcal{C}} F(\boldsymbol{x}),$$
 (27)

where  $F : \mathcal{C} \to \mathbb{R}$  and  $\mathcal{C}$  satisfy the following assumptions:

Assumption 1 (Constraints). The constrained set  $\mathcal{C} \subset \mathbb{R}^N$  satisfies the following conditions:

- 1)  $\mathcal{C} = \bigcap_{i=1}^{m} \mathcal{C}_i$ , where  $\mathcal{C}_i = \{ \boldsymbol{x} \in \mathbb{R}^N \mid c_i(\boldsymbol{x}) \ge 0 \}$  and each  $c_i : \mathbb{R}^N \to \mathbb{R}$  is twice continuously differentiable on  $\mathbb{R}^N$ ;
- 2) C is nonempty, closed, convex; and
- 3) a first-order constraint qualification holds at any critical point of (27).

Assumption 2 (Objective function). For a domain  $\mathcal{C} \subset \mathbb{R}^N$  that satisfies Assumption 1, the objective function  $F : \mathcal{C} \to \mathbb{R}$  satisfies the following conditions:

- 1) F is twice continuously differentiable on C;
- 2) F is bounded from below on C; and
- 3)  $\|\nabla^2 F\|_2$  is bounded on  $\mathcal{C}$ .

To solve (27), we introduce Algorithm 1 that produces a sequence of points  $\{x_k\}_{k=1}^{\infty}$ , which we call *trust-region centers*, that converges to a first-order critical point. We use the following criticality measure

$$\chi(\boldsymbol{x}) \coloneqq \left| \min_{\substack{\boldsymbol{x} + \boldsymbol{d} \in \mathcal{C} \\ \|\boldsymbol{d}\|_2 \leqslant 1}} \langle \nabla F(\boldsymbol{x}), \boldsymbol{d} \rangle \right|,$$
(28)

where  $\chi(\boldsymbol{x}^*) = 0$  implies  $\boldsymbol{x}^*$  is a first-order critical point of (27) [15]. At each trust-region center  $\boldsymbol{x}_k$ , we introduce an inexpensive model  $m_k : \mathcal{C} \to \mathbb{R}$  intended to approximate the objective function F in the error-aware trust region

$$\mathcal{B}_k := \left\{ \boldsymbol{x} \in \mathcal{C} \mid \vartheta_k(\boldsymbol{x}) \leqslant \Delta_k \right\},\tag{29}$$

where  $\vartheta_k : \mathcal{C} \to \mathbb{R}_{\geq 0}$  is the trust-region constraint and  $\Delta_k \in \mathbb{R}_{>0}$  is the trust-region radius. Standard trustregion algorithms take  $\vartheta_k(\boldsymbol{x}) = \|\boldsymbol{x} - \boldsymbol{x}_k\|_2$ ; however, we generalize the notion of a trust-region constraint to allow for trust regions that take into account the *error* in the approximation model. We require the approximation models and trust-region constraints to satisfy the following assumptions:

Assumption 3 (Approximation model). For a domain  $C \subset \mathbb{R}^N$  that satisfies Assumption 1, approximation models  $m_k : C \to \mathbb{R}$  associated with trust-region centers  $x_k \in C$ ,  $k \in \mathbb{N}$ , satisfy the following conditions:

1)  $m_k$  is twice continuously differentiable on C;

2) 
$$m_k(\boldsymbol{x}_k) = F(\boldsymbol{x}_k)$$

- 3)  $\nabla m_k(\boldsymbol{x}_k) = \nabla F(\boldsymbol{x}_k);$
- 4) there exists  $\beta > 0$  (independent of k) such that  $\beta_k \leq \beta$  for all  $k \in \mathbb{N}$ , where

$$\beta_k := 1 + \max_{\boldsymbol{x} \in \mathcal{C}} \left\| \nabla^2 m_k(\boldsymbol{x}) \right\|_2.$$
(30)

Assumption 4 (Trust-region constraint). For a domain  $C \subset \mathbb{R}^N$  that satisfies Assumption 1, the trustregion constraints  $\vartheta_k : C \to \mathbb{R}_{\geq 0}$  associated with the trust-region centers  $x_k \in C$ ,  $k \in \mathbb{N}$ , satisfy the following conditions:

- 1)  $\vartheta_k$  is twice continuously differentiable on  $\mathcal{C}$ ;
- 2) there exists  $\kappa_{\nabla\vartheta} > 0$  (independent of k) such that  $\max_{\boldsymbol{x}\in\mathcal{C}} \|\nabla\vartheta_k(\boldsymbol{x})\| \leq \kappa_{\nabla\vartheta}$  for all  $k\in\mathbb{N}$ ;

3) 
$$\vartheta_k(\boldsymbol{x}_k) = 0;$$

4) there exist  $\zeta > 0$  and  $\nu > 1$  (independent of k) such that  $|F(\mathbf{x}) - m_k(\mathbf{x})| \leq \zeta \vartheta_k(\mathbf{x})^{\nu}$  for all  $\mathbf{x} \in \mathcal{B}_k$ .

## Algorithm 1 Error-aware trust-region method with convex constraints

1: Initialization: Given

 $x_0 \in C, \Delta_0, \Delta_{\max}, 0 < \gamma_1 < \gamma_2 < 1, 0 < \eta_1 < \eta_2 < 1$ 

- 2: Model and constraint update: Choose a model  $m_k : \mathcal{C} \to \mathbb{R}$  and trust-region constraint  $\vartheta_k : \mathcal{C} \to \mathbb{R}$  that satisfy Assumptions 3 and 4.
- 3: Step computation: Approximately solve the trust-region subproblem

$$\min_{\boldsymbol{x}\in\mathcal{B}_k}\ m_k(\boldsymbol{x})$$

for a candidate step  $\hat{x}_k$  that satisfies the fraction of Cauchy decrease condition (32).

4: Actual-to-predicted reduction: Compute actual-to-predicted reduction ratio approximation

$$\varrho_k := \frac{F(\boldsymbol{x}_k) - F(\hat{\boldsymbol{x}}_k)}{m_k(\boldsymbol{x}_k) - m_k(\hat{\boldsymbol{x}}_k)}.$$

5: Step acceptance:

 $\text{if} \quad \varrho_k \geqslant \eta_1 \quad \text{ then } \quad x_{k+1} = \hat{x}_k \quad \text{ else } \quad x_{k+1} = x_k \quad \text{ end if } \\$ 

# 6: Trust region update:

if	$\varrho_k < \eta_1$	$\mathbf{then}$	$\Delta_{k+1} \in [\gamma_1 \Delta_k, \gamma_2 \Delta_k]$	end if
if	$\varrho_k \in [\eta_1, \eta_2)$	$\mathbf{then}$	$\Delta_{k+1} \in [\gamma_2 \Delta_k, \Delta_k]$	end if
if	$\varrho_k \geqslant \eta_2$	then	$\Delta_{k+1} \in \left[\Delta_k, \Delta_{\max}\right]$	end if

The error-aware trust-region algorithm is described in Algorithm 1. The algorithm is initialized from an initial guess for the optimization solution  $x_0 \in C$ , an initial trust-region radius  $\Delta_0$ , and a number of other (standard) constants [15]. If the starting point is not feasible (i.e.,  $x_0 \notin C$ ), an auxiliary feasibility restoration problem is solved to obtain a feasible initial guess. At iteration k, an approximation model and trust-region constraint are constructed that satisfy Assumptions 3 and 4 to generate the trust-region subproblem

$$\min_{\boldsymbol{x}\in\mathcal{B}_{k}}m_{k}(\boldsymbol{x}).$$
(31)

We (approximately) solve this subproblem whose solution, denoted  $\hat{x}_k$ , is a *candidate* for the next trustregion center  $x_{k+1}$ . It is important to note that the trust-region subproblem does not need to be solved exactly; it only needs to find a point that satisfies the *fraction of Cauchy decrease condition*:

$$m_k(\boldsymbol{x}_k) - m_k(\hat{\boldsymbol{x}}_k) \ge \kappa \chi(\boldsymbol{x}_k) \min\left[\frac{\chi(\boldsymbol{x}_k)}{\beta_k}, \kappa' \Delta_k, 1\right],$$
(32)

where  $\kappa \in (0, 1)$  and  $\kappa' > 0$  are constants (independent of k), and  $\beta_k$  is given by (30). Theorem 6 establishes the existence of such a point within the trust region.

**Theorem 6.** Suppose Assumptions 1.1–1.3, 2.1, 3.1–3.4, 4.1–4.3 hold. Then there exists a point  $\mathbf{x} \in \mathcal{B}_k$  that satisfies the fraction of (generalized) Cauchy decrease condition (32) for  $\kappa' = \kappa_{\nabla\vartheta}^{-1}$ : i.e.,

$$m_k(\boldsymbol{x}_k) - m_k(\boldsymbol{x}) \ge \kappa \chi(\boldsymbol{x}_k) \min\left[\frac{\chi(\boldsymbol{x}_k)}{\beta_k}, \kappa_{\nabla\vartheta}^{-1} \Delta_k, 1\right].$$
(33)

*Proof.* See Appendix B.

Finally, we compute the actual-to-predicted reduction,

$$\varrho_k \coloneqq \frac{F(\boldsymbol{x}_k) - F(\hat{\boldsymbol{x}}_k)}{m_k(\boldsymbol{x}_k) - m_k(\hat{\boldsymbol{x}}_k)},\tag{34}$$

and use it to assess whether to accept or reject the candidate step as the next trust-region center. If  $\rho_k > \eta_1$ for some constant  $\eta_1 \in (0, 1)$ , the candidate is accepted; otherwise it is rejected. In addition, the actualto-predicted reduction is used to modify the trust-region radius for the next iteration. If  $\rho_k < \eta_1$ , the step is called *unsuccessful* and the radius is decreased to  $\Delta_{k+1} \in [\gamma_1 \Delta_k, \gamma_2 \Delta_k]$ , where  $0 < \gamma_1 < \gamma_2 < 1$ . If  $\rho_k \in [\eta_1, \eta_2)$ , where  $\eta_2 \in (\eta_1, 1)$  is a constant, the step is considered *successful* and the radius is updated to lie in the range  $\Delta_{k+1} = [\gamma_2 \Delta_k, \Delta_k]$  (usually  $\Delta_{k+1} = \Delta_k$ ). Finally, if  $\rho_k \ge \eta_2$ , the step is called *very successful* and the radius is increased or kept the same. We terminate Algorithm 1 when  $\|\boldsymbol{x}_k - P_{\mathcal{C}}(\boldsymbol{x}_k - \nabla F(\boldsymbol{x}_k))\|$ falls below a predefined tolerance, where  $P_{\mathcal{C}}$  is the projection operator onto the feasible set  $\mathcal{C}$ .

This error-aware trust-region algorithm (Algorithm 1) is globally convergent: for any  $x_0 \in C$  and  $\Delta_0 \in \mathbb{R}_{>0}$ , the algorithm generates a sequence  $\{x_k\}_{k=1}^{\infty}$  such that any convergent subsequence converges to a first-order critical point of (27). The result is summarized in the following theorem:

**Theorem 7.** Suppose Assumptions 1.1–1.3, 2.1–2.3, 3.1–3.4, 4.1–4.4 hold. Then

$$\liminf_{k \to \infty} \chi(\boldsymbol{x}_k) = 0, \tag{35}$$

where  $\chi : \mathcal{C} \to \mathbb{R}$  is the criticality measure (28).

*Proof.* See Appendix B.

## 4.2. Error-aware trust-region method for topology optimization

We propose an error-aware trust-region method (Section 4.1) to efficiently solve the topology optimization problem (11) using projection-based ROMs introduced in Section 3 as the approximation model. The topology optimization problem (11) exactly fits the form of the general optimization problem (27), where the optimization variables are the unfiltered element densities  $\boldsymbol{x} := \boldsymbol{\psi} \in \mathbb{R}^{N:=N_e}$ , the objective function is the topology optimization objective function (10)

$$F(\boldsymbol{\psi}) \coloneqq J(\boldsymbol{\psi}) \coloneqq j(\boldsymbol{u}_{\boldsymbol{u}}^{\star}(\boldsymbol{\psi}), \boldsymbol{\rho}^{\star}(\boldsymbol{\psi})), \tag{36}$$

and the constraint set is the intersection of the simple bounds and volume constraint

$$\mathcal{C} \coloneqq \left\{ \boldsymbol{\psi} \in \boldsymbol{\Psi} \coloneqq [0,1]^{N_e} \; \middle| \; \sum_{e=1}^{N_e} \psi_e |\Omega_e| \leqslant V \right\}.$$
(37)

As we will see in Theorem 8, the objective function and constraint satisfy Assumptions 1 and 2.

**Remark 12.** Assumptions 1 and 2 include a range of practical topology optimization problems; however, they preclude problems with nonlinear, non-convex constraints that involve the structural state (e.g., stress bounds). Such problems would require a trust-region method that explicitly accounts for state-dependent constraints, e.g., sequential quadratic programming.

We now outline the procedure to construct an approximation model based using projection-based reducedorder models (Section 3) that satisfies the requirements for global convergence in Assumption 3. Suppose

k trust-region iterations have been completed and we collected the density fields defining the trust-region centers

$$\boldsymbol{\Psi}_k \coloneqq (\boldsymbol{\psi}^{(0)}, \dots, \boldsymbol{\psi}^{(k)})$$

We collect the associated primal and adjoint solutions in matrices of the form

$$U_k := [\boldsymbol{u}^{\star}(\boldsymbol{\psi}^{(0)}), \cdots, \boldsymbol{u}^{\star}(\boldsymbol{\psi}^{(k)})] \in \mathbb{R}^{N_{\boldsymbol{u}} \times (k+1)},$$
$$\boldsymbol{\Lambda}_k := [\boldsymbol{\lambda}^{\star}(\boldsymbol{\psi}^{(0)}), \cdots, \boldsymbol{\lambda}^{\star}(\boldsymbol{\psi}^{(k)})] \in \mathbb{R}^{N_{\boldsymbol{u}} \times (k+1)},$$

and apply POD to the first k snapshots to obtain "compressed" matrices

where  $\text{POD}_n : \mathbb{R}^{N_u \times (k-1)} \to \mathbb{R}^{N_u \times n}$  applies the singular value decomposition to the input matrix U (resp.  $\Lambda$ ) and extract the first n left singular vectors to form  $\Phi_n^{U,\text{POD}}$  (resp.  $\Phi_n^{\Lambda,\text{POD}}$ ). We combine the POD bases and the primal and adjoint solution at the trust-region center,  $u^*(\psi^{(k)})$  and  $\lambda^*(\psi^{(k)})$ , and orthonormalize the resulting matrix using the Gram-Schmidt procedure to obtain the reduced basis (matrix):

$$\boldsymbol{\Phi}_{j_k} = \operatorname{GramSchmidt}([\boldsymbol{\Phi}_{n_k}^{\boldsymbol{U}_{k-1}, \operatorname{POD}}, \boldsymbol{\Phi}_{n_k}^{\boldsymbol{\Lambda}_{k-1}, \operatorname{POD}}, \boldsymbol{u}^{\star}(\boldsymbol{\psi}^{(k)}), \boldsymbol{\lambda}^{\star}(\boldsymbol{\psi}^{(k)})]) \in \mathbb{R}^{N_{\boldsymbol{u}} \times j_k},$$
(38)

where  $n_k \in \{0, 1, ..., k-1\}$  is the number of vectors retained after POD is applied to the primal and adjoint snapshot matrices and  $j_k := 2(n_k + 1)$  is the size of the reduced basis.

Then the approximation model is the ROM objective function (21):

$$m_k(\boldsymbol{\psi}) \coloneqq J_{j_k}(\boldsymbol{\psi}) \coloneqq j(\boldsymbol{u}_{j_k}^{\star}(\boldsymbol{\psi}), \boldsymbol{\rho}^{\star}(\boldsymbol{\psi})), \tag{39}$$

where  $u_{j_k}^{\star}(\psi)$  is the solution of the ROM associated with the basis  $\Phi_{j_k}$ . The choice of basis in (38) guarantees that

$$\boldsymbol{u}^{\star}(\boldsymbol{\psi}^{(k)}), \boldsymbol{\lambda}^{\star}(\boldsymbol{\psi}^{(k)}) \in \operatorname{Img}(\boldsymbol{\Phi}_{j_k})$$

regardless of  $n_k$ . Hence by Remarks 7 and 9, the primal and adjoint solution of the ROM will be exact at the trust-region center  $\psi^{(k)}$ :

$$oldsymbol{u}^{\star}(oldsymbol{\psi}^{(k)}) = oldsymbol{u}_{j_k}^{\star}(oldsymbol{\psi}^{(k)}), \quad oldsymbol{\lambda}^{\star}(oldsymbol{\psi}^{(k)}) = oldsymbol{\lambda}_{j_k}^{\star}(oldsymbol{\psi}^{(k)}).$$

As a result, the approximation model and its gradient agree with the original topology optimization objective at the trust-region center (Theorem 3), which establishes Assumptions 3.2-3.3, regardless of  $n_k$ .

**Remark 13.** By defining a single ROM from a basis constructed from primal and dual snapshots, it is guaranteed that the ROM objective and gradient evaluations will be consistent with each other [45], which is important for convergence of the trust-region subproblem, particularly when using black-box solvers.

**Remark 14.** For compliance output, the primal and adjoint solutions are identical:  $\lambda^{\star}(\psi^{(i)}) = u^{\star}(\psi^{(i)})$ ,  $i = 0, \ldots, k$ . Hence, we need to construct only the primal snapshot matrix  $U_{k-1}$  and the associated POD matrix  $\Phi_{n_k}^{U_{k-1}, \text{POD}}$ . The reduced basis (matrix) is then given by

$$\boldsymbol{\Phi}_{j_k} = \text{GramSchmidt}([\boldsymbol{\Phi}_{n_k}^{\boldsymbol{U}_{k-1},\text{POD}}, \boldsymbol{u}^{\star}(\boldsymbol{\psi}^{(k)})]) \in \mathbb{R}^{N_{\boldsymbol{u}} \times j_k},$$

where  $j_k = n_k + 1$ . Note that, because the columns of  $\mathbf{\Phi}_{n_k}^{U_{k-1},\text{POD}}$  are orthonormal, we need to perform just one step of Gram-Schmidt to orthonormalize  $\mathbf{u}^{\star}(\boldsymbol{\psi}^{(k)})$  with respect to  $\mathbf{\Phi}_{n_k}^{U_{k-1},\text{POD}}$ .

In this work, we consider two instances of the trust-region constraint. The first is the traditional trustregion constraint of the form

$$\vartheta_k(\boldsymbol{\psi}) \coloneqq \left\| \boldsymbol{\psi} - \boldsymbol{\psi}^{(k)} \right\|_2.$$
(40)

This constraint is simple to implement, efficient to evaluate, and will lead to a globally convergent method [15]; however, it does not account for the error in the approximation model. The other trust-region constraint

we consider is the norm of the primal residual evaluated at the reconstructed ROM state

$$\vartheta_k(\boldsymbol{\psi}) \coloneqq \left\| \boldsymbol{r}(\boldsymbol{u}_{j_k}^{\star}(\boldsymbol{\psi}); \boldsymbol{\rho}^{\star}(\boldsymbol{\psi})) \right\|_2 \tag{41}$$

since it bounds the error in the approximation model (Theorem 3) and provides a notion of an error-aware trust region. Theorem 8 will verify (41) satisfies Assumption 4, thus leading to a globally convergent method. Furthermore, this choice of trust-region constraint is relevant given that the residual norm has proven to be a popular indicator to trigger adaptation to a reduced basis constructed on-the-fly, both in the context of topology optimization [17, 14, 42] and more generally [46]; however, these methods are heuristic and cannot guarantee global convergence. The proposed trust-region framework provides a rigorous setting that can be used to adapt existing methods such that they are guaranteed to converge to a local minima from any starting point.

Algorithm 2 Error-aware trust-region method for efficient topology optimization

1: Initialization: Given

 $\boldsymbol{\psi}^{(0)} \in \mathcal{C}, \, \boldsymbol{U}_0 = \boldsymbol{\Lambda}_0 = arnothing, \, \Delta_0, \, \Delta_{\max}, \, 0 < \gamma_1 < \gamma_2 < 1, \, 0 < \eta_1 < \eta_2 < 1$ 

2: Model and constraint update: Compute HDM primal/adjoint solutions and define reduced basis as

 $\boldsymbol{\Phi}_{j_k} = \operatorname{GramSchmidt}([\operatorname{POD}_{n_k}(\boldsymbol{U}_{k-1}), \operatorname{POD}_{n_k}(\boldsymbol{\Lambda}_{k-1}), \boldsymbol{u}^{\star}(\boldsymbol{\psi}^{(k)}), \boldsymbol{\lambda}^{\star}(\boldsymbol{\psi}^{(k)})])$ 

where  $0 \leq n_k \leq k-1$  and  $j_k = 2(n_k + 1)$ . The approximation model and trust-region constraint are taken as

$$m_k(\boldsymbol{\psi}) \coloneqq J_{j_k}(\boldsymbol{\psi}) \coloneqq j(\boldsymbol{u}_{j_k}^{\star}(\boldsymbol{\psi}), \boldsymbol{\rho}^{\star}(\boldsymbol{\psi})), \qquad \vartheta_k(\boldsymbol{\psi}) \coloneqq \left\| \boldsymbol{r}(\boldsymbol{u}_{j_k}^{\star}(\boldsymbol{\psi}); \boldsymbol{\rho}^{\star}(\boldsymbol{\psi})) \right\|_2$$

and the snapshot matrices are updated for the next iteration

$$\boldsymbol{U}_{k} = \begin{bmatrix} \boldsymbol{U}_{k-1} & \boldsymbol{u}^{\star}(\boldsymbol{\psi}^{(k)}) \end{bmatrix}, \quad \boldsymbol{\Lambda}_{k} = \begin{bmatrix} \boldsymbol{\Lambda}_{k-1} & \boldsymbol{\lambda}^{\star}(\boldsymbol{\psi}^{(k)}) \end{bmatrix}.$$

3: Step computation: Approximately solve the trust-region subproblem

$$\min_{\boldsymbol{\psi}\in\mathcal{B}_k} m_k(\boldsymbol{\psi})$$

for a candidate step  $\hat{\psi}^{(k)}$  that satisfies (32).

4: Actual-to-predicted reduction: Compute actual-to-predicted reduction ratio approximation

$$\varrho_k \coloneqq \frac{J(\boldsymbol{\psi}^{(k)}) - J(\hat{\boldsymbol{\psi}}^{(k)})}{J_k(\boldsymbol{\psi}^{(k)}) - J_k(\hat{\boldsymbol{\psi}}^{(k)})}$$

5: Step acceptance:

$$\text{if} \qquad \varrho_k \geqslant \eta_1 \qquad \text{then} \qquad \psi^{(k+1)} = \hat{\psi}^{(k)} \qquad \text{else} \qquad \psi^{(k+1)} = \psi^{(k)} \qquad \text{end if} \\$$

6: Trust region update:

if	$\varrho_k < \eta_1$	$\mathbf{then}$	$\Delta_{k+1} \in [\gamma_1 \Delta_k, \gamma_2 \Delta_k]$	end if
if	$\varrho_k \in [\eta_1, \eta_2)$	then	$\Delta_{k+1} \in \left[\gamma_2 \Delta_k, \Delta_k\right]$	end if
if	$\varrho_k \geqslant \eta_2$	then	$\Delta_{k+1} \in [\Delta_k, \Delta_{\max}]$	end if

The final error-aware trust-region method based on ROMs for efficient topology optimization is summarized in Algorithm 2.

**Remark 15.** The ROM-based topology optimization method that uses traditional trust regions, i.e., the

trust-region constraint in (40), is given by Algorithm 2 with the definition of  $\vartheta_k$  in Step 2 replaced with (40).

**Remark 16.** Each iteration in Algorithm 2 involves a number of primal and adjoint ROM solutions to solve the trust-region subproblem and a single primal and adjoint HDM solution to evaluate the actual-to-predicted reduction ratio (primal only) and update the reduced basis (both primal and adjoint).

The algorithm produces a sequence of trust-region centers that converges (liminf sense) to a critical point of (11); see Theorem 8.

**Lemma 1.** Suppose the output functional  $j : \mathbb{R}^{N_u} \times P \to \mathbb{R}$  is twice continuously differentiable, and we choose  $\vartheta_k(\boldsymbol{\psi}) := \|\boldsymbol{r}(\boldsymbol{u}_{j_k}^{\star}(\boldsymbol{\psi}); \boldsymbol{\rho}^{\star}(\boldsymbol{\psi}))\|_2^{1-\epsilon}$  for  $\epsilon \in (0, 1)$ . The error-aware trust-region method based on ROMs for topology optimization satisfy Assumptions 1-4. For  $\epsilon = 0$ , all conditions except the fourth condition of Assumption 4 are satisfied.

*Proof.* See Lemmas 4–7 in Appendix C.

**Remark 17.** In practice we set  $\epsilon = 0$  in Lemma 1. As a result, the fourth condition of Assumption 4 is not satisfied.

**Theorem 8.** Consider the optimization problem in (27) with the objective function (36) where  $j : \mathbb{R}^{N_u} \times P \rightarrow \mathbb{R}$  is twice continuously differentiable with respect to both of its arguments and the feasible set is defined in (37) with  $V \ge \sum_{e=1}^{N_e} \rho_l |\Omega_e|$ . Then the sequence of trust-region centers produced by Algorithm 2 satisfies

$$\liminf_{k \to \infty} \chi(\boldsymbol{\psi}^{(k)}) = 0 \tag{42}$$

regardless of  $n_k$ .

*Proof.* The result is a direct consequence of Lemma 1 and Theorem 7.

To close, we discuss two pertinent details for the implementation of Algorithm 2 in practice. First, the global convergence theory is independent of  $n_k$ ; however, the behavior of the algorithm does depend on  $n_k$ . For example, if we take  $n_k = 0$ , each ROM solve will be extremely fast (since  $j_k = 2$  for all k), but the ROM will have little predictive capability and a large number of trust-region center updates will be required. On the other end of the spectrum, choosing  $n_k = k - 1$  will lead to expensive ROM solves when k becomes large; however, fewer HDM solves will be required because the ROM basis will be as rich as possible. The approach we take is to choose

$$n_k = \min\{k - 1, n_{\max}\},\tag{43}$$

where  $n_{\text{max}}$  is the maximum truncation size for the primal/adjoint reduced-order bases, which guarantees the ROM size will be bounded  $j_k \leq 2(n_{\text{max}} + 1)$ . Thus  $n_{\text{max}}$  should be chosen as large as possible such that individual ROM solves are sufficiently fast.

**Remark 18.** In practice, we only retain the L most recent trust-region centers in  $U_{k-1}$  and  $\Lambda_{k-1}$  and require  $n_{max} \leq L$ , rather than all previous centers. This ensures that POD is applied to at most L snapshots and hence controls the POD cost. Furthermore, since the matrix  $U_{k-1}$  (resp.  $\Lambda_{k-1}$ ) is a low-rank update to  $U_{k-2}$  (resp.  $\Lambda_{k-2}$ ), efficient algorithms for updating the singular value decomposition [12, 14], adapted to the truncated singular value decomposition (POD) in [6, 41, 29], can be used to ensure the POD cost is negligible in comparison to a HDM solve. In the case where k < L, the algorithm in [6, 41, 29, 14] is used to update the POD of  $U_{k-2}$  with the new snapshot to obtain the POD of  $U_{k-1}$  (rank-one update), while in the case where k = L, the POD update also removes the oldest snapshot (rank-two update).

The other practical issue that must be addressed is how to efficiently solve the trust-region subproblem to ensure the fraction of Cauchy decrease condition holds. Given Theorem 6 that establishes the existence of a point in the trust region that satisfies (32), the (global) minimizer of (31) is guaranteed to satisfy (32). Recall from Figure 2 that ROM evaluations are  $\approx 100 \times$  cheaper than HDM evaluations; however, they are not *free* so trust-region subproblem solvers that require hundreds or thousands of ROM evaluations will not be competitive. This immediately eliminates the use of "global" optimization methods due to the large number of objective evaluations required. In addition, our experiments using gradient-based optimization methods to find a local solution to (31) also required several hundred iterations to even converge to relatively loose optimality tolerances. The approach that proved most effective in practice was to use a gradient-based optimization procedure (Method of Moving Asymptotes [39] in this work) to solve

 $\min_{\boldsymbol{\psi}\in\mathcal{C}} m_k(\boldsymbol{\psi}),$ 

i.e., the trust-region subproblem *without* the trust-region constraint, and *terminate* the iterations once the trust-region constraint was violated  $\vartheta_k(\psi) > \Delta_k$ . While this is not guaranteed to produce a step that satisfies the fraction of Cauchy decrease, it works well in practice as we show in the next section.

We conclude the section with a remark on the extension of the proposed framework to other PDEs.

**Remark 19.** While the application focus of this work is density-based topology optimization governed by linear elasticity equations, the proposed ROM-based trust-region framework, at least at the abstract level, can be applied to other PDEs. However, in general an extension would (i) require additional technical ingredients and/or (ii) result in the loss of certain theoretical properties. For instance, consider nonlinear elasticity problems; the construction of an online-efficient ROM for nonlinear PDEs requires so-called hyperreduction by, for example, the empirical interpolation method [10]. As another example, suppose the underlying HDM is not finite-element based; the algebraic formulation of projection-based ROMs in Section 3 would extend to other discretizations (e.g., finite difference), but both our density-based topology optimization formulation and the ROM error analysis build on the variational and finite-element formulation. Finally, suppose the PDE of interest is non-symmetric and/or non-coercive. In these problems, Galerkin ROMs lose the energy optimality property (Remark 5) and the formulation is not guaranteed to be well-posed (Remark 4); it can be advantageous to consider minimum-residual ROMs, whose formulation and analysis are provided in e.g. [25], for these classes of problems.

## 5. Numerical experiments

In this section, we study the performance of the proposed ROM-based trust-region methods for topology optimization on three standard benchmark problems: MBB beam, cantilever beam, and simply supported beam. We will consider two instances of the method, one where the trust region is taken as the sublevel sets of the HDM residual (41), subsequently called ROM-TR-RES, and one with traditional trust regions  $\vartheta_k(\psi) = \|\psi - \psi^{(k)}\|_2$  [15], to be called ROM-TR-DIST; both instances use the same trust-region model  $m_k(\psi)$  based on the reduced-order model. Given its popularity, we use MMA applied to the original (unreduced) topology optimization, referred to as HDM-MMA, as the standard for comparison. In the remainder of this section, we use the terminology *major iteration*, to refer to an update from  $\psi^{(k)}$  to  $\psi^{(k+1)}$ , including rejected steps where  $\psi^{(k+1)} = \psi^{(k)}$ . In all methods considered, a major iteration involves a single HDM evaluation; the ROM-based methods additionally require a number of ROM evaluations.

We use the computational cost required to drive the objective function to within a prescribed tolerance of its optimal value to quantify the performance of the ROM-based optimization algorithms. For all benchmark problems, we take the optimal value of the objective function, denoted  $J^*$ , to be the 2000th iteration of the HDM-MMA algorithm; the algorithm is cutoff at the smallest  $n \in \mathbb{N}$  such that

$$|J(\boldsymbol{\psi}^{(n)}) - J^*| < \epsilon |J^*|, \tag{44}$$

where  $\epsilon > 0$  is the (relative) cutoff tolerance. The computational cost required to converge to a tolerance of  $\epsilon$ , denoted  $C_{\epsilon}$ , will be measured in units of *equivalent HDM solves*, i.e.,

$$C_{\epsilon} = \frac{T_{\epsilon}}{t_{\rm HDM}},\tag{45}$$

where  $T_{\epsilon}$  is the time required for the method under consideration to converge the topology optimization problem to the tolerance  $\epsilon$ , and  $t_{\text{HDM}}$  is the time required for a single HDM solve. Because the dominant cost of topology optimization comes from the HDM and ROM solves,  $T_{\epsilon}$  can be expanded as

$$T_{\epsilon} \approx N_{\rm HDM}^{\epsilon} t_{\rm HDM} + N_{\rm ROM}^{\epsilon} t_{\rm ROM}, \tag{46}$$




Figure 3: Setup and optimal design of MBB beam. The point load  $F_{in} = 0.3$  is implemented as a distributed load of magnitude  $q_{in} = 1$  applied to a segment of length 0.3.

where  $N_{\text{HDM}}^{\epsilon}$  and  $N_{\text{ROM}}^{\epsilon}$  are the number of HDM and ROM solves, respectively, required for the method to converge the objective function to a tolerance  $\epsilon$ , and  $t_{\text{ROM}}$  is the average time required for a single ROM solve. From Figure 2,  $t_{\text{ROM}}$  depends on the size of the reduced basis. In our numerical experiments, we fix the maximum basis size to 20 ( $n_{\text{max}} = 19$ ) and therefore use the conservative estimate of  $t_{\text{ROM}} = \nu t_{\text{HDM}}$ , where  $\nu = 0.01$  from Figure 2. Therefore, the computational cost takes the form

$$C_{\epsilon} = N_{\rm HDM}^{\epsilon} + \nu N_{\rm ROM}^{\epsilon}.$$
(47)

There are a number of user-defined parameters required by the ROM-based trust-region method (Algorithm 2); however, most of these are standard trust-region parameters, and we fix them at reasonable values:  $\gamma_1 = 0.5, \gamma_2 = 1, \eta_1 = 0.1, \eta_2 = 0.75, \Delta_{\text{max}} = 100\Delta_0$ . The remaining parameter,  $\Delta_0$ , is more delicate and potentially problem-specific so we study its impact on the ROM-based trust-region algorithms in the following sections. To ensure  $\Delta_0$  is appropriately scaled, we consider initial trust-region radii of the form

$$\Delta_0 = \tau \left\| \boldsymbol{r}_{\boldsymbol{u}}(\boldsymbol{0}, \boldsymbol{\rho}^{\star}(\boldsymbol{\psi}^{(0)})) \right\|_2, \qquad \Delta_0 = \tau \left\| \boldsymbol{\psi}^{(0)} \right\|_2, \tag{48}$$

for the TR-ROM-RES and TR-ROM-DIST methods, respectively, where  $\psi^{(0)}$  is the (feasible) initial design and  $\tau \in \mathbb{R}_{>0}$  controls the (scaled) initial radius.

**Remark 20.** We compare the proposed methods (ROM-TR-RES and ROM-TR-DIST) to MMA rather than a method with the same algorithmic structure, e.g., a trust-region method with a quadratic model problem constructed from the HDM, due to the popularity of MMA in the topology optimization community. Furthermore, HDM-based trust-region methods require the Hessian of the Lagrangian, which is not practical to compute even in a medium-scale topology optimization setting. For large-scale problems, we could use an approximate subproblem solver, such as the Steihaug-Toint truncated conjugate gradient method [15], that only requires Hessian-vector products, which can be approximated via first-order finite differences at the cost of a single HDM adjoint solve per subproblem iteration; however, the HDM adjoint solves render each subproblem solve relatively expensive. In our numerical experiments, such methods were not competitive with MMA. We hence do not include these methods in the comparisons that follow.

#### 5.1. MBB beam

We begin with the most canonical topology optimization problem: the MBB beam (Figure 3). We use a finite element mesh consisting of  $180 \times 60$  bilinear quadrilateral elements, minimum filtering length scale of R = 0.12, and maximum volume  $V = \frac{1}{2}|\Omega|$ . The optimal design is shown in Figure 3 ( $J^* = 19.96$ ). For the studies in this section, all algorithms are initialized from the same feasible design:  $\psi^{(0)} = 0.5 \cdot 1$ .

First, we demonstrate the significance of embedding the reduced topology optimization problem in the adaptive trust-region framework. To this end, we compare two ROM-accelerated methods (with HDM-MMA

ROM-TR-DIST	$\epsilon$	au	final objective	# HDM solves	$\# \ {\rm ROM} \ {\rm solves}$	$\cot (C_{\epsilon})$
HDM-MMA	0.100	-	21.19	19	-	19.0
	0.050	-	20.71	21	-	21.0
	0.010	-	20.15	32	-	32.0
ROM-TR-RES	0.100	0.10	20.78	13	27	13.3
	0.050	0.10	20.54	14	33	14.3
	0.010	0.10	20.15	23	123	24.2
ROM-TR-DIST	0.100	0.10	20.87	12	29	12.3
	0.050	0.10	20.52	13	35	13.3
	0.010	0.10	20.13	20	100	21.0

Table 1: Performance of HDM-MMA vs. ROM-TR-RES vs. ROM-TR-DIST applied to compliance minimization of the MBB beam as a function of convergence tolerance. The reference value of the optimal objective is  $J^* = 19.96$ .

as the benchmark): ROM-TR-RES, the residual-based trust-region method introduced in Section 4.2; ROM-FIX-RES, an alternative that uses a fixed residual-based "trust-region" radius and does not scrutinize the trust-region step, i.e., accepts any candidate point produced by the trust-region subproblem. ROM-TR-RES ( $\tau = 0.1$ ) requires fewer HDM solves to drive the objective function to a fixed tolerance of the optimal value and converges to  $\epsilon = 0.01$  in 23 major iterations; HDM-MMA requires 32 iterations (Table 1). Furthermore, ROM-TR-RES is rather insensitive to the initial trust-region radius; we consider three orders of magnitude variation in  $\tau \in \{0.01, 0.1, 1, 10\}$  and performance degradation only emerges for the largest values  $\tau \in \{1, 10\}$ . The fastest convergence is obtained with  $\tau = 0.1$ . In contrast, without the trust region adaptivity and candidate scrutiny, ROM-FIX-RES convergence is usually slower than the HDM-MMA algorithm, severely degrades as  $\tau$  increases, and, in some cases, may not be achieved (Figure 4).

To assess the overall cost  $C_{\epsilon}$  of the ROM-based optimization methods, we account for the cost of the ROM solves as well as the HDM solves according to (47). We note only  $\mathcal{O}(10^2)$  ROM evaluations are required to drive the objective function to within the relative error of  $\epsilon = 0.01$  for reasonable values of  $\tau \in \{0.01, 0.1\}$ . As a result, the ROM evaluations only add an equivalent of 1 to 2 HDM evaluations, and the ROM-based trust-region methods reduces the computational cost by nearly 33% relative HDM-MMA (Table 1). Finally, Figure 4 shows the evolution of the trust-region radius; for the non-adaptive methods, the radius is fixed at its initial value, whereas the trust-region method adapts it. It is interesting to note that, for the adaptive method, the trust-region radius converges to nearly the same value, regardless of its starting point.

**Remark 21.** We repeated this experiment for a number of mesh resolutions, both coarser and finer than the  $180 \times 60$  quadrilateral mesh used here, and did not observe meaningful differences in the relative performance of the methods.

To highlight the progress of the ROM-based trust-region algorithm (ROM-TR-RES) relative to the HDM-MMA algorithm over the first 20 major iterations, we compare the evolution of the filtered density field  $\rho$ in Figure 5. After only 20 major iterations, the ROM-based method has visually converged to the optimal solution, whereas the HDM-MMA method still has volume to remove and boundaries to sharpen. Furthermore, by comparing the two algorithms at iteration 12, it is clear the ROM algorithm makes substantial progress toward the optimal design in the early iterations.

We close this section with a comparison of the two ROM-based trust-region methods: ROM-TR-RES and ROM-TR-DIST. Both algorithms perform similarly and are competitive relative to the HDM-MMA approach (Figure 6, Table 1) with the ROM-TR-DIST method converging slightly faster than ROM-TR-RES.

**Remark 22.** We have extensively tested the ROM-based trust-region methods where the trust-region subproblem is solved exactly using nonlinear programming methods for this benchmark. We found a large number of ROM evaluations ( $\mathcal{O}(10^3)$ ) are required to solve each subproblem, at least for the suite of optimization methods tested. Therefore, these methods are not competitive in terms of the overall cost. See also the discussion at the end of Section 4.2.

# 5.2. Cantilever beam

Next, we consider compliance minimization of a cantilever beam (Figure 7) using a finite element mesh consisting of  $160 \times 100$  bilinear quadrilateral elements, minimum filtering length scale of R = 2, and maximum

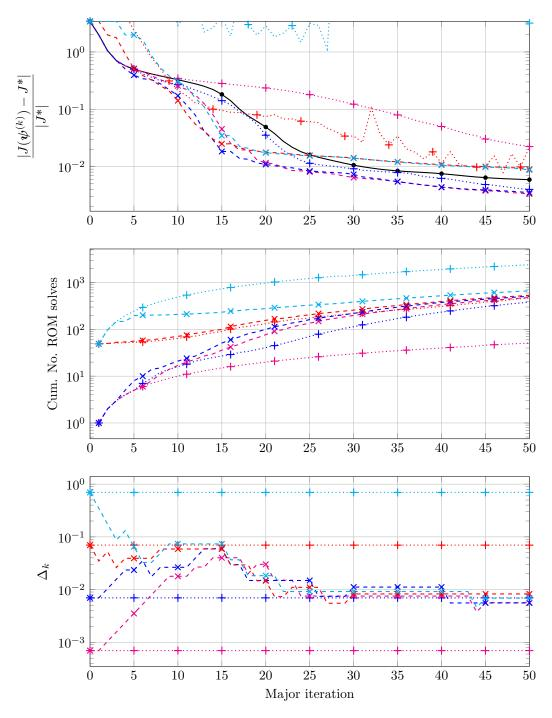


Figure 4: Performance of HDM-MMA ( $\longrightarrow$ ) vs. ROM-TR-RES [ $\tau = 0.01$ : ( $-\times -$ ),  $\tau = 0.1$ : ( $-\times -$ ),  $\tau = 1$ : ( $-\times -$ ),  $\tau = 10$ : ( $-\times -$ )] vs. ROM-FIX-RES [ $\tau = 0.01$ : ( $\cdots + \cdots$ ),  $\tau = 0.1$ : ( $\cdots + \cdots$ ),  $\tau = 1$ : ( $\cdots + \cdots$ )] applied to compliance minimization of the MBB beam: the convergence of the objective function to its optimal value (*top row*), the cumulative number of ROM solves required (*middle row*), and the evolution of the trust-region radius (*bottom row*).




Figure 5: The filtered density fields for the MBB beam obtained using the HDM-MMA (*left*) and ROM-TR-RES (*right*) methods at major iterations (*top-to-bottom*): 10, 12, 14, 16, 20.

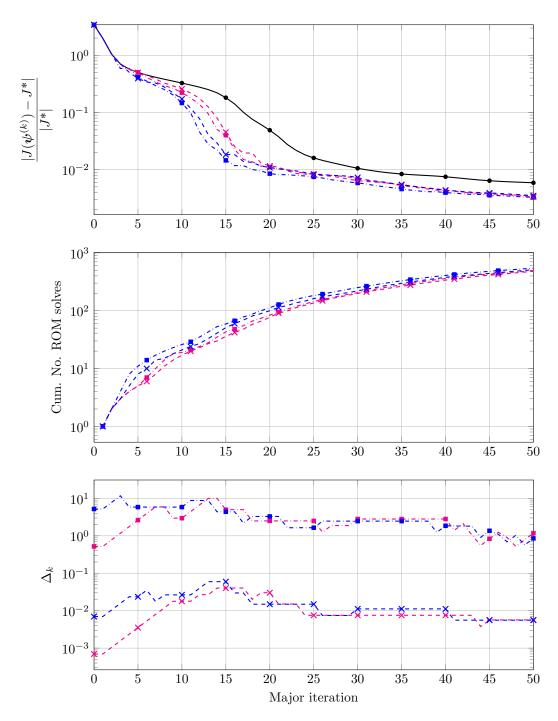


Figure 6: Performance of HDM-MMA ( $\rightarrow$ ) vs. ROM-TR-RES [ $\tau = 0.01$ : ( $- \times -$ ),  $\tau = 0.1$ : ( $- \times -$ )] vs. ROM-TR-DIST [ $\tau = 0.01$ : ( $- \bullet -$ )]  $\tau = 0.1$ : ( $- \bullet -$ )] applied to compliance minimization of the MBB beam: the convergence of the objective function to its optimal value (*top row*), the cumulative number of ROM solves required (*middle row*), and the evolution of the trust-region radius (*bottom row*).




Figure 7: Setup and optimal design of cantilever beam. The point load  $F_{in} = 3$  is implemented as a distributed load of magnitude  $q_{in} = 1$  applied to a segment of length 3.

volume of  $V = \frac{1}{2}|\Omega|$ . The optimal design is shown in Figure 7 ( $J^* = 394.71$ ). All algorithms studied in this section are initialized from the same feasible design:  $\psi^{(0)} = 0.5 \cdot \mathbf{1}$ .

Having established the superiority of the (adaptive) trust-region methods over the fixed-radius methods for the MBB beam in Section 5.1, we consider only the (adaptive) trust-region methods for the cantilever beam (Figure 8, Table 2). The HDM-MMA algorithm requires 27 iterations to converge to a relative objective function tolerance of  $\epsilon = 0.01$ , and significantly more iterations to converge to tighter tolerances; e.g., 468 iterations for  $\epsilon = 0.001$ . In contrast, ROM-TR-DIST with an initial trust-region radius multiplier of  $\tau = 0.1$ requires only 12 HDM evaluations and 62 ROM evaluations to converge to  $\epsilon = 0.01$ . As the cost for all ROM evaluations is less than a single HDM evaluation, the overall cost is reduced by more than a factor of two. Even larger reductions are observed for tighter tolerances; e.g., to achieve  $\epsilon = 0.001$ , ROM-TR-DIST requires 58 HDM evaluations and 934 ROM evaluations (cost of 9 - 10 HDM evaluations) and reduces the overall computational cost by a factor of  $\approx 7$ .

Figure 9 shows the filtered density fields for the ROM-based trust-region method (ROM-TR-RES) and HDM-MMA at select major iterations. The comparison shows that ROM-TR-RES obtains a good approximation to the optimal design after only 14 iterations; the HDM-MMA design contains suboptimal artifacts even after 20 iterations. Furthermore, after only 10 iterations, the ROM algorithm has essentially discovered the optimal topology and uses the next several iterations to refine it; the internal structure has not emerged at this point from the HDM-MMA method.

#### 5.3. Simply supported beam

Finally, we consider compliance minimization of a simply supported beam (Figure 10) using a finite element mesh consisting of  $180 \times 90$  bilinear quadrilateral elements, minimum length scale of R = 0.5, and maximum volume of  $V = \frac{2}{5}|\Omega|$ . The optimal design is shown in Figure 10 ( $J^* = 153.92$ ). All algorithms studied in this section are initialized from the same feasible design:  $\psi^{(0)} = 0.4 \cdot 1$ .

We consider the performance of the ROM-based trust-region methods relative to the HDM-MMA algorithm (Figure 11, Table 3). Unlike the previous problems, HDM-MMA converges to relatively tight tolerances rather quickly, e.g., 36 iterations for  $\epsilon = 0.01$  and 207 iterations for  $\epsilon = 0.001$ . However, the ROM-based trust-region methods are faster; the relative speedup is similar to the previous problems. For example, ROM-TR-DIST ( $\tau = 0.1$ ) requires only 14 HDM evaluations and 54 ROM evaluations to converge to  $\epsilon = 0.01$ ,

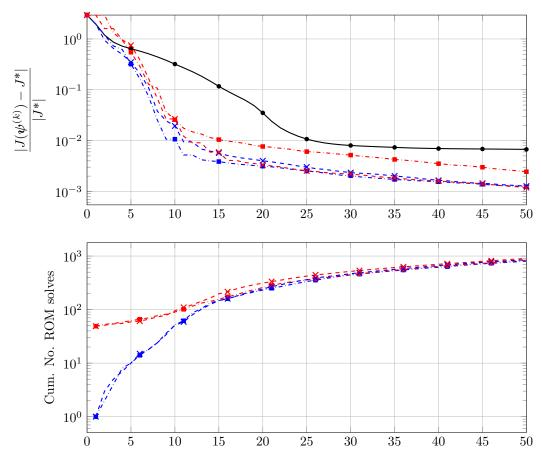


Figure 8: Performance of HDM-MMA ( $\rightarrow$ ) vs. ROM-TR-RES [ $\tau = 0.1$ : ( $\neg \times \neg$ ),  $\tau = 1$ : ( $\neg \times \neg$ )] vs. ROM-TR-DIST [ $\tau = 0.1$ : ( $\neg \bullet \neg$ )] applied to compliance minimization of the cantilever beam: the convergence of the objective function to its optimal value (*top row*) and the cumulative number of ROM solves required (*bottom row*).

Table 2: Performance of HDM-MMA vs.	ROM-TR-RES vs.	ROM-TR-DIST app	blied to compliance minimization of the	3
cantilever beam as a function of convergence	e tolerance. The refe	rence value of the opt	timal objective is $J^* = 394.71$ .	

	$\epsilon$	au	final objective	# HDM solves	# ROM solves	$\cot (C_{\epsilon})$
HDM-MMA	0.100	-	424.78	17	-	17.0
	0.050	-	408.58	20	-	20.0
	0.010	-	398.27	27	-	27.0
	0.001	-	395.10	468	-	468.0
ROM-TR-RES	0.100	0.10	404.38	9	24	9.2
	0.050	0.10	404.38	9	24	9.2
	0.010	0.10	398.44	12	59	12.6
	0.001	0.10	395.08	60	1022	70.2
ROM-TR-DIST	0.100	0.10	404.78	8	18	8.2
	0.050	0.10	398.92	9	24	9.2
	0.010	0.10	396.77	12	62	12.6
	0.001	0.10	395.09	58	934	67.3

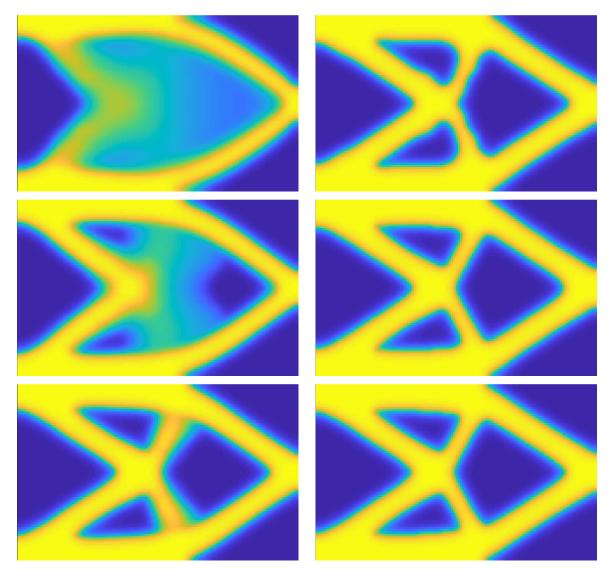


Figure 9: Evolution of the design of the cantilever beam using the HDM-MMA (*left*) and ROM-TR-RES (*right*) methods at major iterations (*top-to-bottom*): 10, 14, 20.

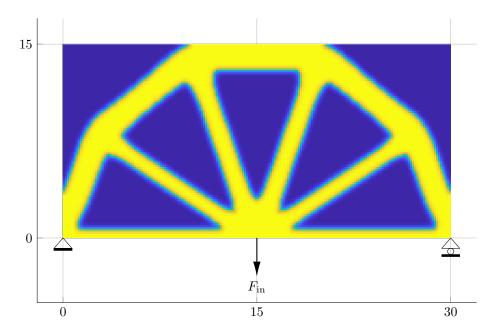


Figure 10: Setup and optimal design of a simply supported beam. The point load  $F_{in} = 3$  is implemented as a distributed load of magnitude  $q_{in} = 1$  applied to a segment of length 3.

which translates to a speedup of greater than two. For the tighter tolerance  $\epsilon = 0.001$ , ROM-TR-DIST only requires 19 HDM evaluations and 105 ROM evaluations, which translates to an order of magnitude speedup.

Figure 12 shows the filtered density fields for the ROM-based trust-region method (ROM-TR-RES) and HDM-MMA at select major iterations. The comparison reveals ROM-TR-RES obtains a good approximation to the optimal design after only 10 iterations; the HDM-MMA design contains suboptimal artifacts even after 30 iterations.

	$\epsilon$	au	final objective	# HDM solves	$\# \ {\rm ROM} \ {\rm solves}$	$\cot (C_{\epsilon})$
HDM-MMA	0.100	-	163.30	18	-	18.0
	0.050	-	160.07	20	-	20.0
	0.010	-	155.42	36	-	36.0
	0.001	-	154.07	207	-	207.0
ROM-TR-RES	0.100	0.10	158.12	11	24	11.2
	0.050	0.10	156.04	12	30	12.3
	0.010	0.10	154.60	14	49	14.5
	0.001	0.10	154.01	19	101	20.0
ROM-TR-DIST	0.100	0.10	160.11	10	21	10.2
	0.050	0.10	157.33	11	28	11.3
	0.010	0.10	154.38	14	54	14.5
	0.001	0.10	154.05	19	105	20.1

Table 3: Performance of HDM-MMA vs. ROM-TR-RES vs. ROM-TR-DIST applied to compliance minimization of the simply supported beam as a function of convergence tolerance. The reference value of the optimal objective is  $J^* = 153.92$ .

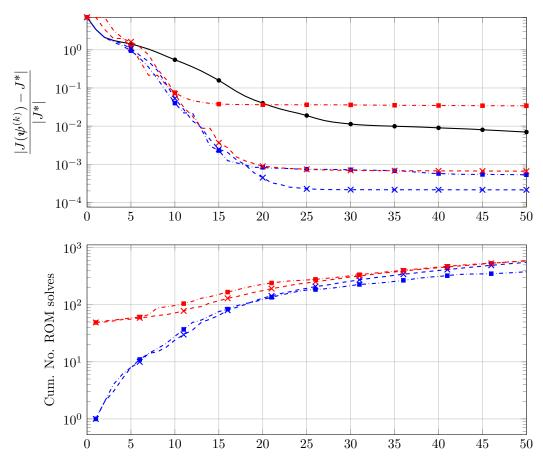


Figure 11: Performance of HDM-MMA ( $\longrightarrow$ ) vs. ROM-TR-RES [ $\tau = 0.1$ : ( $- \times -$ ),  $\tau = 1$ : ( $- \times -$ )] vs. ROM-TR-DIST [ $\tau = 0.1$ : ( $- \bullet -$ )] applied to compliance minimization of the simply supported beam: the convergence of the objective function to its optimal value (*top row*) and the cumulative number of ROM solves required (*bottom row*).

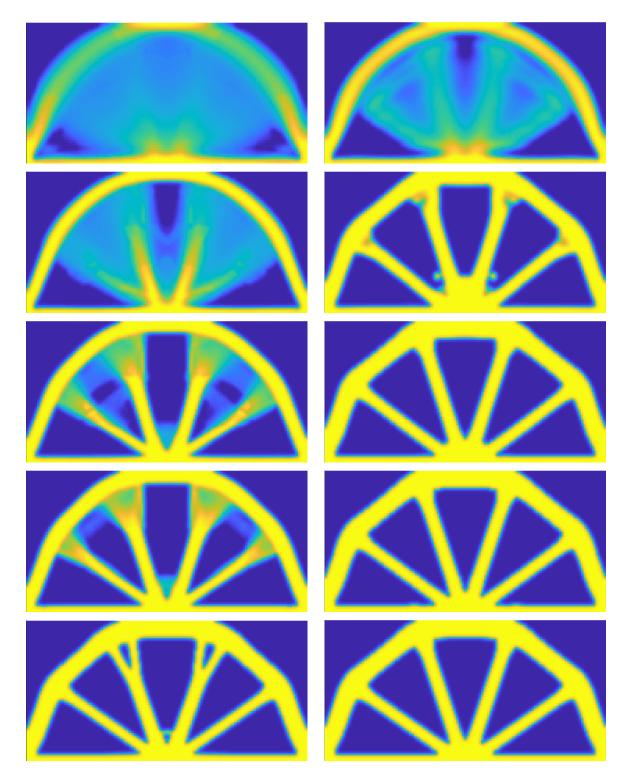


Figure 12: Evolution of the design of the simply supported beam using the HDM-MMA (*left*) and ROM-TR-RES (*right*) methods at major iterations (*top-to-bottom*): 6, 10, 14, 16, 30.

#### 6. Conclusion

The contributions of this work are twofold: (1) the introduction and analysis of a generalized trust-region method for nonlinear optimization problems with convex constraints and (2) a class of efficient, globally convergent topology optimization methods based on projection-based ROMs and generalized trust regions. We consider two different types of trust regions for the reduced topology optimization problem: the traditional ball (two-norm) in the design space and the sublevel sets of the norm of the HDM residual evaluated at the ROM solution. We provide detailed analysis to show the trust-region method that uses the ROM as the trust-region model and sublevel sets of the HDM residual norm as the trust-region constraint is globally convergent. To ensure the ROM satisfies the accuracy constraints of the trust-region theory, we sample the HDM solution and adjoint at each trust-region center, which guarantees the ROM objective function and gradient match those of the HDM at the trust-region center. This leads to a ROM that is constructed onthe-fly and specialized for the solutions obtained on the optimization path. We apply the ROM-accelerated methods to three benchmark topology optimization problems; the methods converge to the optimal design up to an order of magnitude faster than the standard MMA method that does not incorporate a ROM. The two trust-region constraints perform similarly in our numerical experiments, which favors the simpler distance-based constraint; for the case where the ROM solves are very efficient ( $\mathcal{O}(10^3)$  speedup), we expect to see additional benefits from the residual-based trust-region by combining with more sophisticated subproblem solvers. For cases where the ROM is less efficient, e.g., nonlinear problems requiring hyperreduction, the cost of solving the trust-region subproblem with the nonquadratic ROM objective function could become a bottleneck. In such situations, approximating the ROM objective with a quadratic function and using trust-region solvers designed to rapidly find a point that satisfies a fraction of the Cauchy decrease condition, e.g., truncated conjugate gradient, will likely be beneficial.

Having demonstrated the potential of the ROM-based trust-region method for topology optimization on several benchmark problems, there are a number of important avenues for future research. While the ROM evaluations in this work are much cheaper than HDM evaluations, the cost still scale with the large dimension  $(N_e)$  due to the Helmholtz filter. The ROMs could be further accelerated by constructing a separate reduced-order model for the Helmholtz system, which would also require an adaptation strategy to ensure global convergence. In addition, the cost could be further reduced by relaxing the requirement that the value and gradient of the reduced objective function be exact at trust-region centers. This would require the development of a more general error-aware trust-region theory based on the work in [22, 23, 45]. Another interesting avenue of research is to extend the reduced topology optimization approach to more complex topology optimization problems including non-compliance optimization, nonlinear and multiphysics problems, and problems with solution-dependent and non-convex constraints.

# Appendix A. Derivation of the objective function gradient by adjoint method

As  $J(\boldsymbol{\psi}) = j(\boldsymbol{u}^{\star}(\boldsymbol{\psi}), \boldsymbol{\rho}^{\star}(\boldsymbol{\psi}))$ , the gradient can be expanded as

$$\nabla J(\boldsymbol{\psi}) \coloneqq \frac{\partial J}{\partial \boldsymbol{\psi}}(\boldsymbol{\psi})^T = \frac{\partial \boldsymbol{u}^{\star}}{\partial \boldsymbol{\psi}}(\boldsymbol{\psi})^T \frac{\partial j}{\partial \boldsymbol{u}}(\boldsymbol{u}^{\star}(\boldsymbol{\psi}), \boldsymbol{\rho}^{\star}(\boldsymbol{\psi}))^T + \frac{\partial \boldsymbol{\rho}^{\star}}{\partial \boldsymbol{\psi}}(\boldsymbol{\psi})^T \frac{\partial j}{\partial \boldsymbol{\rho}}(\boldsymbol{u}^{\star}(\boldsymbol{\psi}), \boldsymbol{\rho}^{\star}(\boldsymbol{\psi}))^T.$$
(A.1)

The gradient  $\nabla J$  requires matrix-vector products of two sensitivities,  $\frac{\partial \boldsymbol{u}^{\star}}{\partial \psi}$  and  $\frac{\partial \boldsymbol{\rho}^{\star}}{\partial \psi}$ , with the partial derivatives of  $j : \mathbb{R}^{N_{\boldsymbol{u}}} \times \mathbb{R}^{N_{\boldsymbol{e}}} \to \mathbb{R}$ , which can be derived analytically from the expression for  $j(\boldsymbol{u}, \boldsymbol{\rho})$ .

We first consider the evaluation of  $\frac{\partial \rho^{\star}}{\partial \psi}^{T} v$  for an arbitrary  $v \in \mathbb{R}^{N_{e}}$ . First, from the definition of  $\rho_{e}^{\star} : \mathbb{R}^{N_{v}} \to \mathbb{R}$  in (9),

$$\frac{\partial \boldsymbol{\rho}^{\star}}{\partial \boldsymbol{\psi}}^{T} \boldsymbol{v} = \sum_{e=1}^{N_{e}} \frac{\partial \boldsymbol{\rho}_{e}^{\star}}{\partial \boldsymbol{\psi}}^{T} \boldsymbol{v}_{e} = \frac{\partial \boldsymbol{\phi}^{\star}}{\partial \boldsymbol{\psi}}^{T} \sum_{e=1}^{N_{e}} \frac{v_{e}}{N_{v}^{e}} \boldsymbol{Q}_{e} \mathbf{1} = \frac{\partial \boldsymbol{\phi}^{\star}}{\partial \boldsymbol{\psi}}^{T} \boldsymbol{q}(\boldsymbol{v}), \tag{A.2}$$

where  $\boldsymbol{q}(\boldsymbol{v}) = \sum_{e=1}^{N_e} \frac{v_e}{N_v^e} \boldsymbol{Q}_e \boldsymbol{1}$ . Next, from the definition of  $\boldsymbol{\phi}^{\star}$ , the Helmholtz residual is zero irrespective of variations in  $\boldsymbol{\psi} \in \mathbb{R}^{N_e}$ , which in turn implies the total derivative of the Helmholtz residual with respect to

 $\psi$  is zero, i.e.,

$$D_{\boldsymbol{\psi}} \boldsymbol{R}_{\boldsymbol{\phi}}(\boldsymbol{\phi}^{\star}(\boldsymbol{\psi}), \boldsymbol{\psi}) = \boldsymbol{0}. \tag{A.3}$$

Expanding the total derivative in (A.3) via the chain rule and dropping arguments, we have

$$\frac{\partial \boldsymbol{R}_{\boldsymbol{\phi}}}{\partial \boldsymbol{\phi}} \frac{\partial \boldsymbol{\phi}^{\star}}{\partial \boldsymbol{\psi}} + \frac{\partial \boldsymbol{R}_{\boldsymbol{\phi}}}{\partial \boldsymbol{\psi}} = \boldsymbol{0}$$

which can be rearranged to obtain the following expression for  $\frac{\partial \phi^{\star}}{\partial \psi}^{T} q(v)$ :

$$rac{\partial oldsymbol{\phi}^{\star}}{\partial \psi}^{T}oldsymbol{q}(oldsymbol{v}) = -rac{\partial oldsymbol{R}_{oldsymbol{\phi}}^{T}}{\partial oldsymbol{\psi}}^{T}rac{\partial oldsymbol{R}_{oldsymbol{\phi}}^{-T}}{\partial oldsymbol{\phi}}oldsymbol{q}(oldsymbol{v}).$$

From the definition of the Helmholtz residual (6) and (7), we have

$$\frac{\partial \boldsymbol{R}_{\boldsymbol{\phi}}}{\partial \boldsymbol{\phi}}(\boldsymbol{\phi}; \boldsymbol{\psi}) = \boldsymbol{H}, \qquad \frac{\partial \boldsymbol{R}_{\boldsymbol{\phi}}}{\partial \psi_e}(\boldsymbol{\phi}; \boldsymbol{\psi}) = -\boldsymbol{Q}_e \boldsymbol{b}_e, \quad e = 1, \dots, N_e$$

where summation is not implied over the repeated index, which yields

$$\frac{\partial \boldsymbol{\phi}^{\star}}{\partial \psi_e}^T \boldsymbol{q}(\boldsymbol{v}) = -\boldsymbol{b}_e^T \boldsymbol{Q}_e^T \boldsymbol{H}^{-T} \boldsymbol{q}(\boldsymbol{v}) = -\boldsymbol{b}_e^T \boldsymbol{Q}_e^T \boldsymbol{\mu}(\boldsymbol{v}), \qquad e = 1, \dots, N_e,$$

where  $\boldsymbol{\mu}(\boldsymbol{v}) \in \mathbb{R}^{N_{\boldsymbol{v}}}$  is the adjoint variable that satisfies (15),  $\boldsymbol{H}^T \boldsymbol{\mu}(\boldsymbol{v}) = \boldsymbol{q}(\boldsymbol{v})$ .

We next consider the evaluation of  $\frac{\partial \boldsymbol{u}^{\star}}{\partial \boldsymbol{\psi}}^{T} \boldsymbol{v}$  for an arbitrary  $\boldsymbol{v} \in \mathbb{R}^{N_{\boldsymbol{u}}}$ . From the definition of  $\boldsymbol{u}^{\star}$ , the elasticity residual is zero irrespective of variations in  $\boldsymbol{\psi} \in \mathbb{R}^{N_{e}}$ , which in turn implies the total derivative of the elasticity residual with respect to  $\boldsymbol{\psi}$  is zero, i.e.,

$$D_{\boldsymbol{\psi}} \boldsymbol{r}_{\boldsymbol{u}}(\boldsymbol{u}^{\star}(\boldsymbol{\psi}), \boldsymbol{\rho}^{\star}(\boldsymbol{\psi})) = \boldsymbol{0}.$$
(A.4)

Expanding the total derivative in (A.4) via the chain rule and dropping arguments, we have

$$\frac{\partial \boldsymbol{r}_{\boldsymbol{u}}}{\partial \boldsymbol{u}} \frac{\partial \boldsymbol{u}^{\star}}{\partial \boldsymbol{\psi}} + \frac{\partial \boldsymbol{r}_{\boldsymbol{u}}}{\partial \boldsymbol{\rho}} \frac{\partial \boldsymbol{\rho}^{\star}}{\partial \boldsymbol{\psi}} = \mathbf{0}, \tag{A.5}$$

which can be rearranged to obtain the following expression for the product of  $\frac{\partial \boldsymbol{u}^{\star}}{\partial \psi}^{T}$  with  $\frac{\partial j}{\partial \boldsymbol{u}}^{T}$ 

$$\frac{\partial \boldsymbol{u}^{\star}}{\partial \boldsymbol{\psi}}^{T} \frac{\partial \boldsymbol{j}}{\partial \boldsymbol{u}}^{T} = -\frac{\partial \boldsymbol{\rho}^{\star}}{\partial \boldsymbol{\psi}}^{T} \frac{\partial \boldsymbol{r}_{\boldsymbol{u}}}{\partial \boldsymbol{\rho}}^{T} \frac{\partial \boldsymbol{r}_{\boldsymbol{u}}}{\partial \boldsymbol{u}}^{-T} \frac{\partial \boldsymbol{j}}{\partial \boldsymbol{u}}^{T} = -\frac{\partial \boldsymbol{\rho}^{\star}}{\partial \boldsymbol{\psi}}^{T} \frac{\partial \boldsymbol{r}_{\boldsymbol{u}}}{\partial \boldsymbol{\rho}}^{T} \boldsymbol{\lambda}^{\star}(\boldsymbol{\psi}); \tag{A.6}$$

here  $\lambda^{\star}(\psi)$  satisfies the linear elasticity adjoint equation (14),  $K(\rho^{\star}(\psi))^T \lambda^{\star}(\psi) = \frac{\partial j}{\partial u} (u(\psi), \psi)^T$ , where we have appealed to the definition of the elasticity residual (4) to obtain  $\frac{\partial r_u}{\partial u}(u;\rho) = K(\rho)$ .

Combining (A.1), (A.2), (A.6), the gradient  $\nabla J$  can be written compactly as (12),  $\nabla J = \frac{\partial \rho^{\star}}{\partial \psi}^{T} \left( \frac{\partial j}{\partial \rho}^{T} - \frac{\partial r_{u}}{\partial \rho}^{T} \boldsymbol{\lambda}^{\star} \right).$ 

## Appendix B. Proof of global convergence of error-aware trust-region method

The proofs in this section directly follow those setforth in [22].

Proof of Theorem 6. Let

$$\delta_k \coloneqq \kappa_{\nabla \vartheta}^{-1} \Delta_k, \qquad \mathcal{D}_k \coloneqq \{ \boldsymbol{x} \in \mathcal{C} \mid \| \boldsymbol{x} - \boldsymbol{x}_k \|_2 \leqslant \delta_k \}.$$
(B.1)

We will show that (i)  $\mathcal{D}_k \subset \mathcal{B}_k$ , (ii) there exists  $\boldsymbol{x} \in \mathcal{D}_k$  that satisfies the fraction of (generalized) Cauchy decrease condition, and hence (iii) there exists  $\boldsymbol{x} \in \mathcal{B}_k$  that satisfies the condition.

First we show that  $\mathcal{D}_k \subset \mathcal{B}_k$ . Take any  $x \in \mathcal{D}_k$ , which can be written as  $x = x_k + p_k$  for  $||p_k||_2 \leq \delta_k$ . Then

$$\vartheta_k(\boldsymbol{x}) = \vartheta_k(\boldsymbol{x}_k + \boldsymbol{p}_k) = \vartheta_k(\boldsymbol{x}_k) + \nabla \vartheta_k(\boldsymbol{\xi})^T \boldsymbol{p}_k \leq \left| \nabla \vartheta_k(\boldsymbol{\xi})^T \boldsymbol{p}_k \right| \leq \kappa_{\nabla \vartheta} \delta_k \leq \Delta_k$$
(B.2)

for some  $\boldsymbol{\xi} = t\boldsymbol{x} + (1-t)\boldsymbol{x}_k, t \in [0,1]$ ; here, the second equality follows from the continuous differentiability of  $\vartheta$  and the mean value theorem, the first inequality follows from Assumption 4.3 ( $\vartheta_k(\boldsymbol{x}_k) = 0$ ), the second inequality follows from the Cauchy-Schwartz inequality, and the last inequality follows from the definition of  $\delta_k$ . Since  $\boldsymbol{x} \in \mathcal{C}$  and  $\vartheta_k(\boldsymbol{x}) \leq \Delta_k$ , we have  $\boldsymbol{x} \in \mathcal{B}_k$ , which establishes the inclusion  $\mathcal{D}_k \subset \mathcal{B}_k$ .

Next we recall a standard result from trust-region theory (Theorem 12.2.2 of [15]) that establishes the existence of a point  $x \in \mathcal{D}_k$  such that

$$m_k(\boldsymbol{x}_k) - m_k(\boldsymbol{x}) \ge \kappa \chi(\boldsymbol{x}_k) \min\left[\frac{\chi(\boldsymbol{x}_k)}{\beta_k}, \delta_k, 1\right]$$
 (B.3)

for some  $\kappa \in (0, 1)$ . By  $\mathcal{D}_k \subset \mathcal{B}_k$  and the definition of  $\delta_k$ , there exists  $\boldsymbol{x} \in \mathcal{B}_k$  such that

$$m_k(\boldsymbol{x}_k) - m_k(\boldsymbol{x}) \ge \kappa \chi(\boldsymbol{x}_k) \min\left[\frac{\chi(\boldsymbol{x}_k)}{\beta_k}, \kappa_{\nabla\vartheta}^{-1} \Delta_k, 1\right],$$
(B.4)

which completes the proof.

**Lemma 2.** Suppose Assumptions 1.1-1.3, 2.1-2.2, 3.1-3.4, 4.1-4.3 hold and there exists  $\epsilon > 0$  and K > 0 such that  $\chi(\mathbf{x}_k) \ge \epsilon$  for all k > K. Then the sequence of trust-region radii  $\{\Delta_k\}$  produced by Algorithm 1 satisfies

$$\sum_{k=1}^{\infty} \Delta_k < \infty.$$

*Proof.* We first consider the case with a finite number of successful iterations. In this case, there exists K' > 0 such that all iterations k > K' are unsuccessful. Then,

$$\sum_{k=1}^{\infty} \Delta_k = \sum_{k=1}^{K'} \Delta_k + \sum_{k=K'+1}^{\infty} \Delta_k = C + \sum_{k=K'+1}^{\infty} \Delta_k,$$

where  $C = \sum_{k=1}^{K'} \Delta_k < \infty$ . Since iterations k > K' are unsuccessful,  $\Delta_{k+1} \leq \gamma_2 \Delta_k$  and  $\sum_{k=K'+1}^{\infty} \Delta_k$  is bounded above by a geometric series, implying the infinite sum is finite. Therefore, the result holds if there are a finite number of successful iterations.

We now consider the case with an infinite sequence of successful iterations  $\{k_i\}$ . In this case, for all *i* such that  $k_i > K$ ,

$$F(\boldsymbol{x}_{k_{i}}) - F(\boldsymbol{x}_{k_{i+1}}) \geq F(\boldsymbol{x}_{k_{i}}) - F(\boldsymbol{x}_{k_{i+1}}) = F(\boldsymbol{x}_{k_{i}}) - F(\hat{\boldsymbol{x}}_{k_{i}}) \geq \eta_{1}(m_{k_{i}}(\boldsymbol{x}_{k_{i}}) - m_{k_{i}}(\hat{\boldsymbol{x}}_{k_{i}}))$$
$$\geq \eta_{1}\kappa\chi(\boldsymbol{x}_{k_{i}})\min\left[\frac{\chi(\boldsymbol{x}_{k_{i}})}{\beta_{k}}, \ \kappa_{\nabla\vartheta}^{-1}\Delta_{k_{i}}, 1\right] \geq \eta_{1}\kappa\epsilon\min\left[\frac{\epsilon}{\beta}, \ \kappa_{\nabla\vartheta}^{-1}\Delta_{k_{i}}, 1\right],$$

for some constant  $\kappa \in (0, 1)$ . (Note that the subscript for the second  $\boldsymbol{x}$  in the first and second expressions are  $k_{i+1}$  and  $k_i + 1$ , respectively.) The first inequality holds because the sequence  $\{F(\boldsymbol{x}_k)\}$  is non-increasing owing to the step acceptance condition in Algorithm 1, and the first equality holds because iteration  $k_i$ is successful (by construction). The remaining inequalities follow from the step acceptance condition in Algorithm 1, the the fraction of Cauchy decrease (32), and the assumption that  $\chi(\boldsymbol{x}_{k_i}) \ge \epsilon$  for all  $k_i > K$ . Summing over all i > I for  $k_I = K$ ,

$$\eta_1 \kappa \epsilon \sum_{i \ge I} \min\left[\frac{\epsilon}{\beta}, \ \kappa_{\nabla\vartheta}^{-1} \Delta_{k_i}, 1\right] \leqslant \sum_{i \ge I} (F(\boldsymbol{x}_{k_i}) - F(\boldsymbol{x}_{k_i+1})) = F(\boldsymbol{x}_{k_I}) - \lim_{i \to \infty} F(\boldsymbol{x}_{k_i}) < \infty$$

where the equality follows from the telescoping series, and the finiteness of the limit follows from F being bounded below. Since  $\epsilon/\beta$  and 1 are bounded away from zero, the inequality above implies that  $\sum_{i=1}^{\infty} \Delta_{k_i} < \infty$ .

Let  $\mathcal{S} \subset \mathbb{N}$  be the ordered set of indices of successful iterations. For every  $k \notin \mathcal{S}$ ,  $\Delta_k \leq \gamma_2^{k-j(k)} \Delta_{j(k)}$ , where  $j(k) \in \mathcal{S}$  is the largest index such that j(k) < k, i.e. j(k) represents the last successful iteration before the unsuccessful iteration k. Summing over all  $k \notin \mathcal{S}$ ,

$$\sum_{k \notin \mathcal{S}} \Delta_k \leqslant \sum_{k \notin \mathcal{S}} \gamma_2^{k-j(k)} \Delta_{j(k)} = \sum_{i=1}^{\infty} \sum_{j(i) < k < j(i+1)} \gamma_2^{k-j(i)} \Delta_{j(i)} \leqslant \frac{1}{1-\gamma_2} \sum_{i=1}^{\infty} \Delta_{j(i)} = \frac{1}{1-\gamma_2} \sum_{k \in \mathcal{S}} \Delta_k < \infty.$$

Then,

$$\sum_{k=1}^{\infty} \Delta_k = \sum_{k \in \mathcal{S}} \Delta_k + \sum_{k \notin \mathcal{S}} \Delta_k \leqslant \left(1 + \frac{1}{1 - \gamma_2}\right) \sum_{k \in \mathcal{S}} \Delta_k < \infty.$$
sult.

This proves the desired result.

**Lemma 3.** Suppose Assumptions 1.1-1.3, 2.1-2.2, 3.1-3.4, 4.1-4.4 hold and there exists  $\epsilon > 0$  and K > 0 such that  $\chi(\mathbf{x}_k) \ge \epsilon$  for all k > K. Then the ratios  $\{\varrho_k\}$  produced by Algorithm 1 converge to one.

*Proof.* We appeal to the asymptotic error bound on the approximation model in Assumption 4.4 and the fact that the candidate step lies within the trust region (i.e.,  $\hat{x}_k \in \mathcal{B}_k$ ) to obtain

$$|F(\hat{\boldsymbol{x}}_k) - m_k(\hat{\boldsymbol{x}}_k)| \leqslant \zeta \vartheta_k(\hat{\boldsymbol{x}}_k)^{\nu} \leqslant \zeta \Delta_k^{\nu}.$$
(B.5)

From Theorem 6 and the convergence criteria on the trust-region subproblem in Algorithm 1, we have

$$m_k(\boldsymbol{x}_k) - m_k(\hat{\boldsymbol{x}}_k) \ge \kappa \chi(\boldsymbol{x}_k) \min\left[\frac{\chi(\boldsymbol{x}_k)}{\beta_k}, \kappa_{\nabla \vartheta}^{-1} \Delta_k, 1\right]$$

for constant  $\kappa \in (0, 1)$ . Then, there exists K' > K such that, for all k > K,

$$m_k(\boldsymbol{x}_k) - m_k(\hat{\boldsymbol{x}}_k) \ge \kappa_{\nabla\vartheta}^{-1} \kappa \epsilon \Delta_k,$$

because  $\Delta_k \to 0$  by Lemma 2,  $\chi(\boldsymbol{x}_k) \ge \epsilon$  by the assumption, and  $\beta_k \le \beta$ . Combining the above inequalities yields

$$\left|\varrho_{k}-1\right| = \left|\frac{F(\boldsymbol{x}_{k})-F(\hat{\boldsymbol{x}}_{k})+m_{k}(\hat{\boldsymbol{x}}_{k})-m_{k}(\boldsymbol{x}_{k})}{m_{k}(\boldsymbol{x}_{k})-m_{k}(\hat{\boldsymbol{x}}_{k})}\right| = \left|\frac{F(\hat{\boldsymbol{x}}_{k})-m_{k}(\hat{\boldsymbol{x}}_{k})}{m_{k}(\boldsymbol{x}_{k})-m_{k}(\hat{\boldsymbol{x}}_{k})}\right| \leq \frac{\zeta\Delta_{k}^{\nu}}{\kappa_{\nabla\vartheta}^{-1}\kappa\epsilon\Delta_{k}} = \frac{\zeta}{\kappa_{\nabla\vartheta}^{-1}\kappa\epsilon}\Delta_{k}^{\nu-1}$$

for all k > K'. Therefore,  $\varrho_k \to 1$  since  $\Delta_k \to 0$  (Lemma 2) and  $\nu > 1$ .

Proof of Theorem 7. We prove by contradiction. Suppose there exists  $\epsilon > 0$  such that  $\chi(\boldsymbol{x}_k) \ge \epsilon$  for all k > K for some K > 0. By Lemma 3, there exists  $K'' \ge K$  such that, for all k > K'',  $\varrho_k$  is sufficiently close to 1 and the corresponding step is successful. From Algorithm 1, this implies  $\Delta_{K''} \le \Delta_k \le \Delta_{\max}$ . This result contradicts Lemma 2 and hence  $\liminf_{k\to\infty} \chi(\boldsymbol{x}_k) = 0$ .

Proof of Theorem 8. To prove the result we need to verify the objective function F (36), constraints C (37), approximation model  $m_k$  (39), and trust-region constraint  $\vartheta_k$  (41) satisfy Assumptions 1-4. The proofs are provided in Appendix C.

## Appendix C. Verification of Assumptions 1-4 for topology optimization

The following lemmas verify Assumptions 1–4 for ROM-accelerated topology optimization introduced in Section 4.2.

**Lemma 4** (Verification of Assumption 1 for topology optimization.). The constraints of the topology optimization problem (11) satisfies Assumption 1.

Proof. We wish to show the following: (C1)  $\mathcal{C} = \bigcap_{i=1}^{m} \mathcal{C}_i$ , where  $\mathcal{C}_i = \{ \boldsymbol{x} \in \mathbb{R}^N \mid c_i(\boldsymbol{x}) \ge 0 \}$  and each  $c_i : \mathbb{R}^N \to \mathbb{R}$  is twice continuously differentiable on  $\mathbb{R}^N$ ; (C2)  $\mathcal{C}$  is nonempty, closed, convex; (C3) a first-order constraint qualification holds at any critical point of (27). The condition (C1) is satisfied because the constraint set (37) is the intersection of linear constraints, which comprise simple bounds and a single general linear constraint. The condition (C2) is satisfied because (i)  $\mathcal{C}$  is convex and closed because it is the intersection of linear and non-strict inequality constraints and (ii)  $\mathcal{C}$  is nonempty because  $\mathbf{0} \in \mathcal{C}$  since  $V \ge 0$ . Finally, the condition (C3) is satisfied since all constraints are linear functions, a first-order constraint qualification holds (Lemma 12.7 of [28]).

**Lemma 5** (Verification of Assumption 2 for topology optimization.). Suppose the objective function j:  $\mathbb{R}^{N_u} \times P \to \mathbb{R}$  is twice continuously differentiable. The objective function of the topology optimization problem (11) satisfies Assumption 2.

*Proof.* We wish to show that the objective function  $J : \mathcal{C} \to \mathbb{R}$ , for  $\mathcal{C}$  defined by (37), (C1) is twice continuous differentiable, (C2) is bounded from below, and (C3) has bounded second derivative.

We first consider (C1). Given  $J(\psi) = j(\boldsymbol{u}^*(\boldsymbol{\rho}^*(\psi)), \boldsymbol{\rho}^*(\psi))$ , we need to show each of the following is twice continuously differentiable: (i)  $\boldsymbol{u}^* : P \to \mathbb{R}^{N_u}$ ; (ii)  $\boldsymbol{\rho}^* : \Psi \to P$ ; (iii)  $j : \mathbb{R}^{N_u} \times P \to \mathbb{R}$ . To analyze the differentiability of (i)  $\boldsymbol{u}^* : P \to \mathbb{R}^{N_u}$ , we differentiate the linear elasticity equation  $\boldsymbol{K}(\boldsymbol{\rho})\boldsymbol{u}^*(\boldsymbol{\rho}) = \boldsymbol{f}$  with respect to  $\boldsymbol{\rho}$  twice to obtain

$$\frac{\partial^2 \boldsymbol{u}^*}{\partial \boldsymbol{\rho}_p \partial \boldsymbol{\rho}_q} = \boldsymbol{K}^{-1} \left[ -\frac{\partial^2 \boldsymbol{K}}{\partial \boldsymbol{\rho}_p \partial \boldsymbol{\rho}_q} + \frac{\partial \boldsymbol{K}}{\partial \boldsymbol{\rho}_p} \boldsymbol{K}^{-1} \frac{\partial \boldsymbol{K}}{\partial \boldsymbol{\rho}_q} + \frac{\partial \boldsymbol{K}}{\partial \boldsymbol{\rho}_q} \boldsymbol{K}^{-1} \frac{\partial \boldsymbol{K}}{\partial \boldsymbol{\rho}_p} \right] \boldsymbol{K}^{-1} \boldsymbol{f}$$

for  $p, q = 1, ..., N_e$ , where all terms are evaluated at  $\rho$ . Terms in the right hand side are continuous because the stiffness matrix  $\mathbf{K}(\rho)$  is nonsingular for all  $\rho \in P$ , and  $\mathbf{K}(\rho)$  is polynomial in  $\rho$ . To analyze the differentiability of (ii),  $\rho^* : \mathbb{R}^{N_e} \to P$ , we differentiate the Helmholtz equation  $H\phi^*(\psi) = \mathbf{b}(\psi)$  with respect to  $\psi$  twice to obtain

$$\frac{\partial^2 \boldsymbol{\phi}^{\star}}{\partial \boldsymbol{\psi}_p \partial \boldsymbol{\psi}_q} = \boldsymbol{H}^{-1} \frac{\partial^2 \boldsymbol{b}}{\partial \boldsymbol{\psi}_p \partial \boldsymbol{\psi}_q} = 0;$$

note that the second derivative vanishes because  $b(\psi)$  is linear in  $\psi$ . The twice differentiability of (iii)  $j : \mathbb{R}^{N_u} \times P \to \mathbb{R}$  follows from the assumption of the lemma.

We next consider (C2). It suffices to show that  $J : \mathcal{C} \to \mathbb{R}$  is continuous and  $\mathcal{C}$  is compact. The function J is continuous because it is twice continuously differentiable as proven for (C1). The domain  $\mathcal{C}$  is compact by Lemma 4.

We finally note that (C3) follows from (C1) and the fact C is compact by Lemma 4.

**Lemma 6** (Verification of Assumption 3 for topology optimization.). Suppose the objective function j:  $\mathbb{R}^{N_u} \times P \to \mathbb{R}$  is twice continuously differentiable. The approximation model introduced in Section 4.2 for the topology optimization problem (11) satisfies Assumption 3.

Proof. We wish to show that the ROM approximation of the objective function  $J_k : \mathbb{R}^{N_e} \to \mathbb{R}$  (C1) is twice continuously differentiable, (C2) satisfies  $J_k(\boldsymbol{\psi}^{(k)}) = J(\boldsymbol{\psi}^{(k)})$  where  $\boldsymbol{\psi}^{(k)}$  is a trust-region center, (C3) satisfies  $\nabla J_k(\boldsymbol{\psi}^{(k)}) = \nabla J(\boldsymbol{\psi}^{(k)})$  where  $\boldsymbol{\psi}^{(k)}$  is a trust-region center, and (C4) yields  $\beta_k \coloneqq 1 + \max_{\boldsymbol{\psi} \in \mathcal{C}} \|\nabla^2 J_k(\boldsymbol{\psi})\|$ that is uniformly bounded from the above.

We first note that the conditions (C2) and (C3) are satisfied as a consequence of Theorems 3 and 4, respectively, and our choice of reduced basis which includes the state at the trust-region center.

We next consider condition (C1). The verification of this condition is similar to the verification of condition (C1) of Lemma 5. Given  $J_k(\psi) = j(\boldsymbol{u}_k^*(\boldsymbol{\rho}^*(\psi)), \boldsymbol{\rho}^*(\psi))$ , we need to show each of the following is twice continuously differentiable: (i)  $\boldsymbol{u}_k^* : P \to \mathbb{R}^{N_u}$ ; (ii)  $\boldsymbol{\rho}^* : \mathbb{R}^{N_e} \to P$ ; (iii)  $j : \mathbb{R}^{N_u} \times P \to \mathbb{R}$ . We have shown (ii) and (iii) are satisfied in the verification of Lemma 5. To analyze the differentiability of  $\boldsymbol{u}_k^* : P \to \mathbb{R}^{N_u}$ , we differentiate  $\hat{\boldsymbol{K}}_k(\boldsymbol{\rho})\hat{\boldsymbol{u}}_k^*(\boldsymbol{\rho}) = \hat{\boldsymbol{f}}$  twice and appeal to  $\boldsymbol{u}_k^*(\boldsymbol{\rho}) = \Phi_k \hat{\boldsymbol{u}}_k^*(\boldsymbol{\rho})$  to obtain

$$\frac{\partial^2 \boldsymbol{u}_k^*}{\partial \boldsymbol{\rho}_p \partial \boldsymbol{\rho}_q} = \boldsymbol{\Phi}_k \frac{\partial^2 \hat{\boldsymbol{u}}_k^*}{\partial \boldsymbol{\rho}_p \partial \boldsymbol{\rho}_q} = \boldsymbol{\Phi}_k \hat{\boldsymbol{K}}_k^{-1} \left[ -\frac{\partial^2 \hat{\boldsymbol{K}}_k}{\partial \boldsymbol{\rho}_p \partial \boldsymbol{\rho}_q} + \frac{\partial \hat{\boldsymbol{K}}_k}{\partial \boldsymbol{\rho}_p} \hat{\boldsymbol{K}}_k^{-1} \frac{\partial \hat{\boldsymbol{K}}_k}{\partial \boldsymbol{\rho}_q} + \frac{\partial \hat{\boldsymbol{K}}_k}{\partial \boldsymbol{\rho}_q} \hat{\boldsymbol{K}}_k^{-1} \frac{\partial \hat{\boldsymbol{K}}_k}{\partial \boldsymbol{\rho}_p} \right] \hat{\boldsymbol{K}}_k^{-1} \hat{\boldsymbol{f}}$$
(C.1)

for  $p, q = 1, ..., N_e$ , where all terms are evaluated at  $\rho$ . Because  $\hat{K}(\rho) \coloneqq \Phi_k^T K(\rho) \Phi_k$ ,  $K(\rho)$  is symmetric positive definite for all  $\rho \in P$ , and  $\Phi_k \in \mathbb{R}^{N_u \times k}$  has orthonormal columns, the maximum singular value of  $\hat{K}(\rho)^{-1}$  satisfies  $\sigma_{\max}(\hat{K}(\rho)^{-1}) \leq \sigma_{\max}(K(\rho)^{-1}) < \infty$ . In addition,  $\hat{K}(\rho)$  is polynomial in  $\rho$  and hence is smooth in  $\rho$ . Consequently,  $\frac{\partial^2 u_k^*}{\partial \rho_p \partial \rho_q}$  is continuous. Because (ii) and (iii) are also twice continuously differentiable as shown for condition (C1) of Lemma 5, it follows that  $J_k(\psi)$  is twice continuously differentiable for any k.

We finally consider condition (C4). It suffices to show that  $\{\|\nabla^2 J_k(\psi)\|\}_{k\in\mathbb{N},\psi\in\mathcal{C}}$  is uniformly bounded from the above. The boundedness follows from the twice continuous differentiability of  $J_k(\psi)$  (i.e., (C1)) and the compactness of  $\mathcal{C}$ . To see that this bound is uniform, we first note that  $J_k(\psi) = j(u_k^*(\rho^*(\psi)), \rho^*(\psi))$ and the only term that depends on k is  $u_k^*$ . We next note that  $\hat{K}(\rho) := \Phi_k^T K(\rho) \Phi_k$ ,  $K(\rho)$  is symmetric positive definite for all  $\rho \in P$ , and  $\Phi_k \in \mathbb{R}^{N_u \times k}$  has orthonormal columns. It follows that  $\frac{\partial^2 u_k^*}{\partial \rho_p \partial \rho_q}$  in (C.1) is bounded independent of k because the range of singular values of  $\hat{K}_k^{-1}$ ,  $\hat{K}_k$ ,  $\frac{\partial \hat{K}_k}{\partial \rho_q}$ , and  $\frac{\partial^2 \hat{K}_k}{\partial \rho_p \partial \rho_q}$ .  $\Box$ 

**Lemma 7** (Verification of Assumption 4 for topology optimization.). The trust-region constraint introduced in Section 4.2 for the topology optimization problem (11) satisfies Assumption 4.

Proof. We wish to show that, for  $\vartheta_k(\boldsymbol{\psi}) \coloneqq \|\boldsymbol{r}(\boldsymbol{u}_k^*(\boldsymbol{\rho}^*(\boldsymbol{\psi}));\boldsymbol{\rho}^*(\boldsymbol{\psi}))\|^{1-\epsilon}$  and  $\epsilon > 0$  but  $\epsilon \ll 1$ , (C1)  $\vartheta_k(\cdot)$  is twice continuously differentiable, (C2)  $\max_{\boldsymbol{\psi}\in\mathcal{C}} \|\nabla\vartheta_k(\boldsymbol{\psi})\|$  is uniformly bounded from the above, (C3)  $\vartheta_k(\boldsymbol{\psi}^{(k)}) = 0$  for the trust-region center  $\boldsymbol{\psi}^{(k)}$ , and (C4) there exist  $\zeta > 0$  and  $\nu > 1$  independent of k such that  $|J(\boldsymbol{\psi}) - J_k(\boldsymbol{\psi})| \leq \zeta \vartheta_k(\boldsymbol{\psi})^{\nu}$  for all  $k \in \mathbb{N}$ .

We first consider (C1). Given (C1) of Lemma 6 is satisfied, we only need to show that  $\boldsymbol{r} : \mathbb{R}^{N_u} \times P \to \mathbb{R}^{N_u}$  is twice continuously differentiable. We recall that  $\boldsymbol{r}(\boldsymbol{u}, \boldsymbol{\rho}) = \boldsymbol{K}(\boldsymbol{\rho})\boldsymbol{u} - \boldsymbol{f}$ . We observe that  $\boldsymbol{r}(\boldsymbol{u}, \boldsymbol{\rho})$  is twice continuously differentiable in  $\boldsymbol{u}$  and  $\boldsymbol{\rho}$  because  $\boldsymbol{r}(\boldsymbol{u}, \boldsymbol{\rho})$  is linear in  $\boldsymbol{u}$  and  $\boldsymbol{K}(\boldsymbol{\rho})$  is polynomial in  $\boldsymbol{\rho}$ .

We next note that (C2) is satisfied because  $r(u_k^*(\rho^*(\psi)); \rho^*(\psi))$  is twice continuously differentiable in  $\psi$  and C is compact. The uniform boundedness follows from the same argument as Lemma 6 (C4).

We then note that (C3) is satisfied because  $u_k^{\star}(\psi^{(k)}) = u(\psi^{(k)})$  for any trust-region center  $\psi^{(k)}$  as a consequence of Theorem 1 and our choice of reduced basis which includes the state at the trust-region center. We finally consider (C4). We first recall Theorem 5: for any  $\psi \in \mathcal{B} \subset \Psi$ ,

$$|J(\boldsymbol{\psi}) - J_k(\boldsymbol{\psi})| \leq \|\boldsymbol{\lambda}^{\star}(\boldsymbol{\psi})\|_2 \|\boldsymbol{r}(\boldsymbol{u}_k^{\star}(\boldsymbol{\psi});\boldsymbol{\rho}^{\star}(\boldsymbol{\psi}))\|_2 + \sigma_{\max}(\boldsymbol{B}(\boldsymbol{\psi})) \|\boldsymbol{r}(\boldsymbol{u}_k^{\star}(\boldsymbol{\psi});\boldsymbol{\rho}^{\star}(\boldsymbol{\psi}))\|_2^2,$$

where  $\sigma_{\max}(\boldsymbol{B}(\boldsymbol{\psi}))$  is the maximum singular value of

$$\boldsymbol{B}(\boldsymbol{\psi}) \coloneqq \boldsymbol{K}(\boldsymbol{\rho}^{\star}(\boldsymbol{\psi}))^{-1} \left[ \int_{\theta=0}^{1} \frac{\partial^2 j}{\partial \boldsymbol{u}^2} (\theta \boldsymbol{u}^{\star}(\boldsymbol{\psi}) + (1-\theta) \boldsymbol{u}_k^{\star}(\boldsymbol{\psi})) \theta d\theta \right] \boldsymbol{K}^{-1}(\boldsymbol{\rho}^{\star}(\boldsymbol{\psi})).$$
(C.2)

We immediately observe that the desired inequality,  $|J(\psi) - J_k(\psi)| \leq \zeta (\|\mathbf{r}(\mathbf{u}_k^{\star}(\psi); \boldsymbol{\rho}^{\star}(\psi))\|^{1-\epsilon})^{\nu}$ , is satisfied for  $\zeta = \max \{\max_{\psi \in \mathcal{B}_k} \|\boldsymbol{\lambda}^{\star}(\psi)\|_2, \max_{\psi \in \mathcal{B}_k} \sigma_{\max}(\boldsymbol{B}(\psi))\Delta_{\max}\} \text{ and } \nu = 1/(1-\epsilon) > 1.$ 

It remains to show that  $\zeta$  is bounded independent of k. To this end, we first note that  $\max_{\boldsymbol{\psi}\in\mathcal{B}_k}\|\boldsymbol{\lambda}^{\star}(\boldsymbol{\psi})\|_2$ is bounded because the adjoint problem (14) is well-posed for all  $\boldsymbol{\psi}\in\Psi$  and  $\mathcal{B}_k\subset\Psi$  is compact. We second note that  $\max_{\boldsymbol{\psi}\in\mathcal{B}_k}\sigma_{\max}(\boldsymbol{B}(\boldsymbol{\psi}))\Delta_{\max}$  is bounded independent of k because all terms of  $\boldsymbol{B}(\boldsymbol{\psi})$  in (C.2) are bounded:  $\|\boldsymbol{K}(\boldsymbol{\rho}^{\star}(\boldsymbol{\psi}))^{-1}\|_2$  is bounded because  $\boldsymbol{K}(\boldsymbol{\rho})$  is nonsingular for all  $\boldsymbol{\rho}\in\mathcal{B}_k\subset P$  and  $\mathcal{B}_k$  is compact; the term in the square bracket is bounded because (i) j is twice continuously differentiable by assumption, (ii)  $\boldsymbol{u}^{\star}(\boldsymbol{\psi})$  and  $\boldsymbol{u}_k^{\star}(\boldsymbol{\psi})$  are continuous in  $\boldsymbol{\psi}\in\mathcal{B}_k\subset P$ , and (iii)  $\boldsymbol{\psi}$  belongs to a compact set  $\mathcal{B}_k$ .

We note that for  $\epsilon = 0$  the condition (C4) is not satisfied but conditions (C1)–(C3) are satisfied.

## Appendix D. Proofs of error estimates

We prove Theorems 1–5. For notational brevity, we suppress the arguments  $\psi$  and  $\rho^{\star}(\psi)$  for all functions and forms throughout the proofs in this section.

*Proof of Theorem 1.* By the definition of the residual,

$$\boldsymbol{K}(\boldsymbol{u}^{\star} - \boldsymbol{u}_{k}^{\star}) = \boldsymbol{f} - \boldsymbol{K}\boldsymbol{u}_{k}^{\star} = -\boldsymbol{r}(\boldsymbol{u}_{k}^{\star}). \tag{D.1}$$

It follows that  $m{K}^{1/2}(m{u}^{\star}-m{u}_k^{\star})=-m{K}^{-1/2}m{r}(m{u}_k^{\star}),$  and hence

$$\|\boldsymbol{u}^{\star}-\boldsymbol{u}_{k}^{\star}\|_{\boldsymbol{K}}=\|\boldsymbol{K}^{-1/2}\boldsymbol{r}(\boldsymbol{u}_{k}^{\star})\|_{2}\leqslant\sigma_{\min}(\boldsymbol{K})^{-1/2}\|\boldsymbol{r}(\boldsymbol{u}_{k}^{\star})\|_{2},$$

which is the desired result.

*Proof of Theorem 2.* We appeal to the definition of the adjoint residual and the mean-value theorem to obtain

$$\boldsymbol{K}(\boldsymbol{\lambda}^{\star}-\boldsymbol{\lambda}_{k}^{\star}) = \frac{\partial j}{\partial \boldsymbol{u}}(\boldsymbol{u}^{\star})^{T} - \frac{\partial j}{\partial \boldsymbol{u}}(\boldsymbol{u}_{k}^{\star})^{T} - \boldsymbol{r}^{\mathrm{adj}}(\boldsymbol{\lambda}_{k}^{\star}) = \frac{\partial^{2}j}{\partial \boldsymbol{u}^{2}}(\boldsymbol{u}^{\star},\boldsymbol{u}_{k}^{\star})(\boldsymbol{u}^{\star}-\boldsymbol{u}_{k}^{\star}) - \boldsymbol{r}^{\mathrm{adj}}(\boldsymbol{\lambda}_{k}^{\star}), \quad (\mathrm{D.2})$$

where  $\overline{\frac{\partial^2 j}{\partial \boldsymbol{u}^2}}(\boldsymbol{u}^{\star}, \boldsymbol{u}_k^{\star}) \in \mathbb{R}^{N_{\boldsymbol{u}} \times N_{\boldsymbol{u}}}$  is the mean-value linearized Hessian given by

$$\frac{\partial^2 j}{\partial \boldsymbol{u}^2}(\boldsymbol{u}^\star, \boldsymbol{u}_k^\star) \coloneqq \int_{\theta=0}^1 \frac{\partial^2 j}{\partial \boldsymbol{u}^2} (\theta \boldsymbol{u}^\star + (1-\theta) \boldsymbol{u}_k^\star) d\theta.$$
(D.3)

It follows that

$$\begin{split} \boldsymbol{K}^{1/2}(\boldsymbol{\lambda}^{\star}-\boldsymbol{\lambda}_{k}^{\star}) &= \boldsymbol{K}^{-1/2}\overline{\frac{\partial^{2}j}{\partial \boldsymbol{u}^{2}}}(\boldsymbol{u}^{\star},\boldsymbol{u}_{k}^{\star})\boldsymbol{K}^{-1}\boldsymbol{K}(\boldsymbol{u}^{\star}-\boldsymbol{u}_{k}^{\star}) - \boldsymbol{K}^{-1/2}\boldsymbol{r}^{\mathrm{adj}}(\boldsymbol{\lambda}_{k}^{\star}) \\ &= -\boldsymbol{K}^{-1/2}\overline{\frac{\partial^{2}j}{\partial \boldsymbol{u}^{2}}}(\boldsymbol{u}^{\star},\boldsymbol{u}_{k}^{\star})\boldsymbol{K}^{-1}\boldsymbol{r}(\boldsymbol{u}_{k}^{\star}) - \boldsymbol{K}^{-1/2}\boldsymbol{r}^{\mathrm{adj}}(\boldsymbol{\lambda}_{k}^{\star}) = -\boldsymbol{A}\boldsymbol{r}(\boldsymbol{u}_{k}^{\star}) - \boldsymbol{K}^{-1/2}\boldsymbol{r}^{\mathrm{adj}}(\boldsymbol{\lambda}_{k}^{\star}), \end{split}$$

where  $\boldsymbol{A} \coloneqq \boldsymbol{K}^{-1/2} \overline{\frac{\partial^2 j}{\partial \boldsymbol{u}^2}} (\boldsymbol{u}^{\star}, \boldsymbol{u}_k^{\star}) \boldsymbol{K}^{-1}$ . Hence

$$\|\boldsymbol{\lambda}^{\star} - \boldsymbol{\lambda}_{k}^{\star}\|_{\boldsymbol{K}} \leqslant \sigma_{\max}(\boldsymbol{A}) \|\boldsymbol{r}(\boldsymbol{u}_{k}^{\star})\|_{2} + \sigma_{\min}(\boldsymbol{K})^{-1/2} \|\boldsymbol{r}^{\mathrm{adj}}(\boldsymbol{\lambda}_{k}^{\star})\|_{2},$$

which is the desired relationship.

Proof of Theorem 3. We first note that

$$J - J_{k} = j(\boldsymbol{u}^{\star}) - j(\boldsymbol{u}_{k}^{\star}) = \int_{\theta=0}^{1} \frac{\partial j}{\partial \boldsymbol{u}} (\theta \boldsymbol{u}^{\star} + (1-\theta)\boldsymbol{u}_{k}^{\star}) (\boldsymbol{u}^{\star} - \boldsymbol{u}_{k}^{\star}) d\theta$$
  
$$= -\int_{\theta=0}^{1} (\boldsymbol{u}^{\star} - \boldsymbol{u}_{k}^{\star})^{T} \frac{\partial^{2} j}{\partial \boldsymbol{u}^{2}} (\theta \boldsymbol{u}^{\star} + (1-\theta)\boldsymbol{u}_{k}^{\star}) (\boldsymbol{u}^{\star} - \boldsymbol{u}_{k}^{\star}) \theta d\theta + \frac{\partial j}{\partial \boldsymbol{u}} (\boldsymbol{u}^{\star}) (\boldsymbol{u}^{\star} - \boldsymbol{u}_{k}^{\star})$$
  
$$= -(\boldsymbol{u}^{\star} - \boldsymbol{u}_{k}^{\star})^{T} \left[ \int_{\theta=0}^{1} \frac{\partial^{2} j}{\partial \boldsymbol{u}^{2}} (\theta \boldsymbol{u}^{\star} + (1-\theta)\boldsymbol{u}_{k}^{\star}) \theta d\theta \right] (\boldsymbol{u}^{\star} - \boldsymbol{u}_{k}^{\star}) + (\boldsymbol{K}\boldsymbol{\lambda}^{\star})^{T} (\boldsymbol{u}^{\star} - \boldsymbol{u}_{k}^{\star}), \qquad (D.4)$$

where the first equality follows from the definition of J and  $J_k$ , the second equality follows from mean-value theorem, the third equality follows from integration by parts, and the last equality follows from the adjoint equation  $\boldsymbol{K}\boldsymbol{\lambda}^{\star} = \frac{\partial j}{\partial \boldsymbol{u}}^T$ . We then appeal to Galerkin orthogonality (i.e.,  $\boldsymbol{v}_k^T\boldsymbol{K}(\boldsymbol{u}^{\star} - \boldsymbol{u}_k^{\star}) = 0 \quad \forall \boldsymbol{v}_k \in \text{Img}(\boldsymbol{\Phi}_k)$ ) to obtain

$$J - J_k = -(\boldsymbol{u}^{\star} - \boldsymbol{u}_k^{\star})^T \left[ \int_{\theta=0}^1 \frac{\partial^2 j}{\partial \boldsymbol{u}^2} (\theta \boldsymbol{u}^{\star} + (1-\theta)\boldsymbol{u}_k^{\star}) \theta d\theta \right] (\boldsymbol{u}^{\star} - \boldsymbol{u}_k^{\star}) + (\boldsymbol{\lambda}^{\star} - \boldsymbol{\lambda}_k^{\star})^T \boldsymbol{K} (\boldsymbol{u}^{\star} - \boldsymbol{u}_k^{\star}),$$

It follows that

$$\begin{split} J - J_k \\ &= -(\boldsymbol{u}^{\star} - \boldsymbol{u}_k^{\star})^T \boldsymbol{K} \boldsymbol{K}^{-1} \left[ \int_{\theta=0}^1 \frac{\partial^2 j}{\partial \boldsymbol{u}^2} (\theta \boldsymbol{u}^{\star} + (1-\theta) \boldsymbol{u}_k^{\star}) \theta d\theta \right] \boldsymbol{K}^{-1} \boldsymbol{K} (\boldsymbol{u}^{\star} - \boldsymbol{u}_k^{\star}) + (\boldsymbol{\lambda}^{\star} - \boldsymbol{\lambda}_k^{\star})^T \boldsymbol{K} \boldsymbol{K}^{-1} \boldsymbol{K} (\boldsymbol{u}^{\star} - \boldsymbol{u}_k^{\star}) \\ &= -\boldsymbol{r} (\boldsymbol{u}_k^{\star})^T \boldsymbol{K}^{-1} \left[ \int_{\theta=0}^1 \frac{\partial^2 j}{\partial \boldsymbol{u}^2} (\theta \boldsymbol{u}^{\star} + (1-\theta) \boldsymbol{u}_k^{\star}) \theta d\theta \right] \boldsymbol{K}^{-1} \boldsymbol{r} (\boldsymbol{u}_k^{\star}) + \boldsymbol{r}^{\mathrm{adj}} (\boldsymbol{\lambda}_k^{\star})^T \boldsymbol{K}^{-1} \boldsymbol{r} (\boldsymbol{u}_k^{\star}) \\ &= -\boldsymbol{r} (\boldsymbol{u}_k^{\star})^T \boldsymbol{B} \boldsymbol{r} (\boldsymbol{u}_k^{\star}) + \boldsymbol{r}^{\mathrm{adj}} (\boldsymbol{\lambda}_k^{\star})^T \boldsymbol{K}^{-1} \boldsymbol{r} (\boldsymbol{u}_k^{\star}) \end{split}$$

where

- - -

$$\boldsymbol{B} \coloneqq \boldsymbol{K}^{-1} \left[ \int_{\theta=0}^{1} \frac{\partial^2 j}{\partial \boldsymbol{u}^2} (\theta \boldsymbol{u}^{\star} + (1-\theta) \boldsymbol{u}_k^{\star}) \theta d\theta \right] \boldsymbol{K}^{-1}.$$
(D.5)

We hence conclude that

$$|J - J_k| \leq \sigma_{\max}(\boldsymbol{B}) \|\boldsymbol{r}(\boldsymbol{u}_k^{\star})\|_2^2 + \sigma_{\min}(\boldsymbol{K})^{-1} \|\boldsymbol{r}^{\mathrm{adj}}(\boldsymbol{\lambda}_k^{\star})\|_2 \|\boldsymbol{r}(\boldsymbol{u}_k^{\star})\|_2,$$

which is the desired relationship.

*Proof of Theorem 4.* For clarity, we use tensor notation, with implied sum on repeated indices. We first note that, by (12),

$$\begin{aligned} (\nabla J - \nabla J_k)_p &= \left(\frac{\partial j}{\partial \rho_q}(\boldsymbol{u}^{\star}) - \boldsymbol{\lambda}_i^{\star} \frac{\partial \boldsymbol{r}_i}{\partial \rho_q}(\boldsymbol{u}^{\star}) - \frac{\partial j}{\partial \rho_q}(\boldsymbol{u}_k^{\star}) + \boldsymbol{\lambda}_{k,i}^{\star} \frac{\partial \boldsymbol{r}_i}{\partial \rho_q}(\boldsymbol{u}_k^{\star})\right) \frac{\partial \rho_q^{\star}}{\partial \psi_p} \\ &= \left(\frac{\partial j}{\partial \rho_q}(\boldsymbol{u}^{\star}) - \frac{\partial j}{\partial \rho_q}(\boldsymbol{u}_k^{\star}) - \boldsymbol{\lambda}_i^{\star} \frac{\partial \boldsymbol{r}_i}{\partial \rho_q}(\boldsymbol{u}^{\star}) + \boldsymbol{\lambda}_{k,i}^{\star} \frac{\partial \boldsymbol{r}_i}{\partial \rho_q}(\boldsymbol{u}^{\star}) - \boldsymbol{\lambda}_{k,i}^{\star} \frac{\partial \boldsymbol{r}_i}{\partial \rho_q}(\boldsymbol{u}^{\star}) + \boldsymbol{\lambda}_{k,i}^{\star} \frac{\partial \boldsymbol{r}_i}{\partial \rho_q}(\boldsymbol{u}^{\star}) - \boldsymbol{\lambda}_{k,i}^{\star} \frac{\partial \boldsymbol{r}_i}{\partial \rho_q}(\boldsymbol{u}^{\star}) + \boldsymbol{\lambda}_{k,i}^{\star} \frac{\partial \boldsymbol{r}_i}{\partial \rho_q}(\boldsymbol{u}^{\star}) - \boldsymbol{\lambda}_{k,i}^{\star} \frac{\partial \boldsymbol{r}_i}{\partial \rho_q}(\boldsymbol{u}^{\star}) + \boldsymbol{\lambda}_{k,i}^{\star} \frac{\partial \boldsymbol{r}_i}{\partial \rho_q}(\boldsymbol{u}^{\star}) - \boldsymbol{\lambda}_{k,i}^{\star} \frac{\partial \boldsymbol{r}_i}{\partial \rho_q}(\boldsymbol{u}^{\star}) \right) (\boldsymbol{u}^{\star} - \boldsymbol{u}_k^{\star})_s - (\boldsymbol{\lambda}^{\star} - \boldsymbol{\lambda}_k^{\star})_i \frac{\partial \boldsymbol{r}_i}{\partial \rho_q}(\boldsymbol{u}^{\star}) \right] \frac{\partial \boldsymbol{\rho}_q^{\star}}{\partial \psi_p}, \end{aligned}$$

where the bared quantities are the mean-value linearizations given by  $\overline{\frac{\partial^2 j}{\partial \rho_q \partial u_s}}(\boldsymbol{u}^{\star}, \boldsymbol{u}_k^{\star}) \coloneqq \int_{\theta=0}^1 \frac{\partial^2 j}{\partial \rho_q \partial u_s}(\theta \boldsymbol{u}^{\star} + (1-\theta)\boldsymbol{u}_k^{\star})d\theta$  and  $\overline{\frac{\partial^2 r}{\partial \rho_q \partial u_s}}(\boldsymbol{u}^{\star}, \boldsymbol{u}_k^{\star}) \coloneqq \int_{\theta=0}^1 \frac{\partial^2 r}{\partial \rho_q \partial u_s}(\theta \boldsymbol{u}^{\star} + (1-\theta)\boldsymbol{u}_k^{\star})d\theta$ . We now substitute (D.2) and (D.1) to obtain

$$\begin{split} (\nabla J - \nabla J_k)_p \\ &= \left[ \left( \overline{\frac{\partial^2 j}{\partial \rho_q \partial \boldsymbol{u}_s}} (\boldsymbol{u}^\star, \boldsymbol{u}_k^\star) - \boldsymbol{\lambda}_{k,i}^\star \overline{\frac{\partial^2 \boldsymbol{r}_i}{\partial \rho_q \partial \boldsymbol{u}_s}} (\boldsymbol{u}^\star, \boldsymbol{u}_k^\star) \right) (\boldsymbol{u}^\star - \boldsymbol{u}_k^\star)_s \\ &- (\boldsymbol{K}^{-1})_{im} \left( \overline{\frac{\partial^2 j}{\partial \boldsymbol{u}_m \partial \boldsymbol{u}_s}} (\boldsymbol{u}^\star, \boldsymbol{u}_k^\star) (\boldsymbol{u}^\star - \boldsymbol{u}_k^\star)_s - \boldsymbol{r}^{\mathrm{adj}} (\boldsymbol{\lambda}_k^\star)_m \right) \frac{\partial \boldsymbol{r}_i}{\partial \rho_q} (\boldsymbol{u}^\star) \right] \frac{\partial \rho_q^\star}{\partial \psi_p} \\ &= \left[ \left( \overline{\frac{\partial^2 j}{\partial \rho_q \partial \boldsymbol{u}_s}} (\boldsymbol{u}^\star, \boldsymbol{u}_k^\star) - \boldsymbol{\lambda}_{k,i}^\star \overline{\frac{\partial^2 \boldsymbol{r}_i}{\partial \rho_q \partial \boldsymbol{u}_s}} (\boldsymbol{u}^\star, \boldsymbol{u}_k^\star) - \frac{\partial \boldsymbol{r}_i}{\partial \rho_q} (\boldsymbol{u}^\star) (\boldsymbol{K}^{-1})_{il} \overline{\frac{\partial^2 j}{\partial \boldsymbol{u}_l \partial \boldsymbol{u}_s}} (\boldsymbol{u}^\star, \boldsymbol{u}_k^\star) \right) (-\boldsymbol{K}_{sm}^{-1} \boldsymbol{r} (\boldsymbol{u}_k^\star)_m) \\ &+ \frac{\partial \boldsymbol{r}_i}{\partial \rho_q} (\boldsymbol{u}^\star) (\boldsymbol{K}^{-1})_{im} \boldsymbol{r}^{\mathrm{adj}} (\boldsymbol{\lambda}_k^\star)_m \right] \frac{\partial \boldsymbol{\rho}_q^\star}{\partial \psi_p} \end{split}$$

The expression simplifies to

$$(\nabla J - \nabla J_k)_p = C_{pm} r(\boldsymbol{u}_k^{\star})_m + D_{pm} r^{\mathrm{adj}}(\boldsymbol{\lambda}_k^{\star})_m,$$

where the entries of matrices  $C \in \mathbb{R}^{N_e \times N_u}$  and  $D \in \mathbb{R}^{N_e \times N_u}$  are given by

$$\begin{split} \boldsymbol{C}_{pm} &\coloneqq -\frac{\partial \boldsymbol{\rho}_{q}^{\star}}{\partial \psi_{p}} \left( \overline{\frac{\partial^{2} j}{\partial \boldsymbol{\rho}_{q} \partial \boldsymbol{u}_{s}}}(\boldsymbol{u}^{\star}, \boldsymbol{u}_{k}^{\star}) - \boldsymbol{\lambda}_{k,i}^{\star} \overline{\frac{\partial^{2} \boldsymbol{r}_{i}}{\partial \boldsymbol{\rho}_{q} \partial \boldsymbol{u}_{s}}}(\boldsymbol{u}^{\star}, \boldsymbol{u}_{k}^{\star}) - \frac{\partial \boldsymbol{r}_{i}}{\partial \boldsymbol{\rho}_{q}}(\boldsymbol{u}^{\star})(\boldsymbol{K}^{-1})_{il} \overline{\frac{\partial^{2} j}{\partial \boldsymbol{u}_{l} \partial \boldsymbol{u}_{s}}}(\boldsymbol{u}^{\star}, \boldsymbol{u}_{k}^{\star}) \right) \boldsymbol{K}_{sm}^{-1}, \\ \boldsymbol{D}_{pm} &\coloneqq \frac{\partial \boldsymbol{\rho}_{q}^{\star}}{\partial \psi_{p}} \frac{\partial \boldsymbol{r}_{i}}{\partial \boldsymbol{\rho}_{q}}(\boldsymbol{u}^{\star})(\boldsymbol{K}^{-1})_{im}. \end{split}$$

It follows that

$$\|\nabla J - \nabla J_k\|_2 = \sigma_{\max}(\boldsymbol{C}_{pm}) \|\boldsymbol{r}(\boldsymbol{u}_k^{\star})\|_2 + \sigma_{\max}(\boldsymbol{D}_{pm}) \|\boldsymbol{r}^{\mathrm{adj}}(\boldsymbol{\lambda}_k^{\star})\|_2$$

which is the desired relationship.

*Proof of Theorem 5.* We begin with (D.4) and appeal to (D.1) to obtain

$$\begin{split} |J - J_k| &= \left| \boldsymbol{\lambda}^{\star T} \boldsymbol{K} (\boldsymbol{u}^{\star} - \boldsymbol{u}_k^{\star}) - (\boldsymbol{u}^{\star} - \boldsymbol{u}_k^{\star})^T \left[ \int_{\theta=0}^1 \frac{\partial^2 j}{\partial \boldsymbol{u}^2} (\theta \boldsymbol{u}^{\star} + (1 - \theta) \boldsymbol{u}_k^{\star}) \theta d\theta \right] (\boldsymbol{u}^{\star} - \boldsymbol{u}_k^{\star}) \right| \\ &= \left| - \boldsymbol{\lambda}^{\star T} \boldsymbol{r} (\boldsymbol{u}_k^{\star}) - \boldsymbol{r} (\boldsymbol{u}_k^{\star})^T \boldsymbol{B} \boldsymbol{r} (\boldsymbol{u}_k^{\star}) \right| \\ &\leqslant \| \boldsymbol{\lambda}^{\star} \|_2 \| \boldsymbol{r} (\boldsymbol{u}_k^{\star}) \|_2 + \sigma_{\max}(\boldsymbol{B}) \| \boldsymbol{r} (\boldsymbol{u}_k^{\star}) \|_2^2, \end{split}$$

where  $\boldsymbol{B}$  is given by (D.5).

#### Acknowledgments

This material is based upon work supported by the Air Force Office of Scientific Research (AFOSR) under award number FA9550-20-1-0236. The content of this publication does not necessarily reflect the position or policy of any of these supporters, and no official endorsement should be inferred.

#### References

- Niels Aage, Erik Andreassen, Boyan S. Lazarov, and Ole Sigmund. Giga-voxel computational morphogenesis for structural design. *Nature*, 550(7674):84–86, October 2017.
- [2] Anshul Agarwal and Lorenz T. Biegler. A trust-region framework for constrained optimization using reduced order modeling. Optimization and Engineering, 14(1):3–35, March 2013.
- [3] Natalia M. Alexandrov, Robert Michael Lewis, Clyde R. Gumbert, Lawrence L. Green, and Perry A. Newman. Approximation and Model Management in Aerodynamic Optimization with Variable-Fidelity Models. *Journal of Aircraft*, 38(6):1093–1101, November 2001.
- [4] Oded Amir, Niels Aage, and Boyan S. Lazarov. On multigrid-CG for efficient topology optimization. Structural and Multidisciplinary Optimization, 49(5):815–829, May 2014.
- [5] Oded Amir, Mathias Stolpe, and Ole Sigmund. Efficient use of iterative solvers in nested topology optimization. Structural and Multidisciplinary Optimization, 42(1):55–72, July 2010.
- [6] David Amsallem, Matthew J. Zahr, and Kyle Washabaugh. Fast local reduced basis updates for the efficient reduction of nonlinear systems with hyper-reduction. Advances in Computational Mathematics, 41(5):1187–1230, October 2015.
- [7] Erik Andreassen, Anders Clausen, Mattias Schevenels, Boyan S. Lazarov, and Ole Sigmund. Efficient topology optimization in MATLAB using 88 lines of code. *Structural and Multidisciplinary Optimization*, 43(1):1–16, January 2011.
- [8] E. Arian, M. Fahl, and E. W. Sachs. Trust-Region Proper Orthogonal Decomposition for Flow Control. Technical Report ICASE-2000-25, Institue for Computer Applications in Science and Engineering, May 2000.

- [9] E. Arian, M. Fahl, and E.W. Sachs. Managing POD models by optimization methods. In *Proceedings of the 41st IEEE Conference on Decision and Control*, 2002., volume 3, pages 3300–3305, Las Vegas, NV, USA, 2002. IEEE.
- [10] M. Barrault, Y. Maday, N. C. Nguyen, and A. T. Patera. An "empirical interpolation" method: application to efficient reduced-basis discretization of partial differential equations. C. R. Acad. Sci. Paris, Ser. I, 339:667-672, 2004.
- Blaise Bourdin. Filters in topology optimization. International Journal for Numerical Methods in Engineering, 50(9):2143-2158, March 2001.
- [12] Matthew Brand. Fast low-rank modifications of the thin singular value decomposition. Linear Algebra and its Applications, 415(1):20–30, May 2006.
- [13] Richard G. Carter. On the Global Convergence of Trust Region Algorithms Using Inexact Gradient Information. SIAM Journal on Numerical Analysis, 28(1):251–265, February 1991.
- [14] Youngsoo Choi, Geoffrey Oxberry, Daniel White, and Trenton Kirchdoerfer. Accelerating design optimization using reduced order models. arXiv:1909.11320 [cs, math], September 2019.
- [15] A. R. Conn, Nicholas I. M. Gould, and Ph L. Toint. Trust-Region Methods. MPS-SIAM series on optimization. Society for Industrial and Applied Mathematics, Philadelphia, PA, 2000.
- [16] Anton Evgrafov, Cory J. Rupp, Kurt Maute, and Martin L. Dunn. Large-scale parallel topology optimization using a dual-primal substructuring solver. *Structural and Multidisciplinary Optimization*, 36(4):329–345, October 2008.
- [17] Christian Gogu. Improving the efficiency of large scale topology optimization through on-the-fly reduced order model construction. International Journal for Numerical Methods in Engineering, 101(4):281–304, January 2015.
- [18] Matthias Heinkenschloss and Denis Ridzal. A Matrix-Free Trust-Region SQP Method for Equality Constrained Optimization. SIAM Journal on Optimization, 24(3):1507–1541, January 2014.
- [19] Matthias Heinkenschloss and Luis N. Vicente. Analysis of Inexact Trust-Region SQP Algorithms. SIAM Journal on Optimization, 12(2):283–302, January 2002.
- [20] Jan S. Hesthaven, Gianluigi Rozza, and Benjamin Stamm. Certified reduced basis methods for parametrized partial differential equations. Springer, 2016.
- [21] U. Kirsch and P.Y. Papalambros. Structural reanalysis for topological modifications a unified approach. Structural and Multidisciplinary Optimization, 21(5):333–344, July 2001.
- [22] D. P. Kouri, M. Heinkenschloss, D. Ridzal, and B. G. van Bloemen Waanders. A Trust-Region Algorithm with Adaptive Stochastic Collocation for PDE Optimization under Uncertainty. SIAM Journal on Scientific Computing, 35(4):A1847–A1879, January 2013.
- [23] D. P. Kouri, M. Heinkenschloss, D. Ridzal, and B. G. van Bloemen Waanders. Inexact Objective Function Evaluations in a Trust-Region Algorithm for PDE-Constrained Optimization under Uncertainty. *SIAM Journal on Scientific Computing*, 36(6):A3011–A3029, January 2014.
- [24] B. S. Lazarov and O. Sigmund. Filters in topology optimization based on Helmholtz-type differential equations. International Journal for Numerical Methods in Engineering, 86(6):765–781, May 2011.
- [25] Y. Maday, A. T. Patera, and D. V. Rovas. A blackbox reduced-basis output bound method for noncoercive linear problems. In Nonlinear Partial Differential Equations and their Applications - Collège de France Seminar Volume XIV, pages 533–569. Elsevier, 2002.
- [26] Chuong Nguyen, Xiaoying Zhuang, Ludovic Chamoin, Hung Nguyen-Xuan, Xianzhong Zhao, and Timon Rabczuk. Three-dimensional topology optimization of auxetic metamaterial using isogeometric analysis and model order reduction. arXiv:1908.11449 [cs], August 2019. arXiv: 1908.11449.

- [27] Tam H. Nguyen, Glaucio H. Paulino, Junho Song, and Chau H. Le. A computational paradigm for multiresolution topology optimization (MTOP). *Structural and Multidisciplinary Optimization*, 41(4):525– 539, April 2010.
- [28] Jorge Nocedal and Stephen J. Wright. *Numerical optimization*. Springer series in operations research. Springer, New York, 2nd ed edition, 2006. OCLC: ocm68629100.
- [29] Geoffrey M. Oxberry, Tanya Kostova-Vassilevska, William Arrighi, and Kyle Chand. Limited-memory adaptive snapshot selection for proper orthogonal decomposition. *International Journal for Numerical Methods in Engineering*, 109(2):198–217, January 2017.
- [30] Elizabeth Qian, Martin Grepl, Karen Veroy, and Karen Willcox. A Certified Trust Region Reduced Basis Approach to PDE-Constrained Optimization. SIAM Journal on Scientific Computing, 39(5):S434–S460, January 2017.
- [31] Susana Rojas-Labanda and Mathias Stolpe. An efficient second-order SQP method for structural topology optimization. Structural and Multidisciplinary Optimization, 53(6):1315–1333, June 2016.
- [32] G. Rozza, D. B. P. Huynh, and A. T. Patera. Reduced basis approximation and a posteriori error estimation for affinely parametrized elliptic coercive partial differential equations — Application to transport and continuum mechanics. Archives of Computational Methods in Engineering, 15(3):229– 275, 2008.
- [33] Ekkehard W. Sachs, Marina Schneider, and Matthias Schu. Adaptive Trust-Region POD Methods in PIDE-Constrained Optimization. In Günter Leugering, Peter Benner, Sebastian Engell, Andreas Griewank, Helmut Harbrecht, Michael Hinze, Rolf Rannacher, and Stefan Ulbrich, editors, *Trends in PDE Constrained Optimization*, International Series of Numerical Mathematics, pages 327–342. Springer International Publishing, Cham, 2014.
- [34] Thadeu A. Senne, Francisco A. M. Gomes, and Sandra A. Santos. On the approximate reanalysis technique in topology optimization. *Optimization and Engineering*, 20(1):251–275, March 2019.
- [35] O. Sigmund. A 99 line topology optimization code written in Matlab. Structural and Multidisciplinary Optimization, 21(2):120–127, April 2001.
- [36] Ole Sigmund and Kurt Maute. Topology optimization approaches. *Structural and Multidisciplinary* Optimization, 48(6):1031–1055, aug 2013.
- [37] Lawrence Sirovich. Turbulence and the dynamics of coherent structures. I. Coherent structures. Quarterly of Applied Mathematics, 45(3):561–571, October 1987.
- [38] Youhong Sun, Xuqi Zhao, Yongping Yu, and Shaopeng Zheng. An Efficient Reanalysis Method for Topological Optimization of Vibrating Continuum Structures for Simple and Multiple Eigenfrequencies. *Mathematical Problems in Engineering*, 2018:1–10, November 2018.
- [39] Krister Svanberg. The method of moving asymptotes—a new method for structural optimization. International Journal for Numerical Methods in Engineering, 24(2):359–373, February 1987.
- [40] Shun Wang, Eric de Sturler, and Glaucio H. Paulino. Large-scale topology optimization using preconditioned Krylov subspace methods with recycling. *International Journal for Numerical Methods in Engineering*, 69(12):2441–2468, March 2007.
- [41] Kyle M. Washabaugh, Matthew J. Zahr, and Charbel Farhat. On the Use of Discrete Nonlinear Reduced-Order Models for the Prediction of Steady-State Flows Past Parametrically Deformed Complex Geometries. In 54th AIAA Aerospace Sciences Meeting, San Diego, California, USA, January 2016. American Institute of Aeronautics and Astronautics.
- [42] Manyu Xiao, Dongcheng Lu, Piotr Breitkopf, Balaji Raghavan, Subhrajit Dutta, and Weihong Zhang. On-the-fly model reduction for large-scale structural topology optimization using principal components analysis. *Structural and Multidisciplinary Optimization*, February 2020.

- [43] Gil Ho Yoon. Structural topology optimization for frequency response problem using model reduction schemes. Computer Methods in Applied Mechanics and Engineering, 199(25-28):1744–1763, May 2010.
- [44] Yao Yue and Karl Meerbergen. Accelerating Optimization of Parametric Linear Systems by Model Order Reduction. SIAM Journal on Optimization, 23(2):1344–1370, January 2013.
- [45] Matthew J. Zahr. Adaptive Model Reduction to Accelerate Optimization Problems Governed by Partial Differential Equations. PhD thesis, Stanford University, August 2016.
- [46] Matthew J. Zahr and Charbel Farhat. Progressive construction of a parametric reduced-order model for PDE-constrained optimization. International Journal for Numerical Methods in Engineering, 102(5):1111–1135, May 2015.
- [47] Tomás Zegard and Glaucio H. Paulino. Bridging topology optimization and additive manufacturing. Structural and Multidisciplinary Optimization, 53(1):175–192, January 2016.
- [48] Shaopeng Zheng, Xuqi Zhao, Yongping Yu, and Youhong Sun. The approximate reanalysis method for topology optimization under harmonic force excitations with multiple frequencies. *Structural and Multidisciplinary Optimization*, 56(5):1185–1196, November 2017.