# Ward Identity of the Vector Current and the Decay Rate of $\eta_c \rightarrow \gamma \gamma$ in Lattice QCD

Chuan Liu<sup>1,2</sup>, Yu Meng<sup>1</sup>,\* and Ke-Long Zhang<sup>1</sup>

 <sup>1</sup> School of Physics and Center for High Energy Physics, Peking University, Beijing 100871, P.R. China
 <sup>2</sup> Collaborative Innovation Center of Quantum Matter,

Beijing 100871, P.R. China

Using a recently proposed method [1], we study the two-photon decay rate of  $\eta_c$  using two  $N_f = 2$ twisted mass gauge ensembles with lattice spacings 0.067fm and 0.085fm. The results obtained from these two ensembles can be extrapolated in a naive fashion to the continuum limit, yielding a result that is consistent with the experimental one within two standard deviations. To be specific, we obtain the results for two-photon decay of  $\eta_c$  as  $\mathcal{B}(\eta_c \to 2\gamma) = 1.29(3)(18) \times 10^{-4}$  where the first error is statistical and the second is our estimate for the systematic error caused by the finite lattice spacing. It turns out that Ward identity for the vector current is of vital importance within this new method. We find that the Ward identity is violated for local current with a finite lattice spacing, however it will be restored after the continuum limit is taken.

### I. INTRODUCTION

The charmonium two-photon decay process  $\eta_c \rightarrow 2\gamma$ has long been an ideal testing ground for the understanding of non-perturbative nature of quantum chromodynamics (QCD) [2] due to the medium energy scale of charmonium systems in strong interactions [3]. On one hand, it offers an access to the strong coupling constant at the charmonium scale within the framework of perturbative QCD. On the other hand, it also provides a sensitive test for the application of effective field theories such as non-relativistic QCD (NRQCD) [4], which acting as a important role in the treatment of quarkonium spectrum, decay and production. For the reasons given above, this issue has been addressed extensively in the literature from both experiments [5-8] and various theoretical methods, notably NRQCD and lattice QCD studies [9–12].

Combining the experimental results in recent years, the latest Particle Data Group (PDG) lists the branching fraction for this process as  $\mathcal{B}(\eta_c \to 2\gamma) = (1.57 \pm 0.12) \times 10^{-4}$ [13]. Despite the significant effort on theoretical side, the progress has been slow so far. Namely, none of the already results come even close to the experimental values, to the best of our knowledge. For example, within the framework of NRQCD factorization, the authors in Ref. [12] have computed the next-to-next-toleading order QCD corrections to this process, yielding a value for  $\mathcal{B}(\eta_c \to 2\gamma)$  that is about twice the one quoted by PDG. In a sense, this discrepancy indicates that the NRQCD perhaps break down for such processes due to non-perturbative effects.

It is then natural to turn to genuine nonperturbative methods such as lattice QCD (LQCD). With the proposal and realization of photon hadronic structure on lattice in Refs. [14], such an idea has been widely ap-

TABLE I. Results of  $\mathcal{B}(\eta_c \to 2\gamma)$  obtained with different theoretical methods. The uncertainties in the table include both the statistical and systematic errors, if it has the latter. The latest Particle Data Group(PDG) result is given for comparison.

Methods	$\mathrm{Value}{\times}10^{-4}$	$Uncertainty \times 10^{-4}$	Refs
Quenched Wilson	0.83	0.50	[9]
$N_f = 2$ twisted mass	0.351	0.004	[10]
NRQCD	$3.1 \sim 3.2$		[12]
PDG	1.57	0.12	[13]

plied to photon structure functions [15], radiative transition [16], two-photon decays in charmonia [9–11] and neutral pion two-photon decay [17]. The first quenched LQCD calculation of  $\eta_c \rightarrow 2\gamma$  was presented in 2006 [9] and unquenched results followed in recent years [10, 11]. All these available lattice results have been summarized in Table. I. As a comparison, we also list the results of NRQCD and PDG. It is evident that none of these theoretical results can explain the PDG value satisfactorily so far.

In previous lattice calculations of charmonia double gamma decays, the relevant hadronic matrix elements are decomposed into form factors which are functions of photon virtualities  $Q_i^2, i = 1, 2$ . Via an appropriate fit-ting of matrix element at different  $Q_i^2$  with a specific functional form, one obtains the complete off-shell form factors. Then, the physical decay width can be obtained by setting all virtualities to the on-shell values, namely  $Q_i^2 = 0$ , yielding the final decay rate. However, the large deviations between the experiments and lattice results in Ref. [9–11] indicate that such methods suffer from rather severe lattice artifacts and the decomposition itself might also be troublesome on the lattice with finite lattice spacings. This is understandable in a way since, for such processes, the photons in the final state are rather energetic (typically 1.5GeV in physical unit) in lattice units for commonly used lattice spacings.

<sup>\*</sup> mengyu1905@gmail.com

Therefore, it is of great significance to explore new methods. In a recent work [1], we have proposed a new method to compute the three-photon decay rate of  $J/\psi$ on the lattice directly with all polarizations of the initial and final states summed over. Such a method is originally put forward to avoid the complicated decomposition for the matrix element  $M(J/\psi \to 3\gamma)$ . In this paper, we would apply it to two-photon decay of  $\eta_c$ , which is the simplest case that one could imagine. If we are only interested in the physical decay width, i.e. on-shell matrix elements, we can just sum over all polarizations of the initial and final particles. It should be especially mentioned that the Ward identities associated with the vector currents are crucial for this summation process. In the continuum Minkowski space, the summation over photon polarizations always yields the Minkowski metric, e.g.  $\sum_{\lambda_i} (\epsilon_{\mu}^{\lambda_i}(q_i) \epsilon_{\mu'}^{\lambda_i,*}(q_i) \Rightarrow -g_{\mu\mu'}$  due to Ward identities. Generally speaking, Ward identity is broken for a finite lattice spacing a. Hence, ones have to consider the Ward identity breaking (WIB) corrections when summing over the photon polarizations on lattice. Nevertheless, as we will see below, ones can still stick to this substitution as long as the summation over all polarizations of initial and final particles is performed, which comes from the fact that the WIB effects for on-shell matrix element eventually vanish after taking the continuum limit  $a \to 0$ .

The rest of this paper is organized as follows. In Sec. II, we give a detailed derivation of the matrix element for the two-photon decay of  $\eta_c$ . In Sec. III, we compare the new method that has been proposed in Ref. [1] with the conventional approaches and explain how the decay width can be obtained directly without the decomposition of the relevant form factor. In Sec. IV, details of simulations are given and the main results are presented. This section is divided into three parts: in Sec. IV A, the lattice dispersion relation for  $\eta_c$  is checked; in Sec. IV B, the current renormalization constant is calculated; in Sec. IV C, numerical results of the matrix element squared and the corresponding WIB corrections are provided. These results are eventually converted into the two-photon decay width of  $\eta_c$ . A naive continuum extrapolation is also performed and the final results are compared with the PDG value. It is found that our result is consistent with the PDG value within two standard deviations. Finally, we conclude in Sec. V.

# II. APPROACH TO DECAY AMPLITUDE ON LATTICE

In this section, we recapitulate on the general method utilized in previous lattice studies on the two-photon decay width of  $\eta_c$  [9–11]. We start by expressing the decay matrix element of  $\eta_c \rightarrow 2\gamma$  in terms of the appropriate three-point function using Lehmann-Symanzik-Zimmermann reduction formula in Minkoswki space and integrating out the photon fields perturbatively. It then follows that the relevant matrix element reads

$$\langle \gamma(q_1, \lambda_1) \gamma(q_2, \lambda_2) | \eta_c(p) \rangle$$
  
=  $\int d^4x \int d^4y \mathcal{H}_{\mu\nu}(x, y) \mathcal{Q}^{\mu\nu}(x, y) ,$  (1)

where the two functions  $\mathcal{H}_{\mu\nu}(x,y)$  and  $\mathcal{Q}^{\mu\nu}(x,y)$ , which will be called the hadronic and the non-hadronic part respectively, will be defined shortly. For later convenience, we reverse the operator time ordering and the decay amplitude M on finite lattice can be written as

$$M = \frac{1}{V \cdot T} \int d^4x \int d^4y \mathcal{H}_{\mu\nu}(x,y) \mathcal{Q}^{\mu\nu}(x,y) \qquad (2)$$

where  $V = L^3$ , L is the space length and T is time length of the lattice. The factor  $V \cdot T$  arises from the four-momentum conservation  $\delta$ -function in finite volume. In the following, we will fix the meson at timeslice  $t_f$ , and denote the first photon with four-momentum  $q_1 = (\omega_1, q_1)$  at time slice  $t_i$  and the other at timeslice twith four-momentum  $q_2 = (\omega_2, q_2)$ .

#### A. The hadronic part $\mathcal{H}_{\mu\nu}$

The hadronic part  $\mathcal{H}_{\mu\nu}(x,y)$  is defined as

$$\mathcal{H}_{\mu\nu}(x,y) = \langle \eta_c(p) | T\{j_\nu(y)j_\mu(x)\} | 0 \rangle \tag{3}$$

To produce the meson  $\eta_c$  with three-momentum p from the QCD vacuum state  $|0\rangle$ , we introduce the interpolating field operator  $\hat{\mathcal{O}}_{\eta_c}(\boldsymbol{z}, t_f)$  in coordinate space that carries the quantum number of  $\eta_c$ , and the state  $|\eta_c(p)\rangle$ may be obtained via,

$$|\eta_c(p)\rangle = \sum_{\boldsymbol{z}} e^{i\boldsymbol{p}\cdot\boldsymbol{z}} \hat{\mathcal{O}}_{\eta_c}(\boldsymbol{z}, t_f) |0\rangle .$$
(4)

Substituting it into Eq. (3) and inserting the completeness relation

$$\mathbf{1} = \frac{1}{V} \sum_{n, \boldsymbol{p}} \frac{1}{2E_n(\boldsymbol{p})} |n, \boldsymbol{p}\rangle \langle n, \boldsymbol{p}| , \qquad (5)$$

where  $|n, \mathbf{p}\rangle$  stands for the eigenstate of QCD Hamiltonian. Here  $\mathbf{p}$  indicates the meson momentum and n the corresponding energy level. For large eneugh  $t_f$ , only the ground state n = 0 dominates. For simplicity, we denote  $E_0(\mathbf{p})$  as  $E_{\mathbf{p}}$  and finally obtain the following expression for the hadronic part function  $\mathcal{H}_{\mu\nu}(x, y)$ ,

$$\mathcal{H}_{\mu\nu}(x,y) = \sum_{t_f \to -\infty} \frac{2E_{\boldsymbol{p}}}{Z_{\eta_c}(\boldsymbol{p})} e^{E_{\boldsymbol{p}} t_f}$$
$$\times \langle 0|T \left\{ \sum_{\boldsymbol{z}} e^{-i\boldsymbol{p}\cdot\boldsymbol{z}} \hat{\mathcal{O}}_{\eta_c}(\boldsymbol{z},t_f) j_{\nu}(y) j_{\mu}(x) \right\} |0\rangle .$$
(6)

with  $Z_{\eta_c}(\boldsymbol{p})$  being the ground state amplitude  $\langle \eta_c(\boldsymbol{p}) | \hat{\mathcal{O}}_{\eta_c}(0) | 0 \rangle$ .

The non-hadronic, or to be more precise, the photonic part is given by

$$\begin{aligned} \mathcal{Q}^{\mu\nu}(x,y) &= -\lim_{\substack{q_1' \to q_1 \\ q_2' \to q_2}} e^2 q_1'^2 q_2'^2 \epsilon_{\mu'}^{\lambda_1}(q_1) \epsilon_{\nu'}^{\lambda_2}(q_2) \int d^4 w \int d^4 v \\ &\times e^{-iq_1' w - iq_2' v} D^{\mu\mu'}(x,w) D^{\nu\nu'}(y,v) \end{aligned} \tag{7}$$

where  $\epsilon_{\mu'}^{\lambda_i}(q_i)$  denotes the photon polarization vector with arbitrary four-momentum  $q_i$  and helicity  $\lambda_i$ . It can be obtained by an appropriate Lorentz transformation from the standard basis  $\epsilon_{\mu'}^1 = (0, 1, 0, 0)$  and  $\epsilon_{\mu'}^2 = (0, 0, 1, 0)$ . The free photon propagator  $D^{\mu\mu'}(x, w)$  is given by

$$D^{\mu\mu'}(x,w) = -ig^{\mu\mu'} \int \frac{d^4k}{(2\pi^4)} \frac{e^{-ik \cdot (x-w)}}{k^2 + i\epsilon}$$
(8)

which cancels out the inverse propagator outside the integral in Eq. (7) in momentum space. As explained in Ref. [14], the resulting expression of  $Q_{\mu\nu}$  can be analytically continued from Minkowski to Euclidean space. This process introduces the photon virtualities  $Q_i^2 = |\mathbf{q}_i|^2 - \omega_i^2$ , which are not too time-like to produce any on-shell vector hadrons. More specifically, one needs  $Q_i^2 = |\mathbf{q}_i|^2 - \omega_i^2 > -M_V^2$  where  $M_V$  is mass of the lightest vector meson. Plug the expression of free photon propagator into Eq. (7), we have

$$\mathcal{Q}^{\mu\nu}(x,y) = e^2 \epsilon^{\lambda_1}_{\mu}(q_1) \epsilon^{\lambda_2}_{\nu}(q_2) e^{-\omega_1 t_i - \omega_2 t} e^{i\boldsymbol{q}_1 \cdot \boldsymbol{x} + i\boldsymbol{q}_2 \cdot \boldsymbol{y}} \quad (9)$$

where the standard Wick rotation  $t_i \rightarrow -it_i, t \rightarrow -it$  has been carried out.

Combining the Eq. (2), (6) and (9) together, the final result has the form as  $M \sim \frac{1}{T} \int dt \int dt_i(\cdots)$ , being summation average of time slice t. For usual lattice simulation, an equivalent treatment is to replace the summation average of time slice t by its corresponding plateau, i.e  $M \to M(t) \sim \int dt_i(\cdots)$ , with respect to the fact that M(t) is usually independent of t when  $t \gg 1$ . Eventually, the decay amplitute can be written as

$$M(t,t_{i}) = \lim_{t_{f}-t\to\infty} e^{2} \frac{\epsilon_{\mu}^{\lambda_{1}}(q_{1})\epsilon_{\nu}^{\lambda_{2}}(q_{2})}{\frac{V\cdot Z_{\eta_{c}}(\boldsymbol{p})}{2E_{\eta_{c}}(\boldsymbol{p})}e^{-E_{\eta_{c}}(\boldsymbol{p})(t_{f}-t)}} \int dt_{i}e^{-\omega_{1}|t_{i}-t|} \times \left\langle 0 \left| T \left\{ \sum_{\boldsymbol{z}} e^{-i\boldsymbol{p}\cdot\boldsymbol{z}} \hat{\mathcal{O}}_{\eta_{c}}(\boldsymbol{z},t_{f}) \int d^{3}\boldsymbol{y}e^{i\boldsymbol{q}_{2}\cdot\boldsymbol{y}} j_{\nu}(\boldsymbol{y},t) \int d^{3}\boldsymbol{x}e^{i\boldsymbol{q}_{1}\cdot\boldsymbol{x}} j_{\mu}(\boldsymbol{x},t_{i}) \right\} \right| 0 \right\rangle .$$

$$(10)$$

The correlation function appearing in above equation can be calculated by lattice QCD in terms of quark propagators. In the following, we denote the matrix element in Eq. (10) as  $M = \epsilon_{\mu} \epsilon_{\nu} \mathcal{M}_{\mu\nu}$ . Each  $\mathcal{M}_{\mu\nu}$  can be computed on the lattice by searching a plateau behavior in t, as long as  $t_f - t$  is large enough. In principle, the current operators in above equation contain all flavours of quarks weighted by corresponding charge. However, the light quarks can only enter the question by disconnected diagrams which are ingored at present, since they contribute to a pure discretization effect with order  $\mathcal{O}(a^2)$ , due to flavour symmetry of the light quarks [18]. In this simulation, the local current  $j_{\mu}(x) = \bar{c}(x)\gamma_{\mu}c(x)$  is adopted for the charm quark which can be renormalized by a multiplicative factor  $Z_V$ . Besides, the integrals in Eq. (10) are also replaced by corresponding trapezoidal summation. Notice that it is impossible to exactly put both photons with discrete momenta  $q_i$  on shell because of the energy-momentum conservation, hence, the matrix element  $\mathcal{M}_{\mu\nu}$  calculated on lattice is always off-shell with some non-vanishing photon virtualities  $Q_i^2$ , i = 1, 2.

# III. NEW APPROACH TO THE DECAY WIDTH ON THE LATTICE

In this section, we first discuss the relationship between amplitude M and decay width  $\Gamma$  with conventional method [9–11], and then introduce the new method that has been put forward in Ref. [1].

In conventional simulations, the matrix element  $\mathcal{M}_{\mu\nu}$ is parameterized in terms of form factor  $F(Q_1^2, Q_2^2)$  as,

$$\mathcal{M}_{\mu\nu} = 2(\frac{2}{3}e)^2 m_{\eta_c}^{-1} F(Q_1^2, Q_2^2) \epsilon_{\mu\nu\rho\alpha} q_1^{\rho} q_2^{\sigma} \qquad (11)$$

The physical on-shell decay width  $\Gamma$  for  $\eta_c$  decaying to two physical photons is related to the form factor at  $Q_1^2 = Q_2^2 = 0$ ,

$$\Gamma = \pi \alpha_{em}^2 (\frac{16}{81}) m_{\eta_c} |F(0,0)|^2$$
(12)

where  $\alpha_{em} \simeq (1/137)$  is the fine structure constant in quantum electrodynamics (QED). Such decomposition is tenable under assumptions of Lorentz invariance and Bose symmetry. However, when evaluated on the lattice, the matrix element  $\mathcal{M}_{\mu\nu}$  has only hypercubic symmetry. Strictly speaking, this decomposition can only be utilized when the relevant momenta, namely the components of  $q_1$  and  $q_2$ , are small in lattice units. This might become problematic since the typical momentum of each photon in the final state is roughly  $m_{\eta_c}/2$ .

In this paper we proceed in another way as advocated in Ref. [1]. To this end, we define

$$\mathcal{T} \equiv |M|^2 = \sum_{\lambda_1, \lambda_2} \sum_{\mu\nu} |\epsilon_{\mu}^{\lambda_1}(q_1)\epsilon_{\nu}^{\lambda_2}(q_2)\mathcal{M}_{\mu\nu}|^2$$
$$= \sum_{\mu\nu} |\mathcal{M}_{\mu\nu}|^2 \tag{13}$$

which will be called  $\mathcal{T}$ -function in the following. In above equation, Ward identity of the currents has been taken into account, i.e. the summation over photon polarizations yields the Minkowski metrix, e.g.

$$\sum_{\lambda_i} \epsilon_{\mu}^{\lambda_i}(q_i) \epsilon_{\mu'}^{\lambda_i,*}(q_i) \Rightarrow -g_{\mu\mu'} . \tag{14}$$

In actual simulations, all possible  $|\mathcal{M}_{\mu\nu}|^2$ 's are summed over. The physical decay width of  $\eta_c \to 2\gamma$  in the center of mass frame can be expressed as

$$\Gamma(\eta_c \to 2\gamma) = \frac{1}{2!} \frac{1}{2m_{\eta_c}} \int \frac{d^3 \mathbf{q}_1}{(2\pi)^3 2\omega_1} \frac{d^3 \mathbf{q}_2}{(2\pi)^3 2\omega_2} (2\pi)^4 \delta^4(p - q_1 - q_2) |M|^2$$
$$= \frac{1}{16\pi m_{\eta_c}} \mathcal{T}$$
(15)

In the last line, the  $\mathcal{T}$ -function needs to be on-shell for physical decay width.

Due to the discreteness of the momenta on the lattice, however, it is impossible to exactly impose the on-shell condition on all final particles, making the on-shell quantity  $\mathcal{T}$  not directly accessible, but with non-vanishing small virtualities. These matrix elements can be computed directly on the lattice, the norm of which we denote as  $\mathcal{T}(Q_1^2, Q_2^2)$ . This differs from the on-shell  $\mathcal{T}$ -function only because of the fact that some of the photons are still off-shell. An on-shell quantity  $\mathcal{T}(0,0)$  can be reached by the following fitting formula,

$$\mathcal{T}(Q_1^2, Q_2^2) = \mathcal{T}(0, 0) + \text{const} \times \sum_i Q_i^2 + \text{higher orders}$$
(16)

for  $|Q_i^2| \ll 1$  where everything is measured in lattice units. We expect such behavior since the final two photons are identical.

#### A. Ward identity breaking corrections

As we have pointed above, Lorentz invariance is broken on lattice, leading to the breakdown of Ward identity. The corresponding correction to  $\mathcal{T}$ -function will be called Ward identity breaking (WIB) correction in this paper. With WIB correction included, the summation over polarizations of the photons is modified as [19]

$$\sum_{\lambda_i} \epsilon_{\mu}^{\lambda_i}(q_i) \epsilon_{\mu'}^{\lambda_i,*}(q_i) \Rightarrow -g_{\mu\mu'} + \Delta_{\mu\mu'}^{(i)}$$
(17)

where  $\Delta_{\mu\mu'}^{(i)} = (q_{\mu}^{i}\bar{q}_{\mu'}^{i} + \bar{q}_{\mu}^{i}q_{\mu'}^{i})/2\omega_{i}^{2}$  and  $\bar{q}_{\mu}^{i} = (\omega_{i}, -q_{i})$ . Then, the  $\mathcal{T}$ -function with WIB correction can be expressed as

$$\mathcal{T}(\Delta) = \mathcal{T} + \delta \mathcal{T}(\Delta) \tag{18}$$

where

$$\delta \mathcal{T}(\Delta) = \left( \Delta_{\mu\mu\nu}^{(1)} \Delta_{\nu\nu\nu'}^{(2)} - g_{\nu\nu\nu'} \Delta_{\mu\mu\nu'}^{(1)} - g_{\mu\mu'} \Delta_{\nu\nu'}^{(2)} \right) \mathcal{M}_{\mu\nu} \mathcal{M}_{\mu'\nu}^*$$
(19)

refers to the WIB correction term. In principle, one expects that  $\delta T(\Delta)$  approaches to zero in the continuum limit, which will be verified numerically in following simulations.

#### IV. SIMULATIONS AND RESULTS

Our lattice simulations are performed using two  $N_f = 2$  flavour twisted mass gauge field ensembles generated by the Extended Twisted Mass Collaboration (ETMC) with lattice spacing  $a \simeq 0.067$  fm and 0.085 fm, respectively. The corresponding physical pion masses are 300 MeV and 315 MeV. The most important advantage of these setups is so-called automatic  $\mathcal{O}(a)$  improvement for the physical quantities with twisted mass quark action at maximal twist [20]. In Table. II, we list all ensembles used in this study with the relevant parameters.

TABLE II. Parameters for the gauge ensembles used in this study.

Ensemble	β	$a(\mathrm{fm})$	$V/a^4$	$a\mu_{\rm sea}$	$m_{\pi}(\text{MeV})$	$N_{\rm conf}$
Ι	3.9	0.085	$24^3 \times 48$	0.004	315	60
II	4.05	0.067	$32^3 \times 64$	0.003	300	60

For the valence sector, we employ the Osterwalder-Seiler setup where two extra twisted doublets are introduced, namely, (u, d) and (c, c') with twisted mass  $a\mu_l$ and  $a\mu_c$  [21–23]. For each doublet, the Wilson parameters have different signs(r = -r' = 1). The quark fields in physical basis (q, q') are closely related to ones in twisted basis  $(\chi_q, \chi_{q'})$ , via an axial transformation, i.e.,

$$\begin{pmatrix} q \\ q' \end{pmatrix} = \exp(i\omega\gamma_5\tau_3/2) \begin{pmatrix} \chi_q \\ \chi_{q'} \end{pmatrix}$$
(20)

where  $\omega$  is the twist angle, and  $\omega = \pi/2$  corresponds to the maximal twist. In this simulation, we determine the heavy quark mass  $a\mu_c$  by the physical  $\eta_c$  mass with the corresponding meson operator  $\hat{O}_{\eta_c}(z) = \bar{c}(z)\gamma_5 c(z)$ in physical basis and the explicit values are 0.2550 and 0.2018 for Ens.I and Ens.II, respectively.

## A. The dispersion relation of $\eta_c$

It is crucial to verify the discrete dispersion relation in Eq. (21) by calculating the energies of  $\eta_c$  at a series of three-momenta, since this particular discrete dispersion relation enters our simulations and is to be utilized to obtain the photon energy  $\omega_i$  with given virtuality  $Q_i^2$  (basically replacing  $m_{\eta_c}$  by  $iQ_i$ ) and three momentum  $q_i$ . The discrete dispersion relation for the meson  $\eta_c$  is,

$$4\sinh^2 \frac{E(\mathbf{p})}{2} = 4\sinh^2 \frac{m_{\eta_c}}{2} + Z_{\text{latt}} \cdot 4\sum_i \sin^2(\frac{\mathbf{p}_i}{2}) \quad (21)$$

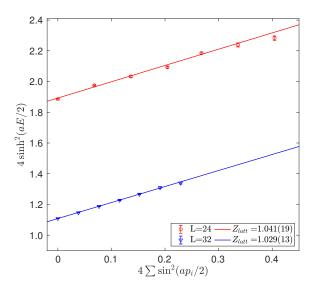


FIG. 1. The dispersion relation of meson  $\eta_c$  on two different volumes L = 24 (red) and L = 32 (blue), respectively.

In Fig. 1, our results for the dispersion of  $\eta_c$  are shown for two ensembles. It is found that the constant  $Z_{\text{latt}}$  is almost 1, indicating that such discrete dispersion relation is well satisfied in our simulation. In this study, 4 sets of suitable momenta with corresponding virtualities  $Q_i^2$  are chosen for the purpose of reaching on-shell  $\mathcal{T}$ -function.

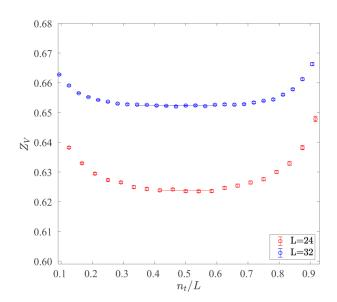


FIG. 2. The current renormalization constant  $Z_V^{(\mu)}$  calculated by Eq. (22) for Ens.I (red points) and Ens.II (blue points), respectively.

# **B.** $Z_V$ and $Z_{\eta_c}(\boldsymbol{p})$

To determinate current renormalization factor  $Z_V$ which is introduced to renormalize the photon current operator  $j_{\mu}(x) = \bar{c}\gamma_{\mu}c(x)$ , we calculate a ratio of the two-point function over the three-point function [16] as given by

$$Z_V^{(\mu)}(t) = \frac{p^{\mu}}{E_{\eta_c}(\boldsymbol{p})} \frac{\frac{1}{2} \Gamma_{\eta_c \eta_c}^{(2)}(\boldsymbol{p}, t_f, t_i)}{\Gamma_{\eta_c \gamma_\mu \eta_c}^{(3)}(\boldsymbol{p}, t_f, t, t_i)}$$
(22)

where the factor 1/2 accounts for the equal contribution to the two-point function of the source at time slice 0 and the image of the source at time slice T. In the following, the index  $\mu$  of  $Z_V^{(\mu)}$  will be omitted for a shorthand. For the particle in rest frame, it has  $\mu = 0$  and  $\mathbf{p} = 0$ . Therefore, the two-point function  $\Gamma_{\eta_c \eta_c}^{(2)}$  and three-point function  $\Gamma_{\eta_c \gamma_{\mu} \eta_c}^{(3)}$  have such explicit forms as,

$$\Gamma_{\eta_c\eta_c}^{(2)} = \sum_{\boldsymbol{x},\boldsymbol{y}} \langle \mathcal{O}_{\eta_c}(\boldsymbol{x},T/2)\mathcal{O}_{\eta_c}^{\dagger}(\boldsymbol{y},0) \rangle$$
(23)

$$\Gamma^{(3)}_{\eta_c\gamma_\mu\eta_c} = \sum_{\boldsymbol{x},\boldsymbol{y},\boldsymbol{z}} \langle \mathcal{O}_{\eta_c}(\boldsymbol{x},T/2)\bar{c}\gamma_\mu c(\boldsymbol{z},t)\mathcal{O}^{\dagger}_{\eta_c}(\boldsymbol{y},0) \rangle$$
(24)

here we have fixed  $t_f = T/2$  and  $t_i = 0$ .

The plateau behavior of  $Z_V^{(0)}(t)$  across different time slice t then yields the value of the renormalization factor  $Z_V$ . As an illustration, this is shown in Fig. 2 where the data points with errors are from our simulation and the horizontal bars indicate the intervals from which  $Z_V$  are extracted. The final values of  $Z_V$  are 0.6237(2), 0.6523(1) for L = 24 and L = 32, respectively.

The value of  $Z_{\eta_c}(\mathbf{p})$  can be extracted directly from the

two-point function,

$$\Gamma_{\eta_c\eta_c}^{(2)}(t) = \sum_{\boldsymbol{x},\boldsymbol{y}} \langle \mathcal{O}_{\eta_c}(\boldsymbol{x},t) \mathcal{O}_{\eta_c}^{\dagger}(\boldsymbol{y},0) \rangle$$
$$\xrightarrow{t \gg 1} \frac{V \cdot |Z_{\eta_c}|^2}{E_{\eta_c}} e^{-E_{\eta_c} \frac{T}{2}} \cosh\left[E_{\eta_c}\left(\frac{T}{2}-t\right)\right] (25)$$

where  $Z_{\eta_c} = Z_{\eta_c}(\mathbf{0}), E_{\eta_c} = E_{\eta_c}(\mathbf{0})$ . In this simulation, the  $\eta_c$  meson is fixed at the timeslice  $t_f = T/2$  and the wall-source is adopted.

# C. The decay width of $\eta_c \rightarrow 2\gamma$

The conventional sequential method has been adopted to calculate the three-point function in Eq. (10). We put the sequential source on one current with timeslice  $t_i$ , and the contraction is performed on the other current at timeslice t. After the integration (summation) of  $t_i$ , the matrix element  $\mathcal{M}_{\mu\nu}$ , being a function of t, can be obtained on the lattice.

The input parameters include photon momenta  $\mathbf{q}_i = \frac{2\pi}{L} \mathbf{n}_i$ , virtualities  $Q_i^2$  and energies  $\omega_i$ . For each set of photon momenta, a series of  $\mathcal{M}_{\mu\nu}$  can be reached by varing  $Q_i^2$ . Such a strategy has been outlined in Ref. [9–11]. In fact,  $Q_2^2$  is uniquely dependent on  $Q_1^2$  due to energy-momentum conservation. In this simulation, we proceed in another way where two photons share the same virtualities  $Q_1^2 = Q_2^2 = Q_m^2$ , which is determined by

$$E_{\eta_c} = 4\sinh^{-1}\left(\sqrt{\sum_{i=1}^{3}\sin^2(q^i/2) - \sinh^2(Q_m/2)}\right)$$
(26)

with  $\boldsymbol{q} \equiv \boldsymbol{q}_1 = -\boldsymbol{q}_2$  and *i* being the component index. For each set of momenta, we calculate 16 matrix elements  $\mathcal{M}_{\mu\nu}$ , including all polarizations of the two photons. In Fig. 3 typical plateau behaviors for the three-point function  $\mathcal{M}_{\mu\nu}$  are shown in the case of  $\mu = 1, \nu = 2$ .

After summation of 16 matrix elements  $\mathcal{M}_{\mu\nu}$ , the  $\mathcal{T}$ -function  $\mathcal{T}(Q_m^2, t)$  can be obtained immediately and the results are shown in Fig. 4 for  $\mathbf{n}_q = (0, 2, 2)$ . The on-shell  $\mathcal{T}$ -function can be arrived by fitting Eq. (16) where two variables  $Q_1^2, Q_2^2$  are utilized. In the case of  $Q_m^2$ , the on-shell fitting formula reduces to

$$\mathcal{T}(Q_m^2) = \mathcal{T}(0) + a \times Q_m^2 + b \times Q_m^4 \tag{27}$$

with  $\mathcal{T}(0)$  and a, b being the fitting parameters. Ones can also include WIB terms and estimate its effect on the two-photon decay width of  $\eta_c$ . Note that the WIB effects only result from the non-conservation of the local current under a finite lattice spacing.

In the following, we denote  $\mathcal{T}_W$  as the  $\mathcal{T}$ -function with WIB corrections included while  $\mathcal{T}$  being the one without the corrections. Similar notations are applied for the decay widths  $\Gamma_W$  and  $\Gamma$ . Both the on-shell  $\mathcal{T}_W$  and  $\mathcal{T}$  under two spacings are shown in the left panel of Fig. 5 and the corresponding values are also summarized in Table. III.

Eventually, we obtain the two-photon decay widths of  $\eta_c$ under different spacings with WIB corrections and without, respectively,

$$\Gamma^{(I)} = 2.939(32) \text{keV}, \quad \Gamma^{(I)}_W = 2.724(29) \text{keV}$$
  
$$\Gamma^{(II)} = 3.404(27) \text{keV}, \quad \Gamma^{(II)}_W = 3.228(25) \text{keV}$$
  
(28)

The errors here only account for the statistical ones estimated by bootstrap method, which are from the current renormalization factor  $Z_V$ , ground state amplitude  $Z_{\eta_c}$ and on-shell fitting process as suggested in Eq. (27).

TABLE III.  $\mathcal{T}(0)$  without WIB corrections and  $\mathcal{T}_W(0)$  with WIB corrections are fitted with Eq. (27).

	$\mathcal{T}(0) \times 10^{-5}$	$\chi^2/d.o.f$	$\mathcal{T}_W(0) \times 10^{-5}$	$\chi^2/d.o.f$
Ensemble I	8.165(82)	0.259	7.567(75)	0.057
Ensemble II	5.868(43)	0.242	5.565(42)	0.773

As seen from the results in Eq. (28) , there exist discrepancies between  $\Gamma$  and  $\Gamma_W$  in both ensembles at finite lattice spacings. These differences can be viewed as a sufficient estimate of the finite spacing error, especially in the absence of more lattice spacings. Therefore, we take the difference between  $\Gamma$  and  $\Gamma_W$  as systematic error and the average value as final decay width  $\bar{\Gamma}$ . Finally ,we have

$$\overline{\Gamma}^{(I)} = 2.832(31)(215) \text{keV}$$
  
 $\overline{\Gamma}^{(II)} = 3.316(26)(176) \text{keV}$  (29)

where the first error is statistical and the second represents the systematic error.

We now turn to a naive continuum extrapolation. For the study of charmonium with  $N_f = 2$  configurations, one can assume an  $\mathcal{O}(a^2)$  errors for the lattice results for the decay widths obtained above. This allows us to connect the two results for  $\Gamma$ ,  $\Gamma_W$  and  $\bar{\Gamma}$  at two lattice spacings and obtain the corresponding results at a = 0. We call it naive continuum extrapolation. Admittedly, this is not a well-controlled continuum extrapolation. For that purpose, one needs at least three or more different lattice spacings. Taking the average of  $\Gamma$  and  $\Gamma_W$ , namely  $\bar{\Gamma}$  as our final result, the decay width for the  $\eta_c \to 2\gamma$  is found to be,

$$\overline{\Gamma}(\eta_c \to 2\gamma) = 4.11(9)(58) \text{keV}$$
(30)

Here the first error is statistical and the second is the estimate of the systematic error due to lattice spacing.

These quantities are illustrated in Fig. 5. In the left panel, the on-shell fitting for  $\mathcal{T}$  and  $\mathcal{T}_W$  under two different spacings are performed. Obviously, the difference caused by the WIB effect is closely dependent on the lattice spacing. The finer the lattice spacing, the smaller the discrepancy. This is understandable since the breaking of the Ward identity is caused by finite lattice spacing.

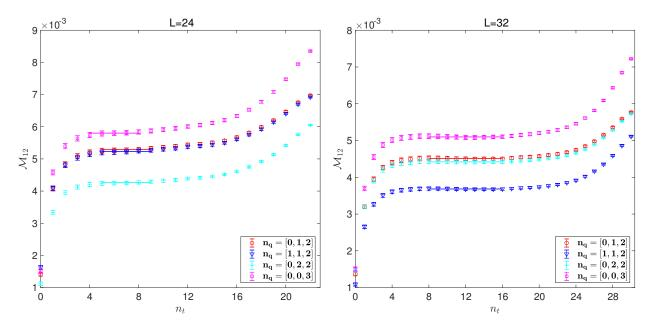


FIG. 3. The decay matrix elements  $\mathcal{M}_{\mu\nu}$  obtained by summation over  $t_i$  for three-point function  $\mathcal{M}_{\mu\nu}(t_i, t)$  with different volumes L = 24 (left) and L = 32 (right). As an example, only matrix elements with  $\mu, \nu = 1, 2$  are shown under four different sets of photon momenta  $n_q$ .

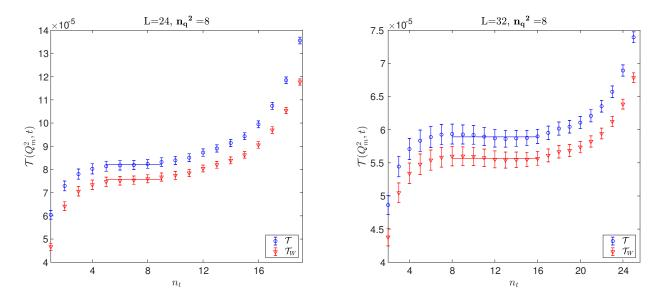


FIG. 4. The  $\mathcal{T}$ -function  $\mathcal{T}(Q_m^2, t)$  as a function of t in case of photon momenta  $\mathbf{n}_q = [0, 2, 2]$  and virtuality  $Q_m^2$  under two different volumes L = 24 (left) and L = 32 (right), respectively. The red data points correspond to  $\mathcal{T}$ -function with WIB corrections included given by the Eq. (19) and the blue points without WIB corrections.

In the right panel of Fig. 5, we illustrate the naive continuum extrapolations for the decay width  $\Gamma(\eta_c \rightarrow 2\gamma)$ and  $\Gamma_W(\eta_c \rightarrow 2\gamma)$ , respectively. In this limit,  $\Gamma$  and  $\Gamma_W$ are well consistent with each other as expected. Besides, the average of the  $\Gamma(\eta_c \rightarrow 2\gamma)$  and  $\Gamma_W(\eta_c \rightarrow 2\gamma)$ , namely  $\bar{\Gamma}$  is also shown. As is seen, with the finite lattice spacing errors included, the naive continuum extrapolated result is consistent with the experimental one within two standard deviations. We emphasize that, all the continuum extrapolations, whether for  $\Gamma$  and  $\Gamma_W$ , or  $\overline{\Gamma}$ , are just naive due to the limited number of lattice spacings. Still, our final result for the decay width of  $\eta_c \rightarrow 2\gamma$  is encouraging. This is the first lattice result which is consistent with the experiments within  $2\sigma$  level. There are also other sources of systematic error: finite volume effects, pion mass which is away from physical value and the contribution of disconnected diagrams. However, we think that finite lattice

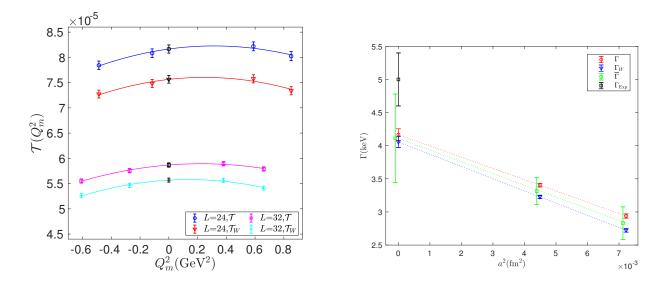


FIG. 5. Left panel: On-shell fitting for  $\mathcal{T}$ -function  $\mathcal{T}(Q_m^2)$  and  $\mathcal{T}_W(Q_m^2)$  under four sets of momenta for the two ensembles with L = 24, 32, respectively. The black points are the on-shell results fitted using Eq. (27) and other 4 colored points from left to right correspond to the momenta  $n_q^2 = 5, 6, 8, 9$ ; Right panel: A naive continuum extrapolation for two-photon decay width  $\Gamma$ ,  $\Gamma_W$  and  $\overline{\Gamma}$  under two different spacings  $a \simeq 0.067$ (fm), 0.085(fm). The errors for  $\overline{\Gamma}$  have included both statistical and estimated systematic errors. The green points of  $\overline{\Gamma}$  have been shifted a bit horizontally to avoid overlap with other data points.

spacing errors are by far the most relevant at present. Future lattice studies should aim to improve on this by utilizing more lattice ensembles which will substantially reduce this error.

The branching fraction, if the uncertainty of  $\eta_c$  total width ignored, is given by  $\mathcal{B}(\eta_c \to 2\gamma) = 1.29(3)(18) \times 10^{-4}$ , where the first error is statistical and the second is our estimates for the systematics due to finite spacing. The result is reliably consistent with the experiment result  $\mathcal{B}_{\exp}(\eta_c \to 2\gamma) = 1.57(12) \times 10^{-4}$ [13]. Compared to the previous much smaller ones obtained with traditional method of form factor parameterizations, our results seem to indicate that the continuum form of parameterizations might fail drastically for the calculation of the hadronic decays on the lattice.

## V. CONCLUSIONS

In this paper, we calculate the two-photon decay rate of  $\eta_c$  with all polarizations of the final photon states summed over, which is first proposed in Ref. [1]. Using two  $N_f = 2$  twisted mass gauge ensembles with different lattice spacings, we have obtained the branching fraction  $\mathcal{B}(\eta_c \to 2\gamma) = 1.29(3)(18) \times 10^{-4}$  where the first error is statistical and the second is our estimated systematic error due to finite lattice spacing. This result is consistent with the experimental one quoted by PDG within two standard deviations. An improved result would be expected in the future if more lattice spacings are utilized.

Further more, we have demonstrated that Ward identity for the current, which is essential for our method to work, is in fact violated with a finite lattice spacing *a* for a local current. After a detailed comparison between the decay width of  $\eta_c \rightarrow 2\gamma$  with Ward identity breaking (WIB) effects included and excluded, we have shown that such a discrepancy vanishes in the continuum limit. This indicates that we can always replace the summation of photon polarizations safely by the Minkowski metric when we calculate the decay width of multi-photon final states as long as the continuum limit is taken in the end.

#### ACKNOWLEDGMENTS

The authors would like to thank Prof. Xu Feng at Peking University for helpful discussions. The authors also benefit a lot from inspiring discussions with the members of the CLQCD collaboration. The numerical works in this paper are obtained on "Era" petascale supercomputer of Computer Network Information Center of Chinese Academy of Science. This work is also supported in part by the National Science Foundation of China (NSFC) under the Project No. 11935017. It is also supported in part by the DFG and the NSFC through funds provided to the Sino-Germen CRC 110 "Symmetries and the Emergence of Structure in QCD", DFG grant no. TRR 110 and NSFC grant No. 11621131001.

- Y. Meng, C. Liu and K. L. Zhang, Three Photon Decay of J/\u03c6 from Lattice QCD. [arXiv:1910.11597v3 [hep-lat]].
- [2] K. Hagiwara, C. B. Kim and T. Yoshino, Nucl. Phys. B 177, 461(1981).
- [3] A. Czarnecki and K. Melnikov, Phys. Lett. B. 519, 212 (2001).
- [4] G. T. Bodwin, E. Braaten and G. P. Lepage, Phys. Rev. D 51,1125(1995) [Erratum-ibid. D 58,5853(1997)].
- [5] J. P. Lees, et al.(BarBar Collaboration), Phys. Rev. D 81,052010(2010), [arXiv:1002.3000 [hep-ph]].
- [6] G. S. Adams, et al. [CLEO Collaboration], Phys. Rev. Lett 101, 101801(2008).
- [7] C. C. Zhang, et al.[BELL Collaboration], Phys. Rev. D 86,052002(2012) [arXiv:1206.5087 [hep-ex]].
- [8] Ablikim, et al. [BESIII Collaboration], Phys. Rev. D 87,032003(2013).
- [9] Jozef J. Dudek, and Robert G. Edwards, Phys. Rev. Lett 97, 172001(2006).
- [10] Ting Chen, et al. [CLQCD Collaboration], Eur. Phys. J.
   C (2016) 76: 358 [arXiv:1602.00076 [hep-lat]].
- [11] Ying Chen, et al.[CLQCD Collaboration], arXiv:2003.09817 [hep-lat].
- [12] Feng Feng, Yu Jia and Wen-Long Sang, Phys. Rev. Lett 119, 252001(2017) [arXiv:1707.05758 [hep-ph]].
- [13] M. Tanabashi, et al.[Particle Data Group], Phys. Rev. D 98, 030001 (2018).
- [14] Ji, Xiangdong and Jung, Chulwoo, Phys. Rev. Lett ${\bf 86},$  208(2001) .
- [15] Ji, Xiangdong and Jung, Chulwoo, Phys. Rev. D 64, 034506(2001).
- [16] Jozef J. Dudek, Robert G. Edwards and David G. Richards, Phys. Rev. D 73, 074507(2006).
- [17] Xu Feng, et al.[JLQCD Collaboration], Phys. Rev. Lett 109, 182001(2012).
- [18] R. Frezzotti, V. Lubicz and S. Simula, Phys. Rev. D 79, 074506(2009) [arXiv:0812.4042v2[hep-lat]].
- [19] M. D. Schwartz, Quantum Field Theory and the Standard Model(2014).
- [20] ALPHA, R. Frezzotti, P. A. Grassi, S. Sint and P. Weisz, JHEP 0108, 058 (2001) [arXiv:0101001[hep-lat]].
- [21] P. Boucaud, et al.[ETMC Collaboration], Phys. Lett. B 650, 304(2007).
- [22] D. Becirevic, F. Sanfilippo, JHEP **01**, 028 (2013) [arXiv:1206.1445[hep-lat]].
- [23] R. Frezzotti and G. Rossi, JHEP 0410, 070 (2004).