



Bioinformatics

doi.10.1093/bioinformatics/xxxxxx

Advance Access Publication Date: Day Month Year

Manuscript Category



# Data and text mining

# The Russian Drug Reaction Corpus and Neural Models for Drug Reactions and Effectiveness Detection in User Reviews

Elena Tutubalina <sup>1,2\*</sup>, Ilseyar Alimova <sup>1\*</sup>, Zulfat Miftahutdinov <sup>1</sup>, Andrey Sakhovskiy<sup>1</sup>, Valentin Malykh<sup>1</sup>, Sergey Nikolenko<sup>1,2</sup>

Associate Editor: XXXXXXX

Received on XXXXX; revised on XXXXX; accepted on XXXXX

#### **Abstract**

**Motivation:** Drugs and diseases play a central role in many areas of biomedical research and healthcare. Aggregating knowledge about these entities across a broader range of domains and languages is critical for information extraction (IE) applications. In order to facilitate text mining methods for analysis and comparison of patient's health conditions and adverse drug reactions reported on the Internet with traditional sources such as drug labels, we present a new corpus of Russian language health reviews.

Results: The Russian Drug Reaction Corpus (RUDREC) is a new partially annotated corpus of consumer reviews in Russian about pharmaceutical products for the detection of health-related named entities and the effectiveness of pharmaceutical products. The corpus itself consists of two parts, the raw one and the labelled one. The raw part includes 1.4 million health-related user-generated texts collected from various Internet sources, including social media. The labelled part contains 500 consumer reviews about drug therapy with drug- and disease-related information. Labels for sentences include health-related issues or their absence. The sentences with one are additionally labelled at the expression level for identification of fine-grained subtypes such as drug classes and drug forms, drug indications, and drug reactions. Further, we present a baseline model for named entity recognition (NER) and multi-label sentence classification tasks on this corpus. The macro F1 score of 74.85% in the NER task was achieved by our RuDR-BERT model. For the sentence classification task, our model achieves the macro F1 score of 68.82% gaining 7.47% over the score of BERT model trained on Russian data.

**Availability:** We make the RuDReC corpus and pretrained weights of domain-specific BERT models freely available at https://github.com/cimm-kzn/RuDReC

Contact: elvtutubalina@kpfu.ru

Supplementary information: Supplementary data are available at *Bioinformatics* online.

# 1 Introduction

In this work, we describe the design, composition, and construction of a large dataset of user-generated texts (UGTs) about pharmaceutical products in Russian. Similar to the Food and Drug Administration (FDA) in the U.S. and the Therapeutic Goods Administration (TGA) in Australia, the Federal Service for Surveillance in Healthcare (*Roszdravnadzor*)

in Russia accumulates data provided by volunteer reports on the risks of taking various medicines in order to ensure their safe use. Since some particular medications may interact with others in a non-obvious way, creating and using such resources leads to significant difficulties. Information from online sources is considered to be a valuable source for *Roszdravnadzor* or pharmaceutical companies in order to correct the use of a drug when necessary. Thus, our corpus has been designed with the explicit purpose to facilitate the methods for learning complex knowledge

© The Author 2015. Published by Oxford University Press. All rights reserved. For permissions, please e-mail: journals.permissions@oup.com





<sup>&</sup>lt;sup>1</sup> Kazan Federal University, 18 Kremlyovskaya street, Kazan, Russian Federation, 420008

<sup>&</sup>lt;sup>2</sup>Steklov Institute of Mathematics at St. Petersburg, 27 Fontanka, St. Petersburg, Russian Federation, 191023.

<sup>\*</sup>To whom correspondence should be addressed



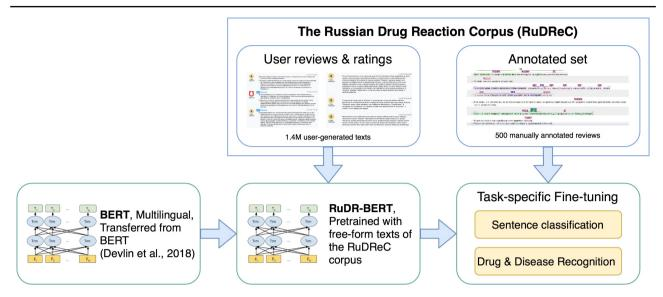


Fig. 1. Overview of our study: (i) creating the raw and annotated parts of the RuDReC corpus, (ii) training a domain-specific version of BERT (RuDR-BERT) on collected texts, and (iii) developing baselines and presenting evaluation results.

of primary interactions between different drugs, diseases, and adverse reactions.

Figure 1 shows a brief overview of our study. The corpus, which we call the *Russian Drug Reaction Corpus* (RUDREC), contains an aggregation of texts of the patients' feedback on the use of drugs in various therapeutic groups or their experience with the healthcare system in general; we have taken care to ensure that we have collected representative samples intended for training advanced machine learning methods. Recent advances in deep contextualized representations via language models such as BERT (Devlin *et al.*, 2019) or domain-specific biomedical models such as BioBERT (Lee *et al.*, 2019) offer new opportunities to improve the models for classification and entity recognition. Our primary goal has been, therefore, to construct a large (partially) annotated corpus in order to stimulate the development of automated text mining methods for finding meaningful information in the patients' narratives in the Russian language.

The RUDREC corpus is meaningfully divided into two parts that are very different in size. The larger part is a raw corpus of 1.4M health comments that can be used to train modern distributed semantics models whose training is based on self-supervised objectives such as the next token prediction (as in, e.g., word2vec) or predicting masked tokens (as in, e.g., BERT). The second, smaller part, contains 500 richly annotated reviews to allow the training of downstream task-specific models. The primary downstream tasks in our case are named entity recognition and multi-label classification. The labeling in the second part consists of two main components: sentence labels and entity labels. We have split the review posts into sentences and labeled them for the presence of drug indications and symptoms of a disease (DI), adverse drug reactions (ADR), drug effectiveness (DE), drug ineffectiveness (DIE). In the entity identification phase, we identified and extracted 6 entity types: drug names, drug classes, drug forms, ADR, DI, and Findings. In total, we have labeled 2202 sentences and 4566 entities.

The resulting dataset and pretrained weights of domain-specific BERT have been made freely available for researchers at https://github.com/cimm-kzn/RuDReC. We hope that this new resource will intensify research on multilingual IE on adverse drug events and drug effectiveness based on the data from patient narratives. The paper is organized as follows: Section 2 discusses related work;

Section 3 introduces the RUDREC corpus, describes it qualitatively and quantitatively and shows the details of model training; Section 4 presents the results of our evaluation across two downstream tasks (sentence classification and named entity recognition), Section 5 shows some limitations of our approach, and Section 6 concludes the paper.

# 2 Related Work

Many systems for disease and chemical entity recognition from scientific texts have been developed over the past fifteen years. This task is traditionally formulated as a sequence labeling problem and solved with Conditional Random Fields (CRF) that use a wide variety of features: individual words or lemmas, part-of-speech tags, suffixes and prefixes, dictionaries of medical terms, cluster-based and distributed representations, and others (Lee *et al.*, 2016; Gu *et al.*, 2016; Miftahutdinov *et al.*, 2017).

In contrast to biomedical literature, research into the processing of user-generated texts (UGTs) about drug therapy has not reached the same level of maturity. Starting from 2014, some studies began to utilize the powers of social media and deep learning (especially suitable for training on large available datasets that are the main advantage of using UGTs) for pharmacovigilance purposes; in particular, researchers have considered the problems of text (post) classification and extraction of adverse drug reactions (ADRs) (Karimi et al., 2015; Gonzalez-Hernandez et al., 2018; Alvaro et al., 2017; Zolnoori et al., 2019). Recent studies primarily employ neural architectures; in particular, Tutubalina and Nikolenko (2017); Dang et al. (2018); Giorgi and Bader (2019) exploit LSTM-CRF models with domain-specific word embeddings, while Miftahutdinov et al. (2020); Lee et al. (2019) use BERT-based architectures for named entity recognition.

The CSIRO Adverse Drug Event Corpus (CADEC) dataset collected by Karimi *et al.* (2015) became a *de facto* standard for the extraction of health-related entities such as ADRs from user reviews. It contains 1253 medical forum posts taken from the *AskaPatient* web portal about 12 drugs divided into two categories: *Diclofenac* and *Lipitor*. All posts were annotated manually by medical students and computer scientists who





<sup>1</sup> https://www.askapatient.com



3

labeled five types of entities, including ADRs and names of medicines or drugs. Average inter-annotator agreement rates computed over a subset of 55 user posts with related span matching and tag settings showed that agreement across four annotators in a subset of Diclofenac posts was approximately 78%, while the agreement between two annotators in a subset of Lipitor posts was approximately 95%

The Psychiatric Treatment Adverse Reactions (PSYTAR) corpus (Zolnoori et al., 2019) is also an open source corpus of user-generated posts taken from AskaPatient. This dataset includes 887 posts about four psychiatric medications from two classes: (i) Zoloft and Lexapro from the Selective Serotonin Reuptake Inhibitor (SSRI) class and (ii) Effexor and Cymbalta from the Serotonin Norepinephrine Reuptake Inhibitor (SNRI) class. In contrast with the CADEC dataset, first, the authors labeled sentences in the posts for the presence of ADRs, withdrawal symptoms (WD), sign/symptoms/illness (SSI), drug indications (DI), drug effectiveness (DE), and drug ineffectiveness (DIE). Second, sentences were annotated with four types of entities: ADR, WD, DI, SSI. Two of the annotators were pharmacy students, and two annotators had a background in health sciences. The resulting pairwise agreement for a strict match was 0.86 for the entire dataset, ranging from 0.81 for the WD class to 0.91 for DI.

Shelmanov et al. (2015) created a corpus of clinical notes in the Russian language available for research purposes. The corpus contains 112 fully annotated texts and 45000 tokens from a multi-disciplinary pediatric center. The authors extended an annotation scheme from the CLEF eHealth 2014 Task 2 (Suominen et al., 2013). Apart from disease mentions, physicians also annotated and verified the mentions of drugs, treatments, and symptoms. A total of 7600 entities of 7 types were identified. The number of entities for each category and inter-annotator agreement rates were not provided, and the annotators did not perform terminology association. The authors developed a knowledge-based method using a set of rules and thesauri, adopting the Russian translation of Medical Subject Headings (MeSH) and the State Register of Drugs

The Drug Semantics dataset (Moreno et al., 2017) contains 5 summaries of product characteristics in Spanish from an open access repository that belongs to the Spanish Agency for Medicines and Health Products (AEMPS). Each summary concentrates on one of five drugs: Aspirin, Acetaminophen, Ibuprofen, Atorvastatin, or Simvastatin. The texts were annotated with 10 entity types by a registered nurse and two students pursuing a degree in nursing. The pairwise F-measure between annotators was computed as an agreement measure, and the authors observed the highest agreement for drug-related entities such as Medicament, Excipient, Unit Of Measurement, Drug and Pharmaceutical Form (F > 80%), moderate to a substantial agreement for Food, Disease, and Route (F > 60%), and weak agreement for Therapeutic Action (F > 10%). They concluded that agreement rates are comparable with what has been shown for English corpora.

The Twitter and PubMed Comparable corpus (TwiMed) (Alvaro et al., 2017) is the only open source corpus that contains two sources of information annotated at the entity level by the same experts (pharmacists) using the same set of guidelines. This dataset includes 1000 tweets and 1000 PubMed sentences retrieved using a set of 30 different drugs. This corpus contains annotations for 3144 entities (drugs, symptoms, and diseases), and 5003 attributes of entities (polarity, person, modality, exemplification, duration, severity, status, sentiment). In this case, there was a lower agreement in the annotation of tweets than in the annotation of PubMed sentences, most likely due to the noisy nature of tweets. The annotators did not perform terminology association. We note that the total number of sentences and tweets in the TwiMed corpus is three times smaller than in the CADEC and PsyTAR corpora.

To sum up, most existing research on information retrieval for drugrelated events deals with user reviews, tweets, and clinical records in English (Alvaro et al., 2017); exceptions include studies working with summaries of product characteristics in Spanish (Moreno et al., 2017), Russian clinical notes from a multi-disciplinary pediatric center (Shelmanov et al., 2015), and a French corpus of free-text death certificates (Névéol et al., 2017, 2018). Table 1 presents basic statistics of existing relevant corpora.

There exist very few Russian corpora with annotations of the presence of drug reactions at the level of sentences. Alimova et al. (2017) proposed a Russian corpus of user reviews from Otzovik.com with four types of sentence annotations: indication, beneficial effect, adverse drug reaction, other. Recently, the SMM4H 2020 Task2 presented a multilingual corpus of tweets (including Russian-language tweets) annotated with the presence of ADRs. To our knowledge, the RUDREC corpus is the first large (partially) annotated corpus of posts about pharmaceutical products in Russian.

#### 3 The RUDREC corpus

Our goal in this work is three-fold:

- (1) create an open access corpus, which we call RUDREC that would conform to annotation guidelines based on the annotators' insights and existing English corpora such as CADEC and PsyTAR;
- (2) collect a large dataset of free-form health-related UGTs in order to ensure diversity of drug classes that are defined by their therapeutic use;
- (3) develop a domain-specific language representation model, pretrained on the raw texts from the collected corpus and baselines for sentence classification and entity recognition tasks.

Our manually annotated corpus contains 5 sentence labels and 6 different entity types as shown in Tables 2 and 3, respectively.

Figure 2 shows sample annotations produced using INCEpTION as the annotation platform (Klie et al., 2018). It is important to note that we have obtained all reviews without accessing password-protected information; all data from our corpus is publicly available on the Internet.

#### 3.1 Annotation

For the annotation process, we have utilized user posts in Russian from a popular and publicly accessible source Otzovik.com, which collects the patients' self-reported experiences for a wide range of medications. Each user fills out a form containing the drug description (including the reason for taking it), drug class, year of purchase, its route of administration, perceived efficiency, and side effects, and information about the disease. Users are also asked to rate the overall drug satisfaction from 1 (low) to 5 (high). The reviews are written in Russian; as is usually the case with user-generated texts, they do not necessarily have perfect grammar and may contain informal language patterns specific for different regions of Russia and other Russian-speaking countries.

### 3.1.2 Annotation Guidelines

Our annotation process consisted of two stages. At the first stage, annotators with a background in pharmaceutical sciences were asked to read 400 reviews and highlight all spans of text, including drug names and patient's health conditions experienced before, during, or after the





 $<sup>^2</sup>$  https://healthlanguageprocessing.org/ smm4h-sharedtask-2020/





Table 1. Basic statistics of existing drug-related text corpora.

Corpus	Text type	No. of texts	No. of entities	Annotations					
English language corpora									
CADEC Karimi et al. (2015)	User reviews	1253	9111	ADR, Disease, Symptom, Finding, Drug					
PsyTAR Zolnoori et al. (2019)	User reviews	887	7414	ADR, Withdrawal symptom, symptoms, drug indication (DI)					
TwiMed Alvaro et al. (2017)	Sentences from	2000	3144	Drug, Symptom, Diseases					
	abstracts, tweets								
		Span	ish language corp	ora					
Drug Semantics Moreno et al.	Summaries of	5	2241	Disease, Drug, Unit of Measurement, Excipient, Chemical					
(2017)	Product			Composition, Pharmaceutical Form, Route, Medicament Food ar					
	Characteristics			Therapeutic Action					
		Russ	ian language corp	ora					
Shelmanov et al. (2015)	Clinical notes	112	7600	Disease, Symptom, Drug, Treatment, Body location, Severity,					
				Course					
Alimova et al. (2017)	Reviews'	370	N/A	Sentences from reviews annotated with the presence of Indication,					
	sentences			Beneficial effect, ADR, Other					
SMM4H 2020 Task	Tweets	9515	N/A	Tweets annotated with presence of ADRs					
RUDREC (ours)	User reviews	500	4566	DI, ADR, Finding, Drug name, Drug class, Drug form					

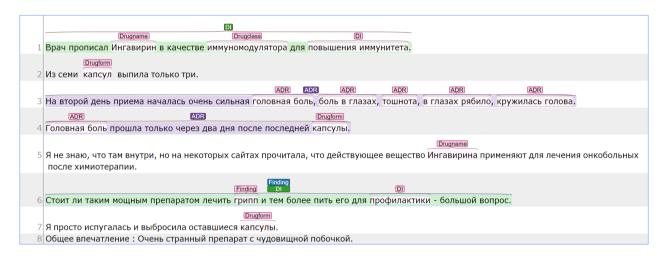


Fig. 2. Example of sentence and entity annotation.

drug use. The objective of the first stage of the annotation process was to perform preliminary annotation across a set of reviews in order to choose the best annotation scheme. The authors informed the annotators with an analysis of existing annotation schemes for English language corpora (Karimi *et al.*, 2015; Alvaro *et al.*, 2017). At the second stage, annotators were asked to screen existing annotations and annotate new texts on an extended set of reviews.

At the first stage, the process of identification and extraction of entities' spans was conducted by four annotators with a background in pharmaceutical sciences from the I.M. Sechenov First Moscow State Medical University. Our analysis of existing corpora shows two main types of entities common to all schemes: DRUG and DISEASE. After several discussions, annotators defined the following DISEASE subtypes: (1) disease name; (2) indication (Indication); (3) positive dynamics after or during taking the drug (BNE-Pos); (4) negative dynamics after the start or some period of using the drug (ADE-Neg); (5) the drug does not work after taking the course (NegatedADE); (6) deterioration after taking a course of the drug (Worse). As DRUG subtypes, annotators have chosen: (1) drug names, (2) drug classes, and (3) drug forms.

The posts were divided between the annotators, and 100 documents and annotation guidelines were given to another annotator from the department of pharmacology of the Kazan Federal University for the purpose of calculating the inter-annotator agreement. We note that this annotator did not interact with other annotators in discussions about the annotation scheme. Two metrics were used in our calculation of relaxed agreement for *Disease* and *Drug* entities, as described in (Karimi *et al.*, 2015). When annotation and span settings were both relaxed, the average agreement was approximately 70%.

After completing the annotation process at the first stage, three of the authors screened the annotations. We came to several conclusions based on the results. First, there were relatively few examples of Worse and ADE-Neg types (198 examples in total). Second, entities of ineffective type were longer in comparison with other entity types: the average length of ineffective type entities was 15 words, while, e.g., ADRs had an average of 5 words. Finally, the BNE-Pos entity types contained a lot of overly broad entities that were not related to medical concepts, such as "helped", "effective", and so on.

To mitigate these problems, we made several changes to the annotation scheme. First, we combined *Worse* and *ADE-Neg* with *NegatedADE* entity types into a single class *Drug Ineffectiveness* (DIE) and spanned DIE annotation on the sentence level, similar to the PsyTAR corpus. Second, we spanned *BNE-Pos* entities on the sentence level and





5

Sentence label	Definition
DE	A sentence is labeled as Drug Effectiveness (DE) if it contains an explicit report about treated symptoms or that the patient's condition has improved after drug use.
DIE	A sentence is labeled as Drug Ineffectiveness (DIE) if it contains a direct report that the patientâÁŹs health status became worse or did not change after the drug usage.
DI	A sentence is labeled as Drug Indication (DI) if it contains any indication/symptom that specifies the reason for taking/prescribing the drug.
ADR	A sentence is labeled as Adverse Drug Reaction (ADR) if it contains mentions of undesirable, untoward medical events that occur as a consequence of drug intake.
FINDING	A sentence is labeled as Finding if it describes disease- related events that are not experienced or denied by the reporting patient or his/her family members. These sentences often describe a patient's medical history, drug label, or absence of expected drug reactions.

Table 3. Definitions for entity types identified in patient comments

Entity type	Definition
DRUGNAME	Mentions of the brand name of a drug or product ingredients/active compounds.
DRUGCLASS	Mentions of drug classes such as anti-inflammatory or cardiovascular.
DRUGFORM	Mentions of routes of administration such as <i>tablet</i> or <i>liquid</i> that describe the physical form in which medication will be delivered into patient's organism.
DI	Any indication/symptom that specifies the reason for taking/prescribing the drug.
ADR	Mentions of untoward medical events that occur as a consequence of drug intake and are not associated with treated symptoms.
FINDING	Any DI or ADR that was not directly experienced by the reporting patient or his/her family members, or related to medical history/drug label, or any disease entities if the annotator is not clear about type.

renamed them to *Drug Effectiveness* (DE), also in agreement with the PsyTAR corpus. Finally, following the CADEC corpus, we combined the *Indication* and *Disease* entity types into a single *Drug Indication* (DI) type.

At the second stage, two annotators from the Kazan Federal University were asked to continue the annotation process according to sentence classes and entity types presented in Tables 2 and 3. After completing the annotation process, two of the authors screened the annotations to correct span mistakes.

## 3.2 Analysis of the Annotated Set

Our dataset includes reviews about four groups of drugs:

- (1) sedatives (brain and nervous system);
- (2) nootropics (brain and nervous system);
- (3) immunomodulators (immune disease);
- (4) antivirals (infections).

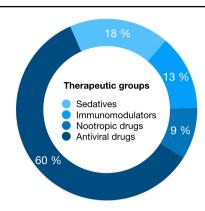


Fig. 3. Statistics on therapeutic groups in the annotated corpus (filled by reviews' authors).

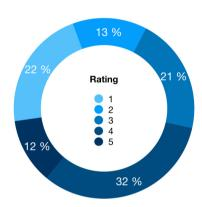


Fig. 4. Statistics on ratings in the annotated corpus (filled by reviews' authors).

Sedatives and nootropics both belong to the neurotropic group of drugs, i.e., drugs that have an effect on the central and peripheral nervous systems. This group includes antidepressants, mood stabilizers, nootropics, and sedatives. Immunomodulators, in particular immunostimulants and immunosuppressants, are substances that modify the immune response and affect immunocompetent cells. Antiviral drugs are intended for the treatment of various viral diseases (influenza, herpes, HIV infection, etc.); they are also used for preventive purposes.

The annotated corpus consists of 500 reviews about drugs from these four groups. Reviews were selected randomly for annotation. The examples of annotated entities for each group are presented in Supplementary Table S1.

Figures 3 and 4 present statistics on therapeutic groups and ratings in our corpus, respectively. Every user fills out this information when writing a review. The majority of the reviews are describing the antiviral drugs, which are of the most common ones used in everyday life. The second by number group is sedatives and antidepressants, which are on the raise in recent years.

Another interesting feature of the presented statistics is that the prevalence of the highest rating (5) is not overpowering the other ratings, which are more or less uniformly distributed. This is a common feature that the intermediate rating is mostly skipped in many domains, but the collected data is showing unusual uniformity.

Table 4 lists the statistics for the annotated corpus part as a whole, as well as one for each group of drugs. There are several interesting features one could note here. First of all, immunomodulatory drugs have longer reviews in terms of both the sentences and tokens. The average length









is 30% larger than for any other group, and the maximal length is up to twice larger, although the minimal length is the same as for other groups. Second, the average number of sentences in Russian reviews is higher than in the English CADEC and PsyTAR corpora (9.71 vs. 6).

Table 4. Basic statistics on reviews, sentences, and tokens

	Entire Corpus	Seda- tives	Immuno- modulators	Noo- tropics	Anti- virals
No. of reviews	500	90	67	46	297
Total no. of sentences	4855	829	813	410	2803
Avg no. of sentences in each review	9.71	9.21	12.13	8.91	9.44
No. of sentences in each review (range)	1-35	2-22	2-35	3-17	1-25
Total no. of tokens	68036	11536	12217	5930	38353
Avg no. of tokens (words) in each review	136.07	128.17	182.34	128.91	129.13

Table 5 presents the frequency of annotated sentences in the entire corpus as well as in each drug group. There are several features that should be mentioned regarding these annotations. There are interesting disproportionalities in the frequencies (normalized columns) of different types of labels. The immunomodulators group has the lowest representation of adverse drug reactions, while the antidepressants (sleeping) the highest one.

Table 6 presents the statistics of annotated entities in the entire corpus as well as in each drug group. The drug class and drug form labels are surprisingly scarce in the nootropic group. The most common among others DI class is in the antidepressant group.

#### 3.3 A large collection of Health Reviews

Text collections used for training domain-specific BERT were obtained by web page crawling. User reviews were collected from popular medical web portals. These online resources mostly contain drug reviews about pharmaceutical products, health facilities, and pharmacies. Duplicate comments were removed. The statistics on this part of the Rudrec corpus are given in Table 7. The collection contains 1.4 million of patient narrative texts, 1,104,054 unique tokens, and 193,529,197 tokens in total.

# 3.4 Pre-training & Fine-tuning domain-specific BERT

We used the multilingual version of BERT-base (Multi-BERT) as initialization for training domain-specific BERT further called **RuDR-BERT**.

Similar to (Lee *et al.*, 2019), we observed that 800K and 840K pretraining steps were sufficient. This roughly corresponds to a single epoch on each corpus. The batch size was set to 32 examples. Other hyperparameters such as learning rate scheduling for pretraining RuDR-BERT are the same as those for Multi-BERT unless stated otherwise. We decided to adopt the initial vocabulary of Multi-BERT for preprocessing in both pretraining corpora and fine-tuning sets. The language model was fine-tuned using a BERT implementation from https://github.com/google-research/bert. We trained RuDR-BERT on a single machine with 8 NVIDIA P40 GPUs. The training of all models took approximately 8 days.

We fine-tuned several BERT models, including RuDR-BERT, on two tasks:

(i) named entity recognition (with entity types as shown in Table 6);

(ii) sentence classification (the classes are presented in Table 5).

Following our previous work on NER (Miftahutdinov *et al.*, 2020), we utilize different BERT models with a softmax layer over all possible tags as the output for NER. Word labels are encoded with the BIO tag scheme. We note that the model was trained on the sentence level. All NER models were trained without an explicit selection of parameters on the RUDREC corpus. The loss function became stable (without significant decreases) after 35-40 epochs. We use Adam optimizer with polynomial decay to update the learning rate on each epoch with warm-up steps in the beginning. For sentence classification, we utilize the Tensorflow implementation of BERT with sigmoid activation over dense output layer and cross-entropy loss function. For each label, we used the sigmoid value of 0.5 as a classification threshold. We fine-tuned each model for 10 epochs with a batch size of 16. We defined the first 10% of the training steps as warm-up steps.

#### 4 Experiments and Evaluation

For our experiments, we used three versions of BERT:

- (1) BERT $_{base}$ , the Multilingual Cased (Multi-BERT) pretrained on 104 languages; it has 12 heads, 12 layers, 768 hidden units per layer, and a total of 110M parameters;
- (2) RuBERT, the Russian Cased BERT pretrained on the Russian part of Wikipedia and news data; it has 12 heads, 12 layers, 768 hidden units per layer, and a total of 180M parameters; Multi-BERT was used for initialization, while the vocabulary of Russian subtokens was built on the training dataset (Kuratov and Arkhipov, 2019);
- (3)RuDR-BERT, Multilingual Cased BERT pretrained on the raw part of the RuDREC corpus (1.5M reviews); Multi-BERT was used for initialization, and the vocabulary of Russian subtokens and parameters are the same as in Multi-BERT.

# 4.1 Multi-label Sentence Classification

We compare all models on 5-fold cross-validation in terms of F1-score. The fine-tuning of each model took approximately 1 hour on one NVIDIA GTX 1080 Ti GPU.

Table 8 performs the result of RuBERT, Multi-BERT, and fine-tuned RuDR-BERT models in terms of F1-score. According to the results, the following conclusions can be drawn. First, the RuDR-BERT model achieved the best results among other comparable models. Second, the RuBERT model outperformed the Multi-BERT model on 3.12% in terms of the macro F1-score. The highest improvement was achieved for DE (+4.09%) and Finding entity types (+4.19%). Third, the performance of RuDR-BERT on Finding (36.24%) is significantly lower than on ADR (74.15%) and DI (85.06%). It could be explained by similar contexts and a much lower number of training examples.

# 4.2 Drug and Disease Recognition

We compare all models on 5-fold cross-validation in terms of F1-scores computed by exactly matching criteria via a CoNLL script. We trained each model on a single machine with 8 NVIDIA P40 GPUs. The training of all models took approximately 10 hours.

Table 9 shows the performance of RuBERT, Multi-BERT, and fine-tuned RuDR-BERT in terms of the F1-score. There are several conclusions to be drawn based on the results in these tables. First, on all types of entities, the domain-specific RuDR-BERT achieves better scores than both RuBERT and Multi-BERT. Second, RuBERT, with a vocabulary of Russian subtokens generated on Wikipedia and news, outperforms Multi-BERT. Third, similarly to sentence classification, the performance









The Russian Drug Reaction Corpus (RuDReC)

Table 5. Number of sentences annotated in the entire corpus and each therapeutic group

	<b>Entire Corpus</b>		Sedat	Sedatives		Immunomodulators		Nootropics		Antivirals	
	Raw	Norm.	Raw	Norm.	Raw	Norm.	Raw	Norm.	Raw	Norm.	
DI	949	1.90	182	2.02	132	1.97	83	1.80	552	1.86	
ADR	379	0.78	100	1.11	27	0.40	42	0.91	210	0.71	
FINDING	172	0.34	36	0.40	25	0.37	20	0.43	91	0.31	
DE	424	0.85	86	0.96	69	1.03	53	1.15	216	0.73	
DIE	278	0.56	45	0.50	35	0.52	26	0.57	172	0.58	
All	2202	4.40	449	4.99	288	4.30	224	4.87	1241	4.18	

Table 6. Number of entities annotated in the entire corpus and each therapeutic group

	<b>Entire Corpus</b>		Sedat	Sedatives		Immunomodulators		Nootropics		Antivirals	
	Raw	Norm.	Raw	Norm.	Raw	Norm.	Raw	Norm.	Raw	Norm.	
DRUGNAME	1043	2.07	200	2.22	151	2.25	95	2.07	597	2.01	
DRUGCLASS	330	0.66	79	0.88	64	0.96	8	0.17	179	0.60	
DRUGFORM	836	1.67	155	1.72	163	2.43	35	0.76	483	1.63	
DI	1401	2.80	293	3.26	191	2.85	116	2.52	801	2.70	
ADR	720	1.44	202	2.24	43	0.64	93	2.02	382	1.29	
FINDING	236	0.47	50	0.56	33	0.49	26	0.54	127	0.43	
All	4566	9.13	979	10.88	645	9.62	372	8.09	2570	8.65	

Table 7. Text collection statistics for web-based comments

Category for reviewing	Written by	Number of texts
Pharmaceutical products	users	261,983
Beauty products	users	466,199
Drugs	doctors	7,451
Drugs	users	31,500
Health facilities & pharmacies	users	642,178
Total		1,409,311

of RuDR-BERT on FINDING is significantly lower than on ADR and DI. Finally, all models achieve much higher performance for the detection of drugs rather than diseases; it can be explained by boundary problems in multi-word expressions. The average number of tokens on drug-related entities is 1.06, while the average number of tokens on disease-related entities is 1.77. To obtain metrics for disease-related entities, we replaced ADR, DI, and Finding entity types with Disease entity type in the gold standard and predicted data. The same procedure was done for drugrelated entities except that Drugname, Drugform, and Drugclass were replaced by Drug. The RuDR-BERT model achieves the F1-score of 81.34% on disease-related entities and F1-score of 94.65% of drug-related entities.

# **5 Limitations**

There are several issues that may potentially limit the applicability of RUDREC; they are mostly shared with other available datasets.

Validation of drugs by the State Register of Medicines. We believe that automatic systems for extracting meaningful information concerning pharmaceutical products should validate whether the pharmaceutical products have registered with the State Register of Medicines<sup>3</sup>. The State Register of Medicines is a list of domestic and foreign medicines. medical prophylactic and diagnostic products registered by the Ministry of Health of Russia. Our annotator from the Department of Pharmacology of Kazan Federal University conducted a manual study of 649 unique product names that review authors put as review titles in their free-form reviews, checking whether the drugs were present in the State Register of Medicines for each product name. The results of this labeling showed that 373 (57.5%) of the names do have a match in the system and belong to one of the groups from the Anatomical Therapeutic Chemical (ATC) Classification System (J0, D0, G0, A0). Note that this is a preliminary result, and it has not been validated with multiple annotators; however, it indicates the need for an additional validation step for automatic systems.

Normalization challenge. There are three major international terminologies for the Russian language: Medical Dictionary for Regulatory Activities (MedDRA), Medical Subject Headings (MeSH) thesaurus, and Classification of Diseases (ICD). One challenge is that layperson expressions of disease-related words are fuzzier and broader than the corresponding MedDRA terms. Another challenge is that social media patients discuss different concepts of illness and a wide diversity of drug reactions. Moreover, social network data usually contains a lot of noise, such as misspelled words, incorrect grammar, hashtags, abbreviations, and different variations of the same word. In our dataset, there is no mapping of entity mentions to formal medical terminology, which we

The Risk of fake reports on the Internet. A recent study by Smith et al. (2018) demonstrates that it is possible to harvest and compare ADRs found in social media with those from traditional sources. One major challenge for automatic methods is fact-checking. A similar research question is currently being investigated in the CLEF-2020 CheckThat! Shared Task 1 that deals with whether a given tweet is trustworthy, i.e.,





<sup>3</sup> https://grls.rosminzdrav.ru/





Table 8. Performance of fine-tuned RuDR-BERT on sentence classification with comparison to multi-BERT and RuBERT, measured by F1-score.

Model	DE	DIE	ADR	DI	Finding	Macro F1-score
RuBERT	$67.7 \pm 2.82$	$62.27 \pm 3.47$	$66.65 \pm 2.96$	$81.63 \pm 2.38$	$28.51 \pm 4.8$	$61.35 \pm 3.28$
<b>Multi-BERT</b>	$63.61 \pm 4.22$	$60.19 \pm 3.52$	$63.45 \pm 2.61$	$79.58 \pm 4.1$	$24.32 \pm 2.85$	$58.23 \pm 3.46$
RuDR-BERT	$76.61 \pm 4.08$	$72.06\pm5.29$	$74.15\pm5.01$	$85.06 \pm 2.49$	$36.24\pm6.91$	$68.82 \pm 4.76$

Table 9. Performance of fine-tuned RuDR-BERT on the recognition of 6 entity types in comparison with Multi-BERT and RuBERT, measured by F1-score with exact matching criteria

Model	ADR	DI	Finding	Drugclass	Drugform	Drugname	Macro F1-score
RuBERT	$54.51 \pm 3.9$	$69.43 \pm 4.98$	$27.87 \pm 5.92$	$92.78 \pm 1.14$	$95.72 \pm 1.38$	$92.11 \pm 1.56$	$72.07 \pm 2.03$
<b>Multi-BERT</b>	$54.65 \pm 2.38$	$67.63 \pm 3.62$	$25.75\pm7.86$	$92.36 \pm 2.72$	$94.89 \pm 0.97$	$91.05\pm0.61$	$71.06 \pm 2.46$
RuDR-BERT	$60.36\pm2.13$	$72.33 \pm 2.12$	$33.31\pm7.55$	$94.12\pm2.31$	$95.89\pm1.82$	$93.08\pm1.08$	$74.85 \pm 2.09$

whether it is supported by factual information (the task uses a sample of tweets about COVID-19).

Robustness of trained models. Our annotated corpus for training NER and classification models includes reviews on several therapeutic groups, but it may not be representative of drugs from other classes, for example, antineoplastic agents. On the other hand, the RUDREC corpus includes a large collection of 1.4M user-generated health reviews about a large assortment of pharmaceutical products and patient experience with hospital care that could improve the robustness of language models.

#### **6 Conclusion**

In this work, we present a new open access corpus named RUDREC (Russian Drug Reaction Corpus) for researchers of biomedical natural language processing and pharmacovigilance. In the paper, we have discussed the challenges of annotating health-related Russian comments and have presented several baselines for the classification and extraction of health entities. The RUDREC corpus provides opportunities for researchers in a number of areas in order to:

- develop and evaluate text mining models for gathering of meaningful information about drug effectiveness and adverse drug reactions from layperson reports;
- (2) analyze and compare variations of reported patient health conditions and drug reactions of different therapeutic groups of medications with drug labels.

We foresee three directions for future work. First, transfer learning and multi-task strategies on several tasks on English and Russian texts remain to be explored. Second, a promising research direction is to try pretraining domain-specific BERT-based models with a custom vocabulary. Third, future research will focus on the creation of mapping between entity mentions and existing multilingual terminologies such as MedDRA and MeSH.

# **Acknowledgements**

We thank all annotators for their contribution. We also thank Timur Madzhidov and Valery Solovyev for valuable feedback.

#### **Funding**

This work has been supported by the Russian Science Foundation grant # 18-11-00284.

#### References

- Alimova, I., Tutubalina, E., Alferova, J., and Gafiyatullina, G. (2017). A machine learning approach to classification of drug reviews in russian. In 2017 Ivannikov ISPRAS Open Conference (ISPRAS), pages 64–69. IEEE.
- Alvaro, N., Miyao, Y., and Collier, N. (2017). Twimed: Twitter and pubmed comparable corpus of drugs, diseases, symptoms, and their relations. *JMIR public* health and surveillance, 3(2).
- Dang, T. H., Le, H.-Q., Nguyen, T. M., and Vu, S. T. (2018). D3ner: biomedical named entity recognition using crf-bilstm improved with fine-tuned embeddings of various linguistic information. *Bioinformatics*, 34(20), 3539–3546.
- Devlin, J., Chang, M.-W., Lee, K., and Toutanova, K. (2019). Bert: Pre-training of deep bidirectional transformers for language understanding. In Proceedings of the 2019 Conference of the North American Chapter of the Association for Computational Linguistics: Human Language Technologies, Volume 1 (Long and Short Papers), pages 4171–4186.
- Giorgi, J. and Bader, G. (2019). Towards reliable named entity recognition in the biomedical domain. *Bioinformatics (Oxford, England)*.
- Gonzalez-Hernandez, G., Sarker, A., Nenadic, G., Belousov, M., Friedrichs, J., Ginter, F., Mehryary, F., Hakala, K., de Bruijn, B., Mohammad, S. M., Kiritchenko, S., Rios, A., Han, S., Tran, T., Kavuluru, R., and Mahata, D. (2018). Data and systems for medication-related text classification and concept normalization from Twitter: insights from the Social Media Mining for Health (SMM4H)-2017 shared task. *Journal of the American Medical Informatics Association*, 25(10), 1274–1283.
- Gu, J., Qian, L., and Zhou, G. (2016). Chemical-induced disease relation extraction with various linguistic features. *Database*, 2016.
- Karimi, S., Metke-Jimenez, A., Kemp, M., and Wang, C. (2015). Cadec: A corpus of adverse drug event annotations. *Journal of biomedical informatics*, 55, 73–81.
- Klie, J.-C., Bugert, M., Boullosa, B., de Castilho, R. E., and Gurevych, I. (2018). The inception platform: Machine-assisted and knowledge-oriented interactive annotation. In *Proceedings of the 27th International Conference on Computational Linguistics: System Demonstrations*, pages 5–9. Association for Computational Linguistics.
- Kuratov, Y. and Arkhipov, M. (2019). Adaptation of deep bidirectional multilingual transformers for russian language. *arXiv preprint arXiv:1905.07213*.
- Lee, H.-C., Hsu, Y.-Y., and Kao, H.-Y. (2016). Audis: an automatic crf-enhanced disease normalization in biomedical text. *Database*, 2016.
- Lee, J., Yoon, W., Kim, S., Kim, D., Kim, S., So, C. H., and Kang, J. (2019). Biobert: pre-trained biomedical language representation model for biomedical text mining. *Bioinformatics*. btz682.
- Miftahutdinov, Z., Tutubalina, E., and Tropsha, A. (2017). Identifying diseaserelated expressions in reviews using conditional random fields. In *Proceedings* of International Conference on Computational Linguistics and Intellectual Technologies Dialog, volume 1, pages 155–166.









9

# The Russian Drug Reaction Corpus (RuDReC)

- Miftahutdinov, Z., Alimova, I., and Tutubalina, E. (2020). On biomedical named entity recognition:experiments in interlingual transfer for clinical and social media texts. *European Conference on Information Retrieval*, LNCS.
- Moreno, I., Boldrini, E., Moreda, P., and Romá-Ferri, M. T. (2017). Drugsemantics: a corpus for named entity recognition in spanish summaries of product characteristics. *Journal of biomedical informatics*, **72**, 8–22.
- Névéol, A., Robert, A., Anderson, R., Cohen, K. B., Grouin, C., Lavergne, T., Rey, G., Rondet, C., and Zweigenbaum, P. (2017). Clef ehealth 2017 multilingual information extraction task overview: Icd10 coding of death certificates in english and french. In *CLEF (Working Notes)*.
- Névéol, A., Robert, A., Grippo, F., Morgand, C., Orsi, C., Pelikan, L., Ramadier, L., Rey, G., and Zweigenbaum, P. (2018). Clef ehealth 2018 multilingual information extraction task overview: Icd10 coding of death certificates in french, hungarian and italian. In CLEF (Working Notes).
- Shelmanov, A., Smirnov, I., and Vishneva, E. (2015). Information extraction from clinical texts in russian. volume 1, pages 560–572.
- Smith, K., Golder, S., Sarker, A., Loke, Y., OâĂŹConnor, K., and Gonzalez-Hernandez, G. (2018). Methods to compare adverse events in twitter to faers, drug information databases, and systematic reviews: proof of concept with adalimumab. *Drug safety*, 41(12), 1397–1410.
- Suominen, H., Salanterä, S., Velupillai, S., Chapman, W. W., Savova, G., Elhadad, N., Pradhan, S., South, B. R., Mowery, D. L., Jones, G. J., et al. (2013). Overview of the share/clef ehealth evaluation lab 2013. In *International Conference of the Cross-Language Evaluation Forum for European Languages*, pages 212–231. Springer.
- Tutubalina, E. and Nikolenko, S. (2017). Combination of deep recurrent neural networks and conditional random fields for extracting adverse drug reactions from user reviews. *Journal of Healthcare Engineering*, 2017.
- Zolnoori, M., Fung, K. W., Patrick, T. B., Fontelo, P., Kharrazi, H., Faiola, A., Wu, Y. S. S., Eldredge, C. E., Luo, J., Conway, M., et al. (2019). A systematic approach for developing a corpus of patient reported adverse drug events: A case study for ssri and snri medications. *Journal of biomedical informatics*, 90, 103091.



