arXiv:2004.03164v1 [cs.CV] 7 Apr 2020

MULTI-TASK LEARNING VIA CO-ATTENTIVE SHARING FOR PEDESTRIAN ATTRIBUTE RECOGNITION

Haitian Zeng, Haizhou Ai, Zijie Zhuang, Long Chen

Beijing National Research Center for Information Science and Technology, Department of Computer Science and Technology, Tsinghua University, Beijing, China {zht17, zhuangzj15, l-chen16}@mails.tsinghua.edu.cn, ahz@mail.tsinghua.edu.cn

ABSTRACT

Learning to predict multiple attributes of a pedestrian is a multi-task learning problem. To share feature representation between two individual task networks, conventional methods like Cross-Stitch [1] and Sluice [2] network learn a linear combination of features or feature subspaces. However, linear combination rules out the complex interdependency between channels. Moreover, spatial information exchanging is lessconsidered. In this paper, we propose a novel Co-Attentive Sharing (CAS) module which extracts discriminative channels and spatial regions for more effective feature sharing in multi-task learning. The module consists of three branches, which leverage different channels for between-task feature fusing, attention generation and task-specific feature enhancing, respectively. Experiments on two pedestrian attribute recognition datasets show that our module outperforms the conventional sharing units and achieves superior results compared to the state-of-the-art approaches using many metrics.

Index Terms— pedestrian attribute recognition, multitask learning, feature fusing

1. INTRODUCTION

Recognizing person attributes has attracted great interest recently. Given an image of a single person, the aim is to recognize a series of semantic attributes, *e.g.* age, gender, clothing style, *etc.* It has a wide range of application scenarios since it creates a rich profile of human traits which can facilitate person retrieval [3] or re-identification [4].

Compared to the conventional image classification where an image only belongs to a single class, recognizing person attributes can be regarded as a multi-task (MT) learning problem, since a person is usually described with multiple attributes. To recognize these attributes simultaneously, one popular approach is to build multiple attribute classifiers upon a shared backbone [5], as shown in Fig. 1(a), which is known as the hard parameter sharing structure [6]. However, this structure is prone to the negative transfer problem [7, 8, 9], *i.e.*, the feature representation of one attribute may be impeded by dissimilar attributes if they are learned together. To

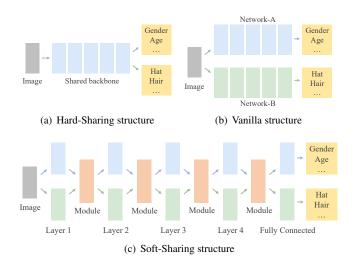


Fig. 1. Different structures for multi-attribute recognition.

alleviate this problem, a vanilla approach is to ensemble two independent networks, as Fig. 1(b), and each network predicts a more closely related subset of attributes [10, 11]. Nevertheless, in this structure there is no communication between two networks so that some useful correlations may be ruled out. A more holistic paradigm is the soft parameter sharing structure [6], as illustrated in Fig. 1(c), which absorbs advantages from both hard-sharing structure and vanilla structure. It utilizes a certain module to decide what to share and what not to share with the other task at each layer.

Apparently, sharing module is the most important component in soft-sharing structure. Previous works like Cross Stitch [1] module and Sluice [2] module utilize linear interactions to enable feature sharing. Cross Stitch module calculates the feature for next layer as a learnable linear combination of two input features. Sluice module further divides the features into subspaces, and obtains the new feature using a linear combination of subspaces. However, in these methods, the interaction of features from different tasks is simply element-wise summation, so that the selection for discriminative channels is neglected. Moreover, attributes usually corre-

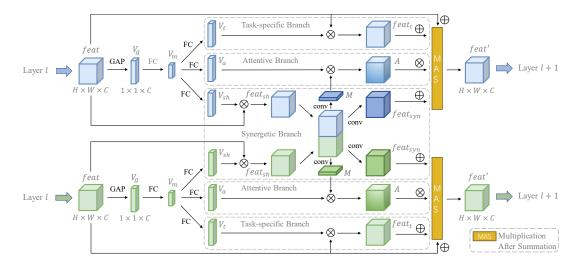


Fig. 2. Framework of the Co-Attentive Sharing module. It starts with two features feat from both networks in layer l. For each feat, three channel attention $V_{sh}, V_a, V_t \in \mathbb{R}^{1 \times 1 \times C}$ are obtained with global average pooling (GAP) and fully connected (FC) layers, and are utilized in three branches. The synergetic branch produces enhanced features $feat_{syn}$ and spatial attention maps $M \in \mathbb{R}^{H \times W \times 1}$ using concantenated $feat_{sh}$ of two networks, while the attentive branch outputs a global attention A and the task-specific branch outputs $feat_t$. Finally, outcomes of three branches are aggregated to get feat' as the input for layer l + 1.

late to different spatial locations of images [12, 13]. In other words, spatial information is non-trivial in recognizing pedestrian attributes. However, the element-wise summation fails to utilize such information. These two factors limit the performance of feature sharing.

In order to better handle those challenges, we propose a novel Co-Attentive Sharing (CAS) module which extracts discriminative channels and spatial regions for more effective feature sharing between two task networks in pedestrian attribute recognition. It consists of three branches: synergetic branch, attentive branch and task-specific branch. They exploit three different channel attentions generated from a shared intermediate vector and play different roles. The synergetic branch fuses the selected features from each task to generate enhanced features and spatial attention maps. The attentive branch computes a global feature attention and the task-specific branch highlights important channels within each task. Finally, the results of three branches is combined together as the outputs of the module. Experiments on two large pedestrian attribute recognition datasets demonstrate the effectiveness of the CAS module.

2. RELATED WORKS

2.1. CNNs for Image Classification

After the success of convolutional neural networks (CNNs) like AlexNet [14], ResNet [15] on image classification and numerous other vision tasks, SENet [16] further improves the performance of CNNs by introducing a channel attention branch which models sophisticated channel inter-dependency.

Moreover, BAM [17] and CBAM [18] propose novel methods to implement spatial attention in a convolutional module integrated in the networks. As recognizing attributes of a pedestrian is substantially a classification problem, our work can benefit from their insights like emphasizing discriminative feature channels and spatial regions.

2.2. Multi-task Learning for Facial Attribute Recognition

In multi-task learning [19], models which are trained for correlative tasks share complementary information with each other using certain mechanism. Previous works like Cross Stitch [1] and Sluice [2] exploit automatically-learned linear combination to fuse features. Multi-task learning gains popularity in facial attribute recognition since attributes are often semantically and spatially correlated. Hand et al. [10] propose a multi-task network which has shared bottom layers and bifurcates into branches for facial attribute classification. Cao et al. [11] introduce a Partially-Shared structure for multi-task learning, where four task-specific networks exchanged complementary information with each other through one shared network. However, in most existing works features from different tasks interact linearly so that the complex channel interdependency is less considered. Moreover, their sharing mechanisms are not capable to properly handle spatial information.

2.3. Pedestrian Attribute Recognition

Early studies on pedestrian attribute recognition adopt handcraft features like color and texture channels [20]. With the success of CNNs, recent works are usually based on deep models. DeepMAR [5] predicts several person attributes simultaneously with a shared backbone network. Wang et al. [21] propose an encoder-decoder architecture called JRL, where one label is predicted given the context of all previously predicted labels and attentive features. HydraPlus-Net [22] introduces a mechanism to select multi-scale and multi-semantic-level features for pedestrian attribute recognition. PGDM [12] uses an auxiliary pose estimation to better localize body-parts and enhance the performance. In these works, the semantic correlation between attributes are wellmodeled, and the spatial information are also proved to be helpful for attribute recognition. Nevertheless, a shared backbone is widely adopted and the influence of negative transfer [7, 8, 9] has not received enough attention.

3. METHODOLOGY

In this section, we first introduce the Co-Attentive Sharing module, then describe the instantiated multi-task network.

3.1. Co-Attentive Sharing Module

Consider that two individual networks are trained for Task-A and Task-B respectively. The output features of layer l of each network, designated as $feat^{A,l} \in \mathbb{R}^{H \times W \times C}$ and $feat^{B,l} \in \mathbb{R}^{H \times W \times C}$, are used as the inputs of the CAS module. For each input, an intermediate vector V_m is first obtained and serves as the basis for the following three branches, so that each branch can generate a channel attention vector from V_m . Next, synergetic branch combines the selected features from both task to obtain enhanced features $feat_{syn}$ and spatial attention maps M. The attentive branch computes a global feature attention A based on M, and the task-specific branch highlights important channels within each task. Finally, the results of three branches are aggregated as the input features for layer l + 1 of each task. In following parts we introduce the details and omit the superscript of task and layer unless it is necessary for simplicity.

Intermediate Vector. First, the input convolutional feature feat is first pooled into a channel vector $V_g \in \mathbb{R}^{1 \times 1 \times C}$ using global average pooling (GAP). Then V_g is fed into a linear (or fully connected, FC) layer \mathbf{W}_m followed by a ReLU function to acquire the intermediate vector $V_m \in \mathbb{R}^{1 \times 1 \times C/r}$, where the number of channels is reduced with a ratio r. Note that this process is just like the squeeze step in [16], which produces a powerful channel descriptor for following branches. In short, the intermediate vector is calculated as:

$$V_m = \text{ReLU}(\mathbf{W}_m \text{GAP}(feat)) \tag{1}$$

Synergetic Branch. This branch aims to extract discriminative features and spatial attention maps given the selected information from both tasks. Towards this goal, a channel attention vector $V_{sh} \in \mathbb{R}^{1 \times 1 \times C}$ is calculated by applying a

linear layer \mathbf{W}_{sh} and the sigmoid function on V_m , that is:

$$V_{sh} = \sigma(\mathbf{W}_{sh}V_m) \tag{2}$$

where σ is the sigmoid function. So the selected feature for cross-task sharing is computed as:

$$feat_{sh} = V_{sh} \otimes feat \tag{3}$$

where \otimes stands for the element-wise multiplication. Note that the dimension of V_{sh} is $1 \times 1 \times C$ and the dimension of *feat* is $H \times W \times C$, during multiplication the attention vector V_{sh} are broadcasted (namely copied) along first two dimensions, and it is similar for other \otimes operations.

Next, $feat_{sh}$ from two networks are concatenated along the channel dimension:

$$feat_{cat} = \text{concat}(feat_{sh}^A, feat_{sh}^B) \tag{4}$$

In order to fully utilize the information in $feat_{cat}$, two components are extracted from it for each network. The first one is $feat_{syn} \in \mathbb{R}^{H \times W \times C}$, which contains discriminative feature representation from both networks. It is calculated by applying a convolution layer with 1×1 kernel on $feat_{cat}$:

$$feat_{syn} = \operatorname{conv}^{1 \times 1}(feat_{cat}) \tag{5}$$

The second one is a spatial attention map $M \in \mathbb{R}^{H \times W \times 1}$. We follow Woo *et al.* [18] to produce this map:

$$M = \sigma(\operatorname{conv}^{7 \times 7}(\operatorname{concat}(\operatorname{Avg}(feat_{cat}), \operatorname{Max}(feat_{cat}))))) \quad (6)$$

where Avg, Max are mean and maximum functions across the channel, $conv^{7\times7}$ is a convolution with 7×7 kernel.

Attentive Branch. Even though a spatial attention map is informative, intuitively it may be useful only for certain channels which need spatial regularization. Thus, in this branch, the spatial attention map M from synergetic branch and a channel weight $V_a \in \mathbb{R}^{1 \times 1 \times C}$ is used together to obtain a global attention $A \in \mathbb{R}^{H \times W \times C}$. V_a is another attention based on V_m , which is calculated by:

$$V_a = \sigma(\mathbf{W}_a V_m) \tag{7}$$

where \mathbf{W}_a is a linear layer. And the global attention A is:

$$A = V_a \otimes M \tag{8}$$

Task-specific Branch. Besides the synergy branch where two networks exchange complementary information, this branch further improves the feature by strengthening the own feature of each task. A vector is $V_t \in \mathbb{R}^{1 \times 1 \times C}$ is obtained similarly as before:

$$V_t = \sigma(\mathbf{W}_t V_m) \tag{9}$$

where \mathbf{W}_t is also a linear layer. So that the outcome of the task-specific branch $feat_t$ is given by:

$$feat_t = V_t \otimes feat \tag{10}$$

Final Aggregation. In order to get the final enhanced feature feat', we aggregate the results from each branch by first summing up feat, $feat_{syn}$, $feat_t$ and then multiply with A, that is:

$$feat' = (feat \oplus feat_{syn} \oplus feat_t) \otimes A \tag{11}$$

where \oplus denotes the element-wise addition.

3.2. Instantiation

We instantiate the multi-task network using two pretrained ResNet-34 [15]. The CAS module is inserted on layer 1 to 4 for soft parameter sharing, as depicted in Fig. 1(c). The output of backbone network is fed into a linear layer after global average pooling for predicting two groups of attributes.

4. EXPERIMENTS

4.1. Experiment Setup

Datasets. We evaluate our method on two pedestrian attribute recognition datasets: (1) PA-100K [22] contains 100,000 pedestrian images with 26 annotated attributes in total, which is the largest public pedestrian attribute recognition dataset as far as we know. The dataset is split by 8:1:1 for training, validation and testing. (2) PETA [23] is a large-scale person attribute dataset with 19,000 images and 35 attributes. There are 9,500, 1,900 and 7,600 images in training, validation and test set, respectively.

Implementation. We divide the attributes of both dataset into one *global* group and one *local* group for Task-A and Task-B respectively, shown in Fig. 3. Moreover, grouping scheme will not substantially affect the performance, see Sec 4.4. We adopt label-based metric mA and instance-based metric Accuracy, Precision, Recall and F1 following [5]. The network is trained for 70 epochs with cross entropy loss and stochastic gradient descent. The learning rate is 0.02 and decays to 0.002 after 40 epoch. Reduction rate r is set to 16.



Fig. 3. Examples of the global-local grouping scheme.

Table 1. Results on PA-100K.

Method	mA	Acc.	Prec.	Recall	F1
DeepMAR [5]	72.70	70.39	82.24	80.42	81.32
HP-Net [22]	74.21	72.19	82.97	82.09	82.53
VeSPA [24]	76.32	73.00	84.99	81.49	83.20
PGDM [12]	74.95	73.08	84.36	82.24	83.29
LG-Net [13]	<u>76.96</u>	75.55	86.99	83.17	85.04
Hard-Sharing	75.43	76.53	87.85	83.38	85.56
MT-Vanilla	75.74	76.95	88.35	83.43	85.82
MT-Cross-Stitch [1]	76.55	77.30	<u>88.39</u>	83.83	86.05
MT-Sluice [2]	76.26	<u>77.35</u>	88.34	84.10	86.17
MT-CAS(ours)	77.20	78.09	88.46	84.86	86.62

Table 2. Results on PETA.

Method	mA	Acc.	Prec.	Recall	F1
DeepMAR [5]	82.89	75.07	83.68	83.14	83.41
HP-Net [22]	81.77	76.13	84.92	83.24	84.07
JRL [21]	85.67	-	86.03	85.34	85.42
VeSPA [24]	83.45	77.73	86.18	84.81	85.49
PGDM [12]	82.97	78.08	86.86	84.68	85.76
IA ² -Net [25]	<u>84.13</u>	<u>78.62</u>	85.73	86.07	<u>85.88</u>
Hard-Sharing	81.63	76.99	86.89	83.56	85.20
MT-Vanilla	82.54	77.27	87.21	83.79	85.47
MT-Cross-Stitch [1]	82.02	77.66	87.17	84.40	85.76
MT-Sluice [2]	82.35	78.04	87.19	84.60	85.87
MT-CAS(ours)	83.17	78.78	87.49	<u>85.35</u>	86.41

4.2. Baselines and Competitors

=

We setup four strong baselines for comparison: (1) Hard-Sharing: a single ResNet-34 network which predicts all the attributes simultaneously. (2) MT-Vanilla: the Vanilla structure with two independent networks that has no communication between each network. (3) MT-Cross-Stitch: a softsharing structure with Cross Stitch module. We integrate Cross Stitch module at the same places as our approach. (4) MT-Sluice: a soft-sharing structure with Sluice module. Our method is also compared to other pedestrian attribute recognition approaches [21, 13, 24, 5, 22, 12, 25].

4.3. Experiment Results

The results are shown in Table 1 and Table 2. The highest score of each metric is marked in bold, and the second best one is underlined. It is worth noting that our baselines have already surpassed a number of competitors. We also provides qualitative results by visualizing the spatial attention M from each layer and each network, as shown in Fig. 4.

Comparison with Hard-Sharing. The MT-CAS model surpasses the Hard-Sharing baseline by 1.06% on PA-100K and 1.21% on PETA under F1 metric, which demonstrates

the effectiveness of the proposed framework.

Comparison with MT-Vanilla. The MT-CAS model achieves a 0.80% higher F1 on PA-100K and 0.94% higher F1 on PETA, compared to MT-Vanilla. These results verify the effectiveness of CAS. Moreover, we also notice that MT-Vanilla slightly outperforms Hard-Sharing, however it does not fundamentally improve the results.

Comparison with MT-Cross-Stitch and MT-Sluice. Our module also outperforms the Cross-Stitch and Sluice by a margin of about 0.5% in F1 score on PA-100K and about 0.6% on PETA. It shows that with the exploitation of channel and spatial attentions, our module is capable to share more discriminative features than previous methods.

4.4. Ablation Study

To understand the effectiveness of each key component of CAS module and the influence of other factors, we conduct further analysis using PA-100K dataset.

Synergetic Branch. We replace the original feature exchange operation with two alternates. One is to use elementwise summation instead of concatenation to aggregate $feat_{sh}^A$ and $feat_{sh}^B$, that is $feat_{cat}^- = feat_{sh}^A \oplus feat_{sh}^B$. The other one is to further remove the conv^{1×1} which leads to $feat_{syn}^A = feat_{syn}^B = feat_{cat}^-$. We refer to them as Synergetic⁻ and Synergetic⁻⁻. Results in Table 3 reveal that concatenating and convolution operation are important for improvement.

Attentive Branch. We remove the V_a and use M as the global attention through broadcasting in final aggregation. In another case, we remove the entire attention branch from the module. These two modifications denotes Attentive⁻ and Attentive⁻⁻, respectively. In Tabel 3, we observe that without attentive branch, the performance drops by about 0.3%. We also notice that the spatial attention does not improve the performance if it is not used with channel attention. It indicates that channel attention is critical in spatial regularization.

Task-specific Branch. We ablate the whole Task-specific branch, which is designated as TS^{--} . The influence of removing this branch is about 0.2% on F1, shown in Table 3.

Channel Attention. We remove all channel attentions V_{sh} , V_t , V_a so that $feat_{sh}^- = feat$, and use broadcasted M as

Table 3. Ablation study results of key components.

Method	mA	Acc.	Prec.	Recall	F1
Synergetic ⁻	76.77	77.70	88.24	84.53	86.35
Synergetic	76.53	77.64	88.26	84.38	86.27
Attentive ⁻	76.90	77.62	88.33	84.40	86.32
Attentive	77.02	77.67	88.25	84.51	86.34
TS	77.18	77.87	88.27	84.63	86.41
Channel	76.99	77.61	88.02	84.52	86.23
Full Module	77.20	78.09	88.46	84.86	86.62

A. This case denotes $Channel^{--}$ in Table 3, which demonstrates the effectiveness of selecting discriminative channels.

Grouping Scheme. We setup three additional schemes by different principles mentioned in [21]: *rare-frequent*, *topdown* and *random*. In first two well-designed schemes, attributes in each group are more relevant, while in the random scheme dissimilar attributes are more likely to be put into one group. Results of first two schemes are close to original MT-CAS while the random one has a decline of 0.3% on F1 score, indicating that a proper grouping scheme is helpful.

Table 4. Influence of grouping scheme.

Grouping Scheme	mA	Acc.	Prec.	Recall	F1
rare-frequent	77.34	78.07	88.61	84.64	86.58
top-down	76.96	<u>77.96</u>	<u>88.40</u>	84.69	86.51
random	<u>77.01</u>	77.71	88.26	84.53	86.35

Reduction rate. Reduction rate r controls the dimension reduction of V_m with respect to the original channel number C. We try r from 2 to 32. The results in Table 5 show that generally the most appropriate choice is r = 16.

Table 5. Influence of reduction rate.

Reduction rate	mA	Acc.	Prec.	Recall	F1
r=2	77.39	78.02	88.55	84.64	86.55
r = 4	77.24	77.71	88.40	84.33	86.32
r = 8	77.11	77.92	88.46	84.63	86.50
r = 16	77.20	78.09	<u>88.46</u>	84.86	86.62
r = 32	77.16	77.82	88.18	<u>84.70</u>	86.41

Module integration. We modify the integration positions of the module. As the number of combinations is not small, we experiment with cases where modules are placed consecutively. From Table 6, we see that the most effective positions for integration are layer 2 and 3. Generally, the more CAS modules are inserted in a network, the higher F1 it achieves.

Table 6. Influence of module integration positions.

Layer 1	Layer 2	Layer 3	Layer 4	F1
\checkmark				86.14
	\checkmark			86.36
		\checkmark		86.29
			\checkmark	86.11
\checkmark	\checkmark			86.39
	\checkmark	\checkmark		86.50
		\checkmark	\checkmark	86.37
\checkmark	\checkmark	\checkmark		86.54
	\checkmark	\checkmark	\checkmark	86.50
\checkmark	\checkmark	\checkmark	\checkmark	86.62

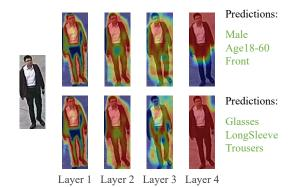


Fig. 4. Visualization of the spatial attention map M. The maps of two networks are similar in layer 1 and 2, and diverge in layer 3 and 4. In layer 3, Task A (upper) focus on the whole body, while Task B (below) emphasizes various smaller regions. In layer 4, the upper-body region is discriminative for the final prediction of Task A. All predictions are correct.

5. CONCLUSION

In this paper, we introduce the CAS module which enables soft feature sharing between two networks for person attribute recognition. The CAS module consists of three branches of different functions. It leverages channel and spatial information in two-task feature sharing, which is less-considered in previous works. The experimental results on two large pedestrian attribute recognition datasets show that the module outperforms the hard-sharing structure and two representative soft-sharing structures. Furthermore, extensive studies verify the effectiveness of each key component of the module.

6. ACKNOWLEDGEMENT

This work was supported by the Natural Science Foundation of China (Project Number 61521002 and 60673107).

7. REFERENCES

- [1] Ishan Misra, Abhinav Shrivastava, Abhinav Gupta, and Martial Hebert, "Cross-stitch networks for multi-task learning," in *CVPR*, 2016.
- [2] Sebastian Ruder12, Joachim Bingel, Isabelle Augenstein, and Anders Søgaard, "Sluice networks: Learning what to share between loosely related tasks," *stat*, vol. 1050, pp. 23, 2017.
- [3] Yifan Sun, Liang Zheng, Weijian Deng, and Shengjin Wang, "Svdnet for pedestrian retrieval," in *ICCV*, 2017.
- [4] Yutian Lin, Liang Zheng, Zhedong Zheng, Yu Wu, Zhilan Hu, Chenggang Yan, and Yi Yang, "Improving person reidentification by attribute and identity learning," *Pattern Recognition*, 2019.
- [5] Dangwei Li, Xiaotang Chen, and Kaiqi Huang, "Multiattribute learning for pedestrian attribute recognition in surveillance scenarios," in ACPR, 2015.

- [6] Sebastian Ruder, "An overview of multi-task learning in deep neural networks," *arXiv preprint arXiv:1706.05098*, 2017.
- [7] Sinno Jialin Pan and Qiang Yang, "A survey on transfer learning," *IEEE Transactions on knowledge and data engineering*, vol. 22, no. 10, pp. 1345–1359, 2009.
- [8] Keke He, Zhanxiong Wang, Yanwei Fu, Rui Feng, Yu-Gang Jiang, and Xiangyang Xue, "Adaptively weighted multi-task deep network for person attribute classification," in ACM MM, 2017.
- [9] Zirui Wang, Zihang Dai, Barnabás Póczos, and Jaime Carbonell, "Characterizing and avoiding negative transfer," in *CVPR*, 2019.
- [10] Emily M Hand and Rama Chellappa, "Attributes for improved attributes: A multi-task network utilizing implicit and explicit relationships for facial attribute classification," in AAAI, 2017.
- [11] Jiajiong Cao, Yingming Li, and Zhongfei Zhang, "Partially shared multi-task convolutional neural network with local constraint for face attribute learning," in CVPR, 2018.
- [12] Dangwei Li, Xiaotang Chen, Zhang Zhang, and Kaiqi Huang, "Pose guided deep model for pedestrian attribute recognition in surveillance scenarios," in *ICME*, 2018.
- [13] Pengze Liu, Xihui Liu, Junjie Yan, and Jing Shao, "Localization guided learning for pedestrian attribute recognition," in *BMVC*, 2018.
- [14] Alex Krizhevsky, Ilya Sutskever, and Geoffrey E Hinton, "Imagenet classification with deep convolutional neural networks," in *NIPS*, 2012.
- [15] Kaiming He, Xiangyu Zhang, Shaoqing Ren, and Jian Sun, "Deep residual learning for image recognition," in *CVPR*, 2016.
- [16] Jie Hu, Li Shen, and Gang Sun, "Squeeze-and-excitation networks," in CVPR, 2018.
- [17] Jongchan Park, Sanghyun Woo, Joon-Young Lee, and In So Kweon, "Bam: Bottleneck attention module," in *BMVC*, 2018.
- [18] Sanghyun Woo, Jongchan Park, Joon-Young Lee, and In So Kweon, "Cbam: Convolutional block attention module," in ECCV, 2018.
- [19] Rich Caruana, "Multitask learning," *Machine learning*, vol. 28, no. 1, pp. 41–75, 1997.
- [20] Yubin Deng, Ping Luo, Chen Change Loy, and Xiaoou Tang, "Learning to recognize pedestrian attribute," *arXiv preprint arXiv:1501.00901*, 2015.
- [21] Jingya Wang, Xiatian Zhu, Shaogang Gong, and Wei Li, "Attribute recognition by joint recurrent learning of context and correlation," in *ICCV*, 2017.
- [22] Xihui Liu, Haiyu Zhao, Maoqing Tian, Lu Sheng, Jing Shao, Shuai Yi, Junjie Yan, and Xiaogang Wang, "Hydraplus-net: Attentive deep features for pedestrian analysis," in *ICCV*, 2017.
- [23] Yubin Deng, Ping Luo, Chen Change Loy, and Xiaoou Tang, "Pedestrian attribute recognition at far distance," in ACM MM, 2014.
- [24] M Saquib Sarfraz, Arne Schumann, Yan Wang, and Rainer Stiefelhagen, "Deep view-sensitive pedestrian attribute inference in an end-to-end model," in *BMVC*, 2018.
- [25] Zhong Ji, Erlu He, Haoran Wang, and Aiping Yang, "Imageattribute reciprocally guided attention network for pedestrian attribute recognition," *Pattern Recognition Letters*, vol. 120, pp. 89–95, 2019.