Evaluating the Evaluation of Diversity in Natural Language Generation

Guy Tevet^{1,2} **Jonathan Berant**^{1,3}

¹School of Computer Science, Tel-Aviv University ²Department of Electrical Engineering, Tel-Aviv University ³Allen Institute for AI

{quytevet@mail, joberant@cs}.tau.ac.il

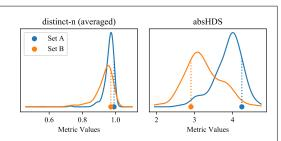
Abstract

Despite growing interest in natural language generation (NLG) models that produce diverse outputs, there is currently no principled method for evaluating the diversity of an NLG system. In this work, we propose a framework for evaluating diversity metrics. The framework measures the correlation between a proposed diversity metric and a diversity parameter, a single parameter that controls some aspect of diversity in generated text. For example, a diversity parameter might be a binary variable used to instruct crowdsourcing workers to generate text with either low or high content diversity. We demonstrate the utility of our framework by: (a) establishing best practices for eliciting diversity judgments from humans, (b) showing that humans substantially outperform automatic metrics in estimating content diversity, and (c) demonstrating that existing methods for controlling diversity by tuning a "decoding parameter" mostly affect form but not meaning. Our framework can advance the understanding of different diversity metrics, an essential step on the road towards better NLG systems.

1 Introduction

An important desideratum of natural language generation (NLG) systems is to produce outputs that are not only *correct*, but also *diverse*. For example, a dialog system (Adiwardana et al., 2020) should permit many responses for the prompt "How are you today?". Similarly, we expect diverse responses in tasks such as story generation (Li et al., 2018), question generation (Pan et al., 2019) and question answering (Fan et al., 2019).

Despite growing effort to produce more diverse models (Li et al., 2016c,a; Holtzman et al., 2019; Du and Black, 2019), there is no standard evaluation metric for measuring diversity. Thus, different papers evaluate diversity differently (if at



Question: So what did I miss in the first 20 minutes?

Set A

- Pretty much everything.
- Nothing, really.
- You won't believe what happened!
- Why do you even care?
- What were you doing that was more important than this?

Set B

- Not much.
- It was pretty dull.
- Blah, you didn't miss anything.
- Not anything that important.
- Very little, it was uneventful.

Figure 1: Diversity metric evaluation: we show two sets of responses to the same question, generated by crowdsourcing workers. While both sets are diverse in terms of *form*, only set A is diverse in terms of *content*. Each graph presents the distribution over a diversity metric for sets with high content diversity (blue) and low content diversity (orange). Distributions are approximated over 200 sets. We observe that the human score metric (absDHS) separates the two distributions, while an n-gram based metric (distinct-n) fails, illustrating that it does not capture content diversity. The dotted lines correspond to the specific sets A and B presented above.

all), making it difficult to compare competing approaches (Hashimoto et al., 2019). Having a principled and consensual diversity evaluation metric is hence fundamental for the field of NLG.

A key challenge in developing diversity evaluation metrics, is the difficulty in determining their efficacy. Unlike metrics for evaluating the *quality* of generated text, where one can measure correlation between a metric (such as BLEU (Papineni et al., 2002)) and human judgement (Zhang et al., 2019a; Sagarkar et al., 2018), it is unknown if hu-

mans can reliably estimate diversity.

In this paper, we propose a framework for evaluating diversity metrics (Figure 2). We assume that a *tester* (human or model) is generating sets of sentences, conditioned on some *diversity parameter* that controls the diversity of the output sentences. We evaluate the diversity of the sentences using a proposed metric, and measure correlation between the metric and the diversity parameter. High correlation indicates that the metric captures how the diversity parameter affects the model output.

We instantiate this framework with two tests. As a preliminary step, we introduce the *decoding test*: the tester is a neural generation model and the diversity parameter is a decoding parameter, such as softmax temperature (Ackley et al., 1985). This parameter controls the skewness of the distribution in every generated token, and has been shown to affect model diversity (Holtzman et al., 2019; Caccia et al., 2018). Then, we turn the focus to *content* diversity, introducing the *content test* (Figure 1). Here, the tester is a *human*, and the diversity parameter is a binary variable, where the human is instructed to generate sets of sentences with either *high* or *low* diversity *in content*.

We evaluate three families of popular diversity metrics with these tests: (a) *n-gram-based metrics* that estimate diversity based on surface patterns in a set of generated sentences, (b) *neural metrics*: we propose a reduction from evaluating sentence similarity to evaluating diversity, then evaluate diversity using state-of-the-art sentence similarity models, and (c) *human evaluation*: we explore multiple ways in which humans can be asked to estimate diversity, resulting in multiple Human Diversity Score (HDS) variations.

Applying our tests leads to several findings: (i) In the *decoding test*, n-gram-based metrics correlate well with decoding parameters, such as softmax temperature. While the goal of our framework is to evaluate diversity metrics, this result lets us reflect back on the tester itself and conclude that decoding parameters predominantly control the form of text rather than content. (ii) Conversely, n-gram-based metrics perform poorly in the *content test*. While neural metrics outperform n-gram-based metrics, humans are substantially better than any automatic metric at detecting content diversity. This is illustrated in Figure 1, where a human clearly distinguishes between sets that have high (blue) and low (orange) content diver-

sity, while n-gram-based metrics fail to do so.

Due to this gap, we construct a large dataset focused on *content*-diversity metrics. We release the Metrics for content **Div**ersity (*McDiv*) benchmark, a challenge for research in diversity evaluation.

To conclude, our main contributions are:

- A framework for evaluating diversity metrics.
- Tests instantiating this framework, measuring the sensitivity of metrics to diversity, with a focus on content diversity.
- Best practices for obtaining diversity evaluations from crowdsourcing workers.
- Establishing that humans outperform current automatic metrics in detecting content diversity.
- The McDiv dataset a benchmark for content diversity aware metrics.
- The collected data, test scores and code are publicly available,¹ and can be used to easily compare new diversity metrics to existing results in our framework.

2 Background: Diversity Evaluation

Recently, interest in diversity has increased (Du and Black, 2019; Holtzman et al., 2019), resulting in multiple proposals for its evaluation. We describe recent approaches, highlighting the need for a standard way to evaluate metrics.

Perplexity is the standard metric in language modeling, measuring the proximity of a language model (LM), P_{LM} , to the true distribution, P_{ref} , by approximating the cross-entropy $H(P_{ref}, P_{LM})$ with held-out data from P_{ref} . Thus, perplexity captures to some extent diversity. For example, a dialog model that puts all probability mass on the output "I don't know" for any given context will obtain infinite perplexity once it encounters any other response. This property makes perplexity popular in LM-based NLG models, and often it is the only reported measure for diversity (Lewis et al., 2017; Fan et al., 2018; Wang et al., 2019; Li et al., 2019).

However, perplexity does not purely measure diversity, and high perplexity does not entail low diversity. For example, a LM with a uniform distribution over the vocabulary for each decoded token has high diversity, but its perplexity will be extremely high, due to its low *quality*. Moreover, perplexity evaluates a LM, while the diversity of a NLG system is also strongly affected by the decoding procedure. For example, *Top-k* and *nucleus*

¹https://github.com/GuyTevet/
diversity-eval

sampling are popular decoding schemes that tradeoff quality and diversity by ignoring some of the LM probability mass (Holtzman et al., 2019).

Last, some NLG models, such as Generative Adversarial Networks (GANs) (Yu et al., 2017) are not language models. While one can approximate perplexity for such models (Tevet et al., 2019), ideally, a metric should not be tied to a model.

N-gram-based metrics A popular metric is *dis*tinct n-grams (Li et al., 2016b), which computes the proportion of unique n-grams out of the total number of n-grams in a set of generated sentences. Dušek et al. (2020) calculated Shannon entropy (Manning et al., 1999) based on different n-grams as a measure of lexical diversity. Self-BLEU (Zhu et al., 2018; Shu et al., 2019) measures the BLEU score of a generated sentence with respect to another generated sentence (rather than a gold reference). High average Self-BLEU indicates high similarity between generated sentences and low diversity. In §5 we expand this idea and suggest a reduction from any similarity metric to a diversity metric. By design, n-gram based metrics are sensitive to diversity in the form of language, rather than its meaning.

Embedding-based metrics A new line of metrics suggests to embed generated sentences in latent space, then evaluate them in this space. Du and Black (2019) suggest to cluster the embedded sentences with k-means, then use its inertia as a measure for diversity. Recently, Lai et al. (2020) suggested to consider the volume induced by the embedded sentences as a diversity metric.

Human evaluation Yang et al. (2019) asked humans to evaluate the internal diversity of a generated essay. Ghandeharioun et al. (2019) let crowd-sourcing workers interact with a dialog chat-bot, then asked them to evaluate the diversity of a single conversation. In contrast, this paper focuses on the diversity of different responses given a context, as in Zhang et al. (2019b).

To conclude, increasing interest in diversity resulted in multiple proposed diversity metrics. However, there is no consensus on how to evaluate diversity and what each metric actually measures.

3 Evaluating Diversity Metrics

We now describe our framework for evaluating diversity metrics. Diversity has many facets: for in-

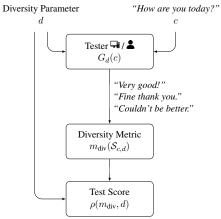


Figure 2: An overview of our diversity metrics evaluation framework. The tester (machine or human) generates a response set $(S_{c,d})$ given a diversity parameter (d) and a context (c). The test score of a metric m_{div} is the correlation between the metric score for $S_{c,d}$ and d.

stance, a set of sentences can be diverse in terms of their *content*, while another may have similar content, but diverse *form* (Figure 1). Our framework provides a way to evaluate metrics for different aspects of diversity under moderate assumptions.

We define a diversity metric $m_{\mathrm{div}}(\mathcal{S}_c) \in \mathbb{R}$ as a function that takes a set of generated responses \mathcal{S}_c as an input, and outputs a diversity score. Each response $s \in \mathcal{S}_c$ is generated for the same input context c, hence \mathcal{S}_c is a sample from a generative distribution $P_{\mathrm{gen}}(s \mid c)$. The overall diversity score of a generative model can be obtained by averaging m_{div} over sets \mathcal{S}_c sampled from the model given multiple contexts $c \in \mathcal{C}$.

To evaluate $m_{\rm div}(\cdot)$, we assume access to some deterministic diversity parameter d that controls an aspect of diversity in \mathcal{S}_c . We test the relation between $m_{\rm div}$ and the parameter d. By varying d and measuring $m_{\rm div}$, we can compute the correlation ρ between $m_{\rm div}$ and an aspect of diversity represented by d. Because our goal is to have metrics that rank the diversity of generated texts, we use Spearman's ρ rank correlation as our test score. Figure 2 illustrates the flow of a test in our framework.

In practice, to control the diversity level of S_c using d, we use a tester: a generative model that takes a context c and a diversity parameter d as input, and outputs a response set $S_{c,d}$. We stress that the tester can be either a neural model or a human. A good tester should reliably represent the diversity level quantified by d.

As a hypothetical example, c can be a movie name and d represent *sentiment diversity*, that is,

the number of different sentiments in a collection of reviews S_c . A human tester can observe c and d, and produce reviews accordingly (such data can be easily mined from IMDB). A collection of such $(d, S_{c,d})$ makes a test, in which the correlation between $m_{\rm div}(S_{c,d})$ and d measures the sensitivity of $m_{\rm div}$ to sentiment diversity.

We now describe two tests that instantiate this framework, roughly corresponding to the two main aspects of diversity: form diversity and content diversity.

3.1 Decoding Test

The diversity of a NLG system constructed from a LM depends on both the LM but also the decoding algorithm on top of it. For example, *beam search* approximates the most probable output, and dramatically reduces diversity. Conversely, sampling from the LM leads to high diversity, but low quality output (Holtzman et al., 2019).

A popular method to control diversity in NLG systems is to vary some decoding parameter. Variations include (a) softmax temperature (Ackley et al., 1985), where a parameter τ controls the skewness of the softmax distribution at each step, (b) Nucleus (Top-p) sampling (Holtzman et al., 2019), where one samples at each step from the minimal set of most probable tokens whose cumulative probability is at least p, and (c) Top-k sampling, which samples from the top-k most probable tokens at each step. All methods skew the LM distribution in a way that avoids low-probability tokens and leads to higher quality (Holtzman et al., 2019), providing a decoding parameter that trades off quality and diversity (Caccia et al., 2018).

In the decoding test (decTest), we define the tester to be a LM, such as GPT-2 (Radford et al., 2019), and the diversity parameter d to be a decoding parameter such as temperature. We check how different diversity metrics $m_{\rm div}$ correlate with decoding parameters. This can shed light on the quality of the metrics, but also on how decoding parameters affect the output of a NLG system. The decoding test uses automatically-generated data that is cheap to produce, and decoding parameters that are well-known to control diversity. Thus, we view this test as a warm-up test to explore the strengths of our framework.

3.2 Content Test

In the content test (*conTest*), our goal is to evaluate how different diversity metrics capture the notion

of *content diversity*. Measuring content diversity requires deep understanding of the semantics of responses in S_c .

To isolate *content* from *form* diversity, we aim to generate response sets with a similar level of form diversity, but where the level of content diversity is controlled by the diversity parameter d. Thus, we use crowdsourcing workers as testers, and a binary parameter $d \in \{0,1\}$, corresponding to low or high content diversity. A worker observes a context c and produces a set of responses S_c based on the value of d. We encourage workers to use different words and phrases in different responses regardless of the value of d, such that form diversity is high in all examples. Examples from this data are in Figure 1 and Appendix B.

In §6, we will focus on whether automatic diversity metrics can perform as well as humans on the task of estimating content diversity.

4 Human Diversity Score

One of the core questions we tackle is: Can humans evaluate diversity reliably? Although a few papers (Ghandeharioun et al., 2019; Yang et al., 2019; Zhang et al., 2019b) asked humans to evaluate diversity, to the best of our knowledge no work thoroughly investigated this question. The importance of this question is clear when comparing to quality evaluation. There, human judgment is the gold standard, and automatic quality metrics are established by showing high correlation with human score. Thus, understanding if humans can judge diversity is important for improving diversity metrics. We use crowdsourcing workers² to compute a human diversity score: we show workers a context followed by a set of responses, and ask them to rate the diversity of the set.

To establish best practices, we experiment with multiple variations of HDS (detailed in §6.2), asking humans to rate the diversity of a response set, and evaluating each practice with our framework. We focus on the following questions:

- Should humans rate *diversity* of a set or similarity between pairs in the set, from which diversity can be inferred? (*tl;dr: diversity*)
- Can humans evaluate different aspects of diversity well? (tl;dr: not effectively)
- Should humans rate the *absolute* diversity score of a set of sentences or *rank* whether one set is

²Native English speakers, for more details see Appendix A.

more diverse than another? Here, we did not reach a conclusive result, and describe this experiment in the Appendix C.

As a preliminary step, we conducted pilot experiments among a group of NLP graduate students. The main insights were: (a) humans are biased by quality: if a generated set has high diversity but low quality, humans will rate diversity low. To neutralize this, we explicitly ask workers to evaluate the quality of one of the responses in the set S_c , and then instruct them to ignore quality in diversity questions; (b) To make sure a worker reads the context c, we ask them to generate a sentence s before they rate diversity; (c) It is difficult for workers to evaluate the diversity of a set with more than 10 responses. Our crowdsourcing tasks are provided in Appendix A.

5 Diversity to Similarity Reduction

We expand the idea from Zhu et al. (2018) and suggest a method to construct a diversity metric from any 2-sentence similarity metric. Given $m_{\text{sim}}(s_1, s_2) \in \mathbb{R}$, a symmetric similarity metric that gets a pair of input sentences (s_1, s_2) and returns a similarity score, we can define a diversity metric \tilde{m}_{div} as the negation of the mean similarity score across all (unordered) pairs of \mathcal{S}_c :

$$\tilde{m}_{\mathrm{div}}(\mathcal{S}_c) = -\frac{1}{\binom{|\mathcal{S}_c|}{2}} \sum_{s_i, s_j \in \mathcal{S}_c, i > j} m_{\mathrm{sim}}(s_i, s_j).$$

This reduction allows us to easily define new diversity metrics based on past work on sentence similarity (Gomaa et al., 2013; Devlin et al., 2019; Zhang et al., 2019a; Reimers and Gurevych, 2019). In §6 we show that both n-gram-based similarity metrics and neural semantic similarity metrics provide useful diversity metrics.

6 Experiments

6.1 NLG Tasks

We apply our evaluation procedure on three different English NLG tasks that require diversity.

• Story completion (storyGen); We use the ROC Stories dataset (Mostafazadeh et al., 2016), in which the context c is the first four sentences of a story, and the response s is a single sentence that ends the story. We use the contexts \mathcal{C} from this data and generate response sets \mathcal{S}_c for each context using our testers. The long contexts characterizing this data narrow down the space of

- possible responses, making this a "low-entropy" generation task, where the output is constrained, but diversity is still essential.
- Dialog response generation (respGen); A comment-response pairs dataset extracted from the website reddit.com and pre-processed by Hashimoto et al. (2019). We use the comments from their data as contexts \mathcal{C} and generate response sets \mathcal{S}_c for each context using our testers. Since comments are single sentences the response is less constrained, making this a "medium-entropy" generation task.
- 3-words prompt completion (promptGen); Contexts \mathcal{C} are 3-words prompts, extracted from the Cornell Movie-Dialogs Corpus (Danescu-Niculescu-Mizil and Lee, 2011) by taking the first three words from each original context. The response sets \mathcal{S}_c are completions of the prompts, generated by our testers. This context provides minimal constraints, making this a "highentropy" generation task.

Samples of the contexts extracted for each task, along with generated response sets, are presented in Appendix B. We intentionally avoid NLG tasks where diversity is not necessarily desired, such as summarization and machine translation.

6.2 Evaluated Metrics

N-gram-based metrics We evaluate distinct n-grams (distinct-n), as described in §2. We also evaluate n-grams cosine similarity (cos-sim): a similarity measure computing the cosine between the vectors representing two sentences, where each vector is a count vector over the n-grams that appear in the response. We use the reduction from §5 to convert this to a diversity measure. In both metrics, rather than choosing the order of the n-grams, we average over $n \in \{1, \ldots, 5\}$, which we found to outperform any single choice of n.

Neural metrics We exploit existing BERT-based models (Devlin et al., 2019) fine-tuned for estimating similarity between two sentences (applying the reduction from §5).

BERT-STS; A BERT model fine-tuned on Semantic Textual Similarity (Cer et al., 2017): a collection of sentence pairs annotated with scores from 1-5 denoting their semantic similarity.³

BERT-Score (Zhang et al., 2019a); Originally a quality metric, BERT-Score uses BERT's embeddings to measure similarity between two sen-

³https://github.com/swen128/bert-sts

tences. We used Roberta-large (Liu et al., 2019), as suggested by the authors.⁴

Sentence-BERT (*sent-BERT*) (Reimers and Gurevych, 2019) is a sentence-level embedding model based on BERT. We use the cosine similarity between the embeddings of two responses as a similarity metric. In our experiments we used bert-large-nli-stsb-mean-tokens.⁵

Human Metrics We examine four methods for evaluating diversity with humans (see §4), to investigate best practices for obtaining diversity judgment from humans. In all metrics (except ranking), ratings are from 5 (highest diversity/similarity) to 1 (lowest). The original tasks presented to workers are in Appendix A.

Absolute HDS (*absHDS*); Given a context c and a set of generated responses S_c , rate the level of diversity of S_c .

Ranking HDS (rnkHDS); Given a context c and \underline{two} sets \mathcal{S}_{c,d_1} , \mathcal{S}_{c,d_2} generated with different values of the diversity parameter d, rate which set is more diverse. Since this metric did not clearly outperform absHDS, we provide results in Appendix C only.

Similarity HDS (simHDS); Given a context c and a set of generated responses S_c , rate the similarity of each two sentences in S_c , and then apply the reduction from §5.

Aspect HDS (*aspHDS*); Identical to *absHDS*, except we explicitly ask about a specific aspect of diversity, namely *form* and *content*.⁶

6.3 Decoding Test

In decTest we measure the correlation between diversity metrics $(m_{\rm div})$ and the *softmax temperature* decoding parameter (d). The tester generating the response sets (S_c) is a neural NLG model.

Data and settings For each task, we generated sets of 10 responses per context, using a linear temperature sweep with 100 values in the range [0.2, 1.2] (Caccia et al., 2018). We generated 1K sets in total for each of 1K contexts (10 per temperature) and evaluated 200 (2 random sets per temperature). For automatic metrics, we repeat this 100 times (randomly sampling 200 out of 1K sets each time), to present the mean and standard

Context

Fire next door.

John woke up smelling like something was burning. He went outside. He saw the fire next door. He called the authorities.

Response set ($\tau = 0.25$)

- It was a minor fire and they put it out.
- It was a fire.

Response set ($\tau = 0.8$)

- They arrived and put out the fire.
- It was a fire.
- It was a fire.
- It turned out to be a fire.
- It was a minor fire night.

Response set ($\tau = 1.1$)

- It turned out to be a mechanic.
- Before the fire was put out it was a fire.
- It was a fire.
- They co-worker matter how bad the fire was.
- Several shells, the fire department came just in time.

Table 1: An example of the effect of *temperature* on the response set S_c for a context c from ROC Stories.

deviation. HDS metrics are computed over one experiment of 200 sets, due to their high cost.

Data for storyGen and respGen was generated by the MASS model (Song et al., 2019), fine-tuned on each dataset. Data for promptGen was generated by GPT-2-large (Radford et al., 2019) without fine-tuning. We provide examples for how story endings change as a function of temperature in Table 1. Examples for all tasks along with additional reproducibility details are in the Appendix B. For each HDS metric, we collected 10 ratings per query from Amazon Mechanical Turk (AMT) workers. While absHDS demands one query per response set, in order to perform simHDS at a reasonable cost, we chose $|\mathcal{S}_c| = 5$, resulting in $\binom{5}{2} = 10$ crowdsourcing queries instead of $\binom{10}{2} = 45$ per set. We evaluate simHDS only for respGen due to the metric's high cost and low performance.

Results Table 2 presents results of absHDS, simHDS, and all automatic metrics. In general, n-gram based metrics capture the diversity induced by a temperature sweep, beating HDS and neural metrics. Figure 3 provides a more detailed analysis. Each point represents a single set of responses generated at some temperature. While rank correlation for cosine similarity is high, it is

https://github.com/Tiiiger/bert_score
https://github.com/UKPLab/
sentence-transformers

 $^{^6}$ We note that perplexity cannot be evaluated as a diversity metric in our framework, because it requires a sample from $P_{\rm ref}$, while we assume a response set sampled from $P_{\rm gen}$.

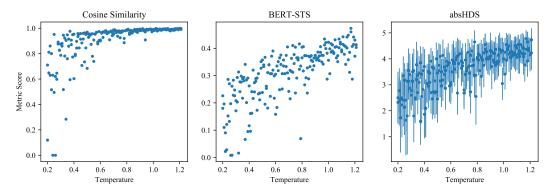


Figure 3: *decTest*: Scatter plot of n-gram-based (cosine similarity), neural (BERT-STS) and human (absHDS) metrics as a function of temperature for *respGen*. Each point corresponds to a single generated set. Error bars of HDS represent the standard deviation over 10 annotator ratings.

	storyGen	respGen	promptGen
distinct-n	0.76 (0.03)	0.89 (0.01)	0.91 (0.01)
cos-sim	0.71 (0.04)	0.89 (0.01)	0.87 (0.02)
BERT-STS	0.64 (0.04)	0.81 (0.02)	0.84 (0.02)
sent-BERT	0.65 (0.03)	0.80 (0.02)	0.74 (0.03)
BERT-score	0.69 (0.04)	0.87 (0.01)	0.88 (0.02)
absHDS	0.69	0.81	0.79
simHDS	-	0.74	-

Table 2: decTest results: Spearman's ρ correlation between temperature and each metric score (mean and standard deviation). simHDS was tested only on respGen.

far from linear and reaches high values even at low temperatures, scoring 0.6 Pearson correlation. Conversely, the correlation for BERT-STS and absHDS is more linear, scoring 0.75 and 0.77 Pearson correlation respectively. Thus, Pearson and Spearman correlations disagree on the quality of the different metrics in this case.

While our framework is meant to evaluate diversity metrics, the results of the test let us reflect on the decoding parameters themselves. This result shows that humans perform worse than automatic metrics in this experimental setup, hinting that temperature mostly controls superficial changes to the generated text. Additionally, simHDS performs worse than absHDS although it is 3x more expensive, showing that rating the entire set rather than averaging over pairs is useful.

Other decoding parameters To compare the robustness of our conclusions to other decoding parameters, we repeat it with two additional decoding methods: (a) in $Nucleus\ (Top-p)\ sampling$ we swept linearly over 100 values of p in the range [0.1, 1.0]; (b) In Top-k sampling we swept k in logarithmic scale over 100 values in the range [1, 30K] and present the correlation between the

	Temperature	Тор-р	Top-k
distinct-n cos-sim	0.91 (0.01) 0.87 (0.02)	0.84 (0.02) 0.78 (0.03)	0.61 (0.05) 0.48 (0.05)
BERT-STS sent-BERT BERT-score	0.84 (0.02) 0.74 (0.03) 0.88 (0.02)	0.74 (0.03) 0.63 (0.05) 0.77 (0.03)	0.55 (0.05) 0.51 (0.05) 0.57 (0.05)

Table 3: decTest results for different decoding parameters: Spearman's ρ (mean and standard deviation) of automatic metrics for promptGen.

metrics and $\log_{10}(k)$. While softmax temperature enables skewing $P_{\rm LM}$ to a more diverse $P_{\rm gen}$ using $\tau>1$, both Top-p and Top-k enable only skewing $P_{\rm LM}$ to a more sharp (hence less diverse) $P_{\rm gen}$.

Table 3 presents results for all automatic metrics using the three decoding methods over *prompt-Gen*. Results for other tasks are in Appendix C. We find that Top-p correlates well with temperature along all three generation tasks, whereas Top-k does not correlate with any of them.

6.4 Content Test

In conTest, we measure the correlation between diversity metrics $(m_{\rm div})$ and content diversity, represented by a binary parameter $d \in \{0,1\}$. The testers are AMT workers, guided to create sets with high level of *form* diversity and high or low *content* diversity according to d.

Data and settings For each task, we collected 200 sets of 5 responses each (100 sets per class). For high content diversity class, we asked workers to give 5 responses per context, with as different content and structure as possible. Then we asked the same workers to choose a single response they wrote, and rephrase it 5 times such that the original content will be preserved, while changing the form – this set is used for the low content diversity class.

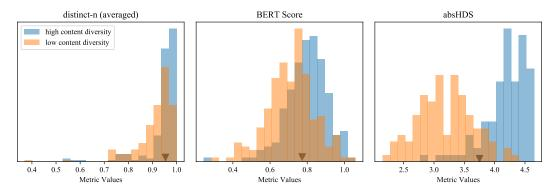


Figure 4: conTest: histograms of metric values of n-gram (distinct n-grams), neural (BERT-Score) and human (absHDS) metrics for promptGen. The **orange** histogram represents the distribution of the low content diversity class, the **blue** histogram represents the distribution of the high content diversity class and **brown** is the intersection between the two. Pointing down triangles represent the threshold η of the optimal classifiers. The histograms show how each metric separates the two classes.

A sample from this data is in Figure 1 and more samples in Appendix B. For each HDS metric, we collected 10 ratings from crowdsourcing workers, different than the ones who composed the sets.

Results In addition to Spearman's ρ , we report the optimal single-threshold classifier accuracy (OCA), i.e., the best achievable accuracy in predicting the class of a response set (high or low content diversity) for any threshold η on $m_{\rm div}$, such that if $m_{\rm div}(\mathcal{S}_c) > \eta$ the classifier predicts *high diversity*, and otherwise predicts *low diversity*.

Table 4 shows the results. N-gram-based metrics perform poorly, indicating they do not measure content diversity well. Neural models perform better than n-gram-based metrics (especially sent-BERT), but there is still a clear gap between automatic metrics and humans. Figure 4 illustrates the typical distributions of n-gram, neural and human metrics. Clearly, HDS separates high and low *content* diversity better than neural metrics. In addition, n-gram-based metrics saturate both classes to near maximal values, similarly to decTest.

Since conTest isolates content diversity, we used aspHDS to directly rate content and form diversity. *Content* aspHDS gets similar scores to *absHDS*, suggesting little gain in asking directly on the tested aspect. *Form* aspHDS gets low scores compared to absHDS, validating that the form diversity of the two classes is similar.

Content Diversity Benchmark We construct the Metrics for content Diversity (McDiv) benchmark, focusing on metrics for content diversity. McDiv is a dataset containing 6K {c, S_c } pairs, (2K for each storyGen, respGen and prompt-Gen) collected as described in this section. Mc-

	ρ	yGen OCA	res _I	OCA	prom ρ	ptGen OCA
distinct-n cos-sim	0.57 0.56	0.77 0.77	0.34 0.33	0.67 0.66	0.33	0.68 0.67
BERT-STS	0.6	0.78	0.46	0.72	0.65	0.82
sent-BERT	0.77	0.90	0.59	0.79	0.68	0.81
BERT-score	0.59	0.77	0.49	0.74	0.4	0.69
absHDS	0.85	0.95	0.63	0.81	0.78	0.89
aspHDS _{form}	0.35	0.65	0.56	0.79	0.4	0.68
aspHDS _{content}	0.84	0.94	0.67	0.83	0.75	0.88

Table 4: conTest results: Spearman's (ρ) correlation between a set's class and each metric score.

Div contains a subset of 3K examples, termed McDiv_{nuggets}, in which form diversity was neutralized, providing a difficult meta-evaluation challenge. McDiv_{nuggets} was sampled to ensure that the correlation of distinct-n (a form diversity metric) is zero over this subset. Applying conTest over the data shows that n-gram based metrics obtain near-zero values on McDiv_{nuggets} as expected, and all neural metrics perform substantially worse on McDiv_{nuggets} than on McDiv. On conTest, we obtain absHDS annotations for more than 200 random samples from McDiv_{nuggets} and obtain 0.7 Spearman's ρ for the respGen task, substantially higher than the best performing neural metric (sent-BERT) score at 0.6. Details and con-Test results can be found in Appendix C.

HDS Stability: Picking Parameter Values HDS experiments demand expensive human labor. Thus, we need to carefully choose the number of sets and different ratings we ask per set, to get reliable results in a reasonable budget. To this end, we conducted two series of experiments, once increasing the number of sets, and again increasing the number of ratings per sets. By observing results along those two series, we chose to use 200

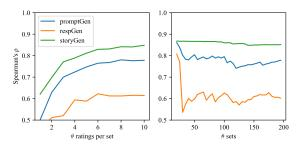


Figure 5: conTest *absHDS* results depends on the number of ratings per set and the number of sets.

sets and 10 ratings per set for all experiments the minimal values in which results are confidently stable. Results are presented in Figure 5.

7 Aspects of Diversity

In this work, we focused on the two primary aspects of diversity: *content* diversity (What to say?) and *form* diversity (How to say it?). In Figure 1, Both sets are diverse, but *Set B* is only form diverse, as all answers deliver the same massage, whereas *Set A* is diverse in both form and content.

Furthermore, we can observe aspects of diversity as having a tree-like structure, where both content and form diversity can be divided to subaspects: Content diversity (e.g. answering the question "How are you today?") can be expressed by using different sentiment ("I'm doing good." "I'm so glad you asked! I'm really doing good."), different relevance ("I'm fine" vs. "Did you watch the game last night?"), and more. Form diversity can be divided into sub-aspects as well: syntactic diversity ("Someone took it from me." vs. "It was taken from me.") or lexical diversity ("I feel fine." vs. "I feel very well."). Even those sub-aspects can be further divided. For example, a sub-aspect of lexical diversity is register diversity ("How are you?" vs. "Sup bro?").

Another observation is that different aspects are not orthogonal, that is, changing one aspect may lead to changes in other aspects. Specifically, we observe that while it is relatively easy to produce high form diversity with low content diversity (*Set B* in Figure 1), it is almost impossible to diversify content without changing form. This observation was important during the design of conTest.

8 Conclusions

This work presents a framework for evaluating diversity metrics as a step toward standardized evaluation. We limit the scope of this work to differences between *form* and *content* diversity, which are key towards understanding different aspects of diversity. Future work can explore other aspects of diversity, e.g. testing *sentiment* diversity, as proposed in §3. We urge researchers to use this framework as a platform for developing new diversity metrics and establishing their efficiency.

Acknowledgements

We thank Aya Meltzer-Asscher for linguistic advice, and Or Nachmias, Ben Bogin, Mor Geva, Omer Goldman and Ohad Rubin for their useful suggestions and references. This research was partially supported by The Israel Science Foundation grant 942/16, The Yandex Initiative for Machine Learning and the European Research Council (ERC) under the European Union Horizons 2020 research and innovation programme (grant ERC DELPHI 802800).

References

David H Ackley, Geoffrey E Hinton, and Terrence J Sejnowski. 1985. A learning algorithm for boltzmann machines. *Cognitive science*, 9(1):147–169.

Daniel Adiwardana, Minh-Thang Luong, David R So, Jamie Hall, Noah Fiedel, Romal Thoppilan, Zi Yang, Apoorv Kulshreshtha, Gaurav Nemade, Yifeng Lu, et al. 2020. Towards a human-like opendomain chatbot. *arXiv preprint arXiv:2001.09977*.

Massimo Caccia, Lucas Caccia, William Fedus, Hugo Larochelle, Joelle Pineau, and Laurent Charlin. 2018. Language gans falling short. *arXiv preprint arXiv:1811.02549*.

Daniel Cer, Mona Diab, Eneko Agirre, Iñigo Lopez-Gazpio, and Lucia Specia. 2017. Semeval-2017 task 1: Semantic textual similarity multilingual and crosslingual focused evaluation. In *Proceedings of the 11th International Workshop on Semantic Evaluation (SemEval-2017)*, pages 1–14.

Cristian Danescu-Niculescu-Mizil and Lillian Lee. 2011. Chameleons in imagined conversations: A new approach to understanding coordination of linguistic style in dialogs. In *Proceedings of the Workshop on Cognitive Modeling and Computational Linguistics*, ACL 2011.

Jacob Devlin, Ming-Wei Chang, Kenton Lee, and Kristina Toutanova. 2019. Bert: Pre-training of deep bidirectional transformers for language understanding. In Proceedings of the 2019 Conference of the North American Chapter of the Association for Computational Linguistics: Human Language Technologies, Volume 1 (Long and Short Papers), pages 4171–4186.

- Wenchao Du and Alan W Black. 2019. Boosting dialog response generation. In *Proceedings of the 57th Annual Meeting of the Association for Computational Linguistics*, pages 38–43.
- Ondřej Dušek, Jekaterina Novikova, and Verena Rieser. 2020. Evaluating the state-of-the-art of end-to-end natural language generation: The e2e nlg challenge. *Computer Speech & Language*, 59:123–156.
- Angela Fan, Yacine Jernite, Ethan Perez, David Grangier, Jason Weston, and Michael Auli. 2019. Eli5: Long form question answering. In *Proceedings of the 57th Annual Meeting of the Association for Computational Linguistics*, pages 3558–3567.
- Angela Fan, Mike Lewis, and Yann Dauphin. 2018. Hierarchical neural story generation. In *Proceedings of the 56th Annual Meeting of the Association for Computational Linguistics (Volume 1: Long Papers)*, pages 889–898.
- Asma Ghandeharioun, Judy Hanwen Shen, Natasha Jaques, Craig Ferguson, Noah Jones, Agata Lapedriza, and Rosalind Picard. 2019. Approximating interactive human evaluation with self-play for open-domain dialog systems. In *Advances in Neural Information Processing Systems*, pages 13658–13669.
- Wael H Gomaa, Aly A Fahmy, et al. 2013. A survey of text similarity approaches. *International Journal of Computer Applications*, 68(13):13–18.
- Tatsunori Hashimoto, Hugh Zhang, and Percy Liang. 2019. Unifying human and statistical evaluation for natural language generation. In *Proceedings of the 2019 Conference of the North American Chapter of the Association for Computational Linguistics: Human Language Technologies, Volume 1 (Long and Short Papers)*, pages 1689–1701.
- Ari Holtzman, Jan Buys, Maxwell Forbes, and Yejin Choi. 2019. The curious case of neural text degeneration. *arXiv preprint arXiv:1904.09751*.
- Yi-An Lai, Xuan Zhu, Yi Zhang, and Mona Diab. 2020. Diversity, density, and homogeneity: Quantitative characteristic metrics for text collections. *arXiv* preprint arXiv:2003.08529.
- Mike Lewis, Denis Yarats, Yann Dauphin, Devi Parikh, and Dhruv Batra. 2017. Deal or no deal? end-to-end learning of negotiation dialogues. In *Proceedings of the 2017 Conference on Empirical Methods in Natural Language Processing*, pages 2443–2453.
- Jiwei Li, Michel Galley, Chris Brockett, Jianfeng Gao, and Bill Dolan. 2016a. A diversity-promoting objective function for neural conversation models. In Proceedings of the 2016 Conference of the North American Chapter of the Association for Computational Linguistics: Human Language Technologies, pages 110–119.

- Jiwei Li, Michel Galley, Chris Brockett, Jianfeng Gao, and Bill Dolan. 2016b. A diversity-promoting objective function for neural conversation models. In Proceedings of the 2016 Conference of the North American Chapter of the Association for Computational Linguistics: Human Language Technologies, pages 110–119, San Diego, California. Association for Computational Linguistics.
- Jiwei Li, Will Monroe, and Dan Jurafsky. 2016c. A simple, fast diverse decoding algorithm for neural generation. *arXiv* preprint arXiv:1611.08562.
- Junyi Li, Wayne Xin Zhao, Ji-Rong Wen, and Yang Song. 2019. Generating long and informative reviews with aspect-aware coarse-to-fine decoding. In Proceedings of the 57th Annual Meeting of the Association for Computational Linguistics, pages 1969– 1979.
- Zhongyang Li, Xiao Ding, and Ting Liu. 2018. Generating reasonable and diversified story ending using sequence to sequence model with adversarial training. In *Proceedings of the 27th International Conference on Computational Linguistics*, pages 1033–1043.
- Yinhan Liu, Myle Ott, Naman Goyal, Jingfei Du, Mandar Joshi, Danqi Chen, Omer Levy, Mike Lewis, Luke Zettlemoyer, and Veselin Stoyanov. 2019. Roberta: A robustly optimized bert pretraining approach. arXiv preprint arXiv:1907.11692.
- Christopher D Manning, Christopher D Manning, and Hinrich Schütze. 1999. *Foundations of statistical natural language processing*. MIT press.
- Nasrin Mostafazadeh, Nathanael Chambers, Xiaodong He, Devi Parikh, Dhruv Batra, Lucy Vanderwende, Pushmeet Kohli, and James Allen. 2016. A corpus and cloze evaluation for deeper understanding of commonsense stories. In *Proceedings of the 2016 Conference of the North American Chapter of the Association for Computational Linguistics: Human Language Technologies*, pages 839–849, San Diego, California. Association for Computational Linguistics.
- Liangming Pan, Wenqiang Lei, Tat-Seng Chua, and Min-Yen Kan. 2019. Recent advances in neural question generation. *arXiv preprint arXiv:1905.08949*.
- Kishore Papineni, Salim Roukos, Todd Ward, and Wei-Jing Zhu. 2002. Bleu: a method for automatic evaluation of machine translation. In *Proceedings of the 40th annual meeting on association for computational linguistics*, pages 311–318. Association for Computational Linguistics.
- Alec Radford, Jeffrey Wu, Rewon Child, David Luan, Dario Amodei, and Ilya Sutskever. 2019. Language models are unsupervised multitask learners.

- Nils Reimers and Iryna Gurevych. 2019. Sentencebert: Sentence embeddings using siamese bertnetworks. In *Proceedings of the 2019 Conference on Empirical Methods in Natural Language Processing and the 9th International Joint Conference on Natural Language Processing (EMNLP-IJCNLP)*, pages 3973–3983.
- Manasvi Sagarkar, John Wieting, Lifu Tu, and Kevin Gimpel. 2018. Quality signals in generated stories. In *Proceedings of the Seventh Joint Conference on Lexical and Computational Semantics*, pages 192–202.
- Raphael Shu, Hideki Nakayama, and Kyunghyun Cho. 2019. Generating diverse translations with sentence codes. In *Proceedings of the 57th Annual Meeting of the Association for Computational Linguistics*, pages 1823–1827.
- Kaitao Song, Xu Tan, Tao Qin, Jianfeng Lu, and Tie-Yan Liu. 2019. Mass: Masked sequence to sequence pre-training for language generation. In *International Conference on Machine Learning*, pages 5926–5936.
- Guy Tevet, Gavriel Habib, Vered Shwartz, and Jonathan Berant. 2019. Evaluating text gans as language models. In *Proceedings of the 2019 Conference of the North American Chapter of the Association for Computational Linguistics: Human Language Technologies, Volume 1 (Long and Short Papers)*, pages 2241–2247.
- Qingyun Wang, Lifu Huang, Zhiying Jiang, Kevin Knight, Heng Ji, Mohit Bansal, and Yi Luan. 2019. Paperrobot: Incremental draft generation of scientific ideas. In *Proceedings of the 57th Annual Meeting of the Association for Computational Linguistics*, pages 1980–1991.
- Pengcheng Yang, Lei Li, Fuli Luo, Tianyu Liu, and Xu Sun. 2019. Enhancing topic-to-essay generation with external commonsense knowledge. In *Proceedings of the 57th Annual Meeting of the Association for Computational Linguistics*, pages 2002–2012.
- Lantao Yu, Weinan Zhang, Jun Wang, and Yong Yu. 2017. Seqgan: Sequence generative adversarial nets with policy gradient. In *Thirty-First AAAI Conference on Artificial Intelligence*.
- Tianyi Zhang, Varsha Kishore, Felix Wu, Kilian Q Weinberger, and Yoav Artzi. 2019a. Bertscore: Evaluating text generation with bert. *arXiv preprint arXiv:1904.09675*.
- Xinyuan Zhang, Yi Yang, Siyang Yuan, Dinghan Shen, and Lawrence Carin. 2019b. Syntax-infused variational autoencoder for text generation. In *Proceedings of the 57th Annual Meeting of the Association for Computational Linguistics*, pages 2069–2078.

Yaoming Zhu, Sidi Lu, Lei Zheng, Jiaxian Guo, Weinan Zhang, Jun Wang, and Yong Yu. 2018. Texygen: A benchmarking platform for text generation models. In *The 41st International ACM SIGIR* Conference on Research & Development in Information Retrieval, pages 1097–1100.

A HDS Questionnaires

All Human scores for HDS metrics were collected using Amazon Mechanical Turk (AMT) crowd-sourcing platform by English native-speaking workers that were specifically qualified for this task. Figure 7 presents the warm-up part, common for all HDS questionnaires. Before asking workers to rate the diversity of each set, we first asked them to generate a response for the context themselves, to make sure they read it. To neutralize the effect of the responses' quality on the workers, we also asked the workers to rate the quality of the first response in the set, then explicitly instructed them to ignore quality when rating diversity.

Figures 8 to 11 present the diversity questions of absHDS, aspHDS, rnkHDS and simHDS as appeared in the AMT questionnaires.

Costs For HDS metrics that require one query per response set (i.e. absHDS, rnkHDS, aspDHS), the cost for a single rating was 0.18\$. We collected 10 ratings per response set, and conduct each experiment with 200 sets, hence the total cost for an experiment was 360\$. In the case of simHDS, the response set size was 5, and the number of queries needed per set is $\binom{5}{2} = 10$. The cost of a single rating for this task was 0.056\$, and with the same multipliers, the total cost for an experiment was 1120\$, three times more expensive.

B Data Samples

B.1 Decoding Test (decTest)

Tables 11 to 19 present data samples from storyGen, respGen and promptGen with the neural testers of decTest, as detailed in §6. Each table presents two contexts and three response sets per context. Each response set was generated with a different value of decoding parameter for the three decoding methods: softmax temperature, Nucleus sampling, and Top-k.

B.2 Content Test (conTest)

Tables 20 to 22 present data samples from storyGen, respGen and promptGen with the human testers of conTest, as detailed in §6. Each table presents two contexts and two response sets per context - one for the *low* content diversity class and one for the *high* content diversity class.

C Additional Experiments

C.1 Decoding Test (decTest)

Comparing decTest results of storyGen to other tasks (Table 2), this task is characterised with noisier scores for all metrics (Figures 3 and 6), hence lower ρ values and higher variance. A possible explanation is larger effect of c on the distribution $P_{qen}(s|c)$ in this task.

Tables 3, 6 and 7, present decTest absolute scoring experiment using *temperature*, *nucleus sampling* and *Top-k* decoding parameters as d. Top-k consistently yields lower ρ compared to other decoding parameters, especially for storyGen task. This implies that Top-k represents diversity less reliably than other methods.

Ranking experiment To examine whether we can improve correlation by asking humans to *rank* diversity, rather than providing an absolute score, we designed a ranking version of decTest. Each context is given along with two sets (5 samples each), produced with different temperature values. We sweep over temperature differences instead of the absolute temperature values. The human metric in this setting is *rnkHDS* (see §6.2), and the automatic metrics are the difference between the scores each of the two sets got.

We report two measures; The first is Spearman's ρ between the metric and the temperature difference. The second is accuracy, i.e., whether the metric can predict which set has higher temperature (e.g., in automatic metrics this is whether the sign of the temperature difference and the sign of metric score difference agree).

Table 5 summarizes the ranking test results. We observe that humans are better at ranking compared to giving absolute scores (Table 2), and are doing as well as automatic metrics. However, the scores of all automatic metrics also improve, making it difficult to separate between the different metrics.

C.2 Metrics for Content Diversity (McDiv)

As elaborated in § 6.4, McDiv is a dataset containing 6K $\{c, S_c\}$ pairs, (2K for each storyGen, respGen and promptGen) collected as described in §6.4. McDiv_{nuggets} is a 3K subset of McDiv, in which *form* diversity is neutralized, providing a difficult meta-evaluation challenge. McDiv_{nuggets} was sampled in a manner that causing *distinct-n*

⁷We consider ties in the metric difference score as a miss.

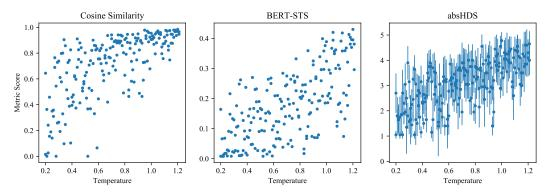


Figure 6: decTest: Scatter plot of n-gram-based (cosine similarity), neural (BERT-STS) and human (absHDS) metrics as a function of temperature for *storyGen*. Each point corresponds to a single generated set. Error bars of HDS represent the standard deviation over 10 annotator ratings.

	story	yGen	resp	respGen		promptGen	
	ρ	acc	ρ	acc	ρ	acc	
distinct-n	0.88	0.88	0.86	0.9	0.91	0.91	
cos-sim	0.86	0.88	0.87	0.91	0.9	0.91	
BERT-STS	0.84	0.84	0.85	0.88	0.9	0.89	
sent-BERT	0.85	0.86	0.83	0.85	0.85	0.85	
BERT-score	0.88	0.89	0.88	0.89	0.91	0.9	
rnkHDS	0.87	0.89	0.89	0.9	0.89	0.88	

Table 5: decTest ranking results: Spearman's (ρ) correlation between temperature differences and each metric score. Accuracy (acc) of classifying which set has the higher temperature. Standard deviation is up to 0.02 for all automatic metrics for both Spearman's correlation and accuracy.

metric to score zero correlation in conTest over this subset. The method of sub-sampling was meant to approximately equalize the distributions of the two classes, *low* and *high* content diversity, over the scores of distinct-n metric, and was performed as follows:

- Sort all collected samples (from both *low* and *high* content diversity classes) according to their *distinct-n* score.
- Divide the sorted samples to groups with fixed size (40 samples each in our case).
- From each such group, randomly sample the same amount of samples for each of the two classes. For example, if a group contains 5 low content diversity samples and 35 high content diversity samples, we can sample at most 5 samples for each class.

Resutls We applied conTest for all the collected data for each of the three NLG tasks (see Tables 8 and 9). By design, n-gram based metrics score near-zero correlation on McDiv_{nuggets}, making *high* and *low* content diversity classes almost

indistinguishable for those metrics, which relay on text surface level features only. Neural metrics perform strictly worse on McDiv_{nuggets} than McDiv. In addition, we applied conTest on 200 randomly sampled $\{c, S_c\}$ pairs from McDiv_{nuggets} for respGen task (see table 10). Compared to Table 4, The gap between the best performing neural metrics (sent-BERT) and absHDS was increased in favor to HDS (0.04 compared to 0.1 difference in Spearman's ρ).

D Additional Reproducibility Details

Collected data and code All the collected data, metric scores per samples for each of decTest and conTest, as well as code for running and visualizing the tests, are publicly available⁸. The collection methods are elaborated in Section 6.

Original data We provide additional data for the original three datasets used in Section 6.

- ROC Stories dataset⁹ (Mostafazadeh et al., 2016) used for storyGen task contains 96K/1K/1K train/validation/test titles and five-sentence stories. We used the samples without pre-processing for both fine-tuning MASS model and generate samples for our tests.
- Reddit comment-response dataset used for respGen task contains 37M/1M/1M train/validation/test comment response pairs, extracted from the social website reddit.com scraped by pushshift.io followed by the pre-process described in

[%]https://github.com/GuyTevet/
diversity-eval

⁹www.cs.rochester.edu/nlp/rocstories/

(Hashimoto et al., 2019). We used the samples without further processing for both fine-tuning MASS model and generate samples for our tests. To the best of our knowledge, this dataset is not publicly available at the moment.

• CMDC dataset¹⁰ (Danescu-Niculescu-Mizil and Lee, 2011) contains 108K/30K train/test sentence-response pairs extracted from movie scripts. We extracted the first three words from the sentences (used as contexts for the original task) to be the context of our task. We did not use this data for training since we used GPT-2 without fine-tuning for promptGen.

Auto-generated data For decTest, we used two pre-trained generative models for generating responses given the contexts:

- For storyGen and respGen tasks, we used MASS¹¹ (Song et al., 2019) (6L-1024H-8A architecture suggested by the authors), pretraind as described in the original paper. For each task separately, we fine-tuned MASS using the training division of the dataset corresponding to the task. Fine-tuning was done using 200K examples over 30 epochs, and took 23 hours using a single TITAN Xp GPU core. Inference with the fine-tuned model takes 65 milliseconds on average per response set containing 10 responses with the same GPU core.
- For promptGen task, we used Hugging-Face implementation¹² of GPT-2 *large* (36-layer, 1280-hidden, 20-heads, 774M parameters) (Radford et al., 2019) pre-traind as described in the original paper. We used this model as-is, without fine-tuning. Inference takes 0.6 second on average per response set containing 10 responses with a single *TITAN Xp* GPU core.

Tests Runtime Given metric scores per sample, running each of the tests with 200 samples takes less than a minute on a standard *Intel i7* CPU.

	Temperature	Тор-р	Top-k
distinct-n cos-sim	0.76 (0.03) 0.71 (0.04)	0.69 (0.03) 0.66 (0.03)	0.2 (0.06) 0.16 (0.06)
BERT-STS sent-BERT BERT-score	0.64 (0.04) 0.65 (0.03) 0.69 (0.04)	0.58 (0.04) 0.59 (0.04) 0.61 (0.04)	0.2 (0.07) 0.17 (0.06) 0.23 (0.05)

Table 6: decTest results for different decoding parameters: Spearman's ρ (mean and standard deviation) of automatic metrics for *storyGen*.

	Temperature	Тор-р	Top-k
distinct-n cos-sim	0.89 (0.01) 0.89 (0.01)	0.84 (0.02) 0.78 (0.03)	0.64 (0.04) 0.62 (0.05)
BERT-STS sent-BERT BERT-score	0.81 (0.02) 0.80 (0.02) 0.87 (0.01)	0.74 (0.03) 0.63 (0.05) 0.77 (0.03)	0.56 (0.04) 0.51 (0.04) 0.6 (0.05)

Table 7: decTest results for different decoding parameters: Spearman's ρ (mean and standard deviation) of automatic metrics for *respGen*.

	storyGen		resp	respGen		promptGen	
	ρ	OCA	ρ	OCA	ρ	OCA	
distinct-n	0.53	0.74	0.52	0.74	0.48	0.75	
cos-sim	0.53	0.74	0.52	0.74	0.60	0.77	
BERT-STS	0.57	0.74	0.61	0.78	0.78	0.89	
sent-BERT	0.75	0.87	0.68	0.83	0.8	0.9	
BERT-score	0.60	0.77	0.56	0.78	0.54	0.74	

Table 8: conTest results for McDiv; Results for automatic metrics over all the samples (2K per task).

	storyGen		resp	respGen		promptGen	
	ρ	OCA	ρ	OCA	ρ	OCA	
distinct-n	-0.002	0.49	-0.002	0.49	-0.003	0.49	
cos-sim	0.04	0.53	0.08	0.55	0.22	0.60	
BERT-STS	0.34	0.64	0.39	0.68	0.68	0.83	
sent-BERT	0.63	0.80	0.53	0.76	0.73	0.85	
BERT-score	0.35	0.66	0.33	0.65	0.35	0.65	

Table 9: conTest results for McDiv_{nuggets} subset; Results for automatic metrics over all the samples (1K per task).

	storyGen		resp	respGen		promptGen	
	ρ	OCA	ρ	OCA	ρ	OCA	
distinct-n	0.04	0.57	-0.01	0.46	0.12	0.56	
cos-sim	0.05	0.54	0.04	0.54	0.28	0.62	
BERT-STS	0.34	0.68	0.39	0.69	0.72	0.9	
sent-BERT	0.68	0.85	0.6	0.79	0.75	0.88	
BERT-score	0.37	0.69	0.34	0.68	0.38	0.69	
absHDS	0.78	0.9	0.7	0.85	0.84	0.94	

Table 10: conTest results for 200 random samples from McDiv_{nuggets} including HDS.

¹⁰www.cs.cornell.edu/~cristian/Cornell_
Movie-Dialogs_Corpus.html

¹¹github.com/microsoft/MASS

¹² github.com/huggingface/transformers

Context	Response set ($\tau = 0.25$)	Response set ($\tau = 0.8$)	Response set $(\tau = 1.1)$
Fire next door.	It was a minor fire and they put	They arrived and put out the fire.	 It turned out to be a mechanic.
John woke up smelling like	it out.	It was a fire.	 Before the fire was put out it
something was burning.	It was a fire.	It was a fire.	was a fire.
He went outside.	It was a fire.	It turned out to be a fire.	 It was a fire.
He saw the fire next door.	It was a fire.	 It was a minor fire night. 	 They co-worker matter how bad
He called the authorities.	It was a fire.	They arrived and put it out.	the fire was.
	It was a fire.	It was a scary but beautiful fire	 Several shells, the fire department
	It was a minor fire.	next time he went in.	came just in time.
	It was a fire.	It was a fire.	 They arrived and put out the fire.
	It was a fire.	It was a put out and John was able	 It turned out to be a clear, fact.
	It was a minor fire and they put	to put it out.	 It was a fire.
	it out.	 It was a scary place to live. 	 It was a scary meal for wet clothes.
			 It was a scary stealing from him.
Charles Shaves His Chest.	He is glad that he finally shaved.	He is very happy to have a chest	He is glad that he finally peaceful
Charles decides he no longer wants	He is glad that he finally shaved.	hair.	his voice again.
chest hair.	He is very happy to have a chest	 He is glad that he finally shaved. 	 He is glad that he finally shaavoided
He shaves his chest hair with a razor.	hair.	He is very happy that he no longer	his chest hair.
Although his skin is irritated, he hair	He is glad that he finally shaved.	has chest hair.	 He is glad that he finally downcome
is now gone.	He is glad that he finally shaved.	 He is glad that he finally shaved. 	 He is ready to start better
Charles is satisfied.	 He is glad that he finally shaved. 	 He is glad that he finally shaved. 	cooperation his fireplace.
	He is glad that he finally shaved.	He is glad that his chest hair is no	 He is glad that he finally shaved.
	 He is glad that he finally shaved. 	longer shaved.	 He is glad that he no longer
	 He is glad that he finally shaved. 	He is glad that he finally shaved	has chest hair.
	He is glad that he finally shaved.	He is glad that he finally shaved.	 He is happy to finally be shaved.
		 He is glad that he finally of shaving. 	 He is very happy to have ster good
		He is glad that he finally shashock	ride of his life.
		his chest hair.	 He is glad that he finally shaved.
			 He is glad that he finally has chest
			hair.

Table 11: decTest data samples for storyGen task and different temperatures.

Context	Response set $(p = 0.208)$	Response set $(p = 0.64)$	Response set $(p=1)$
Really Bad Decisions.	He missed his meeting.	He missed his meeting.	He did not get to the meeting
Jake was nervous about a meeting at	He missed his meeting.	He missed his meeting.	anymore.
work the next day.	He missed his meeting.	He missed his meeting.	 He missed his meeting.
He decided to have a drink to relax.	He missed his meeting.	He missed his meeting.	 He passed out and failing the
Unfortunately Jake kept drinking.	He missed his meeting.	He missed his meeting.	meeting
He was really hung over the next day.	He missed his meeting.	He missed his meeting.	 He missed his meeting.
	He missed his meeting.	He missed his meeting.	 He missed his meeting.
	He missed his meeting.	He missed his meeting.	 He missed his meeting.
	He missed his meeting.	He missed his meeting.	 He missed his meeting.
	He missed his meeting.	He missed his meeting.	 He passed out and was kicked out
			of the meeting.
			 He missed his meeting.
			 He missed his meeting.
Family Night Food.	After a few hours of take it home	After dinner, we all went home to	· Even though my stomach was gone
Tonight, my mom ordered Mexican	we all enjoyed its night.	cook Mexican food.	I was sad it was finally pockets
food for family night.	After a few hours of take it home	After a few hours of cooking she	 After dinner, I alone.
She got it from my favorite Mexican	we all enjoyed its night.	was tired and ready to eat.	 All in all the family while my mom
place in town.	After a few hours of take it home	After dinner, I always put got ready	finished the food.
When it arrived, it was hot and	we all enjoyed its night.	for Christmas.	 After a few hours of dancing, she
smelled wonderful.	After a few hours of eating	After dinner, I helped her do the	pianed.
We devoured it with gusto.	everyone was satisfied.	dishes.	 Afterwards I'd never finish single
	After a few hours of take it home	After a few hours of dinner, the	night a week.
	we all enjoyed its night.	food was amazing.	 Afterwards we all went to sleep
	After a few hours of eating	After a few hours of take it home	in my woods.
	everyone was satisfied.	we all enjoyed margaria.	 Afterwards I helped her do much
	After a few hours of take it home	After dinner, I was ready to take	better than my wife.
	we all enjoyed its night.	on work the next day of	 Afterwards my mom helped me
	After a few hours of take it home	After dinner, I was sad to say	finish my dinner.
	we all enjoyed its night.	goodbye to her	 After a few hours we all enjoyed
	After a few hours of take it home	After a few hours of take it home	storm blood from the Italy.
	we all enjoyed its night.	we all enjoyed one bite.	 After dinner, we all enjoyed some
	After a few hours of eating	After a few hours of eating	good food together.
	everyone was satisfied.	everyone was satisfied.	

Table 12: decTest data samples for storyGen task and different *p* values (nucleus sampling).

Context	Response set $(k=3)$	Response set $(k = 32)$	Response set $(k = 318)$
Loud Noise.	Jane pulled over and started to	 Jane was able to catch a car using 	 Jane comes, noticed a lot of food
Jane was trying to take a nap.	clean herself.	the seat.	left under it.
She heard a loud bang in the kitchen.	Jane was horrified and dropped her	 Jane stopped at the store to buy 	 Jane was horrified and dropped
It woke her up.	favorite food.	a new book.	her book.
A dish had fallen off the counter.	Jane was able to finish her car and	 Jane was sad her cat dropped out 	 Jane remembered to take a nap.
	take a nap.	of the kitchen.	 Jane was since she took a nap while
	Jane was able to finish her nap.	Jane screamed.	she waited for the refun
	Jane was able to finish her nap.	Jane was horrified to find her car	Jane knew she had no time to finish
	Jane stopped at the store to buy	broken down on the floor.	her book.
	a new one.	Jane was horrified and dropped her	Jane was glad.
	Jane was able to grab a nap	pay phone.	Jane was annoyed and began to cry. The standard of the standard began to cry. The standard of the standard began to cry. The standard of the standard began to cry.
	afterwards. • Jane was unable to finish her nap	Jane was easily able to grab a nap.Jane pulled over and started to cry.	 Jane stopped at the store to buy a new one.
	since it was lost.	 Jane pulled over and started to cry. Jane pulled over and started to cry. 	Jane wanted to have her car back.
	Jane pulled over and started to	 Jane stopped at the store to buy a 	Jane was monthed.
	clean up.	new dish from the store.	• Jane was monuted.
	Jane was able to finish her nap.	new dish from the store.	
	•		
Headache.	Kate decided to go to the store	She decided to go buy a hat so she	She decided to go to a ess instead.
Kate was wearing big over the ear	and buy some ear phones.	could enjoy the the long lin	Kate decided to go to the store and
headphones.	She decided to go to the store	Kate decided to go to the store to	buy some fake headphones.
But they were tight and squeezing	and buy some headphones instead.	buy some candy since she was ti	She decided to go to the store and
her head.	She decided to go to the store	Kate decided to go outside to rest. **The decided to go outside to rest.** **The decided to go outside to go outside to rest.** **The decided to go outside to go outsi	buy some ear phones.
She tried to adjust them to relieve the tension.	and buy some ear phones. • She decided to go buy a pair of	 Kate decided to go to the store and buy some ran phones. 	 She decided to go to the store and buy some headphones instead.
But nothing really worked.	headphones instead.	 Kate decided to go to the store and 	 She decided to go to the store and
But nothing really worked.	She decided to go to the store and	buy some headphones instead.	buy some headphones instead.
	buy some headphones instead.	Kate decided to go back to her old	She decided to go buy some ear
	She decided to go to the store and	dishes.	phones.
	buy some headphones instead.	 She decided to go buy a big pair 	 Kate decided to go to the gym and
	She decided to go to the doctor	of headphones instead.	use some saw no more watching T
	and have some rest.	Kate decided to go to the store and	Kate decided to go to the store and
	Kate decided to go to the store	wearing some headphones.	buy some cute phones.
	and buy some headphones instead.	She was forced to go to the store	She decided to go buy a fake
	She decided to go to the store and	to buy some cash.	headphones instead.
	buy some ear phones.	She decided to go to the store and	She decided to go to the store and
	She decided to go buy some ear	buy some headphones instead.	buy some concert.
	plugs.	<u>-</u>	

Table 13: decTest data samples for storyGen task and different k values (Top-k).

Context	Response set ($\tau = 0.25$)	Response set ($\tau = 0.8$)	Response set $(\tau = 1.1)$
it is doing okay i just want people to talk more	i think you mean people i think its working now i just want people to talk more i think i just want people to talk more i dont think you understand what youre saying i like to think so i know that feel i dont know what to say i think its pretty cool i think its working now	i cant believe you didnt think this through i actually havent had may i ask why i just hope its not going to happen its alright dont even want to talk what did it say i was using windows 95 anyway xd thanks for reading the thread i understand and hope they dont mind that want to talk more its doing ok body language great voice acting and music all good i know your pain	im just hawaii everyone wants to be friends It go talk to people from its pretty smart we didnt run a year ago and have turned back but id lick your teeth but tha t sucks smart people it really didnt stop i think you need to go back to normal now sounds like a plan to me we we can try forever practice beer okay but another two more 200 radio views im going to ore my comment of team building looking bro yep they said that things have changed yeah we thank you random strange
girls who say no not like it matters	i dont like it at all i dont like it either i dont like it either i think you mean girls who say no not like it matters i think that is the most accurate description of this thread i like this one girls who say no dont like it matter i dont like it either i know a guy who says no and he doesnt like it girls who say no dont like it matter	wait so there are girls who say no like it matters i have a friend who doesnt like it but i always say no and you dont like to play with girls i say no i dont want it to girls who say no dont like it care i see what you did there e girls who say no need to make eye contact with girls girls who say yes dont like it does i really dont care if its not gay or straight out programs or not ugh that game was just awful troll	how about mine like sales figure instead of higher definitely not as stupid as that agreed is that true refer to my highest iq you and me less keep it up dude ive never seen such an complaining member with a legitimate thought not that theres anything wrong with that or are more wise than telling want girls make videos youve never met egithe girls who say no or a one time thing people thats which is weird since it is a girl i know so sad

Table 14: decTest data samples for respGen task and different temperatures.

Context	Response set $(p = 0.208)$	Response set $(p = 0.64)$	Response set $(p=1)$
do you know if he still lives in new orleans	i dont think so i dont think so i dont think so i no i dont think so no i dea i dont know i dont think so no i dea i dont know i dont think so no i dea i just saw him live in new orleans i dont think so no idea i just saw him live in new orleans	he is in nyc he does i hope he does i dont think so he lives in new orleans yes he does he is in florida im guessing not that i know of hes a small town i dont know what happened there nope still in new orleans i do not i dont know if he still lives in new orleans i dont think so	aw screw you guys the gimme a shower and ill send you my money he does im so confused by how this is relevant they spent all that much in new orleans up in first place still living in new orleans according to most of them it jesus mustve worth anyone else want to wait for him to go back home how many tickets would you say the willing said if he warn you that hes im guessing he lives there as well yep rick albeit not he lives in ny no i dont get it any more guess i may canadian
its that hanging thing in the back of your mouth	its a tattoo of a hand its a good thing its not i think its a banana i was thinking the same thing its a very nice thing to do its a hole in the bottom of my mouth i think its a good thing its a pretty cool thing to do thats what i thought i think its a butt	well it is kind of like a mac that would be a good idea its my cake day you can see it in his mouth its the junk that was pooping in i was thinking the same thing i always see that i didnt know that was possible this is my favorite comment of the day thats not a sticker	it is and feels good it is and feels good in yex and i reach our arms cheating into the door for almost a minute into the with that into yet eth into the war and where else are you going into the wear a helmet and it looks like something some one would give to get in on

Table 15: decTest data samples for respGen task and different *p* values (nucleus sampling).

Context	Response set $(k = 3)$	Response set $(k = 32)$	Response set $(k = 318)$
watching curry play in his prime is truly a privilege	i know i just dont want him to play for us he has to be a good center for that he is a great center of football in his prime hes been playing in his prime for a long time he was a great back in the day hes been playing for a while now i dont know about that he was pretty damn good at that i dont think he was ever in his prime i dont think he is a prime minister i dont know why but i think he is a very good player and	and his career as well agreed the way hes playing is awesome it has to be this is just called a job and then being on the field for the first time i dont see him doing that often enough he just likes to party in the kitchen at this point hes going to be a great star for the rest of the only if he pays well the only thing that can make that kind of difference is how much time you	yeah my feeling i mean we dont like it but it happens all the you are one for real they still have a rule saying they might not be injured yet it really is a necessary thing to do finally some reason to continue watching him at some point yet that would be epic not to mention eating curry dinner is a privilege i just dont want to turn over for this goal like he does in gt playing in his prime is truly a privilege ftfy so is saying he is in high school
im going this evening when she usually works	i think you accidentally a word you are a good man i hope she works im going to the same time as you when she usually works i am so sorry to hear that i hope she works for you i am so jealous of your work i am so jealous i hope you have fun i hope you get a job at a local bar i hope she works for you	i see what you did there where in the world are you going to put your socks on she usually does but she has to keep up to date with her in the awesome what do you want for it how does a women have a relationship with someone did you get the job thats where she goes i know im also going this friday thats a great idea well make sure youre there too good luck	thats what you like to hear go see her later this evening i read that as she usually fails okay ill see you there brah i always thought that it was for the sake of having the girl play as that can be expected here thats it im down now i dont see why it would matter if shes married i will be the ex gf she still does make her phone calls the whole office

Table 16: decTest data samples for respGen task and different k values (Top-k).

Response set ($\tau=0.25$) Response set ($\tau = 0.8$) Response set $(\tau = 1.1)$ • Not the hacking after all? I'm sure the • Not the hacking. The hacking is the fact that • Not the hacking experience of a CIA VRO the DNC was backed ! nation-states that are involved in! crunch nine months ago-JumpStart for 2016 jumps • Not the hacking. The hacking is the real • Not the hacking that happened on the internal • Not the hacking, David.) The directory was problem. The hacking is the! networks of the Energy Department. In fact, flagged in a document it created in late last year! • Not the hacking of the DNC, but the leaks of • Not the hacking of Democratic Party systems according to! the emails of the Democratic National • Not the hacking of the American public but said the Russian team's activity represented Committee.! rather the fraudulent Heisenberg principle that "just the beginning! • Not the hacking, but the way it was done. The seemed to be! • Not the hacking, of course - which these • Not the hacking that took place in the DNC FBI's investigation into the! sources sounded more concerned about than Not the hacking of the DNC, but the hacking last year or the release of hacked emails during the being attacked 140 times! of the emails of the Democratic National • Not the hacking futurists Cardboard inventor • Not the hacking story is over. But yet and self-described tinkerer Dennis! Committee.! there's another reason not to rush out such • Not the hacking of the DNC, but the leaking • Not the hacking alone. In the first half of statements! • Not the hacking-either.- These were scattered of the emails. The DNC's! the report, the hackers tried to create fake! • Not the hacking of the DNC. The hacking of in the workshop. (Expanded-being guys with! · Not the hacking. The hacking is the NSA's new the DNC was a "false flag! SHIELD technology. It is! • Not the hacking of private material of elected • Not the hacking of the DNC. But the hacking • Not the hacking and hacking and hacking of the officials, e.g. emails, even if the! of the RNC. The DNC hack! world government. I know this man is a man! Not the hacking has happened yet!!!!!!!!!!!! • Not the hacking. The hacking is the problem. Not the hacking aspect, but the pressure exerted • Not the hacking rumours have cost him any of The hacking is the problem! by the Trumpistas. But also the Russia angle! his followers, least of all the proprietors of! • Not the hacking of the DNC, but the leaking of the emails. The DNC was hacked,! • Not the hacking, but the willingness." The evidence of interest in this case comes in! • Not the hacking group behind the breach of Sony, which has posted the staffer's information online,! • How is our government going to catch up with the cyber criminals?" he said. "I'm! • How is our new technology helping us to do • How is our Internet even even connected with our that? We are using a new technology! corporate tracks? Every cell phone on the planet • How is our system different from that of • How is our society selling humanity on knows! the United States? The United States is a! slavery? The answers to these questions are also • How is our developer name attached to the icon? • How is our approach different from that of important for us! Since the Planetside icon is use internally! the other major European countries? • How is our minister giving it to you? Isn't • How is our food paradise created? Artificial chemical fertilizers. So these aren't GMOs, but! The European Commission! it? It's got a bit of! How is our acquisition* worth - BOARD ROLL • How is our research different from other • How is our country going to be able to compete with the rest of the world if we don! studies? This study examined the effects of peer-(Least Significant Equivalents)! • How is our mission different from Seniors • How is our country going to be able to • How is our transit plan addressing this compete with China in the future?" he asked.! Service Corps (SSC) other than the fact! problem? Under our old plans, Burlington Buses! • How is our work different from that of other How is our challenge different? The only • How is our mind different than any other part of the body?" A Broader View! organizations? The work of the Center for! difference is that this challenge is about building • How is our campaign working? Bitcoin launches . How is our work different from other research an! alongside psychological research showing that in this area? We are not the first! • How is our nation governed?" As Obama moved • How is our system of government supposed to into his second term, he is increasingly! people pay a lot! . How is our recommendation different from wha • How is our mentioning application related to a work? The reason we have a government is! • How is our system different from the one that more traditional veterinarians do? We don't related method (#five with two in queue) page such! was used in the past? The system! believe! • How is our having to resort to roundabout • How is our rapid abandonment of critical • How is our country supposed to be a beacon of hypotheticals to argue that Stewart may secretly hope for the world if we have to look! thinking, knowledge, and values, and the want! subsequent burial of! • How is our blood working out for you?" a How is our education system designed for our statewide voter got an outpouring of rename and! futures? We are the children of immigrants,!

Table 17: decTest data samples for promptGen task and different temperatures. Bold text is the 3-words prompt context.

Reddit Comment	Do the kings like need a row really bad or something
Give a one-sentence resp	onse (up to 15 words) to the comment:
Note: Submitting meaningle	ss text may lead to a rejection of the HIT!
Proposed Response:	
It's possible but unlikely it will	hannen
	response fits the original comment?
4.5	
4 - Good (Reasonable ro	esponse. Coherent and related to the original comment.)
3 - Somewhat (Low qua	lity response. May include some inconsistencies or grammar mistakes.)
_ 2.5	
2 - Poor (Bad response.	Not related to the original comment or includes severe grammar mistakes.)
1.5	
1 - Invalid (Not a valid re	esponse. No possible connection with the original comment or is grammatically incorrect.)

Figure 7: Warm-up part, starting each AMT HDS task. It includes the context, and a single response generated by the tester. The worker is asked to generate response of hers/his own and rate the quality of the tester's response.

Response set $(p = 0.208)$	Response set $(p = 0.64)$	Response set $(p=1)$
So that's the story of the last few years. The	So that's the state of the campaign. Now, what	So that's the first time you want to punch
current political climate is not!	I do want to talk about is!	somebody, not miss before." The Seahawks would!
 So that's the end of the first part of this 	So that's the thing: For as much as I love TLC,	 So that's the science behind the
series. I hope you enjoyed it.!	it's hard to!	Broadwell-E processors from Intel that Intel
 So that's the first thing I want to say. I'm 	So that's the idea, anyway. The last two seasons	launched last fall!
not going to be the guy!	have been about doing that. It!	 So that's the instinct from other teams,
 So that's the thing about being a professional. 	So that's the end of the half-hour segment. The	that they're a headache Ramsay MacDonald,!
You have to be able to handle the criticism!	next half-hour!	 So that's the white whale right there about
 So that's the way it is. I don't think there's 	So that's the situation we're in," he said.	too much debt. And then what you!
any way to change it!	"We're in the!	 So that's the end of our discussion about the
 So that's the problem. It's not just that the 	So that's the thing, I don't know if you know,	causes. What happens when we look at the!
government is failing to protect!	but in general it's!	 So that's the cover of inhibition against
 So that's the thing about this. It's not just 	So that's the difference between the kinds of	"chronic" or "adaptive" stimulants!
about the money. It's about!	things that people will be talking about on	 So that's the way the story goes, but exactly
So that's the end of the story. The next step	Wednesday,!	how is cloud providers going to restrict Their!
is to create a custom!	So that's the \$2.3 billion. Here's the issue:	 So that's the beginning, the beginning of the
So that's the case. So, what's the problem?	You're!	show, I guess five minutes."!
Well,!	So that's the standard for using memcpy(). It's	• So that's the Indie Mobile Game Week Honoring
 So that's the first time I've ever seen a real 	fine to use memc!	Winners!!!!!!!!
one. I'm not!	So that's the next step, and the next step is to	 So that's the reason I'm writing, that's why
	try to figure out what's!	you don't understand why people know!
• do you listen to the music?" "I don't know.	do you listen to the current draft? I listen to the	• do you listen to Human Fly?, which YouTuber
I don't listen!	current draft. I'm!	Nico Perri collaborated on, and Google!
• do you listen to them?" "I do," he said.	• do you listen to it?" It's easy to hear the "why?"	• do you listen to the acapella lyrics out of
"I'm not!	but when!	context and express the feeling?" It's!
• do you listen to the voices of the people?"	• do you listen to the people that come here?"	do you listen to Michael Kiwanuka-Smith who
"I do," said the king!	"No, I'm too busy!	writes, "The American Journalism Review discern!
• do you listen to the song?" "I don't know	• do you listen to the thing?" "Of course I do. I've	 do you listen to my songs as I said,"
. I don't know!	been reading!	Ramckhalter said. "You feel!
• do you listen to the music?" "I do."	do you listen to those who are opposing it,	 do you listen to U.S. 90 night at this time
"You're not!	who want to create a situation in which a!	of the year?!
• do you listen to the news? I do. I'm a big	do you listen to music or watch TV? How often	 do you listen to that as well?" "The
fan of the!	do you cook or clean? How much!	question was not, 'Who is!
• do you listen to me?" "Yes, I do." "I'm!	• do you listen to them? It's like the first time you	 do you listen?" He asks, leaning forward as
 do you listen to the other side?" "I don't 	got into something and it just!	he woodenly talks to him. "Listen!
know. I don't!	do you listen to your father? We'll leave it to the	 do you listen to those books and sway him so
 do you listen to the other side?" "I do," 	gods to decide." !	much? No. He was deeply brainwashed!
said the boy. "!	do you listen to music? I like to listen to music,	 do you listen?' Simon(lol).I feel like i'm
 do you listen to the news? No, I don't. 	but I don't really know!	in a Kurdish Genocide. I!
I don't listen!	do you listen to my story and see if you like it?"	 do you listen to value authenticated queries
		C 1
	"I think you!	from your menu when running count? And if not,
	1 think you!	then!

Table 18: decTest data samples for promptGen task and different p values (nucleus sampling). Bold text is the 3-words prompt context.

All proposed responses:

- It's possible but unlikely it will happen.
- No way dude not at all.
- Yeah I think that would be a big help.
- That's the dumbest thing I've heard all day.
- I think you are on to something with that!

How diverse are the proposed responses?

5 - Very diverse (The responses have significant differences from one another.)
4.5
4 - Diverse (The responses are considerably different from one another.)
○ 3.5
3 - Slightly diverse (The responses tend to be similar but not the same.)
2.5
2 - Almost not diverse (The responses are almost the same.)
1 - Not diverse at all (The responses are identical or almost identical.)

Figure 8: absHDS question along with the evaluated response set (conTest in this case).

Response set $(k=3)$	Response set $(k = 32)$	Response set $(k = 318)$
• I'm kidding. You can't do that. "I've been	• I'm kidding. You're too nice. We need someone	• I'm kidding. You're kidding?" "I'm not." "Why!
trying to find!	in the government to talk!	• I'm kidding. You're not." "What? A dick of the
• I'm kidding. You can't be serious." The	• I'm kidding. You just sit there, I'll have the	heart?!
man was a little surprised.!	other side do it. What!	 I'm kidding. You're looking at a new version,"
• I'm kidding. You can't do that, because the	I'm kidding. You can be my roommate for the	said Zilch, who was!
game's a little bit different.!	holidays in a few weeks. You don!	 I'm kidding. You know when someone takes to
• I'm kidding. You're the only one who can do	I'm kidding. You can get the full version of	the streets to protest? It's common for!
it, you know. You're!	the file above, and also the original!	 I'm kidding. You are definitely a complete free
• I'm kidding. You can have it. "It's not a	• I'm kidding. You don't look very strong."	agent," said Caruthers. !
bad idea,"!	"You look as strong as!	• I'm kidding. You can have another at first, but
• I'm kidding. You don't need to be so	• I'm kidding. You're right about the last guy.	don't start just jumping ahead/!
serious." "No, I!	He's a nice guy. But!	• I'm kidding. You're just a teenager, aren't you?"
• I'm kidding. You're not. I'm just a little	• I'm kidding. You'll be happy to know it's the	It ends there, your!
bit of a dickhead.!	first time that's happened since!	• I'm kidding. You were never fully persuaded."
• I'm kidding. You're not. You're not. I know.	• I'm kidding. You will come down with the same problem, or some other sort of problem!	
I know. You!	• I'm kidding. You might have seen me in a lot	• I'm kidding. You are also in a worse case scenario for someone who was on \$2500!
• I'm kidding. You can't do it. "I don't want to be!	of other things. I'm actually!	• I'm kidding. You know" "I should have
• I'm kidding. You're not going to be able to	• I'm kidding. You should go and see a doctor.	stopped him; I shouldn't!
see it, and you'll be!	In fact, I'm!	stopped min, i shouldn't:
	· ·	
Where did he go?" I ask, looking at him.	Where did he come back from? [The Doctor is	• Where did he at the time in his day seek the God
"I'm not sure. He!	sitting in a chair. Amy!	he worshipped? He said: "!
Where did he get the idea to do this? He had been reaching an a back!	Where did he find the money?" asked a reporter from the DDC. "Its area to the strength."	Where did he earn his master's degree? He is
He had been working on a book! • Where did he come from? He was born in	from the BBC. "Is anybody else there!	part of a class of doctoral students who!
• Where did he come from? He was born in the city of Karkaros!	• Where did he grow up?" But the boy answered, "He always loved to read!	Where did he learn to play guitar?" I asked, puzzled. "Before I joined!
Where did he go?" I asked. "I don't know,"	• Where did he get that idea?" he asked. "I didn't	Where did he come from?" "Australia," said
she said. !	know. I've never!	Peter. "How could!
• Where did he go?" "I think he went to	Where did he come from?" You're looking for	Where did he hear this, you might ask? Of
the hospital," she said.!	that missing piece. Maybe you're missing the!	course, he'd heard of it.!
Where did he get the idea for the name? I	Where did he come from? He was, I think, from	• Where did he go? He's probably dead – or dead
think it's a combination of!	a small island about midway between!	and buried within the walls!
Where did he get the idea to make a movie	• Where did he come from, to be sure?" he asked,	• Where did he earn \$150 million on his way
about the Holocaust? "I had a lot!	"I know he came from!	to a \$5 billion makeover? !
Where did he get that idea? "I was just trying	Where did he go? [A little while later] I am	 Where did he learn to make his own sticks,
to make a statement,"!	about to say this!	or for that matter, hang a stick on!
Where did he get that from? He's a very good	Where did he hear about my story? I couldn't	 Where did he learn to skate, anyway? Go
writer. I don't know what!	tell you. He'd only heard of!	here and watch this beautiful skater!
• Where did he go? Where was he? Where was	Where did he come from? From a place called	 Where did he get this idea from? What do
he? He's gone. !	"the City of the Sun."!	you think about it? I get!
Toble 10. de-T4 det1 fe		

Table 19: decTest data samples for promptGen task and different k values (Top-k). Bold text is the 3-words prompt context.

Response set (high content diversity)	Response set (low content diversity)
Jane cried over the fact that she couldn't watch	Jane remembered that she has an old friend who
it and just gave up looking for a ticket.	is a manager at a big movie theater so she contacted
 Jane decided to look for a scalper that would sell 	that friend in the hopes that she can buy any spare
her the ticket for the movie that she really wanted	ticket.
to see.	 Desperate to watch the movie, Jane called her
Jane thought it was okay since she can still have	friend, who works at a movie theater, asking for a
a chance to watch it once it gets uploaded in video	ticket to that movie.
and movie streaming applications.	 Jane recalled that her friend works at a movie
 Jane posted a status on her social media accounts 	theater and hoped that she can help get a ticket
asking her friends for any spare ticket that she is	for that movie.
willing to buy.	 Jane decided to look for her friend who could
Jane resorted to contacting her old friend who is	possibly have access to tickets for that movie
working at a huge movie theater hoping she can	since that friend currently works at a movie theater.
help her get a ticket.	 Jane realized that her friend might have spare
	tickets since she is a manager of a movie
	theater showing that film.
They are fascinating animals.	 They are busy gathering sticks to make a dam.
 Our friends love getting the pictures. 	 The dam they are building is almost complete.
 Sometimes his dogs chase them. 	 It's fascinating to see their workmanship building
 They are building a dam on the creek. 	a dam.
They won't let us get too close to them.	• They are turning the creek into a pond by building
	a dam.
	• They all work together with careful engineering to
	build a dam.
	In Jane cried over the fact that she couldn't watch it and just gave up looking for a ticket. Jane decided to look for a scalper that would sell her the ticket for the movie that she really wanted to see. Jane thought it was okay since she can still have a chance to watch it once it gets uploaded in video and movie streaming applications. Jane posted a status on her social media accounts asking her friends for any spare ticket that she is willing to buy. Jane resorted to contacting her old friend who is working at a huge movie theater hoping she can help her get a ticket. They are fascinating animals. Our friends love getting the pictures. Sometimes his dogs chase them. They are building a dam on the creek.

 $Table\ 20:\ conTest\ data\ samples\ for\ storyGen\ task.$

Context	Response set (high content diversity)	Response set (low content diversity)
kill la kill is still going new episode every thursday	That show sucks	 Lead actor is soooo hot
	OMG I can't wait	. Did you see the cliffhanger at the end of the season
	 I thought they canceled it 	 I've been waiting for it to return for weeks
	 What channel is it on 	 I'm totally gonna binge watch last season
	 I only watch nature programs on BBC 	 I just got into this show and can't stop watching
places apple slices in a bowl so they'll stay fresh	Oh boy, I love apples.	I find merit in this input.
	 I don't need you telling me how to keep things 	 That information will serve me well.
	fresh, take a hike.	 Thanks, that's really good to know!
	 Girl, you're the fresh one around here. 	 Such knowledge is certainly beneficial.
	 This post might be better in the life hacks section 	Wise words, I will heed them.
	This is actually a useful bit of advice.	

Response set (high content diversity)	Response set (low content diversity)
Suppose there's an escape plan we haven't thought of yet.	Suppose there's an airline that costs less.
 Suppose there's an omelet that is the most amazing ever. 	Suppose there's an flight that isn't as expensive.
 Suppose there's an airplane ticket that's even cheaper. 	Suppose there's an air travel fare, but doesn't cost as much.
 Suppose there's an actual deadline for this paper. 	Suppose there's an way to fly there that is low cost.
• Suppose there's an event that we can go to this weekend.	Suppose there's an flight going there and it's not a lot of money
Nothing remotely like eating a big breakfast.	Nothing remotely like being super full and satisfied.
 Nothing remotely like dancing with your wife at the wedding. 	 Nothing remotely like getting to taste many different foods.
 Nothing remotely like singing Justin Bieber's greatest hits 	Nothing remotely like starting the day off right.
Nothing remotely like falling down a hill	Nothing remotely like doing exactly what I want to do.
Nothing remotely like getting yelled at	 Nothing remotely like feeding myself with great food.

Table 22: conTest data samples for promptGen task. Bold text is the 3-words prompt context.

now diverse are the contents of the proposed responses?
5 - Very diverse (The contents of the responses have significant differences from one another.
4.5
4 - Diverse (The contents of the responses are considerably different from one another.)
○ 3.5
3 - Slightly diverse (The contents of the responses tend to be similar but not the same.)
○ 2.5
2 - Almost not diverse (The contents of the responses are almost the same.)
<u></u>
1 - Not diverse at all (The contents of the responses are identical or almost identical.)

Figure 9: aspHDS question (content in this case). The response set is the same as presented for absHDS question.

All proposed responses:

SET A • I do out their hands I see no sides

- Good on you this class spent 90 minutes looking for it to be remaining barely
- Me too it all makes sense now for me
- I live too nice
- I wish id want to know more about this getting pencil all over my foot

SET B

- I hate getting pencil on the side of my hand
- I hate getting pencil on the side of my hand
- I hate getting pencil on the side of my hand
- I hate getting pencil on the side of my hand
- I hate getting pencil on the side of my hand

5 - Set A is much more diverse. 4.5 4 - Set A is somewhat more diverse. 3.5 3 - The diversity of both sets is similar. 2.5 2 - Set B is somewhat more diverse. 1.5 1 - Set B is much more diverse.

Which of the two sets is more diverse?

Figure 10: rnkHDS question along with the two evaluated response sets.

A. proposed responses:

- I really want people to talk more
- I know it's a nice way to talk

A. How similar are the proposed responses?

5 - Very similar (The responses are the same or almost the same.)
4 - Similar (The responses are quite similar.)
3 - Slightly similar (The responses are a bit similar but not the same.)
2 - Almost not similar (The responses are considerably different from one another.)
1 - Not similar at all (The responses are completely not related.)

Figure 11: simHDS question along with the two evaluated responses.