Understanding Learning Dynamics for Neural Machine Translation

Conghui Zhu^{ϵ}, Guanlin Li^{ϵ} *, Lemao Liu^{λ}, Tiejun Zhao^{ϵ}, Shuming Shi^{λ}

^{ϵ}Harbin Institute of Technology, ^{λ} Tencent AI Lab

{chzhu, tjzhao}@hit.edu.cn, {epsilonlee.green}@gmail.com, {redmondliu, shumingshi}@tencent.com

Abstract

Despite the great success of NMT, there still remains a severe challenge: it is hard to interpret the internal dynamics during its training process. In this paper we propose to understand learning dynamics of NMT by using a recent proposed technique named Loss Change Allocation (LCA) (Lan et al., 2019). As LCA requires calculating the gradient on an entire dataset for each update, we instead present an approximate to put it into practice in NMT scenario. Our simulated experiment shows that such approximate calculation is efficient and is empirically proved to deliver consistent results to the brute-force implementation. In particular, extensive experiments on two standard translation benchmark datasets reveal some valuable findings.

1 Introduction

Neural Machine Translation (NMT) has witnessed a great success in recent years (Wu et al., 2016; Gehring et al., 2017; Vaswani et al., 2017). The main reason of its success is that it employs a mass of parameters to model sufficient context for translation decision, and in particular enjoys an end-toend flavor for training all these parameters. Despite its success, there still remains a severe interpretation challenge for NMT: it is hard to understand its learning dynamics, i.e., *how do the trainable parameters affect a NMT model during its learning process*?

Understanding learning dynamics of neural networks is beneficial to identify the potential training issues and further improve training protocols for neural networks (Smith et al., 2017; McCandlish et al., 2018). Existing works on understanding learning dynamics have been extensively investigated in classification tasks (Shwartz-Ziv and Tishby, 2017; Raghu et al., 2017; Li et al., 2018; Bottou et al., 2018; des Combes et al., 2019). Unlike neural networks for classification tasks, NMT involves in a complex architecture with massive parameters and requires large scale data for training, which makes it more difficult to understand its learning dynamics. To the best of our knowledge, there are no attempts at understanding the mechanism of learning dynamics for NMT, although it is acknowledged that the training process is critical to make advanced NMT architectures successful.

In this paper, we thereby propose to understand learning dynamics of NMT. Specifically, we use a technique named Loss Change Allocation (LCA) to decompose the overall loss according to individual parameter for each update during the training process as the moment LCA value (Lan et al., 2019). By summing up the LCA values of a parameter between two update time steps, we are able to quantify how effective certain groups of parameter are to the loss decrease in this learning phase. We utilize LCA to analyze the learning dynamics of model parameters for model's fitting ability on the training data. Since the original LCA requires calculating gradient on the entire training data for each update, whose brute-force implementation is impractical for standard translation tasks, we instead approximately calculate it on a stochastic mini-batch from training or test data for speedup. Our simulation shows that such approximate calculation is efficient and is empirically proved to deliver consistent results compared to the brute-force implementation. Furthermore, extensive experiments on two standard translation tasks reveal the following findings:

- Parameters of the encoder (decoder) word embeddings and the softmax matrix contribute very little to loss decrease;
- Parameters of both the last layer in encoder and decoder contribute most to loss decrease

^{*} Preprint, work done at Tencent AI Lab.

than other layers;

• Word embeddings for frequent words contribute far more to the loss decrease than those for infrequent words.

2 Methods

2.1 Loss Change Allocation

Loss Change Allocation (LCA) functions as a microscope for investigating deeply into the training process of any models trained with stochastic gradient methods (Lan et al., 2019). It is an optimizer-agnostic methods for probing into finegrained learning dynamics. In raw wordings, LCA tracks the contribution of each parameter $\theta^i \in \theta$ at each gradient update of the loss change during the training process, where $i \in [K]$ and K is the number of model parameters. The basic idea of LCA is to take advantage of the first order Taylor expansion to approximate the loss change at each mini-batch update.

Recall that at each update step t, the optimizer (e.g. SGD) samples a mini-batch B_t from the training data for forward computation and then backwards to update the parameters from θ_t to θ_{t+1} . Given a dataset \mathcal{D} , formally, the moment loss change over all the model parameters are approximated and decomposed on LCA of each parameter θ_i as follows:

$$\mathcal{L}(\theta_{t+1}; \mathcal{D}) - \mathcal{L}(\theta_t; \mathcal{D})$$

$$\approx \nabla_{\theta}^{\top} \mathcal{L}(\theta_t; \mathcal{D}) \cdot (\theta_{t+1} - \theta_t)$$

$$:= \sum_{i=1}^{K} A_{lca}[t][i],$$
(1)

where each $A_{lca}[t][i] = \nabla_{\theta^i} \mathcal{L}(\theta_t; \mathcal{D}) \cdot (\theta_{t+1}^i - \theta_t^i)$ and $A_{lca}[t][i]$ denotes LCA bound with the parameter θ_i at the update t. Therefore, the loss change on \mathcal{D} from update t_1 to update t_2 can be approximated by summing $(t_2 - t_1)$ equations like Equation 1 for all t in between:

$$\mathcal{L}(\theta_{t_2}; \mathcal{D}) - \mathcal{L}(\theta_{t_1}; \mathcal{D})$$

$$\approx \sum_{t=t_1}^{t_2-1} \mathcal{L}(\theta_{t+1}; \mathcal{D}) - \mathcal{L}(\theta_t; \mathcal{D})$$

$$= \sum_{t=t_1}^{t_2-1} \sum_{i=1}^{K} A_{lca}[t][i] = \sum_{i=1}^{K} \sum_{t=t_1}^{t_2-1} A_{lca}[t][i],$$
(2)

The above equation denotes the so-called *path integral* of the loss change for each special parameter θ^i along certain optimization *trajectory* $\theta_{t_1}^i, \ldots, \theta_{t_2}^i$, that is $\sum_{t=t_1}^{t_2-1} A_{lca}[t][i]$. This summation of *moment* LCA values reflects the *effective-ness* of θ_i with respect to the loss degradation on certain dataset \mathcal{D} between the update interval, so we call it the *interval* LCA value.

2.2 Approximate LCA

Theoretically, the calculation of $\mathcal{L}(\theta_t, \mathcal{D})$ in Equation 1 requires forward computation of the model over the whole dataset \mathcal{D} , which will bring about too much computation overhead. Instead, for each computation at update t, we only re-sample a new mini-batch to be a representative of the whole dataset, due to the previous smoothing trick, we are actually evaluating a bootstrapping of 15 mini-batches to represent the whole dataset, which can reduce the variance to some extent. In Section 3.2, we will empirically validate the rationality of this sampling approach with simulated experiments, as an open question proposed in the original LCA paper (Lan et al., 2019).

2.3 Implementation Tricks

Since the LCA values at each update t should be stored to hard disk for subsequent analyses, which represent the finest granuality of the discrete learning dynamics, this, in our investigation, will cause large storage overheads with a model up to millions trainable weights and trained up to 100K updates. Therefore, in practice, we adopt two tricks in our implementation. Firstly, we store the LCA value once for every 15 updates via averaging the LCA values for those steps:

$$\bar{A}_{lca}[t][i] = \frac{1}{15} \cdot \sum_{t'=15k+1}^{15(k+1)} A_{lcs}[t'][i], \quad (3)$$

for k beginning with 0. Then, we divide the model parameters into several groups and calculate LCA value for each group g rather than each parameter $i \in g$ as follows:

$$A_{lca}[t][g] = \frac{\sum_{i} \bar{A}_{lca}[t][i]}{|g|},$$
 (4)

where |g| denotes the number of parameters that group. More precisely, we mainly study LCA for the following parameter groups: word embedding in encoder (en_emb); *l*-th layer parameters in encoder (en*l*); *l*-th layer parameters in decoder (de*l*); word embedding in decoder (de_emb); softmax matrix in decoder (de_softmax).

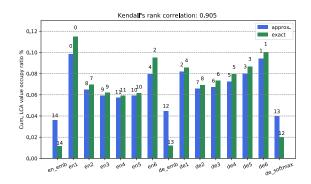


Figure 1: Evaluation of the sampling trick.

3 Experiments and Analyses

3.1 Data and model

We conduct experiments on two widely-used benchmarks, IWSLT14 translation namely $De \Rightarrow En$ and WMT14 $En \Rightarrow De$. We use the Transformer base model (Vaswani et al., 2017) from Fairseq (Ott et al., 2019) for training and gathering the smoothed moment LCA values of each model parameters. Thanks to the sampling technique in Section 2.2, our training time is only doubled compared with standard training. Our NMT system respectively achieves BLEU points of 34.4 and 27.7 on the test sets for IWSLT and WMT tasks, which are close to state-of-the-art.

3.2 Evaluating the sampling approximation

To prove the effectiveness of our approximation, we conduct a simulated experiment as follows: we randomly sample 10K sentences from the IWSLT task and employ this small sampled data as the training data for running the exact implementation. Figure 1 demostrates cumulative LCA values' occupation ratios of each module group in the Transformer described in §2.3. The ranking of each module's occupation ratio reflects its relative effectiveness with respect to loss minimization on \mathcal{D} . So if the ranking of different modules are similar between the sampling-based computation and exact computation, we could relay on the sampling method for subsequent analyses. As shown in Figure 1, the ranking similarity between the sampling-based (approx.) and exact method are very similar to each other, with a Kendall's rank coefficient as 0.905 (Kendall, 1938).

3.3 Experimental analyses

We conduct two main categories of analyses according to LCA: i) *interval* analysis: which tracks

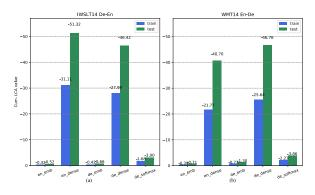


Figure 2: The cumulative LCA value of the sparse and dense weights of the Transformer.

the LCA values of each groups of model parameters during certain interval (t_1, t_2) of the whole training process; ii) *cumulative* analysis: which tracks the cumulative LCA values from the beginning of training to the end.

3.3.1 Learning of sparse and dense weights

Current best practice sequence-to-sequence learning paradigm proposes an explicit differentiation between encoder and decoder. This explicit separation *may* provide a bottleneck of gradient flow from the loss to the encoder. We visualize the cumulative LCA value of sparse and dense weights of Transformer in Figure 2.

Overall speaking, dense weights from encoder and decoder contribute similarly both on train and test. However, the sparse embeddings both contribute very little. This might because that the unpdate frequency of dense weights is much larger than the sparse weights. However, the dense softmax weigths's LCA value (decoder's output embedding) is still far less than those middle layers.

3.3.2 Layer-wise learning dynamics

To further analyze the layer-wise contribution of each encoder and decoder layer, we summarize the cumulative LCA value of each dense layer in Figure 3. There is an interesting sandwitch effect of the encoder where the beginning and the end layer contribute the most while the layer in between contribute less. For the decoder layers, the more higher the layer, the more contribution it makes to the loss change. It is very clear that from this modular view, different neural blocks provide similar effect on loss change on train as on test.

To further understand the convergence property shown in Raghu et al. (2017): that lower layer converges earlier. We draw the grouped interval

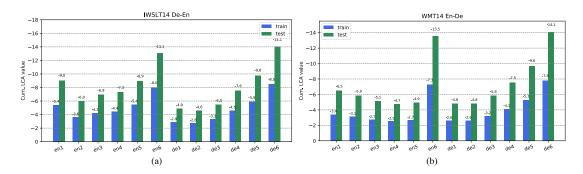


Figure 3: The cumulative LCA value of the layerwise dense parameters of the encoder and decoder on the two datasets, as a zoom-in of Figure 2's *en/de_dense* bars.

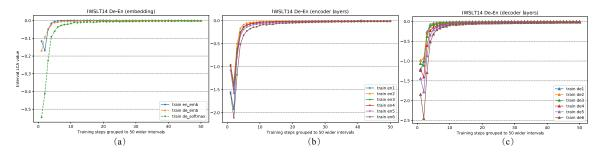


Figure 4: The interval LCA value on the IWSLT14 dataset allocated on different modules along training.

LCA values along the whole training process in Figure 4. As you can see, higher layers tend to have smaller LCA values which means they contribute more than lower layers generally at any training interval, functioning as an evidence that higher layers continue to evolve representations.

3.3.3 Learning of the embeddings

As the vocabulary size is large, we can not visualize the behaviors for the embedding of every word in the vocabulary. We thereby split the vocabulary into 25 groups according to word frequency.

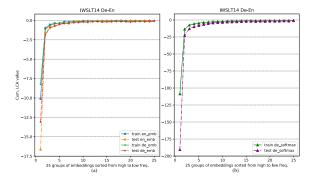


Figure 5: The cumulative final LCA value of sparse and dense embeddings divided by word frequency groups.

Figure 5 visualizes the cumulative LCA values for all groups sorted by word frequency. From this Figure, one can clearly see that words with very high frequency occupy most LCA values than lower frequency words on both training and test datasets. This fact further provides an explanation for the well-known question, i.e. why infrequent words are difficult to be translated but frequent words are easy for NMT.

4 Conclusion

In this paper we propose to use Loss Change Allocation (LCA) (Lan et al., 2019) for understanding learning dynamics of NMT. Since the exact calculation of LCA requires calculating the gradient on an entire dataset at each update, we instead present an approximate to put it into practice in NMT scenario. Our simulated experiment shows that such approximate calculation is efficient and is empirically proved to deliver consistent results to the exact implementation. Extensive experiments on two standard translation tasks reveal some valuable findings: parameters of encoder (decoder) word embeddings and softmax matrix contribute less to loss decrease and those of the first layer in encoder and the last layer in decoder contribute most to loss decrease during the training process. We will investigate the the relation of loss decrease with other interesting learning phenomenon, for example the emergence of weight sparsity (Voita et al., 2019; Michel et al., 2019) and module criticality (Zhang et al., 2019; Chatterji et al., 2019).

References

- Léon Bottou, Frank E Curtis, and Jorge Nocedal. 2018. Optimization methods for large-scale machine learning. *Siam Review*, 60(2):223–311.
- Niladri S. Chatterji, Behnam Neyshabur, and Hanie Sedghi. 2019. The intriguing role of module criticality in the generalization of deep networks. *ArXiv*, abs/1912.00528.
- Remi Tachet des Combes, Mohammad Pezeshki, Samira Shabanian, Aaron C. Courville, and Yoshua Bengio. 2019. On the learning dynamics of deep neural networks. *International Conference on Learning Representations 2019*.
- Jonas Gehring, Michael Auli, David Grangier, Denis Yarats, and Yann N Dauphin. 2017. Convolutional sequence to sequence learning. In *Proceedings* of the 34th International Conference on Machine Learning-Volume 70, pages 1243–1252. JMLR. org.
- Maurice G Kendall. 1938. A new measure of rank correlation. *Biometrika*, 30(1/2):81–93.
- Janice Lan, Rosanne Liu, Hattie Zhou, and Jason Yosinski. 2019. Lca: Loss change allocation for neural network training. In Advances in Neural Information Processing Systems.
- Hao Li, Zheng Xu, Gavin Taylor, Christoph Studer, and Tom Goldstein. 2018. Visualizing the loss landscape of neural nets. In *Advances in Neural Information Processing Systems*, pages 6389–6399.
- Sam McCandlish, Jared Kaplan, Dario Amodei, and OpenAI Dota Team. 2018. An empirical model of large-batch training. *ArXiv*, abs/1812.06162.
- Paul Michel, Omer Levy, and Graham Neubig. 2019. Are sixteen heads really better than one? In Advances in Neural Information Processing Systems 32, pages 14014–14024. Curran Associates, Inc.
- Myle Ott, Sergey Edunov, Alexei Baevski, Angela Fan, Sam Gross, Nathan Ng, David Grangier, and Michael Auli. 2019. fairseq: A fast, extensible toolkit for sequence modeling. In *NAACL-HLT*.
- Maithra Raghu, Justin Gilmer, Jason Yosinski, and Jascha Sohl-Dickstein. 2017. Svcca: Singular vector canonical correlation analysis for deep learning dynamics and interpretability. In I. Guyon, U. V. Luxburg, S. Bengio, H. Wallach, R. Fergus, S. Vishwanathan, and R. Garnett, editors, Advances in Neural Information Processing Systems 30, pages 6076– 6085. Curran Associates, Inc.
- Ravid Shwartz-Ziv and Naftali Tishby. 2017. Opening the black box of deep neural networks via information. *arXiv preprint arXiv:1703.00810*.
- Samuel L. Smith, Pieter-Jan Kindermans, and Quoc V. Le. 2017. Don't decay the learning rate, increase the batch size. *ArXiv*, abs/1711.00489.

- Ashish Vaswani, Noam Shazeer, Niki Parmar, Jakob Uszkoreit, Llion Jones, Aidan N Gomez, Łukasz Kaiser, and Illia Polosukhin. 2017. Attention is all you need. In *Advances in neural information processing systems*, pages 5998–6008.
- Elena Voita, David Talbot, Fedor Moiseev, Rico Sennrich, and Ivan Titov. 2019. Analyzing multi-head self-attention: Specialized heads do the heavy lifting, the rest can be pruned. In *Proceedings of the* 57th Annual Meeting of the Association for Computational Linguistics, pages 5797–5808, Florence, Italy. Association for Computational Linguistics.
- Yonghui Wu, Mike Schuster, Zhifeng Chen, Quoc V. Le, Mohammad Norouzi, Wolfgang Macherey, Maxim Krikun, Yuan Cao, Qin Gao, Klaus Macherey, Jeff Klingner, Apurva Shah, Melvin Johnson, Xiaobing Liu, Lukasz Kaiser, Stephan Gouws, Yoshikiyo Kato, Taku Kudo, Hideto Kazawa, Keith Stevens, George Kurian, Nishant Patil, Wei Wang, Cliff Young, Jason Smith, Jason Riesa, Alex Rudnick, Oriol Vinyals, Gregory S. Corrado, Macduff Hughes, and Jeffrey Dean. 2016. Google's neural machine translation system: Bridging the gap between human and machine translation. *ArXiv*, abs/1609.08144.
- Chiyuan Zhang, Samy Bengio, and Yoram Singer. 2019. Are all layers created equal? *arXiv preprint arXiv:1902.01996*.