End-to-End Evaluation of Federated Learning and Split Learning for Internet of Things

Yansong Gao*†, Minki Kim^{†‡}, Sharif Abuadbba*†, Yeonjae Kim^{†‡}, Chandra Thapa[†], Kyuyeon Kim^{†‡}, Seyit A. Camtepe[†], Hyoungshick Kim^{†‡}, and Surya Nepal*[†]

* Cyber Security Cooperative Research Centre, Australia. {garrison.gao; alsharif.abuadbba; surya.nepal}@data61.csiro.au † Data61, CSIRO, Syndey, Australia. {minki.kim;chandra.thapa;seyit.camtepe;hyoung.kim}@data61.csiro.au. † Sungkyunkwan University, Suwon, Republic of Korea.

Abstract—Federated learning (FL) and split neural networks (SplitNN) enable machine learning without directly accessing raw data, which can often be personal and sensitive, from clients or end devices such as the Internet of Things (IoT). Such distributed machine learning techniques have great potential in distributed system applications in the context of IoT-Edge-Cloud scenario. In such a scenario, data are generated/collected by IoT devices at the client side; the application deployed in the edge/cloud is required to process the data without aggregating them when the client's privacy should be preserved. However, there is a significant gap in the literature on the empirical end-to-end evaluations of these techniques in IoT-enabled distributed systems to gain insights and provide a deeper understanding of their practicality.

This work is the first attempt to evaluate and compare FL and SplitNN in real-world IoT settings in terms of learning performance and device implementation overhead. We consider a variety of datasets, different model architectures, multiple clients, and various performance metrics. For learning performance, which is specified by the model accuracy and convergence speed metrics, we empirically evaluate both FL and SplitNN under different types of data distributions such as imbalanced and nonindependent and identically distributed (non-IID) data. We show that the learning performance of SplitNN is better than FL under an imbalanced data distribution, but worse than FL under an extreme non-IID data distribution. For implementation overhead, we end-to-end mount both FL and SplitNN on Raspberry Pis, and comprehensively evaluate overheads including training time. communication overhead under the real LAN setting, power consumption and memory usage. Our key observations are that under IoT scenario where the communication traffic is the main concern, the FL appears to perform better over SplitNN because FL has the significantly lower communication overhead compared with SplitNN, which empirically corroborate previous statistical analysis. In addition, we reveal several unrecognized limitations about SplitNN, forming the basis for future research.

Index Terms—Split learning, federated learning, distributed machine learning, IoT

I. Introduction

In recent years, a rapid proliferation of deep learning has led to stunning transformations in a wide variety of applications including computer vision, disease diagnosis, financial fraud detection, malware detection, access control, surveillance and so on [1]–[3]. In general, deep learning models learn highlevel invariant features by training on rich data and use those features to solve the problems.

However, data can often be highly privacy-sensitive; for example, data collected from medical sensors [4] and microphones [5]. Consequently, users may resist sharing their data

with service/cloud providers who are trying to build a deep learning model. On the other hand, the centralized data could be mishandled or incorrectly managed by service providers—e.g., incidentally accessed by unauthorized parties [6], or used for unsolicited analytics, or compromised through network and system security vulnerability—resulting in the data breach [7], [8]. Therefore, there is a demand for training a deep learning model without aggregating and accessing raw sensitive data at the client side.

In this context, distributed learning techniques are being developed to tackle the above issue by training a joint model without accessing decentralized raw data held by clients in a distributed manner. Such techniques offer a great potential for distributed system applications to reap the benefits from rich data generated/collected by IoT devices in the context of IoT-Edge-Cloud scenario. This is possible because distributed learning techniques keep the data locally, and utilize private data (e.g., medical records, voice records and text inputs) during the learning process to reduce privacy leakage risks.

In this paper, we consider two distributed learning techniques, namely federated learning (FL) and split neural network (SplitNN) (also referred to as split learning). FL is a well-known distributed learning technique [9], [10]. In FL, a joint model is built through aggregating (e.g., averaging) models trained on each client's local data. SplitNN is a recently introduced distributed learning technique [11], [12]. In general, a neural network is split into two parts—vertically to the conventional neural network to client (e.g., IoT device) and server (e.g., cloud), who both collaboratively train the whole network. The first *few* layers belong to the client and the remaining layers belong to the server.

While there have been several theoretical and empirical evaluations on the FL, such evaluations on the SplitNN remain rare. In addition, apple-to-apple evaluations on both FL and SplitNN are quite limited. A very recent study [13] compare both models in terms of communication efficiency. However, they do not consider learning performance such as model accuracy and convergence speed especially when the data are imbalanced or non-IID (non-independent and identically distributed). We note that such imbalanced data situations would happen frequently in practice—e.g., IoT devices generate different types or/and amounts of data. Furthermore, there is no study on the end-to-end evaluation of FL and SplitNN

for real-world IoT settings in terms of their implementation overheads such as communication cost, power consumption, and training time. Indeed, as highlighted in [14], there is a demand to understand the deep learning performances on simple IoT/edge device hardware like Raspberry Pi [15]. Experimental results with real-world IoT devices would be used as a benchmark or guideline for the deployment of FL and/or SplitNN.

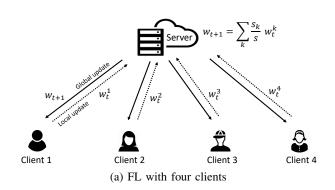
Thereby, this paper aims to take the first step of contributing benchmark studies of FL and SplitNN in the context of IoT applications. We investigate the practicality of both FL and SplitNN, specifically, through the comparative evaluation of both approaches in terms of learning performance and end-to-end device implementation overhead with various configurations and settings. Our key contributions in this paper are summarized as follows:

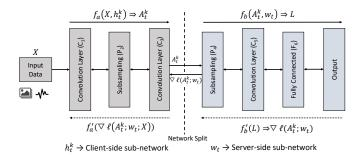
- 1) We are the first to evaluate SplitNN learning performance in terms of model accuracy and convergence under non-IID and imbalanced data distributions, and then compare it with FL under the same settings. Our extensive *empirical* results—up to simulated 100 clients—demonstrate that SplitNN exhibits better learning performance than FL under imbalanced data, but worse than FL under non-IID data. Our results reveal that the SplitNN model accuracy deteriorates with a large number of participants. Also, the accuracy of SplitNN can be greatly affected by the characteristics of the distributed data, for example, it could significantly decrease under non-IID distributed data.
- 2) We successfully apply SplitNN to deal with sequential data, one of the major data sources generated/collected by IoT devices, via an 1D CNN model. We observed that SplitNN does not work with IoT devices for 2D CNN models that previous works on image data [11] validated by our experiments.
- 3) We are the first to empirically extend SplintNN for ensemble learning by exploiting the sequential learning process of SplitNN and a high computational power of cloud to gain multiple models during the learning process of SplitNN while reducing the training expense.
- 4) We take the first step toward establishing benchmark comparisons between FL and SplitNN by implementing both techniques on real IoT/edge devices. We provide detailed performance overhead evaluations of training time, used memory, power consumption, communication overheads as well as peak power and temperature to serve as reference for practitioners. Under the IoT scenario, FL appears to be preferred due to significantly lower communication overhead since the communication traffic tends to be the main concern—noting that communication overhead reduction can benefit the training time, and energy consumption. An experimental video demo¹ is available from https://www.youtube.com/watch?v=x5mD1_EA2ps.

The remainder of this paper is organized as follows: Section III provides a brief background on learning techniques. Section III explains the details of dataset, models and the process specifications for experiments. We then comprehensively evaluate the learning performance of both FL and SplitNN under both imbalanced and non-IID data distributions in Section IV. Section V presents our implementations of both FL and SplitNN on real IoT devices to extensively evaluate the device implementation overheads. We discuss the insight gained and provide future works in Section VI, followed by conclusion.

II. BACKGROUND

In this section, we briefly explain FL, SplitNN, and ensemble learning techniques.





(b) SplitNN with seven layers

Figure 1: Illustrated examples of FL and SplitNN.

A. Federated Learning

Federated learning (FL) [9], [10] is a distributed machine learning technique that enables training over data distributed among different participants/clients. FL has a clear privacy advantage compared to conventional neural networks trained on a centralized server because FL is trained across distributed data without requiring the direct access to raw data for training. In general, as exemplified in Fig. 1a and detailed in Algorithm 1, during the training process, the server first initializes the global model w_t and sends it to all participating clients. After receiving the model w_t , each client k trains the global model on its local data— s_k is the number of training

¹We will release all source codes upon the publication of this work.

samples held by client k while s is the total number of training samples across all clients—for some epochs, e.g., simply just one epoch. Afterward, each client returns the updated model w_t^k to the server. The server then aggregates all these models to update the global model to get w_{t+1} . The above process/round continues repeatedly until the model converges.

Algorithm 1: Federated Learning [9]

```
Server executes:
     Initialize w_0
     for each round t = 1, 2, \ldots do
         Select C.K clients (at least one client) forming a set
           S_t to update the global model.
         for each client k \in S_t in parallel do
               w_t^k \leftarrow \text{ClientUpdate}(k, w_t)
               w_{t+1} \leftarrow \sum_{k=1}^{K} \frac{s_k}{s} w_t^k
     end
 ^\prime/ Run on client k
ClientUpdate(k, w_t):
     \mathcal{B} \leftarrow (split the local datasets in to the local batches)
     for each local epoch i from 1 to E do
         for batch b \in \mathcal{B} do
               Calculate w_t^k \leftarrow w_t - \eta \nabla \ell(w_t; b)
     end
     Send local updates w_t^k to the server.
```

Algorithm 2: Split Learning [11]

```
(Main)Server executes:
     for a request from a client k \in S_t with new data do
           A^k_t \leftarrow \text{ClientUpdate}(k,t) \\ \text{Compute } f_b(A^k_t, w_t) \text{ and calculate loss } L 
           Compute f_b'(L) yielding \nabla \ell(w_t; A_t^k)
          Update w_{t+1} \leftarrow w_t - \eta \nabla \ell(w_t; A_t^k)
Send the gradient \nabla \ell(A_t^k; w_t) of the cut layer to client
             k for ClientBackprop(k, t, \nabla \ell(A_t^k; w_t))
     end
// Run on client k
ClientUpdate(k, t):
     \begin{array}{l} A^k_t = \phi \\ h^k_t \leftarrow {\rm ClientBackprop}(k-1,t-1) \quad // \ k-1 \ {\rm is \ the} \end{array}
            last trained client with the server
     \mathcal{B} \leftarrow \text{(split the local datasets in to the local batches)}
     for each local epoch i from 1 to E do
           for batch b \in \mathcal{B} do
                 Concatenate f_a(b, h_t^k) to A_t^k
           end
     end
     return A_t^k to server
// Run on client k
ClientBackprop(k, t, \nabla \ell(A_t^k; w_t)):
     for batch b \in \mathcal{B} do
           Compute f_a'(\nabla \ell(A_t^k; w_t; b)) yielding \nabla \ell(h_t^k; b))
Update h_{t+1}^k = h_t^k - \eta \nabla \ell(h_t^k; b))
     Send h_{t+1}^k to the next available client or weight server
```

B. Split Learning

Split neural network (SplitNN) or split learning is a distributed machine learning technique introduced recently to learn a joint model by keeping data decentralized [11], [12]. Unlike FL in which each client trains the full neural network, SplitNN divides a neural network model into at least two sub-networks, and then trains the sub-networks, separately, on distributed parties (e.g., client and server). During the training period, the server has no access to clients' sub-networks and data. Besides privacy benefit, each client only trains a sub-network consisting of a few layers while most layers are trained on the server. Therefore the client's computation load can be reduced compared with training the full neural network as in FL.

To ease the understanding of SplitNN, an exemplified neural network is illustrated in Fig 1b and detailed in Algorithm 2. The network consists of seven layers excluding input data. The network layers can be convolutional, sub-sampling, and fully connected layers. When a network is split at the $i_{
m th}$ layer for SplitNN, we call the i_{th} layer cut layer. In Fig. 1b, C_3 is the cut layer. Now the network is divided into two sub-networks. The first sub-network h_t is trained and accessed by the client, and the second sub-network w_t is trained and accessed by the server. Let f_a , f'_a , f_b and f'_b be the functions representing the forward and backward propagation functions carried out by the client and server, respectively. In SplitNN with a local input X, a client k performs $f_a(X, h_t^k)$ and forwards the smashed data A_t^k to the server. After receiving A_t^k , the server carries its forward propagation on A_t^k , i.e., $f_b(A_t^k, w_t)$ and calculates the error L based on the ground-truth labels y and predicted labels y'. To minimize the error, the server calculates the correction in the form of gradients through backward propagation (i.e., $f_h'(L)$), and updates its model to get w_{t+1} . The gradient $\nabla \ell(A_t^k; w_t)$ at the cut layer is passed to the client for local backward propagation. After receiving the gradient, the client carries its backward propagation, i.e., $f'_a(\nabla \ell(A_t^k; w_t; X))$, and updates its model to get h_{t+1}^k . The steps of forward and backward propagation continues until the model converges. For multiple clients, the training is carried out in a roundrobin fashion [11]—sequentially performed across clients.

C. Ensemble Learning

Deep learning models are nonlinear methods that learn via a stochastic training algorithm, which will result in models suffering high variance. To address this, multiple models can be trained for the same problem and their predictions are combined to make the final decision. This approach is called model averaging and belongs to a family of techniques called ensemble learning. In this paper, we show how the SplitNN can naturally enable ensemble learning to gain multiple different models during its training across multiple clients to reduce time overhead. Such learning exploits the resource-rich feature of the server and considers the fact that clients interact with the server in a round-robin fashion. In other words, we are able to train multiple models that are compatible with the SplitNN training process.

Table I: Datasets and Models.

| Dataset | # of labels | Input size | # of samples | Model Architecture | Total Parameters | Total Model Accuracy (Centralized data) |
|----------------|----------------|---------------|-----------------|--------------------------|---------------------|--|
| ECG | 5 | 124 | 26,490 | 4conv + 2dense 1D CNN | 68,901 | 97.78% |
| Speech Command | 10 | 8,000 | 32,187 | 4conv + 2dense 1D CNN | 522,586 | 85.29% |

III. EXPERIMENT SPECIFICATIONS

In this section, we first describe the datasets and models used for our evaluations and then specify the process followed when performing FL, SplitNN, and ensemble learning enabled by SplitNN.

A. Datasets and Models

Sequential data or time-series data is pervasively collected and processed by IoT devices. For examples, people can order and purchase goods using speech commands at their voice assistant. Wearable medical sensors are used to monitor users' health status in real time. Consequentially, we choose two such popular datasets: speech command (SC) and ECG for experimental evaluations. The SC is a personalized dataset, and The ECG is a medical dataset. Both datasets would be privacy-sensitive where users are unwilling to share.

- 1) Speech Commands (SC): This task is for speech command recognition. The SC contains many one-second .wav audio files: each sample has a single spoken English word [16]. These words are from a small set of commands and are spoken by a variety of different speakers. In our experiments, we use 10 classes: 'zero', 'one', 'two', 'three', 'four', 'five', 'six', 'seven', 'eight', and 'nine'. There are 20,827 samples where 11360 samples are used for training and the remaining samples are used for testing.
- 2) Electrocardiogram (ECG): MIT-BIH arrhythmia [17] is a popular dataset for ECG signal classification or arrhythmia diagnosis detection models. Following [18], [19], we collect 26,490 samples in total which represent 5 heartbeat types as classification targets: N (normal beat), L (left bundle branch block), R (right bundle branch block), A (atrial premature contraction), and V (ventricular premature contraction). A half of them are for training while the rest samples are for testing.

B. Specifications: FL and SplitNN

- 1) Federated Learning: According to [20], instead of training the model with local data only one epoch, each client trains the local model for a number of epochs before sending it to the server in one communication round, which is referred to as FedAvg that is one commonly used method for FL optimization. Although FedAvg usually works well, specifically for non-convex problems, there are no convergence guarantees. FL may diverge in practical settings, especially if data are non-IID and imbalanced distributed across clients [21].
- 2) SplitNN: We note that the learning performance (e.g., model accuracy and convergence) of SplitNN is the same as that of the model trained in the centralized manner [11] only when the data is balanced among clients and IID distributed. The learning performance of SplitNN is not investigated yet

when the dataset is non-IID or distributed in an imbalanced manner. Therefore, in this work, we focus on evaluating the learning performance of SplitNN under imbalanced or non-IID distributed data.

Ensemble Learning: According to Algorithm 2, for SplitNN, the server interacts with each client in a sequential manner ². On the one hand, at a time, there is only one active client while the rest are waiting to be called. On the other hand, the server is computationally powerful with a cluster of GPUs. In this context, we can utilize the resourceful server to obtain multiple models by taking advantage of idle clients during SplitNN training. Ensemble classifiers taking advantage of predictions from multiple models are beneficial for critical applications; for example, they have shown to be more secure against network copy attacks in addition to better prediction performance [22].

To ease understanding, we exemplify an ensemble learning process with two clients and two model architectures M_1 and M_2 . By processing in parallel, at the first instant, the server trains M_1 with client₁ on D_1 (data held by client₁) and trains M_2 with client₂ on D_2 (data held by client₂). Afterward, the server continues to train M_1 with client₂ on D_2 and trains M_2 with client₁ on D_1 in parallel. Once D_1 and D_2 are trained for both M_1 and M_2 , one round is completed—equal to one global epoch for all the data across clients. In this manner, the server can train and consequentially gain two models compatible with the SplitNN training process. This assembling training can reduce computational overheads (e.g., time) to gain multiple models in comparison with training each model individually in a sequence.

IV. LEARNING PERFORMANCE EVALUATION

In practice, data is often distributed among clients in an imbalanced manner, e.g., some sensors are more active than others—with more data, and non-IID distributed, e.g., personal medical sensor collects only one person's data [21]. This corresponds to imbalanced data and non-IID data settings. We note that these cases were not intensively investigated yet in the view of SplitNN. Therefore, we specifically focus on empirical evaluations and then comparisons of model accuracy and convergence performance of both SplitNN and FL when the data is imbalanced and non-IID decentralized. Our results of SplitNN pose new research questions (**RQ**).

For all the tests in this section, the 4conv+2dense 1D CNN model architecture is used. Learning rate is set to be 0.001.

A. IID and Balanced Dataset

Starting with ideal IID and balanced data distribution, we evaluate FL and SplitNN using both SC and ECG dataset. Fig. 2 and 3 detail the testing accuracy with the number of rounds when FL and SplitNN are trained by a different number of clients—2, 5, 50, and 100 clients. Results indicate that SplitNN can always converge relatively faster than FL

²To the best of our knowledge, there is no explicit work on performing SplitNN among clients in a parallel manner. Designing an implementation of efficient SplitNN in a parallel manner is left as future work.




Figure 2: Testing accuracy of FL (1 and 5 local epochs for 1 round) and SplitNN over rounds for the ECG data, which is IID and distributed in a balanced manner across 2, 5, 50, and 100 clients, respectively.

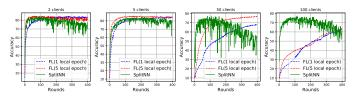


Figure 3: Testing accuracy of FL (1 and 5 local epochs for 1 round) and SplitNN over rounds for the SC data, which is IID and distributed in a balanced manner across 2, 5, 50, and 100 clients, respectively.

with 1 local epoch—notably for SplitNN, the local epoch is always 1. FL struggles with converging, especially when the number of clients becomes larger.

One interesting phenomenon not reported in previous studies is that SplitNN testing accuracy starts dropping after it reaches an optimum point. This suggests that an increasing number of rounds will not help improve the accuracy. Stopping at the optimal point saves training time. In addition, SplitNN always exhibits an unstable learning curve with a high number of spikes.

The other interesting finding is that the model accuracy of SplitNN cannot reach the baseline accuracy of centralized model—85.29% for the SC and 97.78% for the ECG as detailed in Table I. This is obvious as shown in Fig. 3 when the number of clients is 50 and 100. These results indicate that the SplitNN model accuracy and convergence performance are not always the same as that of training a model through centralized data. Note that in the previous conclusions made in [11], the above result was shown to be the same but with the special assumption that the data arriving at multiple clients preserve the order and random weights use the same initialization. In this context, we pose the first two research questions (RQs):

RQ1: What are the factors (e.g., number of clients) that affect the SplitNN to achieve the baseline accuracy of the centralized model?

RQ2: How close the accuracy of SplitNN to the baseline accuracy of the centralized model?

B. Imbalanced Data Distribution

We assume the data are distributed among clients following the normal distribution. Larger the sigma/variance, more imbalance the data distribution. For example, when the number of clients is 10 and total number of SC training dataset is 11360, the minimum number of training samples held by one client could be as few as 48 while the maximum number of training samples held by a client could be 3855—this is the setting for Fig. 4 (e). We have simulated clients up to 100. Given the same number of clients, same data distribution is applied to both FL and SplitNN.

According to Fig. 4, FL is hard to achieve the baseline accuracy of the centralized model even when multiple local epochs per round is adopted for a large number of clients. For the SplitNN, its model accuracy deteriorates when the number of clients is large, e.g., Fig. 4 (e) and (f).

For the convergence, according to Fig. 4, we can see that FL converges slower, especially when the number of clients goes up, e.g., 50 and 100 cases. Usage of more local epochs per round can expedite the convergence issue—but cannot completely prevent—given the similar communication overhead. However, we note more local epochs proportionally prolongs training time on the client side although it can reduce the communication overhead. SplitNN is less sensitive to imbalance data distribution since it can always quickly converge. In Fig. 4 (f), we can see that the training of SplitNN does not learn for the first 50 rounds/epochs. Once it starts learning, it indeed finds converge quickly. Eventually, this empirically found SplitNN convergence difficulty poses the third research question:

RQ3: How does SplitNN converge under factors of e.g., number of clients and imbalance data distribution?

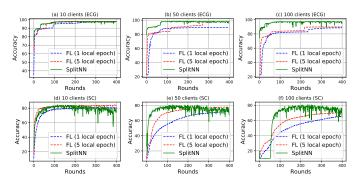


Figure 4: Imbalance data setting. Top subfigures are for the ECG dataset while bottom subfigures are for the SC dataset.

C. Non-IID Dataset

Due to weight divergence from each local model, Zhao *et al.* [23] have shown that FL suffers a substantial accuracy drop, up to 51% on CIFAR10 using *FedAvg* algorithm [20], for highly skewed non-IID data when each client trains only on a single class of data. As for the SplitNN, the accuracy under non-IID setting remains unclear.

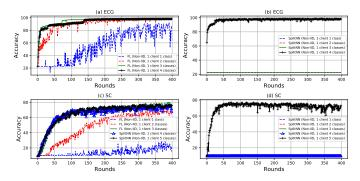


Figure 5: Non-IID dataset setting. For the ECG dataset with 5 classes, both FL and SplitNN run across 5 clients. For SC dataset with 10 clients, both FL and SplitNN run across 10 clients. For FL, one local epoch for each round.

For non-IID setting, the SC and ECG datasets are first sorted by class. Each client then receives data partition from only one single class, two classes, three classes, four classes and five classes, respectively.

FL. When each client has only one class data, the FL convergence is significantly fluctuated and slow as seen from Fig. 5 (a) and (c). It is clear from the figures that more skewness in the distributed data yields slower convergence and higher model accuracy drop. Nonetheless, it can still converge in most cases, except 1 client with 1 class data.

SplitNN. We can see from Fig 5 (b) and (d) that, unlike FL which learns slowly under extreme non-IID distributed data, SplitNN does not learn at all in our setup. To be precise, as for the ECG with 5 total number of classes, the SplitNN model does not learn when one client holds 1, 2 or 3 classes. Since the testing accuracy is always around 22.65%, which is similar to guess (5 classes in total). As for the SC with 10 total number of classes, the SplitNN model does not learn on the condition when the client holds 1, 2, 3 or 4 classes. Therefore, in contrast to FL, SplitNN fails often to learn in non-IID settings. In this context, our empirical results lead to the fourth following research question:

RQ4: What is the least number of classes required to be held by one client before SplitNN can learn under non-IID data distribution?

D. SplitNN enabled Ensemble Learning

Here, we simply intend to validate the practicality of extending SplitNN to perform an ensemble learning that obtains multiple models using less time compared with training each model individually. Therefore, we employ two different model architectures and only train across two clients. To be precise, model M_1 is with 4 1D CNN layers and two dense layers while M_2 is with 5 1D CNN layers and two dense layers. For both models, the client runs first two CNN layers while the server runs the remaining layers of the model.

Firstly, both server and clients are simulated in the same desktop with one GTX1050 GPU and one i7-7700HQ CPU.

Only the server uses the GPU and the clients use CPU since we assume the clients have less computational resources. Under this setting, the ensemble learning—following steps detailed in Section III-B2—takes 5178s in total to build two models. We further use SplitNN to train M_1 and M_2 across two clients individually—without ensemble. M_1 takes 3456s and M_2 takes 3625s. Therefore, the ensemble is faster to obtain two models—5178s versus 7081s (3456s + 3625s), which reduces the time overhead by 26.8%. In terms of learning accuracy and convergence performance, there is no apparent difference when using ensemble learning to obtain two models and training them separately, as depicted in Fig. 6.

By taking advantage of parallel computation capability of the server, multiple models can be obtained via SplitNN enabled ensemble learning. Notably, the server can further use distillation to obtain a single model from multiple models to achieve improved prediction accuracy and less variance [24].

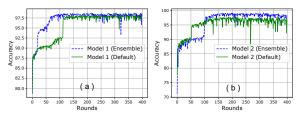


Figure 6: Ensemble learning that learns two models across two clients (ECG). (a) Model 1, M_1 , is with four 1D CNN layers and two dense layers. (b) Model 2, M_2 , is with five 1D CNN layers and two dense layers.

V. IMPLEMENTATION OVERHEAD EVALUATION ON RASPBERRY PI

By using ECG dataset, this section is to evaluate time, power, communication and memory overhead when running FL and SplitNN on real IoT devices (in our case Raspberry Pi) to contribute a benchmark under a realistic IoT scenario. In particular, we simulate one typical IoT application scenario as illustrated in Fig. 7, similar to [25], which can be a smart home setting. According to [26], the IoT device can be generally categorized to high-end IoT device and low-end IoT device. The low-end IoT devices could be temperature, motion sensors and RFID cards, which are usually strictly resourceconstraint. They may not even support an OS such as Linux to run machine learning algorithm. High-end IoT devices are simple devices like Raspberry Pis. Hence, in this simulated IoT application scenario, we treat Raspberry Pi as a gateway, which aggregates data from low-end IoT devices, e.g., sensors, and interacts with the server to perform distributed learning tasks.

We emphasize that we set *one local epoch per round for FL* in the following experiments. We compare implementation overhead by presetting a fixed number of *100 rounds* for both FL and SplitNN. In other words, 100 epochs for both of them. We always use the learning rate of 0.001.

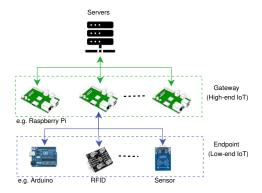


Figure 7: A typical IoT application setting. The IoT gateway (e.g., Raspberry Pi) acts as client to aggregate data (e.g., from various IoT sensors) and interacts with the server to perform distributed learning.

We have considered the following test settings:

- 1) ensemble learning to train model M₁ and M₂ concurrently across 2 clients, as well as training M₁ and M₁ individually across two clients via SplitNN (Section V-D);
- evaluating FL and SplitNN across a range of clients from two to five with the same model architecture (Section V-E);
- evaluating FL and SplitNN across five clients with different model architectures. For the SplitNN, two split layers run on clients regardless of model architectures (Section V-F);
- 4) evaluating SplitNN when a different number of layers is split and running on the client given the same model architecture. Specifically, one, two, three layers are split and running on the client (Section V-G).

Before providing detail results, we first describe the experimental setup, overhead metrics and how they are measured in our experiments. We have also briefly summarized the engineering challenges faced and the solutions we considered.

A. Experimental Setup

We use Raspberry Pi, in particular Raspberry Pi 3 model BV1.2 (Fig. 8) with the following settings: PyTorch version 1.0.0, OS Raspbian GNU/Linux 10 (buster), and Python version 3.7.3. We do not use CUDA as it is not available.

The server (laptop) has the following settings: CPU i7-7700HQ, GPU GTX 1050, Pytorch version 1.0.0, OS windows 10, Python version 3.6.8 using Anaconda, and the CUDA version 10.1.

B. Performance Metrics and Measurement Methods

a) Training Time: We use python time library to measure the training time. We set the time as $T_{\rm start}$ when the model starts training. Once the training is finished, we set the time as $T_{\rm end}$. As a result, training time is $T_{\rm end}-T_{\rm start}$. Please note that the training time is influenced by the network traffic in practice, because both FL and SplitNN require upstream and downstream communications.



Figure 8: Four Raspberry Pis and powermeter are shown. Refer to demo video for more details, https://www.youtube.com/watch?v=x5mD1_EA2ps&feature=youtu.be.

- b) Memory Usage: We use Linux free -h command for measuring the memory usage. This command provides the memory information of total, used, free, cached and available. Here the available is an estimation of available memory to start new applications, without swapping. It is roughly the sum of free and cached; total is the sum of used and available. The total memory of Raspberry Pi used in this work is 926 MB. Note that our focus here is to record and report the used memory during training.
- c) Power Consumption: We use a plug-in powermeter, as shown in Fig. 8, to measure the power consumption. With this powermeter, the power consumption is measured in kilowatthour (kWh).
- d) Temperature: We use python CPUTemperature() function from CPUTemperature library to monitor the temperature of the Raspberry Pi CPU.
- e) Communication Overhead: We measure the sent and received data size from each client as well as the server. Specifically, we use the pickle library to monitor the size of the data whenever the data is sent and received. We record the length of the pickled data. We use the router DGN2200 v4 (N300 Wireless ADSL2+ Modem Router) for wireless communication between Raspberry Pi and the server.

C. Engineering Considerations

1) Low Performance: Though Raspberry Pi is considered as a high-end IoT device [26], it's computation resource is still quite limited in comparison with even personal laptop. We firstly run MobileNet [27]. When we train CIFAR10 dataset with MobileNetv1³ (20 conv2D layers with model 3,228,170 parameters in total), it takes 8 hours 41 minutes for FL per round with 1 local epoch. For SplitNN, it takes about 2.5 hours for one epoch across five Raspberry Pis⁴ when only the first two layers are running on the Raspberry Pi. Secondly, we run ResNet20⁵ (with 20 conv2D layers and 269,722 parameters).

³Source code is adopted from https://github.com/Tshzzz/cifar10.classifer/blob/master/models/mobilenet.py.

⁴Since the training sample for CIFAR10 is 50,000, we use 5 clients. Therefore, each client holds 10,000 images for both FL and SplitNN.

⁵Source code is adopted from https://github.com/akamaster/pytorch_resnet_cifar10/blob/master/resnet.py.

When we evaluate SplitNN across 5 Raspberry Pis, it takes 1 hour to finish one round across when the first two layers are running on the Pi. When we evaluate FL across 5 Raspberry Pis, it takes 37 minutes for one round with one local epoch.

In this context, it appears that it is hard to run models such as ResNet20 and MobleNet V1 on Raspberry Pi. Because they are still computationally heavy for simple IoT device even these 2D CNN models are lightweight for GPU platform Therefore, for fully end-to-end tests, we opt for evaluating relatively simple model, in particular 1D CNN model, on sequential time series data. Sequential time series data are pervasive data source generated or/and collected by various IoT devices, e.g., sensor.

- 2) Install Pytorch on Raspberry Pi: We have made a unified manual guide of installing Pytorch v1.0.0 on Raspberry Pi⁶. This will help the research community as we faced a number of errors during installation that are hard to resolved and there are no resolutions online.
- 3) Temperature of Raspberry Pi: When training on the Raspberry Pi, especially FL that runs the entire model on the device, the temperature goes high—usually more than 80°C. Therefore, it is necessary to cool down the device. A cooling fan can be attached on the Raspberry Pi (Fig. 8). This can efficiently cool it down from 83°C to 54°C.

Next, we evaluate FL and SplitNN performance on Raspberry Pi according to the above considered test settings.

D. Ensemble Learning

If individually training M_1 takes T_1 and M_1 takes T_2 , the SplitNN enabled ensemble training should roughly take $\max(T_1, T_2)$ on the condition that the server has unlimited computation power. Because now the server can train the rest layers of M_1 and M_1 in ideal parallel.

As we treat the laptop equipped with only a low-end GPU as server, this ideal case is not met. Because the laptop is unable to ideally parallel train the remaining layers of M_1 and M_2 . But, as we can see from Fig. 9 (a), the time for ensemble training, $T_{\rm ensem}$ is indeed always smaller than sequentially train each model, T_1+T_2 . Specifically, $T_{\rm ensem}$ takes 11704 s to concurrently obtain both M_1 and M_2 . Training M_1 and M_2 individually costs 8267 s and 6908 s, respectively. Therefore, ensemble learning reduces time overhead by 22.87%.

For the communication overhead, ensemble learning is same to individually training each model (Fig. 9 (b)). For the memory usage, we rely on the used memory for comparison⁷. Used memories of individually training M_1 and M_2 are 185MB and 186MB. In contrast, the used memory of ensemble training is 222MB. For power consumption, sequentially training M_1 and M_2 consumes 4 and 3 Wh (watt per hour) energy, while ensemble training consumes 6 Wh energy. Therefore, ensemble learning reduces power consumption as well, e.g., by 14.2%.

In summary, ensemble learning does not reduce communication overhead. However, it helps to reduce training time, used memory and power consumption overhead.

E. Same Model Across Different Number of Clients

Here, we evaluate both FL and SplitNN when the number of Raspberry Pis (clients) varies from two to five. The model architecture is with four 1D CNN layers and two dense layers. For the SplitNN, the first two 1D CNN layers run on Raspberry Pis.

Results are detailed in Fig. 10. Please note the overhead result is for *one single individual Raspberry Pi* as we evaluate the overhead from the client perspective rather than the server perspective—assuming the server is always resource-rich.

As for the time overhead in Fig. 10 (a), FL reduces as the number of Pis increases. This is due to the decrease in the local data size. The SplitNN slightly increases since each Pi runs the training sequentially. Overall, SplitNN usually takes several times longer than the FL given the same number of rounds.

The communication overhead is in Fig. 10 (b)⁸, The FL stays relatively constantly around 28,552,161 Bytes. The reason is that communication overhead is determined by the model parameters in FL rather than the local data size, and communication overhead stays same for the same model. SplitNN communication overhead decreases as is highly related to the local data size. It is worth to mention that, here, we are observing on one client and data samples held by each client decreases with the increasing number of clients for the same total data size. This agrees with recent work [13], where communication overhead of SplitNN is shown significantly higher than that of FL per round for low model complexity and fewer clients.

For the used memory, as shown in Fig. 10 (c), the FL is always higher than that of SplitNN, because the FL needs to train the entire model in the Raspberry Pi, while the SplitNN only needs to train a small part—few split layers. This also leads to the high power peak, as shown in Fig. 10 (e), and high temperature during training, as shown in Fig. 10 (f), in the FL case. Without cooling, the Raspberry Pi's temperature can be up to 83°C during the FL learning.

However, although FL has a high power peak, the energy is lesser than that of SplitNN for the same number of rounds, as shown in Fig. 10 (d). This is because, in FL, each client trains local model *in parallel*, and consequently, the total time (accumulated computation and communication) for running a given number of rounds is lesser than that of SplitNN.

F. Same Model with Varying Split Layers of SplitNN

We perform our experiments on five Raspberry Pis to observe the effect of the varying split layers (running on it) to the overhead for the same model. This experiment is solely for SplitNN.

⁶This manual is now available via https://github.com/Minki-Kim95/RaspberryPi.

⁷This includes 119MB memory used by the OS by default as it tends to be fair to include the memory occupied by the OS.

⁸Communication overhead of FL is invisible because it is orders of magnitudes smaller than that of SplitNN, e.g., megabytes vs. gigabytes.

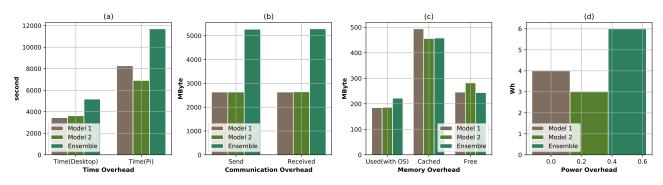


Figure 9: Ensemble learning VS learning model individually (ECG)). 100 rounds for both.

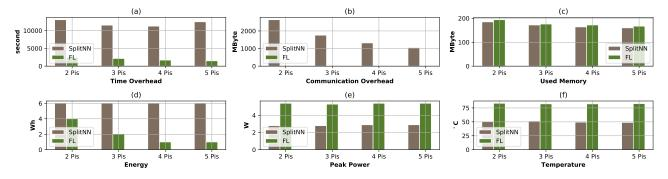


Figure 10: FL and SplitNN evaluation when the number of Raspberry Pis (clients) varies from two to five. All tests run at home—network speed is slower than that of lab, which results in longer training time for both FL and SplitNN.




Figure 11: (a) Number of parameters of 1D CNN model with different numbers of convolutional layers ranging from 4 to 8. Only the first two layers are split to Raspberry Pi under SplitNN case. (b) Under SplitNN, a number of parameters need to be trained on Raspberry Pi when a different number of convolutional layers are split to it, ranging from 1 to 3 with given the *same* 1D CNN model.

In Fig. 12 (b), we observe that the communication overhead remains the same with the number of layers at the client-side. This is expected as the communication overhead in SplitNN depends on the number of parameters in the cut layer, which does not change in our case. Now for the memory usage in Fig. 12 (c), we observe only a slight increase with the split layers. Most noticeably, time overhead (depicted in Fig. 12 (a)) and energy overhead (depicted in Fig. 12 (d)) increase with the increase in the number of split layers. This is because an increase in the number of layers increases the number of parameters to be trained on the client-side, i.e., Raspberry Pi.

Therefore, in practice, from the overhead reduction perspec-

tive, it is important to run as few layers as possible on the client side for the SplitNN.

G. Different Models

To observe the effect of the different models brought to the IoT device overhead in SplitNN and FL, we perform an experiment using five Raspberry Pis. The entire models have varying number of convolutional layers ranging from four to eight. For SplitNN, we consider the same number of split layers running on the Rasberry Pi regardless of change of models.

According to results depicted in Fig. 13, the device implementation overhead including time, communication, used memory and energy, (linearly) increases with the increase in model complexity (defined by the number of layers in the model) for FL. In contrast, the overhead remains consistent for SplitNN because the number of layers running on Raspberry Pis is fixed. Altogether, SplitNN becomes advantageous given a complicated model.

VI. DISCUSSION AND FUTURE WORK

A. Results Summary

Firstly, for both FL and SplitNN, we have evaluated the learning performance specified by model accuracy and converge speed. Our empirical results show the following findings in our experimental setups:

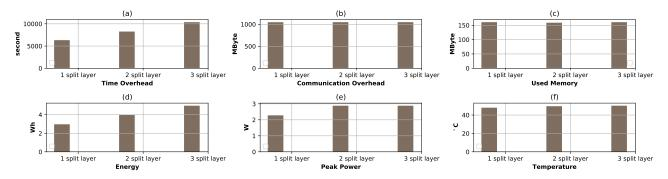


Figure 12: SplitNN performance when a different number of split layers—1 to 3 conv layers—run on the Raspberry Pi. All tests run *across 5 Raspberry Pis* and in the lab environment. The model is with 4 conv layers and 2 dense layers.

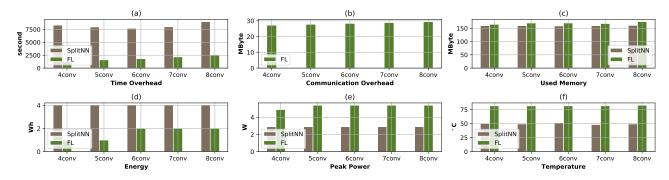


Figure 13: Overhead performance of FL and SplitNN when the number of layers of the model vary from 4 conv to 8 conv. All tests run at the lab. For SplitNN, the number of layers is split to Raspberry Pi is the same— the first 2 conv layers. For communication overhead, we only show FL while SplitNN communication overhead, 1054 Mbytes, does not change since showing it makes the FL invisible as in Fig. 10.

- SplitNN always achieves better model accuracy than that of FL when data is IID distributed, regardless of the number of clients.
- SplitNN always converges much faster than FL once it learns.
- 3) However, SplitNN is more sensitive to non-IID data than FL. Under extreme non-IID cases, for examples, one client 2 classes and one client 3 classes, SplitNN does not learn in our setup).

Next, we have fully implemented both FL and SplitNN on Raspberry Pis using 1D CNN models. This setup reflects a practical scenario for edge distributed learning since the number of parameters of 1D CNN model is usually small, which can be efficiently running on simple IoT devices. Our experimental results on Raspberry Pi suggest the following findings:

- IoT application scenarios usually have communication as a major concern and simple models are trained due to limited resources. In this case, FL is preferred over SplitNN because FL has relatively lower communication overhead, especially with simple models. Note that reducing communication overhead can benefit training time, and energy consumption.
- 2) For applications where the communication is not a major

- concern (e.g., Ethernet or 5G are available), SplitNN is recommended to ensure better model accuracy and guarantee (fast) convergence.
- 3) For extreme non-IID data distribution, FL is preferable over SplitNN.

B. Implementing Optimization

This work follows typical setting of FL and SplitNN, and optimization is out of scope, especially when we mount them on the IoT devices. We have empirically shown that training 2D CNN, e.g., ResNet and MobileNet, is difficult on Raspberry Pi (Section V-C). To be more memory and computation efficient, one possible optimization is using XNOR-NET [28], [29] if the model accuracy through XNOR-NET can be retained.

C. Splitting Sequential Models

To process sequential time-series data, we have used the 1D CNN. This is because CNN can be split vertically, which is easy to be split to eschew data access requirement for SplitNN. Actually, before choosing 1D CNN to deal with sequential data, we have attempted to apply split learning on a sequential model such as LSTM and RNN that are common machine learning models to deal with sequential data.

However, we found that the sequential model is hard to be applied to SplitNN⁹. Applicability of SplitNN for sequential models leaves future work.

D. Future Work

Based on empirical results in our experimental setup, we pose four research questions—see highlights through bold fonts in Section IV-A (QR1, QR2), Section IV-B (QR3) and Section IV-C (QR4)—on SplitNN for future investigations. It appears that inapplicable data shuffling among clients is the only difference between SplitNN and centralized data training, which could be the main reason of above RQs. However, formal analyses like [30] are demanded for the SplitNN.

VII. CONCLUSION

As the first attempt to contribute to the benchmark of FL and SplitNN in the IoT scenario, firstly, we have comprehensively evaluated the learning performance in terms of model accuracy and convergence speed of FL and SplitNN. For our experiments, we have considered the realistic IoT data distribution, in particular, imbalanced and non-IID distributions. We validate that SplitNN performs better in the imbalance data distribution than FL, but worse in the non-IID data distribution. Our empirical results of SplitNN learning performance pose four research questions for future investigations. Secondly, we have extensively evaluated the practicality of mounting FL and SplitNN on Raspberry Pis to deal with pervasive sequential time-series data and provided useful comprehensive results various implementation overheads—to the community. Overall, under the IoT scenario, the FL appears to require less overall communication, time, and power consumption overhead given practicality of mounting simple model—training complex model is hard to be mounted.

REFERENCES

- Yann LeCun, Yoshua Bengio, and Geoffrey Hinton. Deep learning. Nature, 521(7553):436, 2015.
- [2] Qinglong Wang, Wenbo Guo, Kaixuan Zhang, Alexander G Ororbia II, Xinyu Xing, Xue Liu, and C Lee Giles. Adversary resistant deep neural networks with an application to malware detection. In *Proceedings of the* 23rd ACM SIGKDD International Conference on Knowledge Discovery and Data Mining, pages 1145–1153. ACM, 2017.
- [3] Tuan A Tang, Lotfi Mhamdi, Des McLernon, Syed Ali Raza Zaidi, and Mounir Ghogho. Deep learning approach for network intrusion detection in software defined networking. In *International Conference* on Wireless Networks and Mobile Communications (WINCOM), pages 258–263. IEEE, 2016.
- [4] Li Huang, Andrew L Shea, Huining Qian, Aditya Masurkar, Hao Deng, and Dianbo Liu. Patient clustering improves efficiency of federated machine learning to predict mortality and hospital stay time using distributed electronic medical records. *Journal of Biomedical Informatics*, 99:103291, 2019.
- [5] Invensense announces world's smallest, lowest power i2s microphone for iot and wearable markets', January 2020.
- [6] Amazon alexa user receives 1,700 audio recordings of a stranger through huuman error', January 2020.
- [7] Supreeth Shastri, Melissa Wasserman, and Vijay Chidambaram. The seven sins of personal-data processing systems under GDPR. USENIX HotCloud, 2019.
- [8] Major breach found in biometrics system used by banks, uk police and defence firms, January 2020.
- ⁹FL applies to sequential models.

- [9] H. Brendan McMahan. A survey of algorithms and analysis for adaptive online learning. J. Mach. Learn. Res., 18:90:1–90:50, 2017.
- [10] Keith Bonawitz, Hubert Eichner, Wolfgang Grieskamp, Dzmitry Huba, Alex Ingerman, Vladimir Ivanov, Chloé Kiddon, Jakub Konecný, Stefano Mazzocchi, H. Brendan McMahan, Timon Van Overveldt, David Petrou, Daniel Ramage, and Jason Roselander. Towards federated learning at scale: System design. CoRR, abs/1902.01046, 2019.
- [11] Otkrist Gupta and Ramesh Raskar. Distributed learning of deep neural network over multiple agents. *Journal of Network and Computer Applications*, 116:1–8, 2018.
- [12] Praneeth Vepakomma, Tristan Swedish, Ramesh Raskar, Otkrist Gupta, and Abhimanyu Dubey. No peek: A survey of private distributed deep learning. CoRR, abs/1812.03288, 2018.
- [13] Abhishek Singh, Praneeth Vepakomma, Otkrist Gupta, and Ramesh Raskar. Detailed comparison of communication efficiency of split learning and federated learning. https://arxiv.org/abs/1909.09145, 2019.
- [14] Jiasi Chen and Xukan Ran. Deep learning with edge computing: A review. Proceedings of the IEEE, 107(8):1655–1674, 2019.
- [15] Teach, learn, and make with raspberry pi, January 2020.
- [16] Speech Commands, September 2019.
- [17] George B Moody and Roger G Mark. The impact of the mit-bih arrhythmia database. *IEEE Engineering in Medicine and Biology Magazine*, 20(3):45–50, 2001.
- [18] Serkan Kiranyaz, Turker Ince, and Moncef Gabbouj. Real-time patientspecific ecg classification by 1-d convolutional neural networks. *IEEE Transactions on Biomedical Engineering*, 63(3):664–675, 2015.
- [19] Dan Li, Jianxin Zhang, Qiang Zhang, and Xiaopeng Wei. Classification of ecg signals based on 1d convolution neural network. In 2017 IEEE 19th International Conference on e-Health Networking, Apps and Services, pages 1–6. IEEE, 2017.
- [20] H Brendan McMahan, Eider Moore, Daniel Ramage, Seth Hampson, et al. Communication-efficient learning of deep networks from decentralized data. arXiv preprint arXiv:1602.05629, 2016.
- [21] Tian Li, Anit Kumar Sahu, Ameet Talwalkar, and Virginia Smith. Federated learning: Challenges, methods, and future directions. arXiv preprint arXiv:1908.07873, 2019.
- [22] Pablo M Granitto, Pablo F Verdes, and H Alejandro Ceccatto. Neural network ensembles: evaluation of aggregation algorithms. *Artificial Intelligence*, 163(2):139–162, 2005.
- [23] Yue Zhao, Meng Li, Liangzhen Lai, Naveen Suda, Damon Civin, and Vikas Chandra. Federated learning with non-iid data. arXiv preprint arXiv:1806.00582, 2018.
- [24] Geoffrey Hinton, Oriol Vinyals, and Jeff Dean. Distilling the knowledge in a neural network. arXiv preprint arXiv:1503.02531, 2015.
- [25] Thien Duc Nguyen, Samuel Marchal, Markus Miettinen, Hossein Fereidooni, N Asokan, and Ahmad-Reza Sadeghi. Dïot: A federated self-learning anomaly detection system for iot. In 2019 IEEE 39th International Conference on Distributed Computing Systems (ICDCS), pages 756–767. IEEE, 2019.
- [26] Arslan Musaddiq, Yousaf Bin Zikria, Oliver Hahm, Heejung Yu, Ali Kashif Bashir, and Sung Won Kim. A survey on resource management in IoT operating systems. *IEEE Access*, 6:8459–8482, 2018.
- [27] Andrew G Howard, Menglong Zhu, Bo Chen, Dmitry Kalenichenko, Weijun Wang, Tobias Weyand, Marco Andreetto, and Hartwig Adam. Mobilenets: Efficient convolutional neural networks for mobile vision applications. arXiv preprint arXiv:1704.04861, 2017.
- [28] Mohammad Rastegari, Vicente Ordonez, Joseph Redmon, and Ali Farhadi. Xnor-net: Imagenet classification using binary convolutional neural networks. In European Conference on Computer Vision, pages 525–542. Springer, 2016.
- [29] Mark D McDonnell. Training wide residual networks for deployment using a single bit for each weight. arXiv preprint arXiv:1802.08530, 2018.
- [30] Xiang Li, Kaixuan Huang, Wenhao Yang, Shusen Wang, and Zhihua Zhang. On the convergence of fedavg on non-iid data. arXiv preprint arXiv:1907.02189, 2019.