Properties of minimal charts and their applications VII: charts of type (2,3,2)

Teruo NAGASE and Akiko SHIMA¹

Abstract

Let Γ be a chart, and we denote by Γ_m the union of all the edges of label m. A chart Γ is of type (2,3,2) if there exists a label m such that $w(\Gamma) = 7$, $w(\Gamma_m \cap \Gamma_{m+1}) = 2$, $w(\Gamma_{m+1} \cap \Gamma_{m+2}) = 3$, and $w(\Gamma_{m+2} \cap \Gamma_{m+3}) = 2$ where w(G) is the number of white vertices in G. In this paper, we prove that there is no minimal chart of type (2,3,2).

2010 Mathematics Subject Classification. Primary 57Q45; Secondary 57Q35.

Key Words and Phrases. surface link, chart, white vertex.

1 Introduction

Charts are oriented labeled graphs in a disk (see [1],[5], and see Section 2 for the precise definition of charts). From a chart, we can construct an oriented closed surface embedded in 4-space \mathbb{R}^4 (see [5, Chapter 14, Chapter 18 and Chapter 23]). A C-move is a local modification between two charts in a disk (see Section 2 for C-moves). A C-move between two charts induces an ambient isotopy between oriented closed surfaces corresponding to the two charts.

We will work in the PL category or smooth category. All submanifolds are assumed to be locally flat. In [16], we showed that there is no minimal chart with exactly five vertices (see Section 2 for the precise definition of minimal charts). Hasegawa proved that there exists a minimal chart with exactly six white vertices [2]. This chart represents a 2-twist spun trefoil. In [3] and [15], we investigated minimal charts with exactly four white vertices. In this paper, we investigate properties of minimal charts which are used to prove that there is no minimal chart with exactly seven white vertices (see [6], [7], [8], [9], [10], [11], [12]).

Let Γ be a chart. For each label m, we denote by Γ_m the union of all the edges of label m.

Now we define a type of a chart: Let Γ be a chart with at least one white vertex, and n_1, n_2, \ldots, n_k integers. The chart Γ is of $type\ (n_1, n_2, \ldots, n_k)$ if there exists a label m of Γ satisfying the following three conditions:

- (i) For each i = 1, 2, ..., k, the chart Γ contains exactly n_i white vertices in $\Gamma_{m+i-1} \cap \Gamma_{m+i}$.
- (ii) If i < 0 or i > k, then Γ_{m+i} does not contain any white vertices.

¹The second author is supported by JSPS KAKENHI Grant Number 18K03309.

(iii) Both of the two subgraphs Γ_m and Γ_{m+k} contain at least one white vertex.

If we want to emphasize the label m, then we say that Γ is of $type\ (m; n_1, n_2, \ldots, n_k)$. Note that $n_1 \geq 1$ and $n_k \geq 1$ by the condition (iii).

We proved in [7, Theorem 1.1] that if there exists a minimal n-chart Γ with exactly seven white vertices, then Γ is a chart of type (7), (5, 2), (4, 3), (3, 2, 2) or (2, 3, 2) (if necessary we change the label i by n - i for all label i). In [10], we showed that there is no minimal chart of type (3, 2, 2). In [11] and this paper, we shall show the following.

Theorem 1.1 There is no minimal chart of type (2,3,2).

In the future paper [12], we shall show there is no minimal chart of type (7), (5, 2), (4, 3). Therefore we shall show that there is no minimal chart with exactly seven white vertices.

The paper is organized as follows. In Section 2, we define charts and minimal charts. In Section 3, we investigate the graphs Γ_{m+1} and Γ_{m+2} for a minimal chart Γ of type (m; 2, 3, 2). In Section 4, we consider a minimal chart Γ of type (m; 2, 3, 2) such that Γ_{m+1} contains either an oval (a graph with two white vertices and two black vertices, see Fig. 4(a), or one of the two graphs as shown in Fig. 5 (the graphs with five white vertices). We investigate that the chart Γ contains what kind of pseudo charts. In Section 5, we give two examples of non minimal charts Γ of type (m; 2, 3, 2) such that Γ_{m+1} contains an oval. In Section 6, we review IO-Calculation (a property of numbers of inward arcs of label k and outward arcs of label k in a closed domain F with $\partial F \subset \Gamma_{k-1} \cup \Gamma_k \cup \Gamma_{k+1}$ for some label k). In Section 7, we investigate a minimal chart Γ of type (m; 2, 3, 2) such that Γ_{m+1} contains an oval. We shall show that the chart Γ contains the pseudo chart as shown in Fig. 17(a) by C-moves without changing types of charts. In Section 8, we shall show that neither Γ_{m+1} nor Γ_{m+2} contains an oval for any minimal chart Γ of type (m; 2, 3, 2). In Section 9, we investigate a minimal chart Γ of type (m; 2, 3, 2) such that Γ_{m+1} contains the graph as shown in Fig. 5(a). In Section 10, we shall show that neither Γ_{m+1} nor Γ_{m+2} contains the graph as shown in Fig. 5(a) for any minimal chart Γ of type (m; 2, 3, 2). In Section 11, we give an example of a non minimal chart Γ of type (m; 2, 3, 2) such that Γ_{m+1} contains the graph as shown in Fig. 5(b). In Section 12, we shall prove Theorem 1.1.

2 Preliminaries

In this section, we introduce the definition of charts and its related words.

Let n be a positive integer. An n-chart (a braid chart of degree n [1] or a surface braid chart of degree n [5]) is an oriented labeled graph in the interior of a disk, which may be empty or have closed edges without vertices satisfying the following four conditions (see Fig. 1):

- (i) Every vertex has degree 1, 4, or 6.
- (ii) The labels of edges are in $\{1, 2, ..., n-1\}$.
- (iii) In a small neighborhood of each vertex of degree 6, there are six short arcs, three consecutive arcs are oriented inward and the other three are outward, and these six are labeled i and i+1 alternately for some i, where the orientation and label of each arc are inherited from the edge containing the arc.
- (iv) For each vertex of degree 4, diagonal edges have the same label and are oriented coherently, and the labels i and j of the diagonals satisfy |i-j| > 1.

We call a vertex of degree 1 a *black vertex*, a vertex of degree 4 a *crossing*, and a vertex of degree 6 a *white vertex* respectively.

Among six short arcs in a small neighborhood of a white vertex, a central arc of each three consecutive arcs oriented inward (resp. outward) is called a *middle arc* at the white vertex (see Fig. 1(c)). For each white vertex v, there are two middle arcs at v in a small neighborhood of v. An edge is said to be *middle at* a white vertex v if it contains a middle arc at v.

Let e be an edge connecting v_1 and v_2 . If e is oriented from v_1 to v_2 , then we say that e is oriented outward at v_1 and inward at v_2

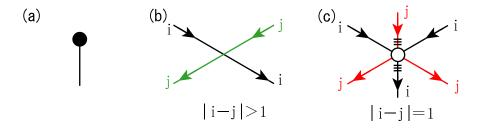


Figure 1: (a) A black vertex. (b) A crossing. (c) A white vertex. Each arc with three transversal short arcs is a middle arc at the white vertex.

Now *C-moves* are local modifications of charts as shown in Fig. 2 (cf. [1], [5] and [17]). Two charts are said to be *C-move equivalent* if there exists a finite sequence of C-moves which modifies one of the two charts to the other.

An edge in a chart is called a *free edge* if it has two black vertices.

For each chart Γ , let $w(\Gamma)$ and $f(\Gamma)$ be the number of white vertices, and the number of free edges respectively. The pair $(w(\Gamma), -f(\Gamma))$ is called a *complexity* of the chart (see [4]). A chart Γ is called a *minimal chart* if its complexity is minimal among the charts C-move equivalent to the chart Γ with respect to the lexicographic order of pairs of integers.

We showed the difference of a chart in a disk and in a 2-sphere (see [6, Lemma 2.1]). This lemma follows from that there exists a natural one-to-one correspondence between {charts in S^2 }/C-moves and {charts in D^2 }/C-

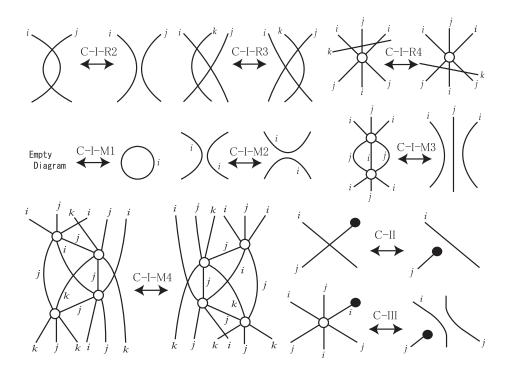


Figure 2: For the C-III move, the edge with the black vertex is not middle at a white vertex in the left figure.

moves, conjugations ([5, Chapter 23 and Chapter 25]). To make the argument simple, we assume that the charts lie on the 2-sphere instead of the disk.

Assumption 1 In this paper, all charts are contained in the 2-sphere S^2 .

We have the special point in the 2-sphere S^2 , called the point at infinity, denoted by ∞ . In this paper, all charts are contained in a disk such that the disk does not contain the point at infinity ∞ .

An edge in a chart is called a *terminal edge* if it has a white vertex and a black vertex.

Let Γ be a chart, and m a label of Γ . A hoop is a closed edge of Γ without vertices (hence without crossings, neither). A ring is a simple closed curve in Γ_m containing a crossing but not containing any white vertices. A hoop is said to be simple if one of the two complementary domains of the hoop does not contain any white vertices.

We can assume that all minimal charts Γ satisfy the following four conditions (see [6],[7],[8], [14]):

Assumption 2 If an edge of Γ contains a black vertex, then the edge is a free edge or a terminal edge. Moreover any terminal edge contains a middle arc.

Assumption 3 All free edges and simple hoops in Γ are moved into a small neighborhood U_{∞} of the point at infinity ∞ . Hence we assume that Γ does not contain free edges nor simple hoops, otherwise mentioned.

Assumption 4 Each complementary domain of any ring and hoop must contain at least one white vertex.

Assumption 5 The point at infinity ∞ is moved in any complementary domain of Γ .

In this paper for a set X in a space we denote the interior of X, the boundary of X and the closure of X by IntX, ∂X and Cl(X) respectively.

Let α be a simple arc or an edge, and p,q the endpoints of α . We denote $\partial \alpha = \{p,q\}$ and $\operatorname{Int} \alpha = \alpha - \partial \alpha$.

3 The graphs Γ_{m+1} and Γ_{m+2}

In this section, we investigate the graphs Γ_{m+1} and Γ_{m+2} for a minimal chart Γ of type (m; 2, 3, 2).

In our argument we often construct a chart Γ . On the construction of a chart Γ , for a white vertex $w \in \Gamma_m$ for some label m, among the three edges of Γ_m containing w, if one of the three edges is a terminal edge (see Fig. 3(a) and (b)), then we remove the terminal edge and put a black dot at the center of the white vertex as shown in Fig. 3(c). Namely Fig. 3(c) means Fig. 3(a) or Fig. 3(b). We call the vertex in Fig. 3(c) a BW-vertex with respect to Γ_m .

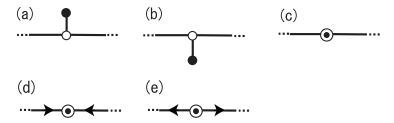


Figure 3: (a),(b) White vertices in terminal edges. (c),(d),(e) BW-vertices.

Lemma 3.1 ([10, Lemma 3.1]) In a minimal chart Γ , for each BW-vertex in Γ_m , the two edges of label m containing the BW-vertex are oriented inward or outward at the BW-vertex simultaneously if each of the two edges is not a terminal edge (see Fig. 3(d) and (e)).

Let X be a set in a chart Γ . Let

w(X) = the number of white vertices in X.

Lemma 3.2 ([10, Lemma 3.2(1)]) Let Γ be a minimal chart, and m a label of Γ . Let G be a connected component of Γ_m . If $1 \leq w(G)$, then $2 \leq w(G)$.

We call an *oval*, a *skew* θ -curve the two graphs as shown in Fig. 4(a),(b) respectively.

Lemma 3.3 ([11, Theorem 1.3]) If there exists a minimal chart Γ of type (m; 2, 3, 2), then each of Γ_{m+1} and Γ_{m+2} contains either the union of an oval and a skew θ -curve, or one of two graphs as shown in Fig. 5.

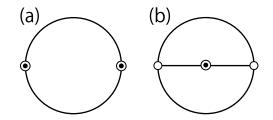


Figure 4: (a) An oval. (b) A skew θ -curve.

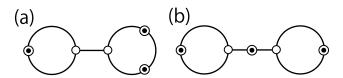


Figure 5: Graphs with three black vertices.

4 RO-families of pseudo charts

In this section we consider a minimal chart Γ of type (m; 2, 3, 2) such that Γ_{m+1} contains either an oval, or one of the two graphs as shown in Fig. 5. We investigate that the chart Γ contains what kind of pseudo charts.

Let Γ be a chart. Suppose that an object consists of some edges of Γ , arcs in edges of Γ and arcs around white vertices. Then the object is called a *pseudo chart*.

Let Γ be a chart, D a disk, and G a pseudo chart with $G \subset D$. Let $r: D \to D$ be a reflection of D, and G^* the pseudo chart obtained from G by changing the orientations of all of the edges. Then the set $\{G, G^*, r(G), r(G^*)\}$ is called the RO-family of the pseudo chart G.

In our argument, we often need a name for an unnamed edge by using a given edge and a given white vertex. For the convenience, we use the following naming: Let e', e_i, e'' be three consecutive edges containing a white vertex w_j . Here, the two edges e' and e'' are unnamed edges. There are six arcs in a neighborhood U of the white vertex w_j . If the three arcs $e' \cap U$, $e_i \cap U$, $e'' \cap U$ lie anticlockwise around the white vertex w_j in this order, then e' and e'' are denoted by a_{ij} and b_{ij} respectively (see Fig. 6). There is a possibility $a_{ij} = b_{ij}$ if they contain only one white vertex.

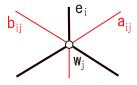


Figure 6: The three edges a_{ij} , e_i , b_{ij} are consecutive edges around the white vertex w_j .

Lemma 4.1 ([11, Lemma 8.3]) Let Γ be a minimal chart of type (m; 2, 3, 2).

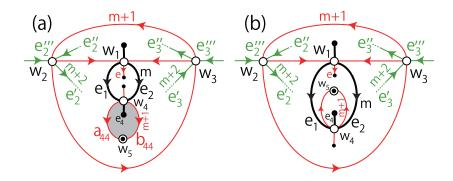


Figure 7: Pseudo charts containing a skew θ -curve and an oval of label m+1.

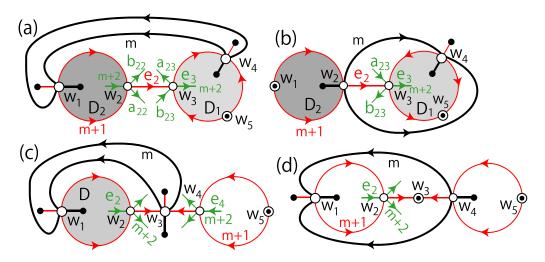


Figure 8: (a),(b) Pseudo charts containing the graph as shown in Fig. 5(a). (c),(d) Pseudo charts containing the graph as shown in Fig. 5(b).

If Γ_{m+1} contain an oval, then Γ contains one of the RO-families of the two pseudo charts as shown in Fig. 7.

Lemma 4.2 ([11, Lemma 8.4]) Let Γ be a minimal chart of type (m; 2, 3, 2). If Γ_{m+1} contains the graph as shown in Fig. 5(a), then Γ contains one of the RO-families of the two pseudo charts as shown in Fig. 8(a), (b).

Lemma 4.3 ([11, Lemma 8.5]) Let Γ be a minimal chart of type (m; 2, 3, 2). If Γ_{m+1} contains the graph as shown in Fig. 5(b), then Γ contains one of the RO-families of the two pseudo charts as shown in Fig. 8(c), (d).

Lemma 4.4 Let Γ be a minimal chart of type (m; 2, 3, 2). If Γ_{m+2} contains one of the two graphs as shown in Fig. 5, then Γ contains one of the RO-families of the four pseudo charts as shown in Fig. 9.

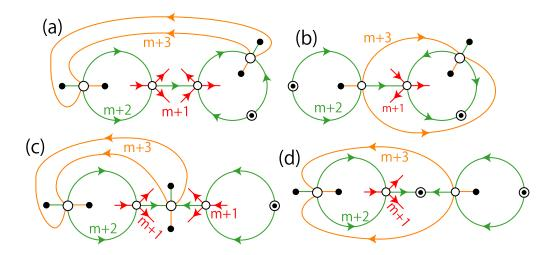


Figure 9: (a),(b) Pseudo charts containing the graph as shown in Fig. 5(a). (c),(d) Pseudo charts containing the graph as shown in Fig. 5(b).

Proof. Let Γ be a minimal chart of type (m; 2, 3, 2) such that Γ_{m+2} contains the graph as shown in Fig. 5(a). Let Γ' be the chart obtained from Γ by changing labels \cdots , $m, m+1, m+2, m+3, \cdots$ into \cdots , $m+3, m+2, m+1, m, \cdots$, respectively. Then Γ' is a minimal chart of type (m; 2, 3, 2) such that Γ'_{m+1} contains the graph as shown in Fig. 5(a). Thus by Lemma 4.2, the chart Γ' contains one of the RO-families of the two pseudo charts as shown in Fig. 8(a),(b). Hence Γ contains one of the RO-families of the two pseudo charts as shown in Fig. 9(a),(b).

Similarly we can show this lemma for the case that Γ_{m+2} contains the graph as shown in Fig. 5(b).

5 Rings

In this section, we give two examples of non minimal charts Γ of type (m; 2, 3, 2) such that Γ_{m+1} contains an oval.

Lemma 5.1 ([8, Lemma 6.1]) Let Γ be a minimal chart. Let C be a ring or a non simple hoop, and D a disk with $\partial D = C$. If $w(\Gamma \cap D) = 1$, then Γ is C-move equivalent to the minimal chart $Cl(\Gamma - C)$.

Let Γ be a chart, m a label of Γ , D a disk with $\partial D \subset \Gamma_m$, and k a positive integer. If ∂D contains exactly k white vertices, then D is called a k-angled disk of Γ_m . Note that the boundary ∂D may contain crossings.

Let Γ be a chart, and m a label of Γ . An edge of label m is called a *feeler* of a k-angled disk D of Γ_m if the edge intersects $N-\partial D$ where N is a regular neighborhood of ∂D in D.

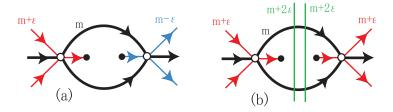


Figure 10: m is a label, and $\varepsilon \in \{+1, -1\}$.

Lemma 5.2 ([7, Corollary 5.8]) Let Γ be a minimal chart. Let D be a 2-angled disk of Γ_m with at most one feeler. If $w(\Gamma \cap \text{Int}D) = 0$, then a regular neighborhood of D contains one of two pseudo charts as shown in Fig. 10.

Let Γ be a chart, and m a label of Γ . Let L be the closure of a connected component of the set obtained by taking out all the white vertices from Γ_m . If L contains at least one white vertex but does not contain any black vertex, then L is called an *internal edge of label* m. Note that an internal edge may contain a crossing of Γ .

A simple arc α in a compact surface F is said to be *proper* if $\alpha \cap \partial F = \partial \alpha$.

Lemma 5.3 Let Γ be a chart of type (m; 2, 3, 2). If Γ contains one of the two pseudo charts as shown in Fig. 11(a),(b), then Γ is not minimal.

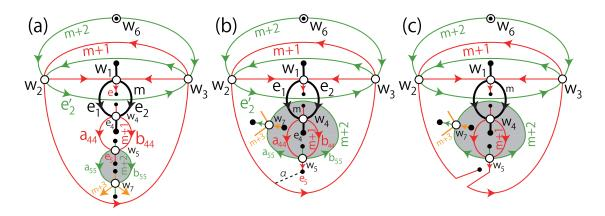


Figure 11: (a) The gray region F_2 does not contain w_4 . (b) The gray region F_2 contains w_4 . (c) The terminal edge of label m+1 at w_2 is not middle at w_2 .

Proof. Suppose that Γ is minimal. We use the notations as shown in Fig. 11(a),(b), where a_{44} , b_{44} are internal edges of label m+1 at w_4 , e_2' is the internal edge of label m+2 connecting w_2 and w_3 , and a_{55} , b_{55} are internal edges of label m+2 at w_5 .

Since $w_1, w_2, w_3, w_4, w_5 \in \Gamma_{m+1}, w_6, w_7 \in \Gamma_{m+2}$ and Γ is of type (m; 2, 3, 2), we have

(1) Γ_{m+3} contains exactly two white vertices w_6, w_7 .

Let D_1 be the 3-angled disk of Γ_{m+1} with $\partial D_1 \ni w_1, w_2, w_3$ and $D_1 \ni w_4$. Claim 1. There is no ring of label m+2 in D_1 .

Proof of Claim 1. Suppose that there exists a ring R of label m+2 in D_1 . Then the ring R does not intersect the two internal edges a_{44} , b_{44} of label m+1 and the three internal edges e'_2 , a_{55} , b_{55} of label m+2. Thus the ring R is contained in a connected component of $\operatorname{Int} D_1 - (a_{44} \cup b_{44} \cup e'_2 \cup a_{55} \cup b_{55})$, say F. Since each connected component of $\operatorname{Int} D_1 - (a_{44} \cup b_{44} \cup e'_2 \cup a_{55} \cup b_{55})$ does not contain any white vertex, the ring R does not bound a disk in F by Assumption 4. Hence F is the open annulus with $\partial F \supset e'_2 \cup a_{55} \cup b_{55}$.

Since $w_7 \in \partial F$ and $w_6 \notin D_1$, the two white vertices w_6, w_7 of Γ_{m+3} is separated by the ring R of label m+2. Thus by (1), there exists a connected component of Γ_{m+3} with only one white vertex. This contradicts Lemma 3.2. Hence there is no ring of label m+2 in D_1 . Hence Claim 1 holds. \square

Claim 2. By C-moves without changing type of charts, we can assume that there is no ring of label m, m + 1 in D_1 .

Proof of Claim 2. Suppose that there exists a ring R of label m or m+1 in D_1 . Then by the similar way of the proof of Claim 1, the ring R bounds a disk containing only one white vertex w_7 . Hence by Lemma 5.1, the chart Γ is C-move equivalent to $Cl(\Gamma - R)$. Thus we can assume that there is no ring of label m, m+1 in D_1 . Hence Claim 2 holds.

Now we are ready to prove Lemma 5.3. Suppose that Γ contains the pseudo chart as shown in Fig. 11(a). Let D be the 2-angled disk of Γ_m in D_1 with $\partial D \ni w_1, w_2$. Then $e'_2 \cap D$ is a proper arc of D of label m+2. By Lemma 5.2, a regular neighborhood of D contains the pseudo chart as shown in Fig. 10(b). Thus there exists another proper arc of D contained in a ring of label m+2. This contradicts Claim 1.

Suppose that Γ contains the pseudo chart as shown in Fig. 11(b). Let e_5 be the terminal edge of label m+1 at w_5 . Let α be an arc in D_1 connecting the black vertex of e_5 and a point in ∂D_1 (see Fig. 11(b)). By Claim 1 and Claim 2, we can assume that $(\Gamma_m \cup \Gamma_{m+1} \cap \Gamma_{m+2}) \cap \operatorname{Int}\alpha = \emptyset$. Thus we can apply C-II moves and a C-I-M2 move between the edge e_5 and ∂D_1 along the arc α so that we obtain a new terminal edge of label m+1 at w_2 not middle at w_2 (see Fig. 11(c)). This contradicts Assumption 2.

Therefore Γ is not minimal. We complete the proof of Lemma 5.3. \square

6 IO-Calculation

In this section, we review a useful technic, called IO-Calculation.

Let Γ be a chart, and v a vertex. Let α be a short arc of Γ in a small neighborhood of v with $v \in \partial \alpha$. If the arc α is oriented to v, then α is called an inward arc, and otherwise α is called an outward arc.

Let Γ be an n-chart. Let F be a closed domain with $\partial F \subset \Gamma_{k-1} \cup \Gamma_k \cup \Gamma_{k+1}$ for some label k of Γ , where $\Gamma_0 = \emptyset$ and $\Gamma_n = \emptyset$. By Condition (iii) for charts, in a small neighborhood of each white vertex, there are three inward arcs and three outward arcs. Also in a small neighborhood of each black vertex, there exists only one inward arc or one outward arc. We often use the following fact, when we fix (inward or outward) arcs near white vertices and black vertices:

(*) The number of inward arcs contained in $F \cap \Gamma_k$ is equal to the number of outward arcs in $F \cap \Gamma_k$.

When we use this fact, we say that we use *IO-Calculation with respect to* Γ_k in F. For example, in a minimal chart Γ , consider the pseudo chart as shown in Fig. 12 where

- (1) F is an annulus with $\partial F \subset \Gamma_{k-1}$,
- (2) v_1, v_2, v_3, v_4, v_5 are white vertices in ∂F with $v_1, v_4 \in \Gamma_{k-2} \cap \Gamma_{k-1}$ and $v_2, v_3, v_5 \in \Gamma_{k-1} \cap \Gamma_k$,
- (3) e_2 is an edge of label k oriented outward at v_2 ,
- (4) e_3 is an edge of label k oriented inward at v_3 but not middle at v_3 ,
- (5) a_{55}, b_{55} are edges of label k oriented outward at v_5 but not middle at v_5 .

Then we can show that $w(\Gamma \cap \text{Int} F) \geq 1$. Suppose $w(\Gamma \cap \text{Int} F) = 0$. By (4) and (5), none of e_3, a_{55}, b_{55} are middle at v_3 or v_5 . Thus by Assumption 2,

(6) none of e_3 , a_{55} , b_{55} are terminal edges.

If e_2 is a terminal edge, then the number of inward arcs in $F \cap \Gamma_k$ is two, but the number of outward arcs in $F \cap \Gamma_k$ is three. This contradicts the fact (*). If e_2 is not a terminal edge, then we have the same contradiction. Thus $w(\Gamma \cap \text{Int} F) \geq 1$. Instead of the above argument, we just say that

we have $w(\Gamma \cap \operatorname{Int} F) \geq 1$ by IO-Calculation with respect to Γ_k in F.

Lemma 6.1 (Triangle Lemma) ([9, Lemma 8.3(2)]) For a minimal chart Γ , if there exists a 3-angled disk D_1 of Γ_m without feelers in a disk D as shown in Fig. 13(a), then $w(\Gamma \cap \operatorname{Int} D_1) \geq 1$.

Corollary 6.2 (Corollary of Triangle Lemma) Let Γ be a minimal chart. Let D_1 be a 3-angled disk of Γ_m with at most one feeler in a disk D as shown in Fig. 13(b). Let w_1, w_2, w_3 be the white vertices in ∂D_1 with $w_1, w_2 \in \Gamma_{m+\varepsilon}$ ($\varepsilon \in \{+1, -1\}$). If $w_3 \in \Gamma_{m-\varepsilon}$, then $w(\Gamma \cap \operatorname{Int} D_1) \geq 1$.

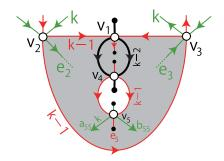


Figure 12: The gray region is the annulus F.

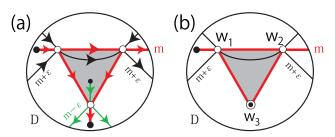


Figure 13: The gray region is the 3-angled disk D_1 . The thick lines are edges of label m, and $\varepsilon \in \{+1, -1\}$.

Proof. Let e be the terminal edge of label m at w_3 . Without loss of generality we can assume that the edge e is oriented outward at w_3 .

If $e \not\subset D_1$, then the 3-angled disk D_1 is as shown in Fig. 13(a). Thus by Lemma 6.1, we have $w(\Gamma \cap \operatorname{Int} D_1) \geq 1$.

If $e \subset D_1$, then there exist two internal edges e', e'' (possibly terminal edges) of label $m - \varepsilon$ at w_3 in D_1 . By Assumption 2, neither e' nor e'' is a terminal edge, and both of e', e'' are oriented outward at w_3 . Thus we have $w(\Gamma \cap \text{Int}D_1) \geq 1$ by IO-Calculation with respect to $\Gamma_{m-\varepsilon}$ in D_1 .

7 X-change Lemma

In this section we investigate a minimal chart Γ of type (m; 2, 3, 2) such that Γ_{m+1} contains an oval. We shall show that the chart Γ contains the pseudo chart as shown in Fig. 17(a) by C-moves without changing types of charts.

Let Γ and Γ' be C-move equivalent charts. Suppose that a pseudo chart X of Γ is also a pseudo chart of Γ' . Then we say that Γ is modified to Γ' by C-moves keeping X fixed. In Fig. 14, we give examples of C-moves keeping pseudo charts fixed.

Let Γ be a chart and m a label. An oval G of Γ_{m+1} is said to be *special*, if there exists a 2-angled disk D of Γ_{m+1} without feelers such that $\partial D \subset G$, $w(\Gamma \cap \text{Int}D) = 0$, the disk D contains a terminal edge of label m and a terminal edge of label m+2, but D does not contain any free edges, hoops nor crossings (see Fig. 15(a)).

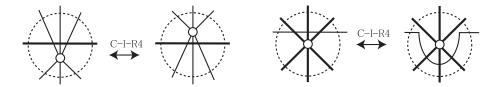


Figure 14: C-moves keeping thicken figures fixed.

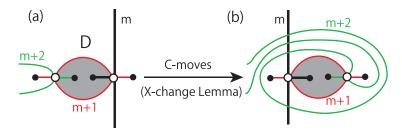


Figure 15: The gray regions are the disk D.

Lemma 7.1 ([3, Lemma 6.1 and Lemma 6.3]) Let Γ be a chart. Let G be an oval of Γ_{m+1} and D a 2-angled disk of Γ_{m+1} without feelers such that $\partial D \subset G$ and $w(\Gamma \cap \operatorname{Int} D) = 0$.

- (a) (X-change Lemma) If G is a special oval in a minimal chart Γ , then the chart Γ is C-move equivalent to the chart obtained from Γ by replacing a regular neighborhood of D with the pseudo chart as shown in Fig. 15(b).
- (b) If D contains a terminal edge of label m and a terminal edge of label m+2, then G can be modified to a special oval by C-moves in a regular neighborhood of D keeping $G \cup \Gamma_m \cup \Gamma_{m+2}$ fixed.

Lemma 7.2 ([10, Lemma 4.4(2)]) Let Γ be a minimal chart, and m a label of Γ . Let D be a 2-angled disk of Γ_m with exactly one feeler. If $w(\Gamma \cap \text{Int} D) = 1$, then a regular neighborhood of D contains one of the RO-family of the pseudo chart as shown in Fig. 16.

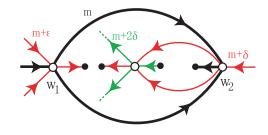


Figure 16: m is a label, $\varepsilon, \delta \in \{+1, -1\}$.

Lemma 7.3 Let Γ be a minimal chart of type (m; 2, 3, 2). If Γ contains the pseudo chart as shown in Fig. 7(a), then the chart Γ is C-move equivalent to

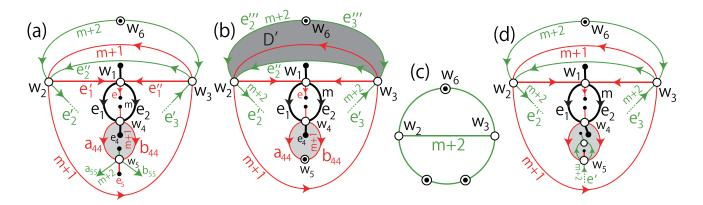


Figure 17: The light gray regions are the disk E. The dark gray region is the disk D'.

a minimal chart of type (m; 2, 3, 2) containing the pseudo chart as shown in Fig. 17(a). Moreover $e'_2 = e'_3$ and $a_{55} \cap b_{55}$ contains a white vertex different from w_5 , where $e'_2, e'_3, a_{55}, b_{55}$ are internal edges of label m+2 at w_2, w_3, w_5, w_5 respectively.

Proof. We use the notations as shown in Fig. 7(a). Now Γ_{m+1} contains a skew θ -curve (see Fig. 7(a)). The skew θ -curve separates S^2 into three disks. Let D_1, D_2, D_3 be the three disks such that $D_1 \supset a_{44} \cup b_{44}$, the disk D_2 contains the terminal edge of label m at w_1 , and D_3 is a 2-angled disk.

Let e'_2, e''_2, e'''_2 be internal edges (possibly terminal edges) of label m+2 at w_2 in D_1, D_2, D_3 respectively. Let e'_3, e''_3, e'''_3 be internal edges (possibly terminal edges) of label m+2 at w_3 in D_1, D_2, D_3 respectively (see Fig. 7(a)). Then

- (1) the two edges e_2''' , e_3''' are oriented inward at w_2 , w_3 respectively,
- (2) the edge e'_2 is oriented outward at w_2 .

Claim 1. $w(\Gamma \cap \operatorname{Int} D_3) \geq 1$.

Proof of Claim 1. We can show that neither e_2''' nor e_3''' is middle at w_2 or w_3 . Thus by Assumption 2,

(3) neither e_2''' nor e_3''' is a terminal edge.

Hence (1) implies that $w(\Gamma \cap \text{Int}D_3) \geq 1$ by IO-Calculation with respect to Γ_{m+2} in D_3 . Thus Claim 1 holds.

We shall show $w_5 \in \Gamma_{m+1} \cap \Gamma_{m+2}$. Since $w_1, w_2 \in \Gamma_m \cap \Gamma_{m+1}, w_5 \in \Gamma_{m+1}$ and since Γ is of type (m; 2, 3, 2), we have $w_5 \in \Gamma_{m+1} \cap \Gamma_{m+2}$.

Let e_5 be the terminal edge of label m+1 at w_5 , and a_{55} , b_{55} the internal edges (possibly terminal edges) of label m+2 at w_5 such that a_{55} , e_5 , b_{55} are consecutive edges at w_5 . Since a_{44} , b_{44} are oriented from w_4 to w_5 , by Assumption 2

- (4) the two edges a_{55} , b_{55} are oriented outward at w_5 ,
- (5) neither a_{55} nor b_{55} is a terminal edge.

Let E be the 2-angled disk of Γ_{m+1} in D_1 with $\partial E = a_{44} \cup b_{44}$.

Claim 2. If $e_5 \subset E$, then $w(\Gamma \cap \operatorname{Int} E) \geq 1$, otherwise $w(\Gamma \cap (\operatorname{Int} D_1 - E)) \geq 1$.

Proof of Claim 2. If $e_5 \subset E$, then (4) and (5) imply that $w(\Gamma \cap \text{Int} E) \geq 1$ by IO-Calculation with respect to Γ_{m+2} in E.

If $e_5 \not\subset E$, then considering as $F = Cl(D_1 - E)$ and k = m + 2 in the example of IO-Calculation in Section 6, we have $w(\Gamma \cap (\operatorname{Int} D_1 - E)) \geq 1$. Hence Claim 2 holds.

Claim 3. $w(\Gamma \cap \text{Int}D_1) = 3$, $w(\Gamma \cap \text{Int}D_2) = 0$, and $w(\Gamma \cap \text{Int}D_3) = 1$. Proof of Claim 3. Since $E \subset \text{Int}D_1$, we have $w(\Gamma \cap \text{Int}D_1) \geq 3$ by Claim 2. By Claim 1, we have $w(\Gamma \cap \text{Int}D_3) \geq 1$.

Suppose that $w(\Gamma \cap \text{Int}D_1) > 3$ or $w(\Gamma \cap \text{Int}D_2) > 0$ or $w(\Gamma \cap \text{Int}D_3) > 1$. Since Γ is of type (2,3,2), we have $w(\Gamma) = 7$. Since the skew θ -curve in Γ_{m+1} contains exactly three white vertices,

 $7 = w(\Gamma) = 3 + w(\Gamma \cap \text{Int}D_1) + w(\Gamma \cap \text{Int}D_2) + w(\Gamma \cap \text{Int}D_3) > 3 + 3 + 0 + 1 = 7.$ This is a contradiction. Hence Claim 3 holds.

Claim 4. $e_2'' = e_3''$ and $e_2''' \cap e_3'''$ contains a white vertex. Moreover the chart Γ contains the pseudo chart as shown in Fig. 17(b).

Proof of Claim 4. We can show that the edge e_2'' is not a terminal edge by Assumption 2. Since $w(\Gamma \cap \text{Int}D_2) = 0$ by Claim 3, we have $e_2'' = e_3''$.

By (1) and (3), both edges e_2''', e_3''' contain white vertices w', w'' different from w_2, w_3 respectively. Since $w(\Gamma \cap \operatorname{Int} D_3) = 1$ by Claim 3, the white vertices w', w'' are the same vertex. Hence $e_2''' \cap e_3'''$ contains a white vertex, say w_6 . Moreover there exists a terminal edge of label m+2 at w_6 , i.e. w_6 is a BW-vertex with respect to Γ_{m+2} . Hence the chart Γ contains the pseudo chart as shown in Fig. 17(b). Thus Claim 4 holds.

Claim 5. The edge e'_2 is not a terminal edge.

Proof of Claim 5. Let D' be the 3-angled disk of Γ_{m+2} with $\partial D' = e_2'' \cup e_2''' \cup e_3'''$ and $w(\Gamma \cap \operatorname{Int} D') = 0$ (see Fig. 17(b)).

If e_2' is a terminal edge, then $w(\Gamma \cap \text{Int}D') \geq 1$ by Triangle Lemma (Lemma 6.1). This is a contradiction. Hence edge e_2' is not a terminal edge. Thus Claim 5 holds.

By Claim 2 and the first equation of Claim 3, we have the following claim: **Claim 6.** If $e_5 \subset E$, then $w(\Gamma \cap \text{Int}E) = 1$ and $w(\Gamma \cap (\text{Int}D_1 - E)) = 0$, otherwise $w(\Gamma \cap (\text{Int}D_1 - E)) = 1$.

If $e_5 \subset E$, then let w_7 be the white vertex in IntE, otherwise let w_7 be the white vertex in $\text{Int}D_1 - E$.

Now we are ready to prove Lemma 7.3. There are two cases: (i) $e_5 \not\subset E$, (ii) $e_5 \subset E$.

Case (i). By $e_5 \not\subset E$, the chart Γ contains the pseudo chart as shown in Fig. 17(a). We shall show that $e_2' = e_3'$ and $a_{55} \cap b_{55} \ni w_7$.

By Claim 5, the edge e'_2 is not a terminal edge. Thus by (2),(4) and Claim 6, we have $e'_2 = e'_3$ or $e'_2 \ni w_7$. Similarly by (2),(4),(5) and Claim 6, we can show that $(a_{55} = e'_3 \text{ or } a_{55} \ni w_7)$ and $(b_{55} = e'_3 \text{ or } b_{55} \ni w_7)$. Therefore $(e'_2 = e'_3, a_{55} \ni w_7, b_{55} \ni w_7)$ or $(e'_2 \ni w_7, a_{55} \ni w_7, b_{55} \ni w_7)$ or $(e'_2 \ni w_7, a_{55} \ni w_7, b_{55} \models e'_3)$.

For the second case and third case, the graph Γ_{m+2} contains the graph as shown in Fig. 17(c). However by Lemma 3.3, the graph Γ_{m+2} does not contain the graph as shown in Fig. 17(c). Thus the second case and third case do not occur. Hence $e'_2 = e'_3$, $a_{55} \cap b_{55} \ni w_7$.

Case (ii). By Claim 6, we have $w(\Gamma \cap \text{Int} E) = 1$. Thus by Lemma 7.2, the disk E contains the pseudo chart as shown in Fig. 16 (see Fig. 17(d)). Hence $a_{55} \cap b_{55} \ni w_7$.

Now, the edge e'_3 is oriented inward at w_3 but not middle at w_3 . Thus by Assumption 2, the edge e'_3 is not a terminal edge. Hence by Claim 5, we have $e'_2 = e'_3$.

Let e' be an internal edge (possibly terminal edge) of label m+2 at w_5 in $Cl(D_1-E)$. Since $w(\Gamma \cap (\operatorname{Int} D_1-E))=0$ by Claim 6, the condition $e'_2=e'_3$ implies that the edge e' is a terminal edge.

Hence by Lemma 7.1(b) there exists a special oval of label m+2 by C-moves without changing the type of charts. Thus by X-change Lemma (Lemma 7.1(a)), the chart Γ is C-move equivalent to a minimal chart of type (m; 2, 3, 2) containing the pseudo chart as shown in Fig. 17(a).

Therefore, we complete the proof of Lemma 7.3.

Similarly by applying several times of Lemma 7.1, we can show the following lemma.

Lemma 7.4 Let Γ be a minimal chart of type (m; 2, 3, 2). If Γ contains the pseudo chart as shown in Fig. 7(b), then the chart Γ is C-move equivalent to a minimal chart of type (m; 2, 3, 2) containing the pseudo chart as shown in Fig. 17(a). Moreover $e'_2 = e'_3$ and $a_{55} \cap b_{55}$ contains a white vertex different from w_5 .

8 Disk Lemma

In this section we shall show that neither Γ_{m+1} nor Γ_{m+2} contains an oval for any minimal chart Γ of type (m; 2, 3, 2).

Let Γ be a chart, and D a disk. Let α be a simple arc in ∂D , and γ a simple arc in an internal edge of label k. The simple arc γ is called a (D,α) -arc of label k provided that $\partial \gamma \subset \operatorname{Int} \alpha$ and $\operatorname{Int} \gamma \subset \operatorname{Int} D$. If there is no (D,α) -arc in Γ , then the chart Γ is said to be (D,α) -arc free.

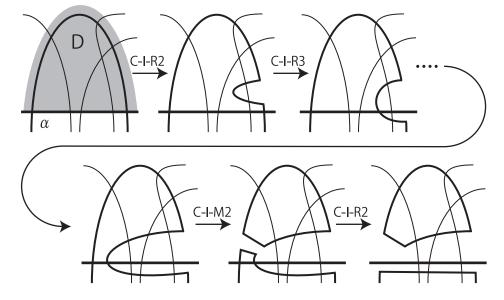


Figure 18: The gray region is the disk D.

Lemma 8.1 (New Disk Lemma) ([13, Lemma 7.1], cf. [6, Lemma 3.2]) Let Γ be a chart and D a disk whose interior does not contain a white vertex nor a black vertex of Γ . Let α be a simple arc in ∂D such that Int α does not contain a white vertex nor a black vertex of Γ . Let V be a regular neighborhood of α . Suppose that the arc α is contained in an internal edge of some label k of Γ . Then by applying C-I-M2 moves, C-I-R2 moves, and C-I-R3 moves in V, there exists a (D, α) -arc free chart Γ' obtained from the chart Γ keeping α fixed (see Fig. 18).

Lemma 8.2 ([9, Lemma 8.2]) Let Γ be a chart, e an internal edge of label m, and w_1, w_2 the white vertices in e. Suppose $w_1 \in \Gamma_{m-1}$ and $w_2 \in \Gamma_{m+1}$. Then for any neighborhood V of the edge e, there exists a chart Γ' obtained from the chart Γ by C-I-R2 moves, C-I-R3 moves and C-I-R4 moves in V keeping $\Gamma_{m-1} \cup \Gamma_m \cup \Gamma_{m+1}$ fixed such that the edge e does not contain any crossings.

Lemma 8.3 ([11, Lemma 7.1]) Let G be one of 12 graphs as shown in Fig. 3 and Fig. 4 in [11]. If for any minimal chart Γ of type (m; 2, 3, 2), the graph Γ_{m+1} does not contain the graph G, then the graph Γ_{m+2} does not contain the graph G.

Since the four graphs as shown in Fig. 4 and Fig. 5 are four graphs in the 12 graphs of the above lemma, we have the following lemma:

Lemma 8.4 Let G be one of four graphs as shown in Fig. 4 and Fig. 5. If for any minimal chart Γ of type (m; 2, 3, 2), the graph Γ_{m+1} does not contain the graph G, then the graph Γ_{m+2} does not contain the graph G.

Proposition 8.5 (cf. [10, Lemma 6.3]) Let Γ be a minimal chart of type (m; 2, 3, 2). Then neither Γ_{m+1} nor Γ_{m+2} contains an oval.

Proof. Suppose that Γ_{m+1} contains an oval. By Lemma 4.1, Lemma 7.3 and Lemma 7.4, the chart Γ contains the pseudo chart as shown in Fig. 17(a), where $e'_2, e'_3, a_{55}, b_{55}$ are internal edges of label m+2 at w_2, w_3, w_5, w_5 respectively and

- (1) $e_2' = e_3'$,
- (2) $a_{55} \cap b_{55}$ contains a white vertex different from w_5 , say w_7 .

Since $w_1, w_2, w_3, w_4, w_5 \in \Gamma_{m+1}, w_6, w_7 \in \Gamma_{m+2}$ and since Γ is of type (m; 2, 3, 2), we have

- (3) Γ_{m+3} contains exactly two white vertices w_6, w_7 .
- By (1), the union $e'_2 \cup e''_2$ bounds a 2-angled disk of Γ_{m+2} . Let E' be the 2-angled disk of Γ_{m+2} with $\partial E' = e'_2 \cup e''_2$ and $\operatorname{Int} E' \ni w_1$.

Claim 1. Int E' contains exactly one white vertex w_1 .

Proof of Claim 1. It is possible that Int E' contains w_1, w_4, w_5, w_7 .

We shall show $w_7 \notin \text{Int} E'$. If $w_7 \in \text{Int} E'$, then the two white vertices w_6 and w_7 of Γ_{m+3} are separated by the simple closed curve $\partial E'$ of label m+2. Thus by (3) there exists a connected component of Γ_{m+3} with exactly one white vertex. This contradicts Lemma 3.2. Hence $w_7 \notin \text{Int} E'$.

We shall show that neither w_4 nor w_5 is contained in $\operatorname{Int} E'$. If one of w_4, w_5 is contained in $\operatorname{Int} E'$, then both of w_4 and w_5 are contained in $\operatorname{Int} E'$, because $\partial E' \subset \Gamma_{m+2}$ and $w_4, w_5 \in a_{44} \subset \Gamma_{m+1}$. Moreover $w_5 \in a_{55} \cap b_{55}$ implies $a_{55} \cup b_{55} \subset \operatorname{Int} E'$. Thus $w_7 \in a_{55} \cap b_{55}$ by (2) implies $w_7 \in \operatorname{Int} E'$. This is a contradiction. Hence neither w_4 nor w_5 is contained in $\operatorname{Int} E'$. Therefore $\operatorname{Int} E'$ contains exactly one white vertex w_1 . Thus Claim 1 holds.

Let e'_1, e''_1 be the internal edges of label m+1 at w_1 (see Fig. 17(a)). Then the arc $e'_1 \cup e''_1$ separates the disk E' into two disks. Let F_1 be one of the two disks with $\partial F_1 \supset e'_2$. By Claim 1, we have

(4) $w(\Gamma \cap \operatorname{Int} F_1) = 0.$

Let e_1, e_2 be the internal edges of label m connecting w_1 and w_4 .

Claim 2. We can assume that for each i = 1, 2 the intersection $e_i \cap e'_2$ is one point by C-moves in a neighborhood of F_1 keeping $\Gamma_{m+1} \cup \Gamma_{m+2} \cup \Gamma_{m+3}$ fixed (see Fig. 19(a)).

Proof of Claim 2. Since w_4 is contained in the outside of E' by Claim 1, for each i = 1, 2 the intersection $e_i \cap E'$ consists of an arc with w_1 and proper arcs of E'. Since F_1 is obtained from E' by cutting along the arc $e'_1 \cup e''_1$ in Γ_{m+1} ,

(5) $e_i \cap F_1 = e_i \cap E'$ consists of an arc with w_1 and (F_1, e'_2) -arcs of label m (see Fig 19(b)).

Let N be a regular neighborhood of the terminal edge e of label m+1 at w_1 in F_1 . Then $\widetilde{F_1} = Cl(F_1 - N)$ is a disk. By (4), we can apply New Disk Lemma (Lemma 8.1) for the disk $\widetilde{F_1}$ so that the chart Γ is $(\widetilde{F_1}, e'_2)$ -arc free. Thus by (5), $e_i \cap F_1$ is an arc with w_1 . Hence $e_i \cap e'_2$ is one point. Thus Claim 2 holds.

- By (3), we have $w_7 \in \Gamma_{m+3}$. Hence by (2), the edge a_{55} of label m+2 connects $w_5 \in \Gamma_{m+1}$ and $w_7 \in \Gamma_{m+3}$. Thus by Lemma 8.2 we can assume that
 - (6) the edge a_{55} does not contain any crossing.

Let F_2 be the 2-angled disk of Γ_{m+2} with $\partial F_2 = a_{55} \cup b_{55}$ and $w_6 \notin F_2$. Since $w_7 \in \partial F_2$, we have

- (7) $w(\Gamma_{m+3} \cap \text{Int} F_2) = 0$ by (3),
- (8) Int F_2 contains at most one white vertex w_4 .

Let e_7 be the terminal edge of label m+2 at w_7 .

Claim 3. $e_7 \not\subset F_2$.

Proof of Claim 3. Suppose $e_7 \subset F_2$. Then by (3), there exist two internal edges e'_7 , e''_7 (possibly terminal edges) of label m+3 at w_7 in F_2 . Since both of the edges a_{55} and b_{55} of label m+2 are oriented from w_5 to w_7 (see Fig. 19(a)), both of e'_7 and e''_7 are oriented outward at w_7 . Moreover by Assumption 2, neither e'_7 nor e''_7 is a terminal edge. Hence we have $w(\Gamma_{m+3} \cap \operatorname{Int} F_2) \geq 1$ by IO-Calculation with respect to Γ_{m+3} in F_2 . This contradicts (7). Thus $e_7 \not\subset F_2$. Hence Claim 3 holds.

Now we are ready to prove Proposition 8.5. There are two cases: (i) $F_2 \ni w_4$, (ii) $F_2 \not\ni w_4$.

Case (i). First we shall show that for each i = 1, 2, the intersection $e_i \cap \partial F_2$ is one point by C-moves in a neighborhood of F_2 keeping $\Gamma_{m+1} \cup \Gamma_{m+2} \cup \Gamma_{m+3}$ fixed (see Fig. 11(b)).

Since $w_4 \in \text{Int} F_2$ by the condition of Case (i), we have $a_{44} \cup b_{44} \subset F_2$. Let E be the 2-angled disk of Γ_{m+1} in F_2 with $\partial E = a_{44} \cup b_{44}$. By (8), we have

(9)
$$w(\Gamma \cap (\operatorname{Int} F_2 - E)) = 0.$$

Since for each i = 1, 2 the edge e_i connects the white vertex w_4 in $\text{Int} F_2$ and the white vertex w_1 in the outside of F_2 , the intersection $e_i \cap F_2$ consists of an arc with w_4 and proper arcs of F_2 . Moreover $\partial E \subset \Gamma_{m+1}$ and (6) imply

- (10) $e_i \cap F_2 = e_i \cap Cl(F_2 E),$
- (11) $e_i \cap F_2$ consists of an arc with w_4 and (F_2, b_{55}) -arcs of label m.

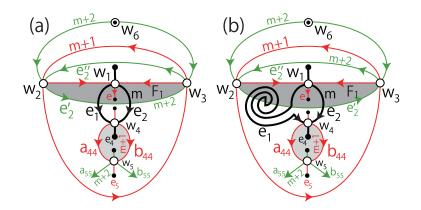


Figure 19: The dark gray regions are the disk F_1 . The light gray regions are the disk E.

By (7) and Claim 3, there exists a terminal edge e' of label m+3 at w_7 . Let e'' be the terminal edge of label m+1 at w_4 , and N' a regular neighborhood of $E \cup e' \cup e''$ in F_2 . Then $\widetilde{F_2} = Cl(F_2 - N')$ is a disk. Let $\widetilde{b_{55}} = b_{55} \cap \widetilde{F_2}$. By (9), we can apply New Disk Lemma (Lemma 8.1) for the disk $\widetilde{F_2}$ so that the chart Γ is $(\widetilde{F_2}, \widetilde{b_{55}})$ -arc free. Thus there is no $(\widetilde{F_2}, \widetilde{b_{55}})$ -arc of label m, i.e. there is no (F_2, b_{55}) -arcs of label m. Thus by (10) and (11) for each i=1,2, the intersection $e_i \cap F_2$ is an arc with w_4 . Therefore the chart Γ contains the pseudo chart as shown in Fig. 11(b). However by Lemma 5.3, the chart Γ is not minimal. This is a contradiction. Hence Case (i) does not occur.

Case (ii). Similarly we can show that $e_i \cap \partial F_2 = \emptyset$ for each i = 1, 2 by C-moves in a neighborhood of F_2 keeping $\Gamma_{m+1} \cup \Gamma_{m+2} \cup \Gamma_{m+3}$ fixed. Thus the chart Γ contains the pseudo chart as shown in Fig. 11(a). However by Lemma 5.3, the chart Γ is not minimal. This is a contradiction. Hence Case (ii) does not occur.

Therefore the graph Γ_{m+1} does not contain an oval. By Lemma 8.4, the graph Γ_{m+2} does not contain an oval. We complete the proof of Proposition 8.5.

By Lemma 3.3 and Proposition 8.5, we have the following corollary:

Corollary 8.6 If there exists a minimal chart Γ of type (m; 2, 3, 2), then each of Γ_{m+1} and Γ_{m+2} contains one of two graphs as shown in Fig. 5.

9 3-angled disks

In this section, we investigate a minimal chart Γ of type (m; 2, 3, 2) such that Γ_{m+1} contains the graph as shown in Fig. 5(a).

Let X be a set in a chart Γ . Let

c(X) = the number of crossings on X.

Let D be a k-angled disk of Γ_m for a minimal chart Γ . The pair of integers $(w(\Gamma \cap \text{Int}D), c(\Gamma \cap \partial D))$ is called the *local complexity with respect to* D, denoted by $\ell c(D; \Gamma)$. Let $\mathbb S$ be the set of all minimal charts each of which can be moved from Γ by C-moves in a regular neighborhood of D keeping ∂D fixed. The chart Γ is said to be *locally minimal with respect to* D if its local complexity with respect to D is minimal among the charts in $\mathbb S$ with respect to the lexicographic order.

Let Γ be a chart, and D a k-angled disk of Γ_m . If any feeler of D of label m is a terminal edge, then D is called a *special* k-angled disk.

Lemma 9.1 ([8, Theorem 1.2]) Let Γ be a minimal chart. Let D be a special 3-angled disk of Γ_m such that Γ is locally minimal with respect to D. If $w(\Gamma \cap \text{Int}D) \leq 1$, then a regular neighborhood of D contains one of the RO-families of the eight pseudo charts as shown in Fig. 20.

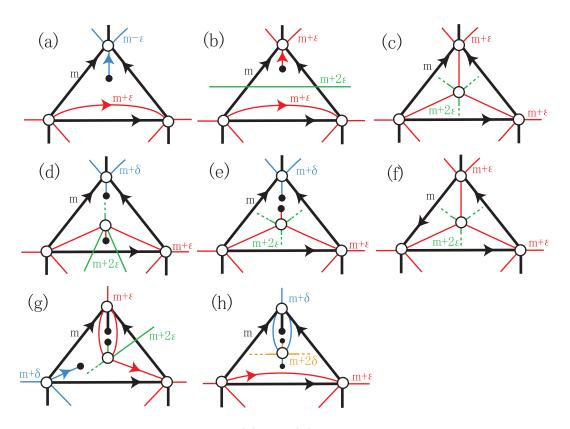


Figure 20: The 3-angled disks (g) and (h) have one feeler, the others do not have any feelers. m is a label, $\varepsilon, \delta \in \{+1, -1\}$.

Lemma 9.2 Let Γ be a minimal chart of type (m; 2, 3, 2). Suppose that Γ_{m+1} contains the graph as shown in Fig. 5(a). Let D_1 be a 3-angled disk of Γ_{m+1} with $w(\Gamma_{m+1} \cap \operatorname{Int} D_1) = 0$. If $w(\Gamma \cap \operatorname{Int} D_1) \leq 1$ and if Γ is locally minimal with respect to D_1 , then Γ contains one of the RO-families of the three pseudo charts as shown in Fig. 21.

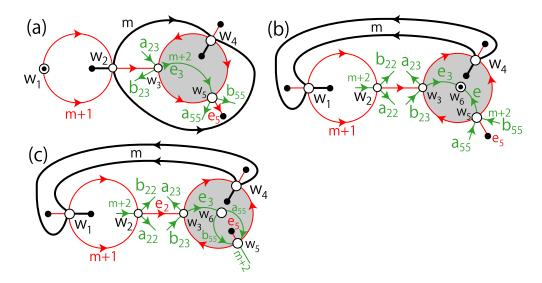


Figure 21: The gray regions are the disk D_1 .

Proof. By Lemma 4.2, the chart Γ contains one of the RO-families of the two pseudo charts as shown in Fig. 8(a),(b). We use the notations as shown in Fig. 8(a),(b), where

- (1) e_3 is an internal edge (possibly terminal edge) of label m+2 oriented outward at w_3 ,
- (2) $w_3 \in \Gamma_{m+2}, w_4 \in \Gamma_m$.

We shall show $w_5 \in \Gamma_{m+2}$. Since $w_5 \in \Gamma_{m+1}$, we have $w_5 \in \Gamma_m$ or $w_5 \in \Gamma_{m+2}$. Suppose $w_5 \in \Gamma_m$. Since one of w_1, w_2 is in Γ_m , by (2) the graph Γ_m contains at least three white vertices. This contradicts the fact that Γ is of type (m; 2, 3, 2). Hence we have $w_5 \in \Gamma_{m+2}$.

Since $w_4 \in \Gamma_m$ and $w_3, w_5 \in \Gamma_{m+2}$ by (2), a regular neighborhood $N(D_1)$ of D_1 contains one of the RO-families of the five pseudo charts as shown in Fig. 20(a),(d),(e),(g),(h) by Lemma 9.1.

Looking at Fig. 8(a),(b), we see that the terminal edge of label m+1 at w_4 is not contained in D_1 . Thus $N(D_1)$ does not contain one of the RO-family of the pseudo chart as shown in Fig. 20(h).

Let e_5 be the terminal edge of label m+1 at w_5 .

If $N(D_1)$ contains one of the RO-family of the pseudo chart as shown in Fig. 20(a), then $e_5 \not\subset D_1$ and $e_3 \ni w_5$. Thus by (1), the edge e_3 is oriented inward at w_5 . Hence Γ contains the pseudo chart as shown in Fig. 8(b). Thus Γ contains the pseudo chart as shown in Fig. 21(a).

If $N(D_1)$ contains one of the RO-families of the two pseudo charts as shown in Fig. 20(d),(e), then $e_5 \not\subset D_1$. Moreover there exists only one internal edge e of label m+2 at w_5 in D_1 such that $e \cap e_3$ is a BW-vertex with respect to Γ_{m+2} . Thus by (1) and Lemma 3.1, the edge e is oriented outward at w_5 . Hence Γ contains the pseudo chart as shown in Fig. 8(a). Thus Γ contains the pseudo chart as shown in Fig. 21(b).

If $N(D_1)$ contains one of the RO-family of the pseudo chart as shown in Fig. 20(g), then $e_5 \subset D_1$ and there exist two internal edges a_{55}, b_{55} of label m+2 at w_5 in D_1 such that $e_3 \cap a_{55} \cap b_{55}$ is a white vertex. Thus by (1) and Assumption 2, the edges a_{55}, b_{55} are oriented inward at w_5 . Hence Γ contains the pseudo chart as shown in Fig. 8(a). Thus Γ contains the pseudo chart as shown in Fig. 21(c).

10 Case of the graph as shown in Fig. 5(a)

In this section we shall show that neither Γ_{m+1} nor Γ_{m+2} contains the graph as shown in Fig. 5(a) for any minimal chart Γ of type (m; 2, 3, 2).

Let Γ be a chart, and m a label of Γ . A *loop* is a simple closed curve in Γ_m with exactly one white vertex (possibly with crossings).

Lemma 10.1 ([9, Theorem 1.1]) There is no loop in any minimal chart with exactly seven white vertices.

Lemma 10.2 Let Γ be a chart of type (m; 2, 3, 2). If Γ contains the pseudo chart as shown in Fig. 8(a), then Γ is not minimal.

Proof. Suppose that Γ is minimal. We use the notations as shown in Fig. 8(a), where

- $(1) \ w_2 \in \Gamma_{m+1} \cap \Gamma_{m+2},$
- (2) a_{22}, b_{22}, a_{23} are internal edges (possibly terminal edges) of label m+2 oriented outward at w_2, w_2, w_3 but not middle at w_2, w_2, w_3 , respectively,
- (3) b_{23} is an internal edge (possibly terminal edge) of label m+2 middle at w_3 .

By (2) and Assumption 2,

(4) none of a_{22}, b_{22}, a_{23} are terminal edges.

Let D_1 be the 3-angled disk of Γ_{m+1} with $\partial D_1 \ni w_3, w_4, w_5$ and $D_1 \supset e_3$ (see Fig. 8(a)). We can assume that

(5) Γ is locally minimal with respect to D_1 .

Claim 1. $w(\Gamma \cap \operatorname{Int} D_1) \geq 1$.

Proof of Claim 1. Suppose that $w(\Gamma \cap \text{Int}D_1) = 0$. Since Γ_{m+1} contains the graph as shown in Fig. 5(a), by (5) and Lemma 9.2 the chart Γ contains one of the RO-family of the pseudo chart as shown in Fig. 21(a). Thus $w_2 \in \Gamma_m$. This contradicts (1). Hence we have $w(\Gamma \cap \text{Int}D_1) \geq 1$. Thus Claim 1 holds.

Let D_2 be the 2-angled disk of Γ_{m+1} with $\partial D_2 \ni w_1, w_2$ and $D_1 \cap D_2 = \emptyset$ (see Fig. 8(a)).

Claim 2. $w(\Gamma \cap (S^2 - (D_1 \cup D_2))) \ge 1$.

Proof of Claim 2. Suppose that $w(\Gamma \cap (S^2 - (D_1 \cup D_2))) = 0$. Since a_{22}, b_{22}, a_{23} are oriented outward at w_2, w_2, w_3 respectively by (2), and since none of a_{22}, b_{22}, a_{23} are terminal edges by (4), we have $a_{22} = b_{23}$ and $b_{22} \cap a_{23} \ni w_5$ (see Fig. 22(a)). Thus the three white vertices w_2, w_3, w_5 are contained in the simple closed curve $C = a_{22} \cup b_{22} \cup a_{23}$ of Γ_{m+2} with w(C) = 3. Hence by Corollary 8.6, the graph Γ_{m+2} contains the graph as shown in Fig. 5(a). Thus by Lemma 4.4, the simple closed curve C contains one white vertex in Γ_{m+3} (see Fig. 9(a),(b)). However all of the white vertices w_2, w_3, w_5 in C are contained in $\Gamma_{m+1} \cap \Gamma_{m+2}$. This is a contradiction. Hence $w(\Gamma \cap (S^2 - (D_1 \cup D_2))) \ge 1$. Thus Claim 2 holds.

Claim 3.
$$w(\Gamma \cap \operatorname{Int} D_1) = 1$$
 and $w(\Gamma \cap (S^2 - (D_1 \cup D_2))) = 1$.

Proof of Claim 3. Since D_2 is a 2-angled disk, we have $w(\Gamma \cap D_2) \geq 2$. Since D_1 is a 3-angled disk, we have $w(\Gamma \cap \partial D_1) = 3$. Thus

$$w(\Gamma \cap D_1) = w(\Gamma \cap \partial D_1) + w(\Gamma \cap \operatorname{Int} D_1) = 3 + w(\Gamma \cap \operatorname{Int} D_1).$$

Hence

Thus

$$2 \ge w(\Gamma \cap \operatorname{Int} D_1) + w(\Gamma \cap (S^2 - (D_1 \cup D_2))).$$

Hence Claim 1 and Claim 2 imply Claim 3.

By Claim 3, there exists a white vertex in $\operatorname{Int} D_1$, say w_6 , and there exists a white vertex in $S^2 - (D_1 \cup D_2)$, say w_7 . Since Γ is of type (m; 2, 3, 2) and since $w_1, w_2, w_3, w_4, w_5 \in \Gamma_{m+1}$, we have

(6) the graph Γ_{m+3} contains only two white vertices w_6, w_7 .

Since $w(\Gamma \cap \text{Int}D_1) = 1$ by Claim 3, the chart Γ contains one of the RO-families of the two pseudo charts as shown in Fig. 21(b),(c) by (5) and Lemma 9.2. Hence there are two cases.

- Case (i). Suppose that the chart Γ contains one of the RO-family of the pseudo chart as shown in Fig. 21(b). We use the notations as shown in Fig. 21(b), where
- (7) both internal edges e_3 , e of label m + 2 are oriented inward at w_6 , and a_{55} , b_{55} are internal edges (possibly terminal edges) of label m + 2 at w_5 not middle at w_5 . Thus by Assumption 2,
 - (8) neither a_{55} nor b_{55} is a terminal edge.

By Corollary 8.6, the graph Γ_{m+2} contains one of the two graphs as shown in Fig. 5. Hence there are two cases.

If Γ_{m+2} contains the graph as shown in Fig. 5(a), then the white vertex w_6 must contain the simple closed curve C of label m+2 with w(C)=3. Thus by (8), we have $b_{55}=a_{23}$ and $C=b_{55}\cup e_3\cup e$. Hence the edge b_{23} is a terminal edge, $a_{22}\cap b_{22}\cap a_{55}\ni w_7$ (see Fig. 22(b)).

Since both of a_{22} and b_{22} of label m+2 are oriented from w_2 to w_7 by (2), there exist two internal edges e'_7, e''_7 (possibly terminal edges) of label m+3 oriented outward at w_7 but not middle at w_7 . Thus by Assumption 2, neither e'_7 nor e''_7 is a terminal edge. Hence by Lemma 10.1 and (6), we have $e'_7 \cap e''_7 \ni w_6$. Thus the two edges e'_7, e''_7 of label m+3 are oriented inward at w_6 . However by (7) there exist four edges oriented inward at w_6 . This contradicts Condition (iii) of the definition of a chart. Hence Γ_{m+2} does not contain the graph as shown in Fig. 5(a).

If Γ_{m+2} contains the graph as shown in Fig. 5(b), then the BW-vertex w_6 with respect to Γ_{m+2} is not contained in any simple closed curve of label m+2 (Fig. 21(b)). Hence both of $a_{23} \cup b_{23}$ and $a_{55} \cup b_{55}$ are simple closed curves. Thus by Lemma 4.4, any simple closed curve of label m+2 does not contain middle arcs at any white vertex (see Fig. 9(c),(d)). Hence the edge b_{23} is not middle at w_3 . This contradicts (3). Thus Γ_{m+2} does not contain the graph as shown in Fig. 5(b).

Hence neither two cases occur. Thus Case (i) does not occur.

Case (ii). Suppose that the chart Γ contains one of the RO-family of the pseudo chart as shown in Fig. 21(c). We use the notations as shown in Fig. 21(c), where

(9) $a_{55} \cup b_{55}$ is a simple closed curve.

By Corollary 8.6, the graph Γ_{m+2} contains one of the two graphs as shown in Fig. 5. Hence there are two cases.

If Γ_{m+2} contains the graph as shown in Fig. 5(a), then there exists a simple closed curve C of label m+2 with w(C)=3. Thus by (9), $w_5 \notin C$ and $w_6 \notin C$. Hence $C \ni w_2, w_3, w_7$ and $C=a_{22} \cup b_{22} \cup a_{23}$. Moreover there exist terminal edges of label m+2 at w_2, w_7 respectively.

Let D_3 be the 3-angled disk of Γ_{m+2} with $\partial D_3 = C$ which contains the internal edge e_2 of label m+1 connecting w_2, w_3 . By (6) and Corollary of Triangle Lemma (Corollary 6.2), we have $w(\Gamma \cap \operatorname{Int} D_3) \geq 1$. Thus there exists a white vertex in $\operatorname{Int} D_3$ different from w_7 . Thus the condition $\operatorname{Int} D_3 \subset S^2 - (D_1 \cup D_2)$ implies $w(\Gamma \cap (S^2 - (D_1 \cup D_2))) \geq 2$. This contradicts Claim 3. Hence Γ_{m+2} does not contain the graph as shown in Fig. 5(a).

If Γ_{m+2} contains the graph as shown in Fig. 5(b), then by (9) one of the edges a_{23} , b_{23} is a terminal edge. Since a_{23} is not a terminal edge by (4), the edge b_{23} is a terminal edge. Hence $a_{22} \cap b_{22} \cap a_{23} \ni w_7$. However by (2), all of the three edges a_{22} , b_{22} , a_{23} are edges of label m+2 oriented inward at w_7 . This contradicts Condition (iii) of the definition of a chart. Hence Γ_{m+2} does not contain the graph as shown in Fig. 5(b).

Thus neither two cases occur. Hence Case (ii) does not occur.

Therefore neither Case (i) nor Case (ii) occurs. Hence Γ is not minimal. We complete the proof of Lemma 10.2.

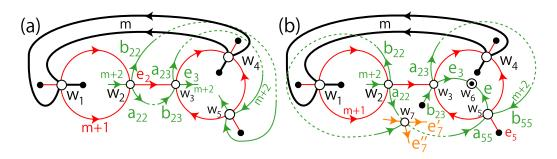


Figure 22: (a) There is a simple closed curve $a_{22} \cup b_{22} \cup a_{23}$ in Γ_{m+2} . (b) The graph Γ_{m+2} contains the graph as shown in Fig. 5(a).

Proposition 10.3 Let Γ be a minimal chart of type (m; 2, 3, 2). Then neither of Γ_{m+1} nor Γ_{m+2} contains the graph as shown in Fig. 5(a).

Proof. Suppose that Γ_{m+1} contains the graph as shown in Fig. 5(a). By Lemma 4.2 and Lemma 10.2, the chart Γ contains one of the RO-family of the pseudo chart as shown in Fig. 8(b). We use the notations as shown in Fig. 8(b), where

(1)
$$w_2 \in \Gamma_m$$
.

Moreover, b_{23} is an internal edge (possibly terminal edge) of label m + 2 at w_3 but not middle at w_3 . By Assumption 2,

(2) b_{23} is not a terminal edge.

Let D_1 be the 3-angled disk of Γ_{m+1} with $\partial D_1 \ni w_3, w_4, w_5$ and $D_1 \supset e_3$ (see Fig. 8(b)).

Claim 1. $w(\Gamma \cap \operatorname{Int} D_1) \geq 2$.

Proof of Claim 1. Suppose that $w(\Gamma \cap \operatorname{Int} D_1) \leq 1$. We can assume that Γ is locally minimal with respect to D_1 . Thus (1) and Lemma 9.2 imply that the chart Γ contains one of the RO-family of the pseudo chart as shown in Fig. 21(a). Since a neighborhood of D_1 contains the pseudo chart as shown in Fig. 13(a), we can apply Triangle Lemma (Lemma 6.1) so that $w(\Gamma \cap \operatorname{Int} D_1) \geq 1$. Hence $w(\Gamma \cap \operatorname{Int} D_1) = 1$.

Let w_6 be the white vertex in $\operatorname{Int} D_1$. Since $w_1, w_2, w_3, w_4, w_5 \in \Gamma_{m+1}$ and since Γ is of type (m; 2, 3, 2), we have $w_6 \in \Gamma_{m+2} \cap \Gamma_{m+3}$. Hence there exists a connected component of Γ_{m+2} with only one white vertex w_6 . This contradicts Lemma 3.2. Thus $w(\Gamma \cap \operatorname{Int} D_1) \geq 2$. Hence Claim 1 holds. \square

Let D_2 be the 2-angled disk of Γ_{m+1} with $\partial D_2 \ni w_1, w_2$ and $D_1 \cap D_2 = \emptyset$ (see Fig. 8(b)).

Claim 2. $w(\Gamma \cap \text{Int}D_2) = 0$ and $w(\Gamma \cap (S^2 - (D_1 \cup D_2))) = 0$. Proof of Claim 2. Since D_1 is a 3-angled disk, by Claim 1 we have

$$w(\Gamma \cap D_1) = w(\Gamma \cap \partial D_1) + w(\Gamma \cap \operatorname{Int} D_1) \ge 3 + 2 = 5.$$

Since D_2 is a 2-angled disk, we have

$$w(\Gamma \cap D_2) = w(\Gamma \cap \partial D_2) + w(\Gamma \cap \operatorname{Int} D_2) = 2 + w(\Gamma \cap \operatorname{Int} D_2).$$

Hence

Thus $0 \ge w(\Gamma \cap \text{Int}D_2) + w(\Gamma \cap (S^2 - (D_1 \cup D_2)))$. Therefore Claim 2 holds. \square

Since $w(\Gamma \cap \text{Int}D_2) = 0$ by Claim 2, a neighborhood of D_2 contains the pseudo chart as shown in Fig. 10(a) by Lemma 5.2. Let e_1 be the terminal edge of label m+1 at w_1 . Moreover, we have the following claim:

Claim 3. $e_1 \not\subset D_2$ (see Fig. 23).

Let a_{11} , b_{11} be internal edges (possibly terminal edges) of label m+2 such that a_{11} , e_1 , b_{11} are oriented inward at w_1 and lie anticlockwise around w_1 . Then by Assumption 2 we have

(3) neither a_{11} nor b_{11} is a terminal edge.

Let e_5 be the terminal edge of label m+1 at w_5 .

Claim 4. $e_5 \not\subset D_1$.

Proof of Claim 4. Suppose $e_5 \subset D_1$. Then there exists only one edge e of label m+2 at w_5 in $Cl(S^2-(D_1\cup D_2))$ (see Fig. 23(a)). Moreover

(4) the edge e is oriented inward at w_5 .

Since a_{11}, b_{11}, a_{23} are oriented inward at w_1, w_1, w_3 respectively (see Fig. 23(a)), and since neither a_{11} nor b_{11} is a terminal edge by (3), we have $w(\Gamma \cap (S^2 - (D_1 \cup D_2))) \ge 1$ by IO-Calculation with respect to Γ_{m+2} in $Cl(S^2 - (D_1 \cup D_2))$. This contradicts Claim 2. Hence $e_5 \not\subset D_1$. Thus Claim 4 holds.

Let a_{55} , b_{55} be internal edges (possibly terminal edges) of label m+2 at w_5 such that a_{55} , e_5 , b_{55} are consecutive three edges lying anticlockwise around w_5 . Then by Assumption 2,

(5) neither a_{55} nor b_{55} is a terminal edge.

Now we are ready to prove Proposition 10.3. By Claim 3 and Claim 4, the chart Γ contains the pseudo chart as shown in Fig. 23(b). Since b_{23} , a_{55} , b_{55} are oriented outward at w_3 , w_5 , w_5 respectively (see Fig. 23(b)), and since

none of b_{23}, a_{55}, b_{55} are terminal edges by (2) and (5), the condition $w(\Gamma \cap (S^2 - (D_1 \cup D_2))) = 0$ implies $b_{23} = b_{11}, a_{55} = a_{11}$ and $b_{55} = a_{23}$. Thus the simple closed curve $C = b_{23} \cup a_{55} \cup b_{55}$ of label m + 2 contains only three white vertices w_1, w_3, w_5 . Hence by Corollary 8.6, the graph Γ_{m+2} contains the graph as shown in Fig. 5(a). Thus by Lemma 4.4, the simple closed curve C contains one white vertex of Γ_{m+3} (see Fig. 9(a),(b)). However all of the white vertices w_1, w_3, w_5 in C are contained in $\Gamma_{m+1} \cap \Gamma_{m+2}$. This is a contradiction. Therefore Γ_{m+1} does not contain the graph as shown in Fig. 5(a).

By Lemma 8.4, we can show that Γ_{m+2} does not contain the graph as shown in Fig. 5(a). Therefore we complete the proof of Proposition 10.3. \square

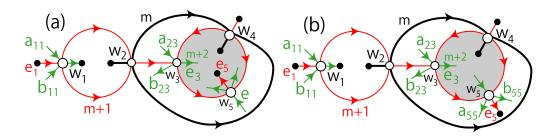


Figure 23: The gray regions are the disk D_1 . (a) $e_5 \subset D_1$. (b) $e_5 \not\subset D_1$.

11 Shifting Lemma

In this section we give an example of a non minimal chart Γ of type (m; 2, 3, 2) such that Γ_{m+1} contains the graph as shown in Fig. 5(b).

Let Γ be a chart. Let α be an arc in an edge of Γ_m , and w a white vertex with $w \notin \alpha$. Suppose that there exists an arc β in Γ such that its end points are the white vertex w and an interior point p of the arc α . Then we say that the white vertex w connects with the point p of α by the arc β .

Let α be a simple arc, and p,q points in α . We denote by $\alpha[p,q]$ the subarc of α whose endpoints are p and q.

Lemma 11.1 ([6, Lemma 4.2]) (Shifting Lemma) Let Γ be a chart and α an arc in an edge of Γ_m . Let w be a white vertex of $\Gamma_k \cap \Gamma_h$ where $h = k + \varepsilon, \varepsilon \in \{+1, -1\}$. Suppose that the white vertex w connects with a point r of the arc α by an arc in an edge e of Γ_k . Suppose that one of the following two conditions is satisfied:

- (1) h > k > m.
- (2) h < k < m.

Then for any neighborhood V of the arc e[w,r] we can shift the white vertex w to e-e[w,r] along the edge e by C-I-R2 moves, C-I-R3 moves and C-I-R4 moves in V keeping $\bigcup \Gamma_{k+i\varepsilon}$ fixed (see Fig. 24).

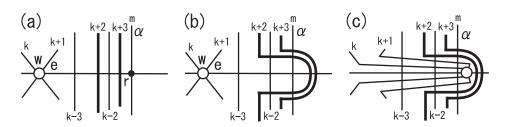


Figure 24: k > m and $\varepsilon = +1$.

Lemma 11.2 Let Γ be a chart of type (m; 2, 3, 2) containing the pseudo chart as shown in Fig. 8(d). Let $e'_2, e''_2, e''_3, e''_3, e''_5, e''_5$ be internal edges of label m+2 such that e'_2, e''_2 are oriented outward at the white vertex w_2, e'_3, e''_3 are oriented outward at the white vertex w_3 , and e'_5, e''_5 are oriented inward at the white vertex w_5 . If $e'_2 \ni w_3, e'_3 \cap e''_3$ contains a white vertex different from w_3 , and $e''_2 \cap e'_5 \cap e''_5$ contains a white vertex (see Fig. 25(a)), then Γ is not a minimal chart.

Proof. Let w_6, w_7 be the white vertices different from w_2, w_3, w_5 with $w_6 \in e_3' \cap e_3''$ and $w_7 \in e_2'' \cap e_5' \cap e_5''$. Let \widetilde{e} be the internal edge of label m+1 with $\widetilde{e} \ni w_2, w_3$. Let e_3 be the terminal edge of label m+1 at w_3 . Let E be the disk with $\partial E = e_2' \cup \widetilde{e}$ and $e_3 \cap \operatorname{Int} E = \emptyset$. Then

- (1) none of the five white vertices w_1, w_2, \dots, w_5 are contained in IntE,
- (2) $(e_2'' \cup e_3') \cap \operatorname{Int} E = \emptyset$.

Claim 1. $w(\Gamma \cap \operatorname{Int} E) = 0$.

Proof of Claim 1. By (1), it suffices to prove that neither w_6 nor w_7 is contained in Int E. Since the white vertices w_6 and w_7 are contained in the edges e'_3 and e''_2 respectively, we have $w_6 \notin \text{Int } E$ and $w_7 \notin \text{Int } E$ by (2). Thus Claim 1 holds.

By Claim 1, we can apply New Disk Lemma (Lemma 8.1) for the disk E so that we have the following claim:

Claim 2. We can assume that Γ is (E, e'_2) -arc free by C-moves in a neighborhood of e'_2 keeping $\Gamma_{m+1} \cup \Gamma_{m+2}$ fixed.

Let G, G_{m+1} be the connected components of Γ_m, Γ_{m+1} respectively such that w(G) = 2 and $w(G_{m+1}) = 5$. Let F be the closure of the connected component of $S^2 - (G \cup G_{m+1})$ with $\partial F \ni w_1, w_2, w_3, w_4$ and $e_3 \cap \text{Int} F = \emptyset$. Then

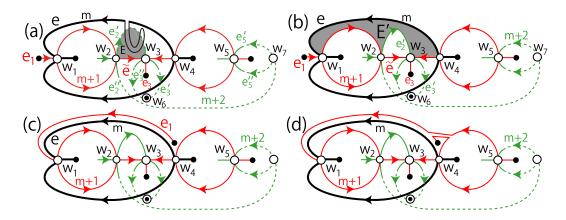


Figure 25: (a) The gray region is the disk E. (b) The gray region is the disk E'. (c), (d) We apply C-II moves and a C-I-M2 move for the terminal edge e_1 .

(3) none of the five white vertices w_1, w_2, \dots, w_5 are contained in Int F.

Let $e = \Gamma_m \cap \partial F$. Then e is an internal edge of label m connecting w_1 and w_4 (see Fig. 25(a)).

Claim 3. $e \cap e'_2 = \emptyset$ (see Fig. 25(b)).

Proof of Claim 3. Suppose $e \cap e'_2 \neq \emptyset$. By (1), the two white vertices w_1 and w_4 are in the outside of E. Thus the intersection $e \cap E$ consists of proper arcs of E. Since $\partial E = e'_2 \cup \widetilde{e}$ and since \widetilde{e} is an edge of label m+1, the intersection $e \cap E$ consists of (E, e'_2) -arcs of label m. This contradicts Claim 2. Thus $e \cap e'_2 = \emptyset$. Hence Claim 3 holds.

By Claim 3, the edge e'_2 is a proper arc of F. Thus the edge e'_2 separates the region F into the disk E and a disk, say E'. Moreover

(4) the boundary $\partial E'$ consists of e, e'_2 and two internal edges of label m+1.

Since the five white vertices w_1, w_2, \dots, w_5 are contained in Γ_{m+1} and since Γ is of type (m; 2, 3, 2), we have

(5) $w_6, w_7 \in \Gamma_{m+2} \cap \Gamma_{m+3}$.

Claim 4. We can assume $w(\Gamma \cap \operatorname{Int} E') = 0$ by C-moves in a neighborhood of E' keeping $\partial E'$ fixed.

Proof of Claim 4. By (3), none of w_1, w_2, \dots, w_5 are contained in Int E'. Thus it is possible that Int E' contains w_6 or w_7 .

Suppose that $\operatorname{Int} E'$ contains the white vertex w_6 . Since the edge e_3' of label m+2 connects w_6 and w_3 , the edge e_3' intersects $\partial E' - w_3$. Hence by (4), the edge e_3' intersects the edge e of label m. Let x be the point in e_3' with $e_3'[w_6, x] \cap e = x$. Then by (5) the vertex $w_6 \in \Gamma_{m+2} \cap \Gamma_{m+3}$ connects the point x of the edge e of label m by the arc $e_3'[w_6, x]$ of label m+2. Hence by Shifting Lemma (Lemma 11.1), we can shift the white vertex w_6 to the

outside of E' along the arc $e'_3[w_6, x]$ by C-I-R2 moves, C-I-R3 moves and C-I-R4 moves in a neighborhood of the arc $e'_3[w_6, x]$ keeping $\bigcup_{i < 0} \Gamma_{m+2+i}$ fixed.

Thus we can shift the white vertex w_6 to the outside of E' keeping $\partial E'$ fixed. Similarly we can shift the white vertex w_7 to the outside of E' keeping $\partial E'$ fixed. Hence Claim 4 holds.

By Claim 4, we can apply New Disk Lemma (Lemma 8.1) for the disk E' so that we have the following claim:

Claim 5. We can assume that Γ is (E', e)-arc free by C-moves in a neighborhood of the edge e keeping $\partial E'$ fixed.

By the similar way of the proof of Claim 3, we have the following claim: Claim 6. $\Gamma_{m+2} \cap e = \emptyset$.

Now we are ready to prove Lemma 11.2. Suppose that Γ is minimal. By Claim 6, we can apply C-II moves along the edge e for the black vertex in the terminal edge e_1 of label m+1 at w_1 such that the black vertex in e_1 is near the white vertex w_4 (see Fig. 25(c)). By a C-I-M2 move between e_1 and an internal edge of label m+1 connecting w_4 and w_5 , we obtain a new terminal edge of label m+1 at w_4 but not middle at w_4 (see Fig. 25(d)). This contradicts Assumption 2. Therefore Γ is not minimal. We complete the proof of Lemma 11.2.

12 Proof of Main Theorem

In this section, we shall show the main theorem (Theorem 1.1).

Lemma 12.1 Let Γ be a chart of type (m; 2, 3, 2). If Γ contains the pseudo chart as shown in Fig. $\mathcal{S}(c)$, then Γ is not minimal.

Proof. Suppose that Γ is minimal. We use the notations as shown in Fig. 8(c) where

(1) e_2, e_4 are internal edges (possibly terminal edges) of label m+2 middle at w_2, w_4 and oriented inward at w_2, w_4 respectively.

Since $w_1, w_3 \in \Gamma_m \cap \Gamma_{m+1}, w_2, w_4, w_5 \in \Gamma_{m+1}$ and Γ is of type (m; 2, 3, 2), we have

(2)
$$\Gamma_{m+1} \cap \Gamma_{m+2} = \{w_2, w_4, w_5\}.$$

By Corollary 8.6 and Proposition 10.3, the graph Γ_{m+2} contains the graph as shown in Fig. 5(b). Hence by using Lemma 3.1, the graph Γ_{m+2} contains one of the two graphs as shown in Fig. 26(a),(b). We also use the notations as shown in Fig. 26(a),(b) where v_1, v_2, \dots, v_5 are the white vertices in Γ_{m+2} , and

- (3) $\widetilde{e}_2, \widetilde{e}_4$ are internal edges of label m+2 middle at v_2, v_4 respectively,
- (4) the edge of label m+2 middle at v_5 is a terminal edge.

Claim. $w_2 \neq v_2$ and $w_2 \neq v_4$.

Proof of Claim. If $w_2 = v_2$, then e_2 is middle at $w_2 (= v_2)$ by (1). Thus by (3) we have $e_2 = \tilde{e}_2$.

Let D be the 2-angled disk of Γ_{m+1} with $\partial D \ni w_1, w_2$ and $D \supset e_2 (= \tilde{e}_2)$ (see Fig. 8(c) and Fig. 26(c)). Since $w_1 \in \Gamma_m \cap \partial D$, the interior IntD contains v_3, v_4 and v_5 (see Fig. 26(c)). Thus $w(\Gamma \cap \text{Int}D) \geq 3$. Since Γ is of type (m; 2, 3, 2), we have $w(\Gamma) = 7$ and $w(\Gamma_{m+1}) = 5$. Hence

$$7 = w(\Gamma) \ge w(\Gamma_{m+1}) + w(\Gamma \cap \operatorname{Int} D) \ge 5 + 3 = 8.$$

This is a contradiction. Thus $w_2 \neq v_2$.

Similarly we can show that $w_2 \neq v_4$. Hence Claim holds.

Since Γ_{m+2} contains the graph as shown in Fig. 5(b), by Lemma 4.4 the chart Γ contains one of the RO-families of the two pseudo charts as shown in Fig. 9(c),(d). Hence there are two cases: (i) $v_1, v_3 \in \Gamma_{m+3}$ or $v_3, v_5 \in \Gamma_{m+3}$, (ii) $v_1, v_4 \in \Gamma_{m+3}$ or $v_2, v_5 \in \Gamma_{m+3}$.

Case (i). Without loss of generality we can assume $v_1, v_3 \in \Gamma_{m+3}$. Since $v_1, v_2, v_3, v_4, v_5 \in \Gamma_{m+2}$ and Γ is of type (m; 2, 3, 2), we have $\Gamma_{m+1} \cap \Gamma_{m+2} = \{v_2, v_4, v_5\}$. Thus by (2) we have $\{v_2, v_4, v_5\} = \{w_2, w_4, w_5\}$. Hence by Claim, we have $w_2 = v_5$ and

(5)
$$w_4 \in \{v_2, v_4\}.$$

Since the edge e_2 of label m+2 is middle at $w_2(=v_5)$ by (1), the edge e_2 is the terminal edge at v_5 by (4). Moreover by (1), the terminal edge e_2 is oriented inward at $w_2(=v_5)$. Thus Γ_{m+2} contains the graph as shown in Fig. 26(a). Hence

(6) the two edges \widetilde{e}_2 , \widetilde{e}_4 of label m+2 are oriented outward at v_2 , v_4 respectively.

On the other hand, since the edge e_4 of label m+2 is middle at w_4 by (1), either $e_4 = \tilde{e}_2$ or $e_4 = \tilde{e}_4$ by (3) and (5). Since the edge e_4 of label m+2 is oriented inward at w_4 by (1), one of the two edges \tilde{e}_2, \tilde{e}_4 is oriented inward at w_4 (v_2 or v_4). This contradicts (6). Hence Case (i) does not occur.

Case (ii). Without loss of generality we can assume $v_1, v_4 \in \Gamma_{m+3}$. Since $v_1, v_2, v_3, v_4, v_5 \in \Gamma_{m+2}$ and Γ is of type (m; 2, 3, 2), we have $\Gamma_{m+1} \cap \Gamma_{m+2} = \{v_2, v_3, v_5\}$. Thus by (2) we have

(7)
$$\{v_2, v_3, v_5\} = \{w_2, w_4, w_5\}.$$

Let e_5 be the internal edge (possibly terminal edge) of label m+2 middle at w_5 , and \widetilde{e}_3 , \widetilde{e}_5 the terminal edges of label m+2 at v_3 , v_5 respectively. Since \widetilde{e}_3 , \widetilde{e}_5 are middle at v_3 , v_5 respectively by Assumption 2 and since e_2 , e_4 , \widetilde{e}_2 are middle at w_2 , w_4 , v_2 respectively by (1) and (3), the condition (7) implies that

(8)
$$\{\widetilde{e}_2, \widetilde{e}_3, \widetilde{e}_5\} = \{e_2, e_4, e_5\}.$$

Since there are two internal edges of label m+1 oriented from w_5 to w_4 (see Fig. 8(c)), the edge e_5 is oriented outward at w_5 . Moreover since e_2, e_4 are oriented inward at w_2, w_4 respectively by (1), the condition (8) implies that the graph Γ_{m+2} contains the graph as shown in Fig. 26(b) and $\{w_2, w_4\} = \{v_2, v_3\}, w_5 = v_5$. Thus by Claim, we have $w_2 = v_3$ and $w_4 = v_2$. Hence the condition $w_4 = v_2$ implies $e_4 = \tilde{e}_2$. Thus the edge $e_4 (= \tilde{e}_2)$ connects $w_4 (= v_2)$ and $w_2 (= v_3)$ (see Fig. 26(b)). However the edge e_4 must intersect the boundary of the 2-angled disk of Γ_{m+1} (see Fig. 26(d)). This contradicts the definition of a crossing. Thus Case (ii) does not occur.

Therefore Γ is not minimal. We complete the proof of Lemma 12.1. \square

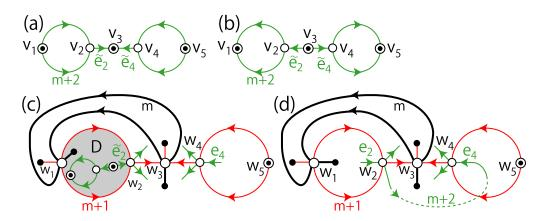


Figure 26: (a), (b) The graphs as shown in Fig. 5(b). (c) The disk D contains at least three white vertices in its interior. (d) There is an internal edge of label m + 2 connecting w_2 and w_4 .

Proof of Theorem 1.1. Suppose that there exists a minimal chart Γ of type (m; 2, 3, 2). By Corollary 8.6 and Proposition 10.3, each of Γ_{m+1} and Γ_{m+2} contains the graph as shown in Fig. 5(b). By Lemma 4.3 and Lemma 12.1, the chart Γ contains one of the RO-family of the pseudo chart as shown in Fig. 8(d). We use the notations as shown in Fig. 8(d) where

(1) e_2 is an internal edge (possibly terminal edge) of label m+2 middle at w_2 and oriented inward at w_2 .

Since $w_1, w_4 \in \Gamma_m \cap \Gamma_{m+1}, w_2, w_3, w_5 \in \Gamma_{m+1}$ and Γ is of type (m; 2, 3, 2), we have

(2)
$$\Gamma_{m+1} \cap \Gamma_{m+2} = \{w_2, w_3, w_5\}.$$

Since Γ_{m+2} contains the graph as shown in Fig. 5(b), the graph Γ_{m+2} contains one of the two graphs as shown in Fig. 26(a),(b). We also use the notations as shown in Fig. 26(a),(b), where v_1, v_2, \dots, v_5 are the white vertices in Γ_{m+2} ,

(3) \tilde{e}_2 is middle at v_2 .

Moreover, by Lemma 4.4, the chart Γ contains one of the RO-families of the two pseudo charts as shown in Fig. 9(c),(d). Hence there are two cases: (i) $v_1, v_3 \in \Gamma_{m+3}$ or $v_3, v_5 \in \Gamma_{m+3}$, (ii) $v_1, v_4 \in \Gamma_{m+3}$ or $v_2, v_5 \in \Gamma_{m+3}$.

- Case (i). By changing the labels \dots , $m, m+1, m+2, m+3, \dots$ into \dots , $m+3, m+2, m+1, m, \dots$ respectively, the chart Γ contains the pseudo chart as shown in Fig. 8(c). Thus by Lemma 12.1, we show that Γ is not a minimal chart. This is a contradiction. Hence Case (i) does not occur.
- Case (ii). Without loss of generality we can assume $v_1, v_4 \in \Gamma_{m+3}$. Since $v_1, v_2, v_3, v_4, v_5 \in \Gamma_{m+2}$ and Γ is of type (m; 2, 3, 2), we have $\Gamma_{m+1} \cap \Gamma_{m+2} = \{v_2, v_3, v_5\}$. Thus by (2), we have
 - $(4) \{v_2, v_3, v_5\} = \{w_2, w_3, w_5\}.$

By the same way of the proof of Claim in Lemma 12.1, we can show that

(5) $w_2 \neq v_2 \text{ and } w_2 \neq v_4.$

Let e_3, e_5 be internal edges (possibly terminal edges) of label m+2 middle at w_3, w_5 respectively. Let $\widetilde{e}_3, \widetilde{e}_5$ be the terminal edges at v_3, v_5 respectively. Since $\widetilde{e}_3, \widetilde{e}_5$ are middle at v_3, v_5 respectively by Assumption 2 and since e_2, \widetilde{e}_2 are middle at w_2, v_2 respectively by (1) and (3), the condition (4) implies that

(6)
$$\{\widetilde{e}_2, \widetilde{e}_3, \widetilde{e}_5\} = \{e_2, e_3, e_5\}.$$

Since there are two internal edges of label m+1 oriented inward at w_3 , and since there are two internal edges of label m+1 oriented outward at w_5 (see Fig. 8(d)),

(7) the edge e_3 is oriented inward at w_3 and the edge e_5 is oriented outward at w_5 .

Furthermore since e_2 is oriented inward at w_2 by (1), the conditions (6) and (7) imply that Γ_{m+2} contains the graph as shown in Fig. 26(b). Hence $\{w_2, w_3\} = \{v_2, v_3\}$, $w_5 = v_5$. Thus by (5), we have $w_2 = v_3$ and $w_3 = v_2$. Hence $e_2 = \tilde{e}_3$, $e_3 = \tilde{e}_2$ and $e_5 = \tilde{e}_5$. Hence $e_3 (= \tilde{e}_2) \ni w_2 (= v_3)$, $w_3 (= v_2)$, and both of $e_2 (= \tilde{e}_3)$, $e_5 (= \tilde{e}_5)$ are terminal edges. Furthermore, there exist two internal edges of label m+2 connecting $w_3 (= v_2)$ and v_1 , and there exist three internal edges of label m+2 at v_4 containing $w_2 (= v_3)$, $w_5 (= v_5)$, w_5 respectively. Therefore Γ satisfies the condition of Lemma 11.2 (see Fig. 25(a)). By Lemma 11.2, the chart Γ is not minimal. This is a contradiction. Hence Case (ii) does not occur.

Therefore both cases do not occur. Hence there does not exist any minimal chart of type (m; 2, 3, 2). We complete the proof of Theorem 1.1.

References

- [1] J. S. Carter and M. Saito, "Knotted surfaces and their diagrams", Mathematical Surveys and Monographs, 55, American Mathematical Society, Providence, RI, (1998). MR1487374 (98m:57027)
- [2] I. HASEGAWA, The lower bound of the w-indices of non-ribbon surface-links, Osaka J. Math. 41 (2004), 891–909. MR2116344 (2005k:57045)
- [3] S. Ishida, T. Nagase and A. Shima, Minimal n-charts with four white vertices, J. Knot Theory Ramifications 20, 689-711 (2011). MR2806339 (2012e:57044)
- [4] S. Kamada, Surfaces in R⁴ of braid index three are ribbon, J. Knot Theory Ramifications 1 No. 2 (1992), 137–160. MR1164113 (93h:57039)
- [5] S. Kamada, "Braid and Knot Theory in Dimension Four", Mathematical Surveys and Monographs, Vol. 95, American Mathematical Society, (2002). MR1900979 (2003d:57050)
- [6] T. Nagase and A. Shima, Properties of minimal charts and their applications I, J. Math. Sci. Univ. Tokyo 14 (2007), 69–97. MR2320385 (2008c:57040)
- [7] T. Nagase and A. Shima, *Properties of minimal charts and their applications II*, Hiroshima Math. J. **39** (2009), 1–35. MR2499196 (2009k:57040)
- [8] T. Nagase and A. Shima, Properties of minimal charts and their applications III, Tokyo J. Math. 33 (2010), 373–392. MR2779264 (2012a:57033)
- [9] T. Nagase and A. Shima, Properties of minimal charts and their applications IV: Loops, J. Math. Sci. Univ. Tokyo 24 (2017), 195–237, arXiv:1603.04639. MR3674447
- [10] T. Nagase and A. Shima, Properties of minimal charts and their applications V: charts of type (3, 2, 2), J. Knot Theory Ramifications 28 No. 14 (2019) 1950084 (27 pages), arXiv:1902.00007.
- [11] T. Nagase and A. Shima, Properties of minimal charts and their applications VI: the graph Γ_{m+1} in a chart Γ of type (m; 2, 3, 2), preprint, arXiv:2003.11909.
- [12] T. Nagase and A. Shima, *Properties of minimal charts and their applications VIII-*, in preparation.
- [13] T. Nagase and A. Shima, *Minimal charts of type* (3,3), Proc. Sch. Sci. TOKAI UNIV. **52** (2017), 1–25, arXiv:1609.08257v2.

- [14] T. Nagase and A. Shima, The structure of a minimal n-chart with two crossings I: Complementary domains of $\Gamma_1 \cup \Gamma_{n-1}$, J. Knot Theory Ramifications 27 No. 14 (2018) 1850078 (37 pages), arXiv:1704.01232v3.
- [15] T. Nagase, A. Shima and H. Tsuji, The closures of surface braids obtained from minimal n-charts with four white vertices, J. Knot Theory Ramifications 22 No. 2 (2013) 1350007 (27 pages). MR3037298
- [16] M. Ochiai, T. Nagase and A. Shima, There exists no minimal n-chart with five white vertices, Proc. Sch. Sci. TOKAI UNIV. 40 (2005), 1–18. MR2138333 (2006b:57035)
- [17] K. Tanaka, A Note on CI-moves, Intelligence of low dimensional topology 2006, 307–314, Ser. Knots Everything, 40, World Sci. Publ., Hackensack, NJ, 2007. MR2371740 (2009a:57017)

Teruo NAGASE	Akiko SHIMA
Tokai University	Department of Mathematics,
4-1-1 Kitakaname, Hiratuka	Tokai University
Kanagawa, 259-1292 Japan	4-1-1 Kitakaname, Hiratuka
	Kanagawa, 259-1292 Japan
nagase@keyaki.cc.u-tokai.ac.jp	shima@keyaki.cc.u-tokai.ac.jp

List of terminologies

k-angled disk	p8	middle arc	p3
BW-vertex	p5	$ middle \ at \ v $	p3
C-move equivalent	p3	minimal chart	p3
chart	p2	outward	p3
complexity	p3	outward arc	p10
(D, α) -arc of label k	p16	oval	p5
(D, α) -arc free	p16	point at infinity ∞	p4
feeler	p8	proper arc	p9
free edge	p3	pseudo chart	p6
hoop	p4	ring	p4
internal edge	p9	RO-family	p6
inward	p3	simple hoop	p4
inward arc	p10	skew θ -curve	p5
IO-Calculation	p11	special k -angled disk	p21
keeping X fixed	p12	special oval	p12
local complexity	p21	terminal edge	p4
locally minimal	p21	type $(m; n_1, n_2, \cdots, n_k)$	p1
loop	p23	w connects with p by an arc β	p28

List of notations

Γ_m	p1
$\mathrm{Int}X$	p5
∂X	p5
Cl(X)	p5
$\partial \alpha$	p5
$\mathrm{Int} \alpha$	p5
w(X)	p5
a_{ij},b_{ij}	p6
c(X)	p20
$\ell c(D;\Gamma)$	p21
$\alpha[p,q]$	p28