EVOLUTIONARY POPULATION CURRICULUM FOR SCALING MULTI-AGENT REINFORCEMENT LEARNING

Qian Long* CMU Zihan Zhou* SJTU footoredo@sjtu.edu.cn

FeiFang CMU feif@cs.cmu.edu

qianlong@cs.cmu.edu

Yi Wu[†] OpenAI jxwuyi@openai.com Abhibav Gupta CMU, Facebook AI Research abhinavg@cs.cmu.edu

Xiaolong Wang[†] UC Berkeley, UCSD xiw012@ucsd.edu

ABSTRACT

In multi-agent games, the complexity of the environment can grow exponentially as the number of agents increases, so it is particularly challenging to learn good policies when the agent population is large. In this paper, we introduce *Evolutionary* Population Curriculum (EPC), a curriculum learning paradigm that scales up Multi-Agent Reinforcement Learning (MARL) by progressively increasing the population of training agents in a stage-wise manner. Furthermore, EPC uses an evolutionary approach to fix an objective misalignment issue throughout the curriculum: agents successfully trained in an early stage with a small population are not necessarily the best candidates for adapting to later stages with scaled populations. Concretely, EPC maintains multiple sets of agents in each stage, performs mix-and-match and fine-tuning over these sets and promotes the sets of agents with the best adaptability to the next stage. We implement EPC on a popular MARL algorithm, MADDPG, and empirically show that our approach consistently outperforms baselines by a large margin as the number of agents grows exponentially. The project page is https://sites.google.com/view/epciclr2020. The source code is released at https://github.com/gian18long/epciclr2020.

1 INTRODUCTION

Most real-world problems involve interactions between multiple agents and the problem becomes significantly harder when there exist complex cooperation and competition among agents. Inspired by the tremendous success of deep reinforcement learning (RL) in single-agent applications, such as Atari games (Mnih et al., 2013), robotics manipulation (Levine et al., 2016), and navigation (Zhu et al., 2017; Wu et al., 2018; Yang et al., 2019), it has become a popular trend to apply deep RL techniques into multi-agent applications, including communication (Foerster et al., 2016; Sukhbaatar et al., 2016; Mordatch & Abbeel, 2018), traffic light control (Wu et al., 2017), physical combats (Bansal et al., 2018), and video games (Liu et al., 2019; OpenAI, 2018).

A fundamental challenge for multi-agent reinforcement learning (MARL) is that, as the number of agents increases, the problem becomes significantly more complex and the variance of policy gradients can grow exponentially (Lowe et al., 2017). Despite the advances on tackling this challenge via actor-critic methods (Lowe et al., 2017; Foerster et al., 2018), which utilize decentralized actors and centralized critics to stabilize training, recent works still scale poorly and are mostly restricted to less than a dozen agents. However, many real-world applications involve a moderately large population of agents, such as algorithmic trading (Wellman et al., 2005), sport team competition (Hausknecht & Stone, 2015), and humanitarian assistance and disaster response (Meier, 2015), where one agent should collaborate and/or compete with all other agents. When directly applying the existing MARL algorithms to complex games with a large number of agents, as we will show in Sec. 5.3, the agents may fail to learn good strategies and end up with little interaction with other agents even when

^{*}Equal contribution

[†]Equal advising

collaboration is significantly beneficial. Yang et al. (2018) proposed a provably-converged meanfield formulation to scale up the actor-critic framework by feeding the state information and the *average value* of nearby agents' actions to the critic. However, this formulation strongly relies on the assumption that the value function for each agent can be *well approximated* by the mean of local pairwise interactions. This assumption often does not hold when the interactions between agents become complex, leading to a significant drop in the performance.

In this paper, we propose a general learning paradigm called *Evolutionary Population Curriculum* (EPC), which allows us to scale up the number of agents exponentially. The core idea of EPC is to progressively increase the population of agents throughout the training process. Particularly, we divide the learning procedure into multiple stages with increasing number of agents in the environment. The agents first learn to play in simpler scenarios with less agents and then leverage these experiences to gradually adapt to later stages with more agents and ultimately our desired population.

There are two key components in our curriculum learning paradigm. To process the varying number of agents during the curriculum procedure, the policy/critic needs to be *population-invariant*. So, we choose a self-attention (Vaswani et al., 2017) based architecture which can generalize to an arbitrary number of agents with a fixed number of parameters. More importantly, we introduce an *evolutionary selection* process, which helps address the misalignment of learning goals across stages and improves the agents' performance in the target environment. Intuitively, our within-stage MARL training objective only incentivizes agents to overfit a particular population in the current stage. When moving towards a new stage with a larger population, the successfully trained agents may not adapt well to the scaled environment. To mitigate this issue, we maintain multiple sets of agents in each stage, evolve them through cross-set mix-and-match and parallel MARL fine-tuning in the scaled environment, and select those with better adaptability to the next stage.

EPC is RL-algorithm agnostic and can be potentially integrated with most existing MARL algorithms. In this paper, we illustrate the empirical benefits of EPC by implementing it on a popular MARL algorithm, MADDPG (Lowe et al., 2017), and experimenting on three challenging environments, including a predator-prey-style individual survival game, a mixed cooperative-and-competitive battle game, and a fully cooperative food collection game. We show that EPC outperforms baseline approaches by a large margin on all these environments as the number of agents grows even exponentially. We also demonstrate that our method can improve the stability of the training procedure.

2 RELATED WORK

Multi-Agent Reinforcement Learning: It has been a long history in applying RL to multi-agent games (Littman, 1994; Shoham et al., 2003; Panait & Luke, 2005; Wright et al., 2019). Recently, deep RL techniques have been applied into the multi-agent scenarios to solve complex Markov games and great algorithmic advances have been achieved. Foerster et al. (2016) and He et al. (2016) explored a multi-agent variant of deep Q-learning; Peng et al. (2017) studied a fully centralized actor-critic variant; Foerster et al. (2018) developed a decentralized multi-agent policy gradient algorithm with a centralized baseline; Lowe et al. (2017) proposes the MADDPG algorithm which extended DDPG to the multi-agent setting with decentralized policies and centralized Q functions. Our population curriculum approach is a general framework for scaling MARL which can be potentially combined with any of these algorithms. Particularly, we implement our method on top of the MADDPG algorithm in this paper and take different MADDPG variants as baselines in experiments. There are also other works studying large-scale MARL recently (Lin et al., 2018; Jiang & Lu, 2018; Yang et al., 2018; Suarez et al., 2019), which typically simplify the problem by weight sharing and taking only local observations. We consider a much more general setting with global observations and unsharedweight agents. Additionally, our approach is a general learning paradigm which is complementary to the specific techniques proposed in these works.

Attention-Based Policy Architecture: Attention mechanism is widely used in RL policy representation to capture object level information (Duan et al., 2017; Wang et al., 2018), represent relations (Zambaldi et al., 2018; Malysheva et al., 2018; Yang et al., 2019) and extract communication channels (Jiang & Lu, 2018). Iqbal & Sha (2019) use an attention-based critic. In our work, we utilize an attention module in both policy and critic, inspired by the transformer architecture (Vaswani et al., 2017), for the purpose of generalization to an arbitrary number of input entities. **Curriculum Learning:** Curriculum learning can be tracked back to Elman (1993), and its core idea is to "start small": learn the easier aspects of the task first and then gradually increase the task difficulty. It has been extended to deep neural networks on both vision and language tasks (Bengio et al., 2009) and much beyond: Karras et al. (2017) propose to progressively increase the network capacity for synthesizing high quality images; Murali et al. (2018) apply a curriculum over the control space for robotic manipulation tasks; several works (Wu & Tian, 2016; Pinto et al., 2017; Florensa et al., 2017; Sukhbaatar et al., 2017; Wang et al., 2019) have proposed to first train RL agents on easier goals and switch to harder ones later. Baker et al. (2019) show that multi-agent self-play can also lead to autocurricula in open-ended environments. In our paper, we propose to progressively increase the number of the agents as a curriculum for better scaling multi-agent reinforcement learning.

Evolutionary Learning: Evolutionary algorithms, originally inspired by Darwin's natural selection, has a long history (Bäck & Schwefel, 1993), which trains a population of agents in parallel, and let them evolve via crossover, mutation and selection processes. Recently, evolutionary algorithms have been applied to learn deep RL policies with various aims, such as to enhance training scalability (Salimans et al., 2017), to tune hyper-parameters (Jaderberg et al., 2017), to evolve intrinsic dense rewards (Jaderberg et al., 2018), to learn a neural loss for better generalization (Houthooft et al., 2018), to obtain diverse samples for faster off-policy learning (Khadka & Tumer, 2018), and to encourage exploration (Conti et al., 2018). Leveraging this insight, we apply evolutionary learning to better scale MARL: we train several groups of agents in each curriculum stage and keep evolving them to larger populations for the purpose of better adaptation towards the desired population scale and improved training stability. Czarnecki et al. (2018) proposed a similar evolutionary mix-and-match training paradigm to progressively increase agent capacity, i.e., larger action spaces and more parameters. Their work considers a fixed environment with an increasingly more complex agent and utilizes the traditional parameter crossover and mutation during evolution. By contrast, we focus on scaling MARL, namely an increasingly more complex environment with a growing number of agents. More importantly, we utilize MARL fine-tuning as an implicit mutation operator rather than the classical way of mutating parameters, which is more efficient, guided and applicable to even a very small number of evolution individuals. A similar idea of using learning for mutation is also considered by Gangwani & Peng (2018) in the single-agent setting.

3 BACKGROUND

Markov Games: We consider a multi-agent Markov decision processes (MDPs) (Littman, 1994). Such an N-agent Markov game is defined by state space S of the game, action spaces $A_1, ..., A_N$ and observation spaces $\mathcal{O}_1, ..., \mathcal{O}_N$ for each agent. Each agent *i* receives a private observation correlated with the state $\mathbf{o}_i : S \mapsto \mathcal{O}_i$ and produces an action by a stochastic policy $\pi_{\theta_i} : \mathcal{O}_i \times \mathcal{A}_i \mapsto [0, 1]$ parameterized by θ_i . Then the next states are produced according to the transition function $\mathcal{T} : S \times \mathcal{A}_1 \times ... \times \mathcal{A}_N \mapsto S$. The initial state is determined by a distribution $\rho : S \mapsto [0, 1]$. Each agent *i* obtains rewards as a function of the state and its action $r_i : S \times \mathcal{A}_i \mapsto \mathbb{R}$, and aims to maximize its own expected return $R_i = \sum_{t=0}^T \gamma^t r_i^t (s^t, a_i^t)$, where γ is a discount factor and T is the time horizon. To minimize notation, we omit subscript of policy when there is no ambiguity.

Multi-Agent Deep Deterministic Policy Gradient (MADDPG): MADDPG (Lowe et al., 2017) is a multi-agent variant of the deterministic policy gradient algorithm (Silver et al., 2014). It learns a centralized Q function for each agent which conditions on global state information to resolve the non-stationary issue. Consider N agents with deterministic policies $\boldsymbol{\mu} = \{\boldsymbol{\mu}_1, ..., \boldsymbol{\mu}_N\}$ where $\boldsymbol{\mu}_i : \mathcal{O}_i \mapsto \mathcal{A}_i$ is parameterized by θ_i . The policy gradient for agent *i* is:

$$\nabla_{\theta_i} J(\theta_i) = \mathbb{E}_{\mathbf{x}, a \sim \mathcal{D}} [\nabla_{\theta_i} \boldsymbol{\mu}_i(o_i) \nabla_{a_i} Q_i^{\boldsymbol{\mu}}(\mathbf{x}, a_1, ..., a_N)|_{a_i = \boldsymbol{\mu}_i(o_i)}],$$
(1)

Here \mathcal{D} denotes the replay buffer while $Q_i^{\mu}(\mathbf{x}, a_1, ..., a_N)$ is a *centralized action-value function* for agent *i* that takes the actions of all agents, $a_1, ..., a_N$ and the state information \mathbf{x} (i.e., $\mathbf{x} = (o_1, ..., o_N)$ or simply $\mathbf{x} = s$ if *s* is available). Let \mathbf{x}' denote the next state from the environment transition. The replay buffer \mathcal{D} contains experiences in the form of tuples $(\mathbf{x}, \mathbf{x}', a_1, ..., a_N, r_1, ..., r_N)$. Suppose the centralized critic Q_i^{μ} is parameterized by ϕ_i . Then it is updated via:

$$\mathcal{L}(\phi_i) = \mathbb{E}_{\mathbf{x}, a, r, \mathbf{x}'}[(Q_i^{\mu}(\mathbf{x}, a_1, \dots, a_N) - y)^2], \quad y = r_i + \gamma Q_i^{\mu'}(\mathbf{x}', a_1', \dots, a_N')\Big|_{a_j' = \mu_j'(o_j)}, \quad (2)$$

where $\mu' = \{\mu_{\theta'_1}, ..., \mu_{\theta'_N}\}$ is the set of target policies with delayed parameters θ'_i . Note that the centralized critic is only used during training. At execution time, each policy μ_{θ_i} remains decentralized and only takes local observation o_i .

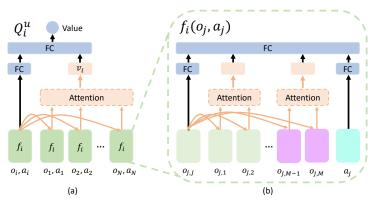


Figure 1: Our population-invariant Q function: (a) utilizes the attention mechanism to combine embeddings from different observation-action encoder f_i ; (b) is a detailed description for f_i , which also utilizes an attention module to combine M different entities in one observation.

4 EVOLUTIONARY POPULATION CURRICULUM

In this section, we will first describe the base network architecture with the self-attention mechanism (Vaswani et al., 2017) which allows us to incorporate a flexible number of agents during training. Then we will introduce the population curriculum paradigm and the evolutionary selection process.

4.1 POPULATION-INVARIANT ARCHITECTURE

We describe our choice of architecture based on the MADDPG algorithm (Lowe et al., 2017), which is population-invariant in the sense that both the Q function and the policy can take in an arbitrary number of input entities. We first introduce the Q function (Fig. 1) and then the policy.

We adopt the decentralized execution framework, so each agent has its own Q function and policy network. Particularly for agent i, its centralized Q function is represented as follows:

$$Q_i^{\mu}(\mathbf{x}, a_1, \dots, a_N) = h_i([g_i(f_i(o_i, a_i)), v_i]), \text{ where } v_i = \operatorname{attention}(f_i(o_j, a_j) \forall j \neq i)$$
(3)

Here $f_i(o_j, a_j)$ is an observation-action encoder (the green box in Fig. 1(a)) which takes in the observation o_j and the action a_j from agent j, and outputs the agent embedding of agent j; v_i denotes the global attention embedding (the orange box in Fig. 1(a)) over all the agent embeddings. We will explain v_i and f_i later. g_i is a 1-layer fully connected network processing the embedding of the *i*th agent's own observation and action. h_i is a 2-layer fully connected network that takes the concatenation of the output of g_i and the global attention embedding v_i and outputs the final Q value.

Attention Embedding v_i : We define the attention embedding v_i by a weighted sum of each agent's embedding $f_i(o_j, a_j)$ for $j \neq i$:

$$v_i = \sum_{j \neq i} \alpha_{i,j} f_i(o_j, a_j) \tag{4}$$

The coefficient $\alpha_{i,j}$ is computed by

$$\alpha_{i,j} = \frac{\exp\left(\beta_{i,j}\right)}{\sum_{j\neq i}\exp\left(\beta_{i,j}\right)}, \quad \beta_{i,j} = f_i^T(o_i, a_i)W_{\psi}^T W_{\phi} f_i(o_j, a_j) \tag{5}$$

where W_{ψ} and W_{ϕ} are parameters to learn. $\beta_{i,j}$ computes the correlation between the embeddings of agent *i* and every other agent *j* via an inner product. $\alpha_{i,j}$ is then obtained by normalizing $\beta_{i,j}$ by a softmax function. Since we represent the observations and actions of other agents with a weighted mean v_i from Eq. 4, we can model the interactions between agent *i* and an arbitrary number of other agents, which allows us to easily increase the number of agents in our curriculum training paradigm.

Observation-Action Encoder f_i : We now define the structure of $f_i(o_j, a_j)$ (Fig. 1(b)). Note that the observation of agent j, o_j , also includes many entities, i.e., states of all visible agents and objects in the game. Suppose o_j contains M entities, i.e., $o_j = [o_{j,1}, \ldots, o_{j,M}]$. M may also vary as the agent population scales over training procedure or simply during an episode when some agents die. Thus, we apply another attention module to combine these entity observations together in a similar way to how v_i is computed (Eq. 4, 5).

In more details, we first apply an entity encoder for each entity type to obtain *entity embeddings* of all the entities within that type. For example, in o_j , we can have embeddings for agent entities (green boxes in Fig. 1(b)) and landmark/object entities (purple boxes in Fig. 1(b)). Then we apply an attention module over each entity type by attending the entity embedding of agent j to all the entities of this type to obtain an attended *type embedding* (the orange box in Fig. 1(b)). Next, we concatenate all the type embeddings together with the entity embedding of agent j as well as its action embedding. Finally, this concatenated vector is forwarded to a fully connected layer to generate the output of $f_i(o_j, a_j)$. Note that in the overall critic network of agent i, the same encoder f_i is applied to every observation-action pair so that the network can maintain a fixed size of parameters even when the number of agents increases significantly.

Policy Network: The policy network $\mu_i(o_i)$ has a similar structure as the observation-action encoder $f_i(o_i, a_i)$, which uses an attention module over the entities of each type in the observation o_i to adapt to the changing population during training. The only difference in this network is that the action a_i is not included in the input. Notably, we do not share parameters between the Q function and the policy.

4.2 POPULATION CURRICULUM

We propose to progressively scale the number of agents in MARL with a curriculum. Before combining with the evolutionary selection process, we first introduce a simpler version, the vanilla population curriculum (PC), where we perform the following stage-wise procedure: (i) the initial stage starts with MARL training over a small number of agents using MADDPG and our population-invariant architecture; (ii) we start a new stage and double¹ the number of agents by cloning each of the existing agents; (iii) apply MADDPG training on this scaled population until convergence; (iv) if the desired number of agents is not reached, go back to step (ii).

Mathematically, given N trained agents with parameters $\boldsymbol{\theta} = \{\theta_1, ..., \theta_N\}$ from the previous stage, we want to increase the number of the agents to 2N with new parameters $\tilde{\boldsymbol{\theta}} = \{\tilde{\theta}_1, ..., \tilde{\theta}_N, ..., \tilde{\theta}_{2N}\}$ for the next stage . In this vanilla version of population curriculum, we simply initialize $\tilde{\boldsymbol{\theta}}$ by setting $\tilde{\theta}_i \leftarrow \theta_i$ and $\tilde{\theta}_{N+i} \leftarrow \theta_i$, and then continue MADDPG training on $\tilde{\boldsymbol{\theta}}$ to get the final policies for the new stage. Although $\tilde{\theta}_i$ and $\tilde{\theta}_{N+i}$ are both initialized from θ_i , as training proceeds, they will converge to different policies since these policies are trained in a decentralized manner in MADDPG.

4.3 EVOLUTIONARY SELECTION

Introducing new agents by directly cloning existing ones from the previous stage has a clear limitation: the policy parameters suitable for the previous environment are not necessarily the best initialization for the current stage as the population is scaled up. In the purpose of better performance in the final game with our desired population, we need to promote agents with better adaptation abilities during early stages of training.

Therefore, we propose an evolutionary selection process to facilitate the agents' scaling adaption ability during the curriculum procedure. Instead of training a single set of agents, we maintain K parallel sets of agents in each stage, and perform crossover, mutation and selection among them for the next stage. This is the last piece in our proposed *Evolutionary Population Curriculum* (EPC) paradigm, which is essentially population curriculum enhanced by the evolutionary selection process.

Specifically, we assume the agents in the multi-agent game have Ω different roles. Agents in the same role have the same action set and reward structure. For example, we have $\Omega = 2$ roles in a predator-prey game, namely predators and prey, and $\Omega = 1$ role of agents for a fully cooperative game with homogeneous agents. For notation conciseness, we assume there are N_1 agents of role 1, namely $A_1 = \{\mu_1, ..., \mu_{N_1}\}$; N_2 agents of role 2, namely $A_2 = \{\mu_{N_1+1}, ..., \mu_{N_1+N_2}\}$, and so on. In each stage, we keep K parallel sets for each role of agents, denoted by $A_i^{(1)}, ..., A_i^{(K)}$ for role *i*, and take a 3-step procedure, i.e., *mix-and-match (crossover)*, *MARL fine-tuning (mutation)* and *selection*, as follows to evolve these K parallel sets of agents for the next stage.

Mix-and-Match (Crossover): In the beginning of a curriculum stage, we scale the population of agents from N to 2N. Note that we have K parallel agent sets of size N_i for role i, namely

¹Generally, we can scale up the population with any constant factor by introducing any amount of cloned agents. We use the factor of 2 as a concrete example here for easier understanding.

 $A_i^{(1)}, \ldots, A_i^{(K)}$. We first perform a mix-and-match over these parallel sets within every role *i*: for each set $A_i^{(j)}$, we pair it with all the *K* sets of the same role, which leads to K(K+1)/2 new scaled agent sets of size $2N_i$. Given these scaled sets of agents, we then perform another mix-and-match across all the Ω roles: we pick one scaled set for each role and combine these Ω selected sets to produce a scaled game with 2N agents. For example, in the case of $\Omega = 2$, we can pick one agent set $A_1^{(k_1)}$ from the first role and another agent set $A_2^{(k_2)}$ from the second role to form a scaled game. Thus, there are $C_{\max} = (K(K+1)/2)^{\Omega}$ different combinations in total through this mix-and-match process. We sample *C* games from these combinations for mutation in the next step. Since we are mixing parallel sets of agents, this process can be considered as the crossover operator in standard evolutionary algorithms.

MARL Fine-Tuning (Mutation): In standard evolutionary algorithms, mutations are directly performed on the parameters, which is inefficient in high-dimensional spaces and typically requires a large amount of mutants to achieve sufficient diversity for evolution. Instead, here we adopt MARL fine-tuning in each curriculum stage (step (iii) in vanilla PC) as our guided mutation operator, which naturally and efficiently explores effective directions in the parameter space. Meanwhile, due to the training variance, MARL also introduces randomness which benefits the overall diversity of the evolutionary process. Concretely, we apply parallel MADDPG training on each of the C scaled games generated from the mix-and-match step and obtain C mutated sets of agents for each role.

Selection: Among these C mutated sets of agents for each role, only the best K mutants can survive. In the case of $\Omega = 1$, the fitness score of a set of agents is computed as their average reward after MARL training. In other cases when $\Omega \ge 2$, given a particular mutated set of agents of a specific role, we randomly generate games for this set of agents and other mutated sets from different agent roles. We take its average reward from these randomly generated games as the fitness score for this mutated set. We pick the top-K scored sets of agents in each role to advance to the next curriculum stage.

Algorithm 1: Evolutionary Population Curriculum

Data: environment $E(N, \{A_i\}_{1 \le i \le \Omega})$ with N agents of Ω roles, desired population N_d , initial population N_0 , evolution size K, mix-and-match size C **Result:** a set of N_d best policies $N \leftarrow N_0;$ initialize K parallel agent sets $A_i^{(1)}, \ldots, A_i^{(K)}$ for each role $1 \le i \le \Omega$; initial parallel MARL training on K games, $E(N, \{A_i^{(j)}\}_{1 \le i \le \Omega})$ for $1 \le j \le K$; while $N < N_d$ do $N \leftarrow 2 \times N;$ for $1 \le j \le C$ do for each role $1 \le i \le \Omega$: $j_1, j_2 \leftarrow unif(1, K)$, $\tilde{A}_i^{(j)} \leftarrow A_i^{(j_1)} + A_i^{(j_2)}$ (mix-and-match); MARL training in parallel on $E(N, \{\tilde{A}_i^{(j)}\}_{1 \le i \le \Omega})$ for $1 \le j \le C$ (guided mutation); for role $1 \le i \le \Omega$ do for $1 \leq j \leq C$ do $\begin{bmatrix} S_i^{(j)} \leftarrow \mathbb{E}_{k_{t \neq i} \sim [1,C]} \left[\text{avg. rewards on } E(N, \{\tilde{A}_1^{(k_1)}, \dots, \tilde{A}_i^{(j)}, \dots, \tilde{A}_{\Omega}^{(k_{\Omega})}\}) \right] \text{ (fitness);}$ $A_i^{(1)}, \ldots, A_i^{(K)} \leftarrow \text{top-}K \text{ w.r.t. } S_i \text{ from } \tilde{A}_i^{(1)}, \ldots, \tilde{A}_i^{(C)} \text{ (selection)};$ **return** the best set of agents in each role, i.e., $\{A_i^{(k_i^*)} | k_i^* \in [1, K] \ \forall 1 \le i \le \Omega\};$

Overall Algorithm: Finally, when the desired population is achieved, we take the best set of agents in each role based on their last fitness scores as the output. We conclude the detailed steps of EPC in Alg. 1. Note that in the first curriculum stage, we just train K parallel games without mix-and-match or mutation. So, EPC simply selects the best from the K initial sets in the first stage while the evolutionary selection process only takes effect starting from the second stage. We emphasize that although we evolve multiple sets of agents in each stage, the three operators, mix-and-match, MARL fine-tuning and selection, are all **perfectly parallel**. Thus, the evolutionary selection process only introduces little influence on the overall training time. Lastly, EPC is an RL-algorithm-agnostic learning paradigm that can be potentially integrated with any MARL algorithm other than MADDPG.


5 **EXPERIMENT**

We experiment on three challenging environments, including a predatory-prey-style *Grassland* game, a mixed-cooperative-and-competitive *Adversarial Battle* game and a fully cooperative *Food Collection* game. We compare EPC with multiple baseline methods on these environments with different scales of agent populations and show consistently large gains over the baselines. In the following, we will first introduce the environments and the baselines, and then both qualitative and quantitative performances of different methods on all three environments.

5.1 ENVIRONMENTS

All these environments are built on top of the particle-world environment (Mordatch & Abbeel, 2018) where agents take actions in discrete timesteps in a continous 2D world.

Grassland: In this game, we have $\Omega = 2$ roles of agents, N_S sheep and N_W wolves, where sheep moves twice as fast as wolves. We also have a fixed amount of L grass pellets (food for sheep) as green landmarks (Fig. 2a). A wolf will be rewarded when it collides with (eats) a sheep,



and the (eaten) sheep will obtain a negative reward and becomes inactive (dead). A sheep will be rewarded when it comes across a grass pellet and the grass will be collected and respawned in another random position. Note that in this survival game, each individual agent has its own reward and does not share rewards with others.

Adversarial Battle: This scenario consists of L units of resources as green landmarks and two teams of agents (i.e., $\Omega = 2$ for each team) competing for the resources (Fig. 2b). Both teams have the same number of agents $(N_1 = N_2)$. When an agent collects a unit of resource, the resource will be respawned and *all the agents in its team* will receive a positive reward. Furthermore, if there are more than *two* agents from team 1 collide with *one* agent from team 2, *the whole team 1* will be rewarded while the trapped agent from team 2 will be deactivated (dead) and the whole team 2 will be penalized, and vice versa.

Food Collection: This game has N food locations and N fully cooperative agents ($\Omega = 1$). The agents need to collaboratively occupy as many food locations as possible within the game horizon (Fig. 2c). Whenever a food is occupied by any agent, the whole team will get a reward of 6/N in that timestep for that food. The more food occupied, the more rewards the team will collect.

In addition, we introduce collision penalties as well as auxiliary shaped rewards for each agent in each game for easier training. All the environments are fully observable so that each agent needs to handle a lot of entities and react w.r.t. the global state. More environment details are in Appx. A.

5.2 METHODS AND METRIC

We evaluate the following approaches in our experiments: (1) the MADDPG algorithm (Lowe et al., 2017) with its original architecture (**MADDPG**); (2) the provably-converged mean-field algorithm (Yang et al., 2018) (**mean-field**); (3) the MADDPG algorithm with our population-invariant architecture (**Att-MADDPG**); (4) the vanilla population curriculum without evolutionary selection (**vanilla-PC**); and (5) our proposed EPC approach (**EPC**). For EPC parameters, we choose K = 2 for *Grassland* and *Adversarial Battle* and K = 3 for *Food Collection*; for the mix-and-match size C, we simply set it C_{max} and enumerate all possible mix-and-match combinations instead of random sampling. All the baseline methods are trained until the same amount of accumulative episodes as EPC took. More training details can be found in Appx. **B**.

For *Grassland* and *Adversarial Battle* with $\Omega = 2$, we evaluate the performance of different methods by competing their trained agents against our EPC trained agents. Specifically, in *Grassland*, we let sheep trained by each approach compete with the wolves from EPC and collect the average sheep reward as the evaluation metric for sheep. Similarly, we take the same measurement for wolves from each method. In *Adversarial Battle*, since two teams are symmetric, we just evaluate the shared reward of one team trained by each baseline against another team by EPC as the metric. For *Food Collection* with $\Omega = 1$, since it is fully cooperative, we take the team reward for each method as the




Figure 4: Adversarial Battle: dark particles are dead agents.

evaluation metric. In addition, for better visualization, we plot the *normalized scores* by normalizing the rewards of different methods between 0 and 1 in each scale for each game. More evaluation details are in Appx. C.

5.3 QUALITATIVE RESULTS

In *Grassland*, as the number of wolves goes up, it becomes increasingly more challenging for sheep to survive; meanwhile, as the sheep become more intelligent, the wolves will be incentivized to be more aggressive accordingly. In Fig. 3, we illustrate two representative matches for competition, including one using the MADDPG sheep against the EPC wolves (Fig. 3a), and the other between the EPC sheep and the MADDPG wolves (Fig. 3b). From Fig. 3a, we can observe that the MADDPG sheep can be easily eaten up by the EPC wolves (note that dark circle means the sheep is eaten). On the other hand, in Fig. 3b, we can see that the EPC sheep learns to eat the grass and avoid the wolves at the same time.

In Adversarial Battle, we visualize two matches in Fig. 4 with one over agents by EPC (Fig. 4a) and the other over agents by MADDPG (Fig. 4b). We can clearly see the collaborations between the EPC agents: although the agents are initially spread over the environment, they learn to quickly gather as a group to protect themselves from being killed. While for the MADDPG agents, their behavior shows little incentives to cooperate or compete — these agents stay in their local regions throughout the episode and only collect resources or kill enemies very infrequently.


In Food Collection (Fig. 5), the EPC agents in Fig. 5a learn to spread out and occupy as many food as possible to maximize the team rewards. While only one agent among the MADDPG agents in Fig. 5b successfully occupies a food in the episode.

5.4 QUANTITATIVE RESULTS

Quantitative Results in Grassland

In the Grassland game, we perform curriculum training by starting with 3 sheep and 2 wolves, and gradually increase the population of agents. We denote a game with N_S sheep and N_W wolves by "scale N_S - N_W ". We start with scale 3-2 and gradually increase the game size to scales 6-4, 12-8 and finally 24-16. For the two curriculum learning approach, vanilla-PC and EPC, we train over 10^5 episodes in the first curriculum stage (scale 3-2) and fine-tune the agents with 5×10^4 episodes after mix-and-match in each of the following stage. For other methods that train the agents from scratch, we take the same accumulative training iterations as the curriculum methods for a fair comparison.

Main Results: We report the performance of different methods for each game scale in Fig. 6a. Overall, there are little differences between the mean-field approach and the original MADDPG algorithm while the using the population-invariant architecture (i.e., Att-MADDPG) generally boosts the performance of MADDPG. For the method with population curriculum, vanilla-PC performs almost the same as training from scratch (Att-MADDPG) when the number of agents in the environment is small (i.e., 6-4) but the performance gap becomes much more significant when the population further grows (i.e., 12-18 and 24-16). For our proposed EPC method, it consistently outperforms all the





(b) Sheep statistics

Figure 6: Results in *Grassland*. In part (a), we show the normalized scores of wolves and sheep trained by different methods when competing with EPC sheep and EPC wolves respectively. In part (b), we measure the sheep statistics over different scales (x-axis), including the average number of total grass pellets eaten per episode (left) and the average percentage of sheep that survive until the end of episode (right). EPC trained agents (yellow) are consistently better than any baseline method.

baselines across all the scales. Particularly, in the largest scale 24-16, EPC sheep receive 10x more rewards than the best baseline sheep without curriculum training.

Detailed Statistics: Besides rewards, we also compute the statistics of sheep to understand how the trained sheep behave in the game. We perform competitions between sheep trained by different methods against the EPC wolves and measure the average number of total grass pellets eaten per episode, i.e., *#grass eaten*, and the average percentage of sheep that survive until the end of an episode, i.e., *survival rate*, in Fig. 6b. We can observe that as the population increases, it becomes increasingly harder for sheep to survive while EPC trained sheep remain a high survival rate even on the largest scale. Moreover, as more sheep in the game, EPC trained sheep consistently learn to eat more grass even under the strong pressure from wolves. In contrast, the amount of eaten grass of MADDPG approach (i.e., Att-MADDPG) drastically decreases when the number of wolves becomes large.

Quantitative Results in Adversarial Battle

In this game, we evaluate on environments with different sizes of agent population N, denoted by scale N_1 - N_2 where $N_1 = N_2 = N/2$. We start the curriculum from scale 4-4 and the increase the population size to scale 8-8 (N = 16) and finally 16-16 (N = 32). Both vanilla-PC and EPC take 5×10^4 training episodes in the first stage and then 2×10^4 episodes in the following two curriculum stages. We report the normalized scores of different methods in Fig. 7, where agents trained by EPC outperforms all the baseline methods increasingly more significant as the agent population grows.

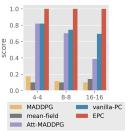


Figure 7: Adversarial Battle

Quantitative Results in Food Collection

In this game, we begin curriculum training with N = 3, namely 3

agents and 3 food locations, and progressively increase the population size N to 6, 12 and finally 24. Both vanilla-PC and EPC perform training on 5×10^4 episodes on the first stage of N = 3 and then 2×10^4 episodes in each of the following curriculum stage. We report the normalized scores for all the methods in Fig. 8, where EPC is always the best among all the approaches with a clear margin. Note that the performance of the original MADDPG and the mean-field approach drops drastically as the population size N increases. Particularly, the mean-field approach performs even worse than the original MADDPG method. We believe this is because in this game, the agents must act according to the global team state collaboratively, which means the local approximation assumption in the mean-field approach does not hold clearly.

Ablative Analysis

Stability Analysis: The evolutionary selection process in EPC not only leads to better final performances but also stabilizes the training procedure. We validate the stability of EPC by computing the variance over 3 training seeds for the same experiment and comparing with the variance of vanilla-PC, which is also obtained from 3 training seeds. Specifically, we pick the second stage of curriculum learning and visualize the variance of agent scores throughout the stage of training. These scores are computed by competing against

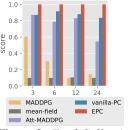


Figure 8: Food Collection

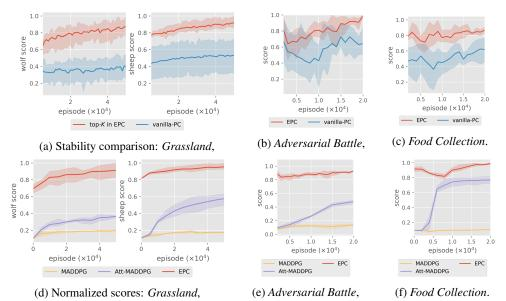
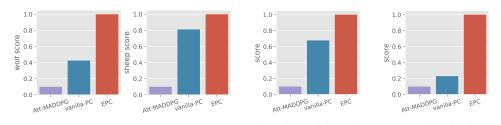


Figure 9: Ablation analysis on the second curriculum stage in all the games over 3 different training seeds. Stability comparison (top) in (a), (b) and (c): We observe EPC has much less variance comparing to vanilla-PC. Normalized scores during fine-tuning (bottom) in (d), (e) and (f): This illustrates that EPC can successfully transfer the agents trained with a smaller population to a larger population by fine-tuning.



(a) Environment Generalization: Grassland. (b) Adversarial Battle. (c) Food Collection. Figure 10: Environment Generalization: We take the agents trained on the largest scale and test on an environment with twice the population. We perform experiments on all the games and show that EPC also advances the agents' generalizability.

the final policy trained by EPC. We perform analysis on all the 3 environments: *Grassland* with scale 6-4 (Fig. 9a), *Adversarial Battle* with scale 8-8 (Fig. 9b) and *Food Collection* with scale 6 (Fig. 9c). We can observe that the variance of EPC is much smaller than vanilla-PC in different games.

Convergence Analysis: To illustrate that the self-attention based policies trained from a smaller scale is able to well adapt to a larger scale via fine-tuning, we pick a particular mutant by EPC in the second curriculum stage and visualize its learning curve throughout fine-tuning for all the environments, *Grassland* (Fig. 9d), *Adversarial Battle* (Fig. 9e) and *Food Collection* (Fig. 9f). The scores are computed in the same way as the stability analysis. By comparing to MADDPG and Att-MADDPG, which train policies from scratch, we can see that EPC starts learning with a much higher score, continues to improve during fine-tuning and quickly converges to a better solution. Note that all baselines are in fact trained much longer. The full convergence curves are in App. D.1.

Generalization: We investigate whether the learned policies can generalize to a different test environment with even a larger scale than the training ones. To do so, we take the best policies trained by different methods on the largest population and directly apply these policies to a new environment with a doubled population by self-cloning. We evaluate in all the environments with EPC, vanilla-PC and Att-MADDPG and measure the normalized scores of different methods, which is computed in the same way as the fitness score. In all cases, we observe a large advantage of EPC over the other two methods, indicating the better generalization ability for policies trained by EPC.

6 **CONCLUSION**

In this paper, we propose to scale multi-agent reinforcement learning by using curriculum learning over the agent population with evolutionary selection. Our approach has shown significant improvements over baselines not only in the performance but also the training stability. Given these encouraging results on different environments, we believe our method is general and can potentially benefit scaling other MARL algorithms. We also hope that learning with a large population of agents can also lead to the emergence of swarm intelligence in environments with simple rules in the future.

ACKNOWLEDGMENT

This research is supported in part by ONR MURI N000141612007, ONR Young Investigator to AG. FF is also supported in part by NSF grant IIS-1850477, a research grant from Lockheed Martin, and the U.S. Army Combat Capabilities Development Command Army Research Laboratory Cooperative Agreement Number W911NF-13-2-0045 (ARL Cyber Security CRA). The views and conclusions contained in this document are those of the authors and should not be interpreted as representing the official policies, either expressed or implied, of the funding agencies. We also sincerely thank Bowen Baker and Ingmar Kanitscheider from OpenAI for valuable suggestions and comments.

REFERENCES

- Thomas Bäck and Hans-Paul Schwefel. An overview of evolutionary algorithms for parameter optimization. *Evolutionary computation*, 1(1):1–23, 1993. **3**
- Bowen Baker, Ingmar Kanitscheider, Todor Markov, Yi Wu, Glenn Powell, Bob McGrew, and Igor Mordatch. Emergent tool use from multi-agent autocurricula. *arXiv preprint arXiv:1909.07528*, 2019. **3**
- Trapit Bansal, Jakub Pachocki, Szymon Sidor, Ilya Sutskever, and Igor Mordatch. Emergent complexity via multi-agent competition. In *ICLR*, 2018. 1
- Yoshua Bengio, Jérôme Louradour, Ronan Collobert, and Jason Weston. Curriculum learning. In *ICML*, pp. 41–48. ACM, 2009. **3**
- Edoardo Conti, Vashisht Madhavan, Felipe Petroski Such, Joel Lehman, Kenneth Stanley, and Jeff Clune. Improving exploration in evolution strategies for deep reinforcement learning via a population of noveltyseeking agents. In *NeurIPS*, pp. 5027–5038, 2018. **3**
- Wojciech Marian Czarnecki, Siddhant M Jayakumar, Max Jaderberg, Leonard Hasenclever, Yee Whye Teh, Nicolas Heess, Simon Osindero, and Razvan Pascanu. Mix & match agent curricula for reinforcement learning. In *ICML*, pp. 1095–1103, 2018. 3
- Yan Duan, Marcin Andrychowicz, Bradly Stadie, Jonathan Ho, Jonas Schneider, Ilya Sutskever, Pieter Abbeel, and Wojciech Zaremba. One-shot imitation learning. In *NIPS*, pp. 1087–1098, 2017. 2
- Jeffrey L Elman. Learning and development in neural networks: The importance of starting small. *Cognition*, 48(1):71–99, 1993. 3
- Carlos Florensa, David Held, Markus Wulfmeier, Michael Zhang, and Pieter Abbeel. Reverse curriculum generation for reinforcement learning. In *CoRL*, pp. 482–495, 2017. 3
- Jakob Foerster, Ioannis Alexandros Assael, Nando de Freitas, and Shimon Whiteson. Learning to communicate with deep multi-agent reinforcement learning. In *NIPS*, pp. 2137–2145, 2016. 1, 2
- Jakob N Foerster, Gregory Farquhar, Triantafyllos Afouras, Nantas Nardelli, and Shimon Whiteson. Counterfactual multi-agent policy gradients. In AAAI, 2018. 1, 2

Tanmay Gangwani and Jian Peng. Genetic policy optimization. In ICLR, 2018. 3

- Matthew Hausknecht and Peter Stone. Deep reinforcement learning in parameterized action space. *arXiv* preprint arXiv:1511.04143, 2015. 1
- He He, Jordan Boyd-Graber, Kevin Kwok, and Hal Daumé III. Opponent modeling in deep reinforcement learning. In *International Conference on Machine Learning*, pp. 1804–1813, 2016. 2
- Rein Houthooft, Yuhua Chen, Phillip Isola, Bradly Stadie, Filip Wolski, OpenAI Jonathan Ho, and Pieter Abbeel. Evolved policy gradients. In *NeurIPS*, pp. 5400–5409, 2018. 3

- Shariq Iqbal and Fei Sha. Actor-attention-critic for multi-agent reinforcement learning. In *ICML*, pp. 2961–2970, 2019. 2
- Max Jaderberg, Valentin Dalibard, Simon Osindero, Wojciech M Czarnecki, Jeff Donahue, Ali Razavi, Oriol Vinyals, Tim Green, Iain Dunning, Karen Simonyan, et al. Population based training of neural networks. *arXiv preprint arXiv:1711.09846*, 2017. **3**
- Max Jaderberg, Wojciech M Czarnecki, Iain Dunning, Luke Marris, Guy Lever, Antonio Garcia Castaneda, Charles Beattie, Neil C Rabinowitz, Ari S Morcos, Avraham Ruderman, et al. Human-level performance in first-person multiplayer games with population-based deep reinforcement learning. arXiv preprint arXiv:1807.01281, 2018. 3
- Jiechuan Jiang and Zongqing Lu. Learning attentional communication for multi-agent cooperation. In *NeurIPS*, 2018. 2
- Tero Karras, Timo Aila, Samuli Laine, and Jaakko Lehtinen. Progressive growing of gans for improved quality, stability, and variation. *arXiv preprint arXiv:1710.10196*, 2017. **3**
- Shauharda Khadka and Kagan Tumer. Evolution-guided policy gradient in reinforcement learning. In *NeurIPS*, pp. 1188–1200, 2018. 3
- Sergey Levine, Chelsea Finn, Trevor Darrell, and Pieter Abbeel. End-to-end training of deep visuomotor policies. *The Journal of Machine Learning Research*, 17(1):1334–1373, 2016. 1
- Kaixiang Lin, Renyu Zhao, Zhe Xu, and Jiayu Zhou. Efficient large-scale fleet management via multi-agent deep reinforcement learning. In Proceedings of the 24th ACM SIGKDD International Conference on Knowledge Discovery & Data Mining, pp. 1774–1783. ACM, 2018. 2
- Michael L Littman. Markov games as a framework for multi-agent reinforcement learning. In *ICML*, volume 157, pp. 157–163, 1994. 2, 3
- Siqi Liu, Guy Lever, Nicholas Heess, Josh Merel, Saran Tunyasuvunakool, and Thore Graepel. Emergent coordination through competition. In *ICLR*, 2019. 1
- Ryan Lowe, Yi Wu, Aviv Tamar, Jean Harb, Pieter Abbeel, and Igor Mordatch. Multi-agent actor-critic for mixed cooperative-competitive environments. *NIPS*, 2017. 1, 2, 3, 4, 7, 14, 17
- Aleksandra Malysheva, Tegg Taekyong Sung, Chae-Bong Sohn, Daniel Kudenko, and Aleksei Shpilman. Deep multi-agent reinforcement learning with relevance graphs. *arXiv preprint arXiv:1811.12557*, 2018. 2
- Patrick Meier. *Digital humanitarians: how big data is changing the face of humanitarian response*. Routledge, 2015. 1
- Volodymyr Mnih, Koray Kavukcuoglu, David Silver, Alex Graves, Ioannis Antonoglou, Daan Wierstra, and Martin Riedmiller. Playing atari with deep reinforcement learning. *arXiv preprint arXiv:1312.5602*, 2013. 1
- Igor Mordatch and Pieter Abbeel. Emergence of grounded compositional language in multi-agent populations. In AAAI, 2018. 1, 7
- Adithyavairavan Murali, Lerrel Pinto, Dhiraj Gandhi, and Abhinav Gupta. Cassl: Curriculum accelerated self-supervised learning. In *ICRA*, pp. 6453–6460. IEEE, 2018. 3
- OpenAI. OpenAI Five. https://blog.openai.com/openai-five/, 2018. 1
- Liviu Panait and Sean Luke. Cooperative multi-agent learning: The state of the art. AAMAS, 11(3):387–434, 2005. 2
- Peng Peng, Quan Yuan, Ying Wen, Yaodong Yang, Zhenkun Tang, Haitao Long, and Jun Wang. Multiagent bidirectionally-coordinated nets for learning to play starcraft combat games. *arXiv preprint arXiv:1703.10069*, 2, 2017. 2
- Lerrel Pinto, James Davidson, Rahul Sukthankar, and Abhinav Gupta. Robust adversarial reinforcement learning. In *ICML*, pp. 2817–2826. JMLR. org, 2017. 3
- Tim Salimans, Jonathan Ho, Xi Chen, Szymon Sidor, and Ilya Sutskever. Evolution strategies as a scalable alternative to reinforcement learning. *arXiv preprint arXiv:1703.03864*, 2017. **3**
- Yoav Shoham, Rob Powers, and Trond Grenager. Multi-agent reinforcement learning: a critical survey. *Web manuscript*, 2003. 2

- David Silver, Guy Lever, Nicolas Heess, Thomas Degris, Daan Wierstra, and Martin Riedmiller. Deterministic policy gradient algorithms. In *ICML*, pp. 387–395, 2014. 3
- Joseph Suarez, Yilun Du, Phillip Isola, and Igor Mordatch. Neural mmo: A massively multiagent game environment for training and evaluating intelligent agents. *arXiv preprint arXiv:1903.00784*, 2019. 2
- Sainbayar Sukhbaatar, Rob Fergus, et al. Learning multiagent communication with backpropagation. In *NIPS*, pp. 2244–2252, 2016. 1
- Sainbayar Sukhbaatar, Zeming Lin, Ilya Kostrikov, Gabriel Synnaeve, Arthur Szlam, and Rob Fergus. Intrinsic motivation and automatic curricula via asymmetric self-play. *arXiv preprint arXiv:1703.05407*, 2017. 3
- Ashish Vaswani, Noam Shazeer, Niki Parmar, Jakob Uszkoreit, Llion Jones, Aidan N Gomez, Łukasz Kaiser, and Illia Polosukhin. Attention is all you need. In NIPS, pp. 5998–6008, 2017. 2, 4
- Rui Wang, Joel Lehman, Jeff Clune, and Kenneth O Stanley. Paired open-ended trailblazer (poet): Endlessly generating increasingly complex and diverse learning environments and their solutions. *arXiv preprint arXiv:1901.01753*, 2019. **3**
- Xiaolong Wang, Ross Girshick, Abhinav Gupta, and Kaiming He. Non-local neural networks. In CVPR, 2018. 2
- Michael P Wellman, Daniel M Reeves, Kevin M Lochner, Shih-Fen Cheng, and Rahul Suri. Approximate strategic reasoning through hierarchical reduction of large symmetric games. In *AAAI*, 2005. 1
- Mason Wright, Yongzhao Wang, and Michael P Wellman. Iterated deep reinforcement learning in games: history-aware training for improved stability. In *Proceedings of the 2019 ACM Conference on Economics and Computation*, pp. 617–636. ACM, 2019. 2
- Cathy Wu, Aboudy Kreidieh, Eugene Vinitsky, and Alexandre M Bayen. Emergent behaviors in mixed-autonomy traffic. In *CoRL*, pp. 398–407, 2017. 1
- Yi Wu, Yuxin Wu, Georgia Gkioxari, and Yuandong Tian. Building generalizable agents with a realistic and rich 3d environment. *arXiv preprint arXiv:1801.02209*, 2018. 1
- Yuxin Wu and Yuandong Tian. Training agent for first-person shooter game with actor-critic curriculum learning. In *ICLR*, 2016. 3
- Wei Yang, Xiaolong Wang, Ali Farhadi, Abhinav Gupta, and Roozbeh Mottaghi. Visual semantic navigation using scene priors. In *ICLR*, 2019. 1, 2
- Yaodong Yang, Rui Luo, Minne Li, Ming Zhou, Weinan Zhang, and Jun Wang. Mean field multi-agent reinforcement learning. In *ICML*, pp. 5567–5576, 2018. 2, 7, 14
- Vinicius Zambaldi, David Raposo, Adam Santoro, Victor Bapst, Yujia Li, Igor Babuschkin, Karl Tuyls, David Reichert, Timothy Lillicrap, Edward Lockhart, et al. Relational deep reinforcement learning. arXiv preprint arXiv:1806.01830, 2018. 2
- Yuke Zhu, Roozbeh Mottaghi, Eric Kolve, Joseph J Lim, Abhinav Gupta, Li Fei-Fei, and Ali Farhadi. Targetdriven visual navigation in indoor scenes using deep reinforcement learning. In *ICRA*, pp. 3357–3364. IEEE, 2017. 1

A ENVIRONMENT DETAILS

In the *Grassland* game, sheep gets +2 reward when he eats the grass, -5 reward when eaten by wolf. The wolf get +5 reward when eats a sheep. We also shape the reward by distance, sheep will get less negative reward when it is closer to grass and wolf will get less negative reward when it is closer to sheep. This game is adapted from the original *Predator-prey* game in the MADDPG paper (Lowe et al., 2017) by introducing grass and allowing agent to die.

In the Adversarial Battle game, agent will get +1 reward when he eats the food, -6 reward when killed by other agents. If N agents kill an enemy, they will be rewarded +6/N. We shape the reward by distance. Agent will receive less negative rewards when it is closer to other agents and grass. We want to encourage collision within agents and also will be easier for them to learn to eat. This game is adapted from the mean-field MARL paper (Yang et al., 2018) by converting it from a grid world to particle-world, introducing food and only allowing 2-agent cooperative killing.

In the *Food Collection* game, there are N agents and N food locations. Each agent will get a shared +6/N reward per timestep when one food is occupied by any agent. If one agent gets collision with another, all of the agents will get a punish of -6/N. We shape the reward by distance. Agents will receive less negative rewards when it gets closer to the food. Since the number of agents and food are equal, we want to avoid the collision within agents and let the agents to learn to occupy as many food as possible. This is exactly the same game as the *Cooperative Navigation* game in the MADDPG paper. We slightly change the reward function to ensure it is bounded w.r.t. arbitrary number of agents.

We use the *normalized reward* as the score during evaluation. For a particular game with a particular scale, we first collect the reward for each type of agents, namely the average reward of each individual of that type *without* the shaped rewards. Then we re-scale the collected rewards by considering the lowest reward among all methods as score 0 and highest reward as score 1.

B TRAINING DETAILS

We follow all the hyper-parameters in the original MADDPG paper (Lowe et al., 2017) for both EPC and all the baseline methods considered. Particularly, we use the Adam optimizer with learning rate 0.01, $\beta_1 = 0.9$, $\beta_2 = 0.999$ and $\varepsilon = 10^{-8}$ across all experiments. $\tau = 0.01$ is set for target network update and $\gamma = 0.95$ is used as discount factor. We also use a replay buffer of size 10^6 and we update the network parameters after every 100 samples. The batch size is 1024. All the baseline methods are trained for a number of episodes that equals the **accumulative** number of episodes that EPC has taken.

We set K = 2 in all the games during training except that K = 3 in the food collection game due to computational constraints. During EPC training, in the grassland game, we train the scale of 3 sheep 2 wolf for 100000 episodes. We train another 50000 episodes every time the agents number doubles. In the adversarial battle game and food collection game, we train the first scale for 50000 episodes. We train another 20000 episodes every time the agents number doubles.

In the grassland game, the entity types are the agent itself, other sheep, other wolf and food. We thus have four types of entity encoders for each of those entity types. In the adversarial battle game, Similar to grassland game, the entity types are agent itself, other teammates, enemies and food. We also have four types of entity encoders for each of those entity types. Since there is only one group in the food collection game, the entity types are agent itself, other teammates and food. We thus have three entity encoders in our network.

C EVALUATION DETAILS

To evaluate the agents trained in the environment with $\Omega = 2$, we make two roles of agents trained with different approaches compete against each other. Each competition is simulated for 10000 episodes. The average normalized reward over the 10000 episodes will be used as the competition score for each side. Note that in our experiments, we let all the methods compete against our EPC approach for evaluation. For adversarial battle game, we take the average score of two teams as the model's final evaluation score, since the two teams in this game are completely symmetric.

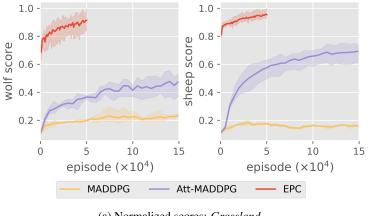
In the food collection game, since there is only one role, we simply simulate the model for 10000 episodes. The average normalized reward over the 10000 episodes will be used as the score of the model.

D ADDITIONAL DETAILS ON EXPERIMENT RESULTS

D.1 FULL TRAINING CURVES FOR BASELINES

All the baseline methods are trained for a number of episodes that equals the **accumulative** number of episodes that EPC has taken.

The purpose of Figure 9e,9e,9f is simply showing the **transfer** performance, i.e., the initialization produced by EPC from the previous stage is effective and can indeed leverage past experiences to warm-start. The x-axis of the plot was shrunk for visualization purpose. Here we illustrate the complete convergence curve of baselines, i.e., ATT-MADDPG and MADDPG, in Figure 11a,11b,11c for the 3 games respective. Although Att-MADDPG takes a much longer time to learn, its performance is still far worse than EPC.



(a) Normalized scores: Grassland,

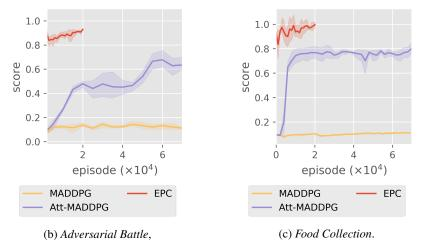


Figure 11: Full learning curves on the second curriculum stage in all the games. EPC fine-tunes the policies obtained from the previous stage while MADDPG and Att-MADDPG are trained from scratch for a much longer time.

D.2 RAW REWARD NUMBERS OF EVALUATION RESULTS

In this section, we provide the actual rewards without normalization when comparing all the baselines with EPC. These scores are corresponding to the histograms reported in Figure 6a, 7, 8.

scale	MADDPG	mean field	Att-MADDPG	vanilla-PC	EPC
3-2	0.596	0.877	0.8145	0.8145	1.407
6-4	3.7735	0.9515	2.5905	2.001	3.7735
12-8	3.1915	3.385	10.2125	9.974	14.377
24-16	14.482	18.272	32.8945	47.6365	61.4245

Grassland game, wolf rewards, corresponding to wolf in Figure 6a:

scale	MADDPG	mean field	Att-MADDPG	vanilla-PC	EPC
3-2	-4.0026	-3.9947	2.66	2.66	8.3846
6-4	-20.2494	-20.5107	0.9892	1.1804	10.1455
12-8	-52.863	-53.6338	-42.4801	-11.3736	3.3774
24-16	-119.1327	-118.5668	-111.0656	-70.1981	-44.1031

Grassland game, sheep rewards, corresponding to sheep in Figure 6a:

Adversarial Battle game, rewards of team 1, corresponding to Figure 7:

scale	MADDPG	mean field	Att-MADDPG	vanilla-PC	EPC
4-4	7.51555	5.81165	22.6357	22.6357	26.86355
8-8	0.6692	-0.58115	43.7801	46.89595	65.75585
16-16	-46.6398	-35.5978	28.8336	109.4406	189.69775

Food Collection game, team rewards, corresponding to Figure 8:

scale	MADDPG	mean field	Att-MADDPG	vanilla-PC	EPC
3	55.06	42.74	61.6488	61.6488	64.822
6	17.01	3.37	49.3626	58.0014	63.7004
12	6.32	6.735	49.45755	52.3625	59.54
24	10.346075	7.830975	33.435	49.998025	59.47035

Food Collection game, coverage rate:

scale	MADDPG	mean field	Att-MADDPG	vanilla-PC	EPC
3	0.622	0.610	0.662	0.662	0.723
6	0.198	0.034	0.488	0.588	0.662
12	0.060	0.065	0.424	0.550	0.552
24	0.095	0.077	0.269	0.556	0.568

D.3 PAIRWISE COMPETITION RESULTS BETWEEN ALL METHODS IN COMPETITIVE GAMES

For visualization purpose, we only illustrate the scores of the competitions between baselines and EPC in the main paper. Here we provide the complete competition rewards between every pair of methods in both *Grassland* and *Adversarial Battle* with the largest population of agents as follows.

Here show the wolf rewards in *Grassland* with scale 24-16. For wolves trained by each approach, we compare them against the sheep by all the methods. EPC wolves always have the highest rewards as in the bottom row. Correspondingly, when different wolves compete against EPC sheep, they always obtain the lowest rewards as in the rightmost column.

wolf	MADDPG	mean-field	Att-MADDPG	Vanilla-PC	EPC
MADDPG	66.914	67.0945	66.34	23.048	14.482
mean-field	75.7655	74.23	74.7375	28.3705	18.272
Att-MADDPG	103.22	103.326	98.07	49.557	32.8945
Vanilla-PC	110.333	111.3735	101.8975	64.53	47.6365
EPC	120.9025	121.4325	115.956	82.381	61.4245

Here show the sheep rewards in *Grassland* with scale 24-16. For sheep trained by each approach, we compete them against the all different wolves. EPC sheep always have the highest rewards as in the last row. Correspondingly, when competing different sheep against EPC wolves, the rewards are always the lowest as in the rightmost column.

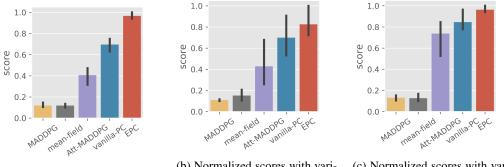
wolf	MADDPG	mean-field	Att-MADDPG	Vanilla-PC	EPC
MADDPG	-63.5096	-72.5443	-100.4636	-107.825	-119.1327
mean-field	-63.7089	-71.0714	-100.6304	-108.8917	-118.5668
Att-MADDPG	-62.9416	-71.3339	-95.0522	-99.1207	-111.0656
Vanilla-PC	-5.7086	-7.8011	-31.9936	-49.5186	-70.1981
EPC	9.2135	10.5892	-6.9846	-27.3475	-44.1031

Here we show the rewards of team 1 in *Adversarial Battle* with scale 16-16. For agents trained by each approach, we compare them as team 1 against all different methods as team 2. When EPC agents as team 1, no matter which opponent is, they always get the highest rewards as in the last row. When other methods compete against EPC, the obtained rewards are always the lowest as in the rightmost column.

reported	MADDPG	mean-field	Att-MADDPG	Vanilla-PC	EPC
MADDPG	61.4555	17.1591	2.8033	-29.9242	-46.6398
mean-field	104.41315	59.01315	27.9004	11.1891	-35.5978
Att-MADDPG	146.9829	117.3804	81.702	18.57425	28.8336
Vanilla-PC	202.9163	155.2805	174.91965	123.7212	109.4406
EPC	339.63255	318.3223	256.8464	198.3621	189.69775

D.4 VARIANCE OF PERFORMANCE EVALUATIONS

We present the performance of all approaches in all three games with the largest scale. We train all the approaches with 3 different seeds and show the normalized scores with variance as following. We can see that EPC not only gives better results but also much smaller variance.



(a) Normalized scores with variances in *Grassland* in scale 24-16

(b) Normalized scores with variances in *Adversarial battle* in scale 16-16

(c) Normalized scores with variances in *Food Collection* with 24 agents

E ADDITIONAL EXPERIMENTS ON THE ORIGINAL PREDATOR-PREY GAME

Grassland is adapted from the *Predator-prey* game introduced by the original MADDPG paper (Lowe et al., 2017). To further validate our empirical results, we additionally study the performances of different algorithms on the unmodified *Predator-prey* game as follows.

We first report the normalized score in Fig. 13 by comparing all the methods against EPC. EPC is consistently better than all methods in all the scales.

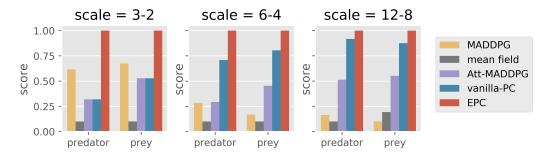


Figure 13: Normalized scores in the original *Predator-prey* game

Besides, we also report the raw reward numbers when competing against EPC. Since the *Predator-prey* game is a zero-sum game, we simply report the predator rewards (the prey reward is exactly the negative value).

scale	MADDPG	mean field	Att-MADDPG	vanilla-PC	EPC
3-2	10.405	7.39	8.675	8.675	12.662
6-4	31.458	25.529	31.747	45.155	54.546
12-8	74.939	64.377	133.261	200.638	214.328

Furthermore, we also demonstrate the results of full pairwise competition between every two methods for scale 12-8 below. Consistently, we can see that EPC predators always have the highest scores as in the last row. When competing against EPC prey, the lowest rewards are observed.

predator	MADDPG	mean-field	Att-MADDPG	Vanilla-PC	EPC
MADDPG	229.887	249.4	247.423	122.878	74.939
mean-field	207.022	210.838	228.469	107.811	64.377
Att-MADDPG	569.862	532.611	373.979	204.743	133.261
Vanilla-PC	758.293	737.067	521.486	303.86	200.638
EPC	827.298	764.417	519.319	299.505	214.328