One model is not enough: heterogeneity in cryptocurrencies' multifractal profiles

Aurelio F. Bariviera*

Universitat Rovira i Virgili, Department of Business, Av. Universitat 1, 43204 Reus, Spain

June 16, 2020

Abstract

This letter studies of the multifractal dynamics in 84 cryptocurrencies. It fills an important gap in the literature, by studying this market using two alternative multi-scaling methodologies. We find compelling evidence that cryptocurrencies have different degree of long range dependence, and –more importantly – follow different stochastic processes. Some of them follow models closer to monofractal fractional Gaussian noises, while others exhibit complex multifractal dynamics. Regarding the source of multifractality, our results are mixed. Time series shuffling produces a reduction in the level of multifractality, but not enough to offset it. We find an association of kurtosis with multifractality.

Keywords: cryptocurrencies; generalized Hurst exponent; multifractality; Efficient Market Hypothesis

JEL codes: C4; G01; G14

1 Introduction

Contemporary to the outbreak of the 2008 financial crisis, an anonymously posted paper attributed to Nakamoto (2009), set the grounds for a new type of financial asset. This new synthetic product, aimed at bypassing the traditional banking system, became known as cryptocurrency. In spite of the fact that its properties as "currency" has been cast in doubt by Yermack (2013), Dwyer (2015), Selgin (2015), and Schilling and Uhlig (2019), it is undoubtedly a financial asset of great interest among investors. Shortly after its launching, Bitcoin became tantamount of cryptocurrency. This success led many entrepreneurs to develop their own crytpocurrencies. Elbahrawy et al. (2017) trace the evolutionary dynamics of this market, finding that until the beginning of 2017 the average birth rate of new cryptocurrencies was slightly larger than the average death rates, with an average net increment in the number of coins in the long run. As of March 2020, there are more than 5000 cryptocurrencies, which are traded on 20877 platforms, adding up a market capitalization of 142 USD billions (Coinmarket, 0120). These figures highlight the economic relevance of this phenomenon.

Cryptocurrencies studies emerge as new and frutiful empirical area, where researchers look for insights of this novel product. Recent surveys (Yli-Huumo et al., 2016; Corbet et al., 2019; Merediz-Solà and Bariviera, 2019) show aspects that has been covered until now: statistical properties of daily returns (Urquhart, 2016; Bariviera et al., 2017); safe haven characteristics of Bitcoin (Bouri et al., 2017; Smales, 2019); correlation of main cryptocurrencies with traditional assets (Corbet et al., 2018; Aslanidis et al., 2019); and portfolio optimization (Platanakis and Urquhart, 2019).

Nevertheless, there are several gaps in the literature. Firstly, most empirical studies focus their attention on Bitcoin, or at most on the five biggest cryptocurrencies (Bitcoin, Ethereum, Bitcoin Cash, Ripple, Litecoin). Secondly, the scale dimension remains unstudied.

^{*}Corresponding author: aurelio.fernandez@urv.cat

Hence, an alternative approach is necessary. This letter expands and complements previous literature on cryptocurrencies in three aspects: (i) it uses a multi-scaling approach that represents a new approach to this market; (ii) it works with a comprehensive set of cryptocurrencies, which reflects more accurately the behavior of the market; and (iii) it presents a criterion for selecting more appropriate stochastic models of cryptocurrencies dynamics.

The letter is organized as follows. Section 2 discusses general aspects of long range memory and explains the methodology. Section 3 presents the data. Section 4 discusses the main findings. Finally, Section 5 outlines the conclusion of our analysis.

2 Methods

2.1 Long range memory

The Efficient Market Hypothesis (EMH) represents the cornerstone of financial economics, upon which many areas (e.g. portfolio optimization, option pricing) are built. It is based on the idea price movements in a competitive market constitute a fair game. The pioneering work by Bachelier (1900) proposes the arithmetic Brownian motion as a suitable model to represent the price dynamics of French bonds. Several decades later, Samuelson (1965) rediscovers Bachelier's model, proposing a geometric Brownian motion model¹ and sets the grounds for the EMH. The definition and classification of the EMH is owed to Fama (1970). Briefly, the EMH requires that returns of financial assets follow a Markov process with respect to the respective underlying information set.

Contrary to this ideal model, several papers find long memory in traditional financial assets, using different methods (Barkoulas et al., 2000; Carbone et al., 2004; McCarthy et al., 2009; Cajueiro et al., 2009). An important research line in statistics and econometrics is directed at detecting long memory in financial time series. Different alternatives have been formulated (e.g.: fractional Brownian motion, fractional Lèvy flights) to account for long memory. However, they are all defined within a monofractal framework. Even Autoregressive Fractionally Integrated Moving Average (ARFIMA) processes, proposed by Granger and Joyeux (1980) as a generalization of Box and Jenkins (1994) models, assume a monofractal stationary process.

Regarding cryptocurrencies, there are also several studies on long range dependence. Bariviera (2017) shows a declining trend in long range dependence in Bitcoin returns, but a persistent long range memory in daily volatility. Tiwari et al. (2018) observe that the Bitcoin market has a trend towards the informational efficiency, albeit it exhibits long range dependence during April-August, 2013 and August-November, 2016. Such results are aligned with those previously found by Urquhart (2016). More recently, Phillip et al. (2019) show that faster transacted currencies show stronger oscillating long run autocorrelations. Kristoufek and Vosvrda (2019) examine and produce an efficiency ranking of fourteen coins and tokens according to the well-established Efficiency Index developed by Kristoufek and Vosvrda (2013). For the sake of brevity, we refer to Corbet et al. (2019) and Merediz-Solà and Bariviera (2019) for further details on the empirical financial literature on cryptocurrencies.

In a recent contribution, Kukacka and Kristoufek (2020) link the concepts of multifractality and complexity, and replicate the statistical dynamic properties of the time series by means of several agent-based models. In a broad sense, we can say that multifractality is a statistical feature of time series realated to its non-trivial scaling properties. For a comprehensive discussion on multifractality in financial markets see the recent review by Jiang et al. (2019)

¹The geometric Brownian motion had been independently proposed by Osborne (1959, 1962)

2.2 Generalized Hurst exponent

Harold Edwin Hurst, a British engineer, developed in a series of papers (Hurst, 1951, 1956a,b, 1957) an empirical method to measure the long range dependence of river discharges. His method marked a landmark in hydrology studies, and was found to have applications in other scientific domains. The original method, R/S, was based on the rescaled range of the partial sums of deviations of a time series from its mean.

Mandelbrot and Van Ness (1968) postulate a generalization Brownian motion and Gaussian noise models, allowing for long range dependence, linked to the system's Hurst exponent. Mandelbrot and Wallis (1968) find that these fractional models behave remarkably good in hydrology, and Mandelbrot (1972) proposes its use in economics.

Depending on the type of signal under analysis, and the goal of the research, we can select among a wide range of methods to compute the Hurst exponent. An exhaustive discussion on this topic is in Serinaldi (2010).

The Hurst exponent H does not only measure long range dependence, but it is also closely related to the fractal dimension of a time series, as shown by Sánchez-Granero et al. (2012). In economics, it is common to assume that the process under study is a fractional Brownian motion (fBm) or a fractional Gaussian noise (fGn). They are monofractal processes, meaning that the Hurst exponent scales linearly. However, real world phenomena can exhibit more complex dynamics. For example, Tuberquia-David et al. (2016) show that network traffic pattern present multifractal characteristics, meaning that the Hurst exponent scales nonlinearly.

In this paper we use two approaches to detect multifractality. The first one is the generalized Hurst exponent (GHE) developed in Di Matteo et al. (2003), and the second one is a multifractal version of the detrended fluctuation analysis presented in Kantelhardt et al. (2002). It was recently recognized (Lux and Segnon, 2018; Buonocore et al., 2020) that multifractality could be considered an stylized fact of financial time series complementing those originally proposed by Cont (2001).

2.3 The GHE estimator

In contrast to other methods, this first method is specially suitable for describing the multi-scaling properties in financial time series. Di Matteo et al. (2003, 2005) show that it provides robust and unbiased estimators on long term memory.

Without loss of generality, let consider a financial time series X(t) (with $t = \nu, 2\nu, \dots, k\nu, \dots, T$). We are interested in analyzing the q-order moments of the distributions of increments, according to the time resolution (ν) . Di Matteo (2007) reveals that qth-order moments are much less sensitive to outliers, and are associated with different features of the multi-scaling complexity of the time series. It is defined as

$$K_q(\tau) = \frac{\langle |X(t+\tau) - X(t)|^q \rangle}{\langle |H(t)^q| \rangle} \tag{1}$$

where $\langle \cdot \rangle$ is the expectation operator. The generalized Hurst exponent H(q) results from the scaling behavior of $K_q(\tau)$ from the following relation:

$$K_q(\tau) \sim \left(\frac{\tau}{\nu}\right)^{qX(q)}$$
 (2)

This approach enables to signalize two situations: (a) uniscaling or unifractal processes where H(q) = H is constant; and (b) multi-scaling or multifractal processes where H(q) depends on q.

This procedure raised some concerns by Kukacka and Kristoufek (2020), who argue that sometimes GHE yields inconsistent results.

2.4 Multifractal Detrended Fluctuation Analysis

To counterbalance the possible drawbacks of the GHE estimator, we also utilize an alternative approach to the degree of multifractality. We employ the Multifractal Detrended Fluctuation Analysis (MF-DFA). This method, developed by Kantelhardt et al. (2002) is generalization of the celebrated Detrended Fluctuation Analysis by Peng et al. (1994). This is method is divided into five steps. The first step determines the profile function:

$$Y(i) = \sum_{k=1}^{i} (X_t - \langle X \rangle), \ i = 1, \dots, N$$
(3)

The second step partitions Y(i) into nonoverlapping segments of length s. Then the third step computes the local trend for each segment using least square fitting, using linear, cuadratic or higher order polynomials. The fourth step computes the average over all segments, in order to obtain the qth order fluctuation function:

$$F_q(s) = \left(\frac{1}{2N_s} \sum_{\nu=1}^{2N_s} (F_{DFA}^2(\nu, s))^{q/2}\right)^{1/q} \tag{4}$$

Finally, the fifth step determine the scaling behavior drawing using the $q \times F_q(s)$ log-log plane

$$F_q(s) \sim s^{H(q)} \tag{5}$$

Kukacka and Kristoufek (2020) proposes the use of the range of the generalized Hurst exponents $(\Delta H \equiv \max_q H(q) - \min_q H(q))$ and the width of the multifractal spectrum $(\Delta \alpha \equiv \max_q \alpha(q) - \min_q \alpha(q))$ to measure the degree of multifractality in a time series.

Ihlen (2012) provides a guide to implement MF-DFA to time series in Matlab. Its code, available in Ihlen (2020), is used in this paper.

2.5 The source of multifractality

It is not only important to detect the presence of multifractality in time series, but also to determine its source. According to Kantelhardt et al. (2002) two types of multifractality can be distinguished. The first type is related to the probability density function, and the second one is related to the varying long-range correlation structure in the time series.

In order to detect which kind of multifractality presents a time series, some tests on surrogated time series should be done. An straightforward strategy is to shuffle the original time series. This randomization will destroy non trivial correlations present in the original time series. Consequently, this procedure will allow to determine if the source of multifractality is the correlation structure. However, if the time series present multifractality due to the probability distribution, the measures of multifractality will not (significantly) change. Additionally, as highlihted by Kantelhardt et al. (2002) if both types of multifractality affect the time series, multifractality metrics will show a reduction in the shuffled series. A detailed discussion on the sources of multifractality in financial assets could be found in Barunik et al. (2012).

3 Data

Cryptocurrencies' markets are not regulated by national authorities and market data lacks of proper independent standardization and verification. Consequently, a careful selection of the data sources is a key element in order to obtain reliable results.

Table 1: Descriptive statistics of the Log volume and generalized Hurst exponent of the sample for q = 1 and q = 2.

		Gen. Hur	st exponent
	Log vol.	q = 1	q = 2
Obs.	84	84	84
Mean	5.5210	0.5150	0.4471
Median	6.2597	0.5211	0.4812
Min	-0.5299	0.3564	0.2513
Max	8.7063	0.7333	0.5692
Std. Dev.	1.8227	0.0622	0.0780
Skewness	-0.9143	0.0305	-0.8984
Kurtosis	3.3324	4.8306	2.5925
Jarque-Bera	12.0904	11.7414	11.8818

Following Alexander and Dakos (2020), we obtain our data from CryptoCompare (0120), because other coin-ranking sites base their quotes on unreliable volume data.

We use daily price data of the eighty-four largest cryptocurrencies (coins and tokens), according to traded volume. The period under examination goes from 06/01/2018 to 05/03/2020, for a total of 790 observations. The selection criteria was based on the average daily volume traded over the period, and the availability of data for every day within the period under study.

A table with the list and descriptive statistics of daily logarithmic returns is included as a supplementary material to this letter.

4 Results

Most studies have been focusing on Bitcoin or, at most on a few cryptocurrencies. This fact generates an overrepresentation of the big players in the literature. The analysis of eighty-four cryptocurrencies allows depicting a more comprehensive landscape of this novel and rapidly evolving market.

Our empirical investigation is divided into two parts. The first one, computes the generalized Hurst exponent for $q = \{1, 2\}$ and refines results by using a multi-scaling procedure with the computation of the curves of qH(q) as a function of q, following the procedure developed by Di Matteo and coworkers. The second one provides more robust results by computing the generalized Hurst exponent and the multifractal spectrum of the different cryptocurrencies using the MF-DFA framework.

The descriptive statistics of the logarithm of the average daily volume of the period, and the estimated Hurst exponents are displayed in Table 1.

Results regarding the estimated Hurst exponents for q=1 uncover an uneven behavior of cryptocurrencies. H(1) describes the scaling behavior of the absolute values of the increments of a time series. We find that 0.5 < H(1) < 0.6 for most of the largest cryptocurrencies according to traded volume. Hence, behavior is congruent with a standard Brownian motion or with a somewhat persistent stochastic process. This is in line with previous findings (referred only to Bitcoin) by Urquhart (2016), Bariviera (2017), Phillip et al. (2019), and Aslan and Sensoy (2019), among others.

From Figure 1 it can be seen that cryptocurrencies within the third and fourth volume quartiles behave differently. Their Hurst exponents spans between $H(1) \approx 0.32$ and $H(1) \approx 0.65$. Coins in the third quartile tend to follow a persistent behavior (H(1) > 0.5), whereas those in the fourth quartile are more likely to present an anti-persistent behavior (H(1) < 0.5). In both cases, the time series are generally informational inefficient. A density plot is inserted on the right vertical axis of Figure 1 in order to show the distribution of the generalized Hurst exponent in the different quartiles.

The Hurst exponents for q=2 is connected to the autocorrelation function and connected to the power spectrum (Flandrin, 1989; Di Matteo et al., 2005). We observe, again, a noticeable behavior depending on cryptocurrency size. Cryptocurrencies in the first and second volume quantiles are roughly efficients, whereas the third and fourth quartiles exhibits an clear antipersistent behavior (see Figure 2).

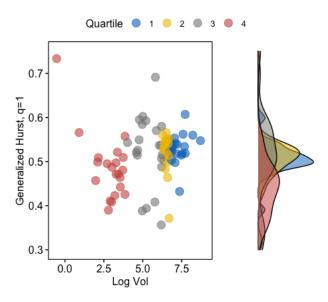


Figure 1: Scatter plot of the generalized Hurst exponent for q = 1 and log volume of cryptocurrencies. On the right there is a density plot of the Hurst exponent, classified by volume quartile.

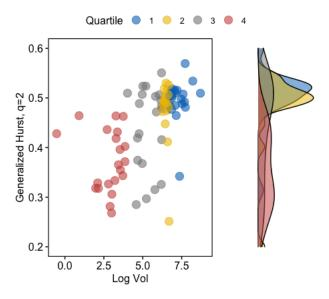


Figure 2: Scatter plot of the generalized Hurst exponent for q=2 and log volume of cryptocurrencies. On the right there is a density plot of the Hurst exponent, classified by volume quartile.

As mentioned in Section 1, we generalize the analysis of the Hurst exponent for different values

of 0 < q < 4. Figure 3 displays the planar representation of $q \times qH(q)$. The results of the different coins are grouped into quartiles according to volume. As a benchmark model, we include also the results arising from a simulated time series of the same length and $H = 0.5^2$ If the stochastic process under consideration is monofractal (i.e. the simulated time series), qH(q) as a function of q is a straight line, and its slope depends on the H. However, the presence of nonlinearities in this function is a signature of multifractal processes. Thus, we provide compelling evidence against (fractional) Brownian, (fractional) Lèvy, and other additive, monofractal processes.

This analysis reinforces what was shown previously regarding the heterogeneous behavior of cryptocurrencies according to their volume size. Figure 3 clearly reveals that coins in the first quartile follow roughly unifractal processes, being a fractional brownian motion a suitable model for describing their behavior. On contrary, cryptoassets within the other cuartiles (specially those in the third and fourth) exhibit strong multifractality. In such cases, Brownian or Lèvy models (included their fractional varieties), are deemed inadequate for capturing their complex dynamics.

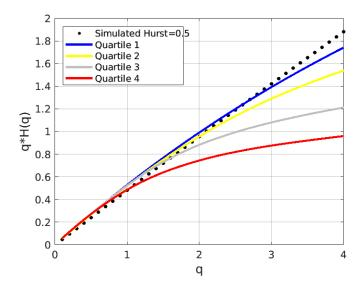


Figure 3: The function qH(q) vs. q, averaged by quartiles, and a simulated brownian motion process with Hurst=0.5.

4.1 Source of multifractality: MF-DFA on original and shuffled time series

In the previous subsection we detected multifractality in all the time series. Its presence is particularly relevant in coins and tokens belonging to the third and fourth quartiles.

In order check for the robustness of our results, and following the advise of Kukacka and Kristoufek (2020), we compute two multifractality measures ($\Delta H, \Delta \alpha$) using MF-DFA method by Kantelhardt et al. (2002). We also conduct our empirical analysis on 1000 independent shuffled realizations of each time series, and construct the 95% confidence interval of the multifractal measures.

Figure 4 shows similar results to Figure 3, indicating that multifractality (albeit at different degrees) is present in all time series.

Table 2 presents the results of the two selected multifractality measures $(\Delta H, \Delta \alpha)$ using the original and shuffled realizations of the time series. Results are presented by quartiles. We observe that, even multifractality is reduced by the shuffling procedure, it does not vanish. This result

²Simulation was performed using Matlab function wfbm.

indicates that the source of multifractality is (not only) a different long range correlation structure for small and large fluctuations.

We conduct also a detailed analysis of each coin and token of our sample, whose results can be found in the supplementary material to this paper. According to our results, ΔH is outside this confidence interval in 29 out of the 84 cryptocurrencies, representing 34% of our sample. This means that in almost two-thirds of the time series multifractality is due to the correlation structure, which is destroyed by the shuffling process. Rejection rates varies according cryptocurrency size. In the first and third quartiles 28% of the coins exhibit multifractality. In the second quartile, 24% show results compatible with multifractal dynamics. However, in the fourth quartile, multifractality affects 57% of the time series, meaning that an additional source of multifractality could be present. Similar results are found using $\Delta \alpha$ as multifractality measure.

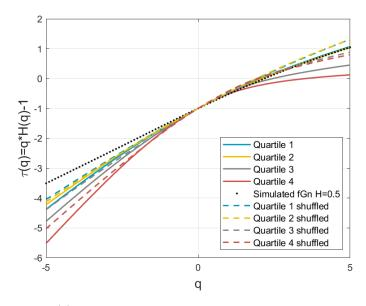


Figure 4: The function qH(q) - 1 vs. q on original and shuffled time series, averaged by quartiles. The function is also computed for a simulated brownian motion process with Hurst=0.5.

Table 2: Multifractal measures computed on the original and shuffled time series

	MI	F-DFA	Multifractal spectrum		
	Original	Shuffled	Original	Shuffled	
	ΔH	$\Delta H_{shuffled}$	$\Delta \alpha$	$\Delta \alpha_{shuffled}$	
Quartile 1	0.2658	0.2016	0.4640	0.3631	
Quartile 2	0.2628	0.2215	0.4145	0.3999	
Quartile 3	0.4636	0.3368	0.7344	0.5576	
Quartile 4	0.6825	0.4708	1.0162	0.7374	

Subsequently, we explore the role of kurtosis in the multifractal profile of the time series. Kurtosis is a common descriptive statistic to signal the peakedness of the probability density function and the presence of fat tails. It was previously reported (Corbet et al., 2019; Aslanidis et al., 2019) that cryptocurrencies exhibit stronger fluctuations than traditional assets. This could be specially true for the smallest and most illiquid assets, which are prone to sudden jumps.

Figure 5 and 6 show an association between the measures of multifractality $(\Delta H, \Delta \alpha)$ and the estimated kurtosis of the time series. This association is (to a great extent) destroyed by the shuffling procedure in coins and tokens belonging to the first and second quartiles. Thus, kurtosis seems not to influence significantly in the level of multifractality of these coins. This result is consistent with our previous finding that only 28% (23%) of the cryptocurrencies in the first (second) quartile lie in the critical region of multifractality. However, extreme events (proxied by greater kurtosis) in the third and fourth quartiles seem to translate into stronger multifractality. As a caveat, we are not saying that these time series are less informational efficient, but that smaller coins and tokens present more frequent and larger jumps, which in turn induces more multifractality.

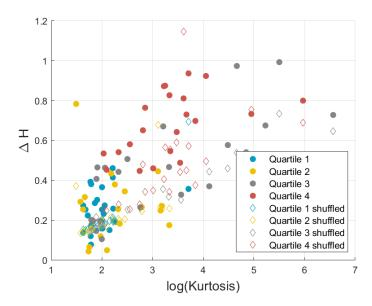


Figure 5: Relationship between kurtosis and ΔH as a measure of the level of multifractality. Each point represents a cryptocurrency using the original and the shuffled time series.

5 Conclusions

This letter sheds light on the multifractal behavior of the cryptocurrency market in a broad way. We expand previous research computing the generalized Hurst exponent and the multifractal spectrum of eighty-four cryptocurrencies time series using two alternative methods.

According to our results, cryptocurrencies have a different long memory endowment, according to their size, proxied by traded volume. More importantly, we detected the presence of multiflactality in several time series. Largest cryptocurrencies (those in the first quartile of volume) seem to follow monofractal processes, consistent with a fractional Brownian motion. On contrary, other cryptocurrencies exhibit strong multifractality. This result poses some restrictions on the suitable stochastic models for such coins and tokens.

Regarding the source of multifractality, our results are mixed. According to our results, shuffling the time series produces a reduction in the level of multifractality, but does not offset all of it. This result is in agreement, regarding bitcoin, with Kukacka and Kristoufek (2020). Consequently, there is another source of multifractality. We find an association of kurtosis with greater levels of multifractality. This association is stronger for the smallest coins and tokens of our sample.

Consequently, our results support the idea that cryptocurrencies differ not only among them

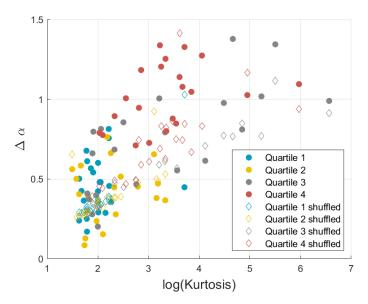


Figure 6: Relationship between kurtosis and $\Delta \alpha$ as a measure of the level of multifractality. Each point represents a cryptocurrency using the original and the shuffled time series.

in their long range dependence, but also in the stochastic processes that govern their dynamical behavior.

Our findings can be of interest for academics and practitioners alike. From the academic point of view, means that one model does not fit all. It is necessary to study on a case-by-case basis, in order to select the most appropriate model to describe return dynamics. From the practitioners point of view, means that there could be some arbitrage opportunities, depending on each cryptocurrency.

References

Alexander, C. and Dakos, M. (2020). A critical investigation of cryptocurrency data and analysis. *Quantitative Finance*, 20(2):173–188.

Aslan, A. and Sensoy, A. (2019). Intraday efficiency-frequency nexus in the cryptocurrency markets. Finance Research Letters.

Aslanidis, N., Bariviera, A. F., and Martinez-Ibañez, O. (2019). An analysis of cryptocurrencies conditional cross correlations. *Finance Research Letters*, 31:130–137.

Bachelier, L. (1900). Théorie de la spéculation. Annales scientifiques de l'École Normale Supérieure, Paris.

Bariviera, A. F. (2017). The inefficiency of Bitcoin revisited: A dynamic approach. *Economics Letters*, 161:1–4.

Bariviera, A. F., Basgall, M. J., Hasperué, W., and Naiouf, M. (2017). Some stylized facts of the Bitcoin market. *Physica A: Statistical Mechanics and its Applications*, 484:82–90.

Barkoulas, J. T., Baum, C. F., and Travlos, N. (2000). Long memory in the greek stock market. *Applied Financial Economics*, 10(2):177–184.

- Barunik, J., Aste, T., Di Matteo, T., and Liu, R. (2012). Understanding the source of multifractality in financial markets. *Physica A: Statistical Mechanics and its Applications*, 391(17):4234–4251.
- Bouri, E., Molnr, P., Azzi, G., Roubaud, D., and Hagfors, L. I. (2017). On the hedge and safe haven properties of bitcoin: Is it really more than a diversifier? *Finance Research Letters*, 20:192 198.
- Box, G. E. P. and Jenkins, G. M. (1994). Time series analysis: forecasting and control. Holden-Day, San Francisco:.
- Buonocore, R. J., Brandi, G., Mantegna, R. N., and Di Matteo, T. (2020). On the interplay between multiscaling and stock dependence. *Quantitative Finance*, 20(1):133–145.
- Cajueiro, D. O., Gogas, P., and Tabak, B. M. (2009). Does financial market liberalization increase the degree of market efficiency? The case of the Athens stock exchange. *International Review of Financial Analysis*, 18(1-2):50-57.
- Carbone, A., Castelli, G., and Stanley, H. E. (2004). Time-dependent hurst exponent in financial time series. *Physica A: Statistical Mechanics and its Applications*, 344(1-2):267–271.
- Coinmarket (20120). Crypto-Currency Market Capitalizations. https://coinmarketcap.com/currencies/. Accessed: 2020-03-16.
- Cont, R. (2001). Empirical properties of asset returns: stylized facts and statistical issues. *Quantitative Finance*, 1(2):223–236.
- Corbet, S., Lucey, B., Urquhart, A., and Yarovaya, L. (2019). Cryptocurrencies as a financial asset: A systematic analysis. *International Review of Financial Analysis*, 62(June 2018):182–199.
- Corbet, S., Meegan, A., Larkin, C., Lucey, B., and Yarovaya, L. (2018). Exploring the dynamic relationships between cryptocurrencies and other financial assets. *Economics Letters*, 165:28 34.
- CryptoCompare (20120). Coins list. https://www.cryptocompare.com/coins/list/USD/1. Accessed: 2020-03-05.
- Di Matteo, T. (2007). Multi-scaling in finance. Quantitative Finance, 7(1):21–36.
- Di Matteo, T., Aste, T., and Dacorogna, M. M. (2003). Scaling behaviors in differently developed markets. *Physica A: Statistical Mechanics and its Applications*, 324(1-2):183–188.
- Di Matteo, T., Aste, T., and Dacorogna, M. M. (2005). Long-term memories of developed and emerging markets: Using the scaling analysis to characterize their stage of development. *Journal of Banking and Finance*, 29(4):827–851.
- Dwyer, G. P. (2015). The economics of bitcoin and similar private digital currencies. *Journal of Financial Stability*, 17:81 91. Special Issue: Instead of the Fed: Past and Present Alternatives to the Federal Reserve System.
- Elbahrawy, A., Alessandretti, L., Kandler, A., Pastor-Satorras, R., and Baronchelli, A. (2017). Evolutionary dynamics of the cryptocurrency market. *Royal Society Open Science*, 4(11).
- Fama, E. F. (1970). Efficient capital markets: A review of theory and empirical work. *The Journal of Finance*, 25(2, Papers and Proceedings of the Twenty-Eighth Annual Meeting of the American Finance Association New York, N.Y. December, 28-30, 1969):pp. 383–417.
- Flandrin, P. (1989). On the spectrum of fractional brownian motions. *IEEE Transactions on Information Theory*, 35(1):197–199.

- Granger, C. W. J. and Joyeux, R. (1980). An introduction to long-memory time series and fractional differencing. *Journal of Time Series Analysis*, 1(1):15–29.
- Hurst, H. E. (1951). Long-term storage capacity of reservoirs. Transactions of the American Society of Civil Engineers, 116:770–808.
- Hurst, H. E. (1956a). Methods of using long-term storage in reservoirs. *Proceedings of the Institute of Civil Engineers*, 5(5):519–543.
- Hurst, H. E. (1956b). The problem of long-term storage reservoirs. *Hydrological Sciences Journal*, 1(3):13–27.
- Hurst, H. E. (1957). A suggested statistical model of some time series which occur in nature. *Nature*, 180(4584):494.
- Ihlen, E. A. F. (2012). Introduction to Multifractal Detrended Fluctuation Analysis in Matlab. Frontiers in Physiology, 3(June):1–18.
- Ihlen, E. A. F. (2020). Multifractal detrended fluctuation analyses. https://www.mathworks.com/matlabcentral/fileexchange/38262-multifractal-detrended-fluctuation-analyses. Retrieved May 17, 2020.
- Jiang, Z. Q., Xie, W. J., Zhou, W. X., and Sornette, D. (2019). Multifractal analysis of financial markets: A review. *Reports on Progress in Physics*, 82(12):125901.
- Kantelhardt, J. W., Zschiegner, S. A., Koscielny-Bunde, E., Havlin, S., Bunde, A., and Stanley, H. (2002). Multifractal detrended fluctuation analysis of nonstationary time series. *Physica A: Statistical Mechanics and its Applications*, 316(1):87–114.
- Kristoufek, L. and Vosvrda, M. (2013). Measuring capital market efficiency: Global and local correlations structure. *Physica A: Statistical Mechanics and its Applications*, 392(1):184–193.
- Kristoufek, L. and Vosvrda, M. (2019). Cryptocurrencies market efficiency ranking: Not so straightforward. *Physica A: Statistical Mechanics and its Applications*, 531:120853.
- Kukacka, J. and Kristoufek, L. (2020). Do 'complex' financial models really lead to complex dynamics? Agent-based models and multifractality. *Journal of Economic Dynamics and Control*, 113:103855.
- Lux, T. and Segnon, M. (2018). Multifractal models in financetheir origin, properties, and applications. In Chen, S.-H., Kaboudan, M., and Du, Y.-R., editors, The Oxford Handbook of Computational Economics and Finance. Oxford University Press.
- Mandelbrot, B. B. (1972). Statistical methodology for nonperiodic cycles: From the covariance to rs analysis. In *Annals of Economic and Social Measurement, Volume 1, number 3*, NBER Chapters, pages 259–290. National Bureau of Economic Research.
- Mandelbrot, B. B. and Van Ness, J. W. (1968). Fractional Brownian Motions, Fractional Noises and Applications. SIAM Review, 10(4):422–437.
- Mandelbrot, B. B. and Wallis, J. R. (1968). Noah, joseph, and operational hydrology. Water Resources Research, 4(5):909–918.
- McCarthy, J., Pantalone, C., and Li, H. C. (2009). Investigating long memory in yield spreads. Journal of Fixed Income, 19(1):73–81.

- Merediz-Solà, I. and Bariviera, A. F. (2019). A bibliometric analysis of bitcoin scientific production. Research in International Business and Finance, 50:294–305.
- Nakamoto, S. (2009). Bitcoin: A peer-to-peer electronic cash system. https://bitcoin.org/bitcoin.pdf/. Accessed: 2016-12-27.
- Osborne, M. F. M. (1959). Brownian motion in the stock market. Operations Research, 7(2):145–173.
- Osborne, M. F. M. (1962). Periodic structure in the brownian motion of stock prices. *Operations Research*, 10(3):345–379.
- Peng, C.-K., Buldyrev, S. V., Havlin, S., Simons, M., Stanley, H. E., and Goldberger, A. L. (1994). Mosaic organization of dna nucleotides. *Physical Review E*, 49(2):1685–1689.
- Phillip, A., Chan, J., and Peiris, S. (2019). On long memory effects in the volatility measure of cryptocurrencies. *Finance Research Letters*, 28:95 100.
- Platanakis, E. and Urquhart, A. (2019). Portfolio management with cryptocurrencies: The role of estimation risk. *Economics Letters*, 177:76–80.
- Samuelson, P. A. (1965). Proof That Properly Anticipated Prices Fluctuate Randomly. *Industrial Management Review*, 6(2):41–49.
- Sánchez-Granero, M. J., Fernández-Martínez, M., and Trinidad-Segovia, J. E. (2012). Introducing fractal dimension algorithms to calculate the Hurst exponent of financial time series. *The European Physical Journal B*, 85(3):86.
- Schilling, L. and Uhlig, H. (2019). Some simple bitcoin economics. *Journal of Monetary Economics*, 106:16 26.
- Selgin, G. (2015). Synthetic commodity money. *Journal of Financial Stability*, 17:92 99. Special Issue: Instead of the Fed: Past and Present Alternatives to the Federal Reserve System.
- Serinaldi, F. (2010). Use and misuse of some hurst parameter estimators applied to stationary and non-stationary financial time series. *Physica A: Statistical Mechanics and its Applications*, 389(14):2770–2781.
- Smales, L. (2019). Bitcoin as a safe haven: Is it even worth considering? *Finance Research Letters*, 30:385–393.
- Tiwari, A. K., Jana, R., Das, D., and Roubaud, D. (2018). Informational efficiency of bitcoin an extension. *Economics Letters*, 163:106 109.
- Tuberquia-David, M., Vela-Vargas, F., López-Chávez, H., and Hernández, C. (2016). A multifractal wavelet model for the generation of long-range dependency traffic traces with adjustable parameters. Expert Systems with Applications, 62:373 384.
- Urguhart, A. (2016). The inefficiency of Bitcoin. Economics Letters, 148:80–82.
- Yermack, D. (2013). Is bitcoin a real currency? an economic appraisal. Working Paper 19747, National Bureau of Economic Research.
- Yli-Huumo, J., Ko, D., Choi, S., Park, S., and Smolander, K. (2016). Where Is Current Research on Blockchain Technology?-A Systematic Review. *PloS one*, 11(10):e0163477.

Supplementary material

Table 3: Descriptive statistics of the logarithmic returns of the cryptocurrencies in the sample.

Crypto	Obs.	Mean	Median	Min	Max	Std. Dev.	Skewness	Kurtosis	Jarque-Bera
ACHN	789	-0.6465	-0.4455	-31.2524	40.3689	7.3853	0.0643	6.7701	467.8120
ACOIN	789	0.0222	-0.0924	-642.0136	786.4650	36.6010	5.7431	391.1575	4957488.9982
ADA	789	-0.3820	0.0000	-29.1399	27.4731	5.8657	-0.1756	6.1123	322.4990
AION	789	-0.5223	-0.4504	-32.3820	30.2058	7.3928	0.0451	5.1096	146.5718
ARG	789	0.1121	-0.0877	-100.7488	141.5843	12.7185	1.7287	39.2419	43573.4217
ARI	789	-0.3161	-0.1309	-43.0557	82.9262	9.6098	1.4270	17.3601	7046.9759
ARN	789	-0.4634	-0.3547	-32.7932	53.0574	7.7215	0.3605	8.1794	899.0122
BAT	789	-0.1312	-0.0569	-36.9243	28.1515	6.4885	-0.2420	5.6834	244.4252
BCD	789	-0.5210	-0.5324	-219.5634	225.5275	34.7946	0.1833	22.3872	12360.9851
BCH	789	-0.2554	-0.3140	-30.6758	41.9398	6.5121	0.4938	9.1610	1279.9402
BET	789	-0.2057	-0.0969	-151.7714	100.6797	15.5515	-0.8957	28.5438	21555.9288
BNB	789	-0.0119	-0.0153	-36.4052	23.4764	5.3866	-0.4235	7.6622	738.1623
BOST	789	-0.1515	0.0245	-80.7112	94.6135	9.8526	0.9534	32.3838	28504.0433
BTB	789	-0.4194	-0.5946	-112.7231	82.0514	13.8699	-0.1622	12.8555	3196.6665
BTC	789	-0.0808	0.0608	-18.9167	16.7222	3.9346	-0.2803	5.9933	304.8868
BTCD	789	-0.3552	-0.1088	-130.8021	74.8189	8.4887	-2.8383	88.7494	242788.1233
BTM	789	-0.2498	-0.1563	-37.8147	69.1948	7.1966	0.8310	16.2541	5865.9775
BTMK CACH	789 789	-0.6063	-0.0613 -0.0743	-194.7520	183.8111	15.9052	-1.3350 -0.1794	105.9850	348903.4458
CANN	789	-0.3160		-78.0010	75.5404 163.8534	7.8412		28.0759	20676.0963
CANN	789 789	-0.4099 -0.2484	-0.3122 0.0626	-152.6686 -426.2745	408.5881	$14.4065 \\ 52.2362$	1.2916 0.3860	61.5005 37.0638	$112727.8183 \\ 38165.8014$
CASH	789	-0.5327	0.0320	-317.4608	127.6671	17.6535	-6.9373	141.1032	633337.1767
CBX	789	-0.5713	-0.1947	-173.0365	284.3819	20.9427	2.0769	57.6469	98741.4534
CCN	789	-0.3522	0.0318	-35.7165	32.9575	6.4058	-0.4773	8.1235	892.9247
CLAM	789	-0.3202	-0.0927	-91.0199	49.0385	7.7295	-2.6068	35.3349	35265.8323
CVC	789	-0.4552	-0.0531	-35.6778	32.2799	6.4506	-0.3332	6.2040	352.0709
DASH	789	-0.3241	-0.2916	-22.8908	39.8701	5.5138	0.5476	9.5572	1452.9624
$\overline{\mathrm{DGC}}$	789	-0.3833	0.0000	-37.6144	36.3121	8.4641	-0.3107	7.6549	725.0299
ELF	789	-0.3752	-0.0621	-29.6456	36.0310	7.2397	0.0800	5.9060	278.4677
EMC2	789	-0.3265	-0.3665	-51.1030	51.1508	10.2620	0.1591	10.2620	1737.0282
ENJ	789	-0.1772	-0.2164	-42.9976	77.9986	8.2509	2.0260	23.5325	14399.3072
ENRG	789	-0.4763	-0.1491	-70.7377	30.6517	6.1280	-2.0585	27.8445	20849.3470
EOS	789	-0.1214	-0.0702	-28.7411	35.0657	6.5429	0.3024	7.4113	651.7630
ETC	789	-0.1801	-0.0831	-36.2296	30.7827	5.7578	-0.2930	7.4205	653.7058
ETH	789	-0.1878	-0.1019	-22.2767	17.9934	5.0447	-0.3609	5.1191	164.7538
GEO	789	-0.5341	-0.3805	-331.3922	339.6577	20.8935	1.9021	186.3900	1106124.2826
GNT	789	-0.3697	-0.1605	-36.3795	52.2172	6.5724	0.2528	10.5234	1869.1748
GTO	789	-0.5140	-0.4676	-43.2038	84.4657	9.1536	1.1219	15.7960	5548.3959
ICX	789	-0.3776	-0.1574	-60.7342	40.8273	8.0278	-0.2359	9.6235	1449.5530
KCS	789	-0.2935	-0.3150	-28.3733	29.8662	6.3389	0.0947	6.6498	439.1097
KNC LIMX	789	-0.2219	$0.0000 \\ 0.0415$	-55.2516	58.1159	11.8545	-0.0603	7.2242	587.0904
LRC	789 789	-0.0764 -0.4255	-0.0827	-92.1752 -30.5002	$109.5124 \\ 41.9089$	10.1987 7.2161	$0.9206 \\ 0.1971$	40.8651 7.1533	47246.4305 572.1954
LSK	789	-0.4233	-0.0827	-30.3002	26.3976	6.0197	0.1971 0.0797	5.9320	283.4470
LTC	789	-0.3933 -0.1903	-0.4329	-23.2089	28.7415	5.2683	0.3302	6.4429	404.0318
MANA	789	-0.1692	0.0743	-61.6632	79.6635	7.6853	0.8800	24.2182	14902.5535
MBL	789	0.1879	0.0000	-113.0223	318.6700	15.3015	10.9820	245.0695	1942257.4954
MCO	789	-0.1420	-0.1146	-35.2500	46.1690	6.3769	0.1502	9.2438	1284.6039
MIOTA	789	-0.3627	-0.2534	-30.8061	22.5011	5.7812	-0.2587	5.3545	191.0468
MONA	789	-0.1915	-0.4290	-39.4149	67.6841	7.6719	2.5334	24.8191	16494.8923
MOON	789	-0.5358	0.0000	-48.9576	24.0866	6.6536	-1.5572	12.2443	3128.2807
NANO	789	-0.4632	-0.4115	-41.6924	34.0628	7.4696	-0.1879	7.4662	660.4142
NEO	789	-0.2676	-0.1794	-29.1631	25.2006	6.1411	-0.0023	5.6009	222.3978
OMG	789	-0.3848	-0.2395	-26.3033	23.9605	6.0345	-0.2443	5.1070	153.8039
POLY	789	0.6466	-0.0927	-74.0112	860.4205	31.4587	25.9158	709.0048	16474626.7901
POWR	789	-0.3455	0.0000	-35.9366	33.6455	6.5772	0.1750	7.2152	588.1475
PRC	789	-0.3727	-0.0394	-126.7511	87.2883	11.9586	-1.6035	34.6372	33243.0541
QRK	789	-0.2496	0.0000	-47.9456	62.0739	7.5338	0.1203	15.5921	5214.6090
QTL	789	-0.2532	-0.1325	-30.3338	45.2547	6.6903	0.2904	10.2879	1757.1806
QTUM	789	-0.4422	-0.2782	-37.5255	39.7683	6.4722	0.0967	7.8155	763.5804
REP	789	-0.2296	-0.0900	-31.6676	51.2594	6.3314	0.8388	11.6203	2535.4303
RIC	789	-0.4812	0.0375	-149.0996	35.4242	8.5759	-7.8577	127.3983	516857.8624
SNT	789	-0.4410	-0.2741	-28.9278	28.1204	5.5881	-0.2170	5.7765	259.6161

Continued		

Crypto	Obs.	Mean	Median	Min	Max	Std. Dev.	Skewness	Kurtosis	Jarque-Bera
SRN	789	-0.6145	-0.4791	-58.3293	48.7632	7.9451	-0.2207	10.2111	1715.8862
STEEM	789	-0.4478	-0.4249	-35.5088	37.8818	6.4200	0.1345	7.3960	637.6729
STORM	789	-0.5849	-0.6433	-35.9387	99.2795	8.5338	1.8081	27.9611	20912.8677
SWFTC	789	-0.4765	-0.3775	-37.0445	47.7890	7.8494	0.2390	8.8924	1148.9625
SXC	789	-0.6798	-0.2708	-85.5243	120.6038	12.7925	0.5567	20.3478	9934.3193
TRX	789	-0.2870	-0.1965	-34.7714	36.9231	6.5874	-0.0859	6.7353	459.6622
VET	789	-0.2584	-0.0532	-309.1562	233.9956	26.9495	-1.1687	40.8282	47222.8119
WAVES	789	-0.2865	-0.2147	-26.6230	38.3516	6.0615	0.3906	8.5999	1050.9990
WTC	789	-0.4396	-0.4270	-29.5165	43.5201	7.3645	0.2089	6.1065	322.9881
XBS	789	-0.2713	0.0348	-89.3732	66.6890	9.5751	-0.7232	25.7608	17099.8341
XEM	789	-0.4316	-0.1763	-29.8042	24.0098	5.7501	-0.0069	5.9686	289.7271
XLM	789	-0.3096	-0.2718	-32.9406	26.8116	5.6059	-0.0605	6.0157	299.4597
XMR	789	-0.2213	0.0153	-27.6457	18.5045	5.3125	-0.3864	5.2822	190.8571
XMY	789	-0.4934	-0.3226	-48.9548	28.0314	7.7976	-0.4281	6.0080	321.5598
XPY	789	-0.2489	0.0656	-68.3288	66.1725	10.5757	-0.2512	16.6274	6113.4152
XRP	789	-0.3047	-0.2841	-36.7056	31.7479	5.3604	0.0917	9.1769	1255.4367
XTZ	789	-0.0679	0.0000	-99.9714	52.2926	7.9993	-3.7663	51.7874	80114.7553
XUC	789	-0.2481	-0.2478	-25.2063	29.2463	5.1009	0.3328	7.8677	793.5280
YBC	789	-0.0960	0.0624	-68.3073	35.7470	5.2919	-2.2015	46.8009	63708.4791
ZEC	789	-0.3217	-0.3374	-21.1347	22.3873	5.4391	0.0198	4.8426	111.6624
ZET	789	-0.3848	0.0121	-57.4514	87.3608	9.2349	1.0451	25.1554	16280.7154

A Multifractal measures for each cryptocurency.

Table 4: Difference between the maximum and minimum Generalized Hurst exponent computed by means of MF-DFA method, on the original series and on 1000 shuffled resampling of each series. Average and confidence limits at 0.025 and 0.975 percentiles are reported for the shuffled series. * means that ΔH and $\Delta H_{shuffled}$ differ at 95% confidence level.

	Original Series	Shuffled series			
Crypto	ΔH	$\Delta H_{shuffled}$	$\mathrm{CL}_0.025$	$\mathrm{CL}_0.975$	
ACHN	0.4658	0.1849	0.0388	0.3642	*
ACOIN	0.8007	0.6895	0.4157	0.8594	
ADA	0.1062	0.1768	0.0378	0.3464	
AION	0.2553	0.1425	0.0210	0.3049	
\overline{ARG}	0.7308	0.4525	0.1765	0.6852	*
ARI	0.7649	0.3424	0.1076	0.5789	*
ARN	0.0504	0.1667	0.0300	0.3385	
BAT	0.0446	0.1383	0.0247	0.2924	
BCD	0.4464	0.6785	0.3549	0.9696	
BCH	0.4621	0.2140	0.0465	0.3992	*
BET	0.5473	0.5544	0.2586	0.8160	
BNB	0.2330	0.1736	0.0330	0.3531	
BOST	0.6431	0.5908	0.3168	0.8566	
BTB	0.5818	0.2566	0.0597	0.4622	*
BTC	0.3819	0.1745	0.0298	0.3541	*
BTCD	0.5777	0.4611	0.2045	0.7141	
BTM	0.2664	0.2459	0.0621	0.4397	
BTMK	0.9745	0.5391	0.3082	0.7784	*
CACH	0.8276	0.3431	0.1039	0.5606	*
CANN	0.3710	0.4457	0.2051	0.6757	
CAP	0.8118	1.1464	0.6598	1.6088	
CASH	0.7339	0.7552	0.3911	1.1027	
CBX	0.9244	0.4965	0.2320	0.7701	*
CCN	0.4538	0.2485	0.0685	0.4449	*
CLAM	0.3291	0.3024	0.0930	0.5187	
CVC	0.1970	0.1547	0.0274	0.3122	
DASH	0.3802	0.1949	0.0456	0.3704	*

Table 4 – Continued from previous page

ar	ole 4 - Continued	from previous			
	Original Series		Shuffled seri		
Crypto	ΔH	$\Delta H_{shuffled}$	CL _0.025	$\mathrm{CL}_0.975$	
DGC	0.5357	0.2575	0.0684	0.4600	*
ELF	0.3935	0.1716	0.0332	0.3380	*
EMC2	0.4433	0.2802	0.0783	0.4855	
ENJ	0.2493	0.2697	0.0707	0.4831	
ENRG	0.4676	0.3194	0.0896	0.5550	
EOS	0.2540	0.2056	0.0391	0.3936	
ETC	0.3665	0.1908	0.0337	0.3803	
eth	0.2742	0.1540	0.0267	0.3256	
GEO	0.6759	0.5253	0.3002	0.7448	
GNT	0.1835	0.2002	0.0368	0.3869	
GTO	0.2653	0.2621	0.0670	0.4683	
ICX	0.1922	0.1997	0.0432	0.3854	
KCS	0.4080	0.1888	0.0452 0.0355	0.3794	*
KNC	0.1469	0.1888	0.0353 0.0462	0.3794 0.4192	
					*
LIMX	0.9372	0.5721	0.2860	0.8504	
LRC	0.1967	0.1638	0.0275	0.3240	
LSK	0.1213	0.1599	0.0288	0.3236	
LTC	0.2869	0.1580	0.0276	0.3134	
MANA	0.2724	0.2546	0.0692	0.4578	
MBL	0.9937	0.7361	0.3659	1.1271	
MCO	0.2589	0.1918	0.0406	0.3822	
MIOTA	0.2544	0.1518	0.0279	0.3141	
MONA	0.6713	0.3557	0.1234	0.5675	*
MOON	0.5076	0.2525	0.0687	0.4437	*
NANO	0.1593	0.1813	0.0309	0.3749	
NEO	0.2247	0.1547	0.0253	0.3184	
OMG	0.1380	0.1405	0.0231	0.3044	
POLY	0.7288	0.6480	0.2831	1.4736	
POWR	0.1198	0.1791	0.0378	0.3583	
PRC	0.4891	0.4428	0.1793	0.7326	
QRK	0.4480	0.2797	0.0693	0.4889	
QTL	0.5420	0.2802	0.0758	0.4820	*
QTUM	0.2751	0.1811	0.0306	0.3520	
REP	0.3456	0.2050	0.0450	0.3998	
RIC	0.5415	0.5244	0.2293	0.8086	
SNT	0.0661	0.1507	0.0264	0.3115	
SRN	0.2566	0.2077	0.0473	0.3930	
STEEM	0.2016	0.1733	0.0315	0.3529	
STORM	0.1761	0.2611	0.0663	0.4711	
SWFTC	0.4346	0.2163	0.0389	0.4068	*
SXC	0.4611	0.3507	0.1018	0.5700	
TRX	0.3027	0.1699	0.0277	0.3390	
VET	0.3577	0.6949	0.3828	0.9865	*
WAVES	0.1517	0.1964	0.0355	0.3722	
WTC	0.1938	0.1532	0.0247	0.3034	
XBS	0.8752	0.5660	0.2886	0.8291	*
XEM	0.0785	0.1648	0.0274	0.3255	
XLM	0.1812	0.1561	0.0214	0.3283	
XMR	0.3167	0.1485	0.0246	0.3149	*
XMY	0.2030	0.1478	0.0230	0.3149	
XPY	0.6519	0.4796	0.0240 0.2259	0.7469	
XRP	0.4156	0.2043	0.2239 0.0424	0.7409	*
XTZ	0.7841	0.2045 0.3719	0.0424 0.1418	0.5943	*
XUC	0.7841 0.4641	0.3719	0.1418 0.0381	0.3545	*
YBC	0.4041	0.1801 0.3765	0.0381 0.1406	0.5887	*
100	0.0300	Continued o		0.0001	

 ${\bf Table}~4-{\it Continued~from~previous~page}$

	Original Series	Shuffled series			
Crypto	ΔH	$\Delta H_{shuffled}$	$CL_0.025$	$\mathrm{CL}_0.975$	
ZEC	0.2934	0.1370	0.0255	0.3045	
ZET	0.8732	0.4054	0.1568	0.6558	*

Table 5: Difference between the maximum and minimum value in the multifractal spectrum computed by means of MF-DFA method, on the original series and on 1000 shuffled resampling of each series. Average and confidence limits at 0.025 and 0.975 percentiles are reported for the shuffled series. * means that $\Delta \alpha$ and $\Delta \alpha_{shuffled}$ differ at 95% confidence level.

Crypto $\Delta \alpha$ $\Delta \alpha_{shuffled}$ CL.0.025 CL.0.975 ACHN 0.7969 0.3418 0.0887 0.6469 * ACOIN 1.0948 0.9389 0.5907 1.1800 ADA 0.2020 0.3297 0.0836 0.6304 AION 0.4050 0.2689 0.0514 0.5503 ARG 1.0777 0.7446 0.3507 1.1190 ARI 1.1830 0.5892 0.2177 0.9763 * ARN 0.1539 0.3182 0.0717 0.6219 BAT 0.0849 0.2634 0.0587 0.5508 BCD 0.6551 0.9240 0.4756 1.3677 BEH 0.7998 0.8237 0.4123 1.2120 BNB 0.4802 0.3287 0.0746 0.6405 BOST 0.8788 0.8638 0.4133 1.2120 BNB 0.4802 0.3287 0.0746 0.6405 BOST 0.8788 0.8638 0.4401 1.1553 BTB 1.0060 0.4689 0.14		Original Series		Shuffled seri	ies	
ACHN 0.7969 0.3418 0.0887 0.6469 * ACOIN 1.0948 0.9389 0.5907 1.1800 ADA 0.2020 0.3297 0.0836 0.6304 AION 0.4050 0.2689 0.0514 0.5503 ARG 1.0777 0.7446 0.3507 1.1190 ARI 1.1830 0.5892 0.2177 0.6219 BAT 0.0849 0.2634 0.0587 0.5508 BCD 0.6551 0.9240 0.4756 1.3677 BCH 0.8137 0.3886 0.1130 0.7037 * BET 0.7998 0.8237 0.4123 1.2120 BNB 0.4802 0.3287 0.0746 0.6405 BOST 0.8788 0.8638 0.4600 1.2608 BTB 1.0060 0.4689 0.1436 0.8148 * BTC 0.6117 0.3267 0.0747 0.6370 BTCD 0.9766 0.7720 0.4001 1.1553 BTM 0.4522 0.4782 0.1472 0.8102 BTMK 1.3781 0.7681 0.4527 1.0919 * CACH 1.2534 0.6259 0.2590 0.9828 * CANN 0.6145 0.7092 0.3694 1.0539 CAP 1.1393 1.4133 0.8233 2.0186 CASH 1.0262 1.1660 0.6644 1.6672 CBX 1.2739 0.8320 0.4582 1.2537 * CCN 0.7778 0.4429 0.1445 0.7788 CLAM 0.5537 0.5661 0.2399 0.9903 CVC 0.3727 0.2894 0.0605 0.5474 DASH 0.6627 0.3613 0.0979 0.6634 DGC 0.7895 0.4555 0.1462 0.7890 * ELF 0.6774 0.3210 0.0791 0.6197 * EMC2 0.6846 0.4744 0.1537 0.8179 EMC3 0.7895 0.4555 0.1462 0.7890 * ELF 0.6774 0.3210 0.0791 0.6197 * EMC2 0.6846 0.4744 0.1537 0.8179 EMC3 0.7895 0.4555 0.4562 0.7890 * ELF 0.6774 0.3210 0.0791 0.6197 * EMC2 0.6846 0.4744 0.1537 0.8179 EMC3 0.7895 0.4555 0.4620 0.9990 ETC 0.6013 0.3572 0.0730 0.6990 ETC 0.6013 0.3649 0.0834 0.6633 KNC 0.2789 0.3828 0.0913 0.7199 GTO 0.4671 0.4907 0.1584 0.8531 ICX 0.3558 0.3745 0.1008 0.6926 KCS 0.6611 0.3469 0.0834 0.6633 KNC 0.2789 0.3925 0.0962 0.7341 LIMX 1.3277 0.8452 0.4525 1.2614 *	Crypto	_	$\Delta \alpha_{shuffled}$			
ACOIN 1.0948 0.3989 0.5907 1.1800 ADA 0.2020 0.3297 0.0836 0.6304 AION 0.4050 0.2689 0.0514 0.5503 ARG 1.0777 0.7446 0.3507 1.1190 ARI 1.1830 0.5892 0.2177 0.9763 * ARN 0.1539 0.3182 0.0717 0.6219 BAT 0.0849 0.2634 0.0587 0.5508 BCD 0.6551 0.9240 0.4756 1.3677 BCH 0.8137 0.3886 0.1130 0.7037 * BET 0.7998 0.8237 0.4123 1.2120 BNB 0.4802 0.3287 0.0746 0.6405 BOST 0.8788 0.8638 0.4600 1.2608 BTB 1.0060 0.4689 0.1436 0.8148 * BTC 0.6117 0.3267 0.0747 0.6370 BTCD 0.9766 0.7720 0.4001 1.1553 BTM 0.4522 0.4782 0.1472 0.8102 BTMK 1.3781 0.7681 0.4527 1.0919 * CACH 1.2534 0.6259 0.2590 0.9828 * CANN 0.6145 0.7092 0.3694 1.0539 CAP 1.1393 1.4133 0.8233 2.0186 CASH 1.0262 1.1660 0.6644 1.6672 CBX 1.2739 0.8320 0.4582 1.2537 * CCN 0.7758 0.4429 0.1445 0.7788 CLAM 0.5537 0.5661 0.2399 0.9093 CVC 0.3727 0.2894 0.0605 0.5474 DASH 0.6627 0.3613 0.0979 0.6634 DGC 0.7895 0.4555 0.1462 0.7890 * ELF 0.6774 0.3210 0.0791 0.6197 * EMC2 0.6846 0.4744 0.1537 0.8179 EMC3 0.6013 0.3572 0.0730 0.6905 ETH 0.5019 0.2921 0.0638 0.5947 GEO 1.0179 0.7685 0.4859 0.0929 0.6960 ETC 0.6013 0.3572 0.0730 0.6905 ETH 0.5019 0.2921 0.0638 0.5947 GEO 1.0179 0.7685 0.4852 0.4585 1.2614 * LIMX 1.3277 0.8452 0.4525 1.2614 *						
ADA AION O.4050 O.2689 O.0514 O.5503 ARG 1.0777 O.7446 O.3507 1.119 ARI 1.1830 O.5892 O.2177 O.9763 * ARN O.1539 O.3182 O.0717 O.6219 BAT O.0849 O.6551 O.9240 O.4756 O.13677 BCH O.8137 O.8287 O.4123 D.12120 BNB O.4802 D.3287 O.0746 O.6405 BOST O.6370 BTB D.0660 O.6489 O.2634 O.0587 O.5508 BTB O.7998 O.8237 O.4123 D.12120 BNB O.4802 O.3287 O.0746 O.6405 BOST O.8788 O.8638 O.4600 O.12608 BTB O.06117 O.3267 O.0747 O.6370 BTCD O.9766 O.7720 O.4001 D.1553 BTM O.4522 O.4782 D.1472 O.8102 BTMK D.3781 O.7681 O.4527 D.9919 * CACH D.2534 O.6259 O.2590 O.9828 * CANN O.6145 CASH D.0262 D.11660 O.6644 D.6632 CASH D.0262 D.11660 O.6644 D.672 CBX D.7758 O.4429 D.1445 O.7788 CLAM O.5537 CCN O.7758 O.4429 O.1445 D.7788 CLAM O.5537 CVC O.3727 O.2894 O.6605 O.5474 DASH O.6627 O.3810 DGC O.7895 O.4555 O.1462 O.7890 * ELF O.6774 O.3210 O.0791 O.6370 ETC CON O.7758 O.4429 O.1445 O.7780 CVC O.3727 O.2894 O.6605 O.5474 DASH O.6627 O.3813 O.0979 O.6634 DGC O.7895 O.4555 O.1462 O.7890 * ELF O.6774 O.3210 O.0791 O.6197 * EMC2 O.6846 O.4744 O.1537 O.810 O.7999 O.6634 ENRG O.7929 O.6132 O.2362 O.9990 EDS CAP D.33810 O.4993 O.1820 O.8634 ENRG O.7929 O.6132 O.2362 O.9990 ETC O.6013 O.3578 O.7685 O.4879 O.6766 GNT O.2786 O.3828 O.3080 O.0679 O.5549 LIMX D.3277 O.8452 O.4555 D.1008 O.6926 KCS O.6611 O.3467 O.3982 O.3080 O.0679 O.5549	ACHN	0.7969	0.3418	0.0887	0.6469	*
AION 0.4050 0.2689 0.0514 0.5503 ARG 1.0777 0.7446 0.3507 1.1190 ARI 1.1830 0.5892 0.2177 0.9763 * ARN 0.1539 0.3182 0.0717 0.6219 BAT 0.0849 0.2634 0.0587 0.5508 BCD 0.6551 0.9240 0.4756 1.3677 BCH 0.8137 0.3886 0.1130 0.7037 * BET 0.7998 0.8237 0.4123 1.2120 BNB 0.4802 0.3287 0.0746 0.6405 BOST 0.8788 0.8638 0.4600 1.2608 BTB 1.0060 0.4689 0.1436 0.8148 * BTC 0.6117 0.3267 0.0747 0.6370 BTCD 0.9766 0.7720 0.4001 1.1553 BTM 0.4522 0.4782 0.1472 0.8102 BTMK 1.3781 0.7681 0.4527 1.0919 * CACH 1.2534 0.6259 0.2590 0.9828 * CANN 0.6145 0.7092 0.3694 1.0539 CAP 1.1393 1.4133 0.8233 2.0186 CASH 1.0262 1.1660 0.6644 1.6672 CBX 1.2739 0.8320 0.4582 1.2537 * CCN 0.7758 0.4429 0.1445 0.7788 CLAM 0.5537 0.5661 0.2399 0.9993 CVC 0.3727 0.2894 0.0605 0.5474 DASH 0.6627 0.3613 0.0979 0.6634 DGC 0.7895 0.4525 0.1462 0.7890 * ELF 0.6774 0.3210 0.0791 0.6197 * EMC2 0.6846 0.4744 0.1537 0.8179 ENJ 0.3810 0.4993 0.1820 0.8634 ENRG 0.7929 0.6132 0.2362 0.9990 EOS 0.4229 0.3739 0.0929 0.6960 ETC 0.6013 0.3572 0.0730 0.6905 ETH 0.5019 0.2921 0.0638 0.5947 GEO 1.0179 0.7685 0.4429 0.1455 0.7890 * ELF 0.6774 0.3210 0.0791 0.6197 * EMC2 0.6846 0.4744 0.1537 0.8179 ENJ 0.3810 0.4993 0.1820 0.8634 ENRG 0.7929 0.6132 0.2362 0.9990 EOS 0.4229 0.3739 0.0929 0.6960 ETC 0.6013 0.3572 0.0730 0.6905 ETH 0.5019 0.2921 0.0638 0.5947 GEO 1.0179 0.7685 0.4879 1.0676 GNT 0.2786 0.3828 0.0913 0.7199 GTO 0.4671 0.4907 0.1584 0.8531 ICX 0.3558 0.3745 0.1008 0.6926 KCS 0.6611 0.3469 0.0834 0.6633 KNC 0.2789 0.3925 0.0962 0.7341 LIMX 1.3277 0.8452 0.4525 0.4625 1.2614 * LRC	ACOIN	1.0948	0.9389	0.5907	1.1800	
ARG	ADA	0.2020	0.3297	0.0836	0.6304	
ARI 1.1830 0.5892 0.2177 0.9763 * ARN 0.1539 0.3182 0.0717 0.6219 BAT 0.0849 0.2634 0.0587 0.5508 BCD 0.6551 0.9240 0.4756 1.3677 BCH 0.8137 0.3886 0.1130 0.7037 * BET 0.7998 0.8237 0.4123 1.2120 BNB 0.4802 0.3287 0.0746 0.6405 BOST 0.8788 0.8638 0.4600 1.2608 BTB 1.0060 0.4689 0.1436 0.8148 * BTC 0.6117 0.3267 0.0747 0.6370 BTCD 0.9766 0.7720 0.4001 1.1553 BTM 0.4522 0.4782 0.1472 0.8102 BTMK 1.3781 0.7681 0.4527 1.0919 * CACH 1.2534 0.6259 0.2590 0.9828 * CANN 0.6145 0.7092 0.3694 1.0539 CAP 1.1393 1.4133 0.8233 2.0186 CASH 1.0262 1.1660 0.6644 1.6672 CBX 1.2739 0.8320 0.4582 1.2537 * CCN 0.7758 0.4429 0.1445 0.7788 CLAM 0.5537 0.5661 0.2399 0.9093 CVC 0.3727 0.2894 0.0605 0.5474 DASH 0.6627 0.3613 0.0979 0.6634 DGC 0.7895 0.4555 0.1462 0.7890 * ELF 0.6774 0.3210 0.0791 0.6197 * EMC2 0.6846 0.4744 0.1537 0.8179 ENJ 0.3810 0.4993 0.1820 0.8634 ENRG 0.7929 0.6132 0.2362 0.9990 EOS 0.4229 0.3739 0.0929 0.6905 ETC 0.6013 0.3572 0.0730 0.6905	AION	0.4050	0.2689	0.0514	0.5503	
ARN 0.1539 0.3182 0.0717 0.6219 BAT 0.0849 0.2634 0.0587 0.5508 BCD 0.6551 0.9240 0.4756 1.3677 BCH 0.8137 0.3886 0.1130 0.7037 * BET 0.7998 0.8237 0.4123 1.2120 BNB 0.4802 0.3287 0.0746 0.6405 BOST 0.8788 0.8638 0.4600 1.2608 BTB 1.0060 0.4689 0.1436 0.8148 * BTC 0.6117 0.3267 0.0747 0.6370 BTCD 0.9766 0.7720 0.4001 1.1553 BTM 0.4522 0.4782 0.1472 0.8102 BTMK 1.3781 0.7681 0.4527 1.0919 * CACH 1.2534 0.6259 0.2590 0.9828 * CANN 0.6145 0.7092 0.3694 1.0539 CAP 1.1393 1.4133 0.8233 2.0186 CASH 1.0262 1.1660 0.6644 1.6672 CBX 1.2739 0.8320 0.4582 1.2537 * CCN 0.7758 0.4429 0.1445 0.7788 CLAM 0.5537 0.5661 0.2399 0.9093 CVC 0.3727 0.2894 0.0605 0.5474 DASH 0.6627 0.3613 0.0979 0.6634 DGC 0.7895 0.4555 0.1462 0.7890 * ELF 0.6774 0.3210 0.0791 0.6197 * EMC2 0.6846 0.4744 0.1537 0.8179 ENJ 0.3810 0.4993 0.1820 0.8634 ENRG 0.7929 0.6132 0.2362 0.9990 EOS 0.4229 0.3739 0.0929 0.6960 ETC 0.6013 0.3572 0.0730 0.6905 ETH 0.5019 0.2921 0.0638 0.5947 GEO 1.0179 0.7685 0.4879 1.0676 GNT 0.2786 0.3828 0.0913 0.7199 GTO 0.4671 0.4907 0.1584 0.8531 ICX 0.3558 0.3745 0.1008 0.6926 KCS 0.6611 0.3469 0.0834 0.6633 KNC 0.2789 0.3925 0.0962 0.7341 LIMX 1.3277 0.8452 0.4525 1.2614 * LRC 0.3982 0.3080 0.0679 0.5949	\overline{ARG}	1.0777	0.7446	0.3507	1.1190	
BAT 0.0849 0.2634 0.0587 0.5508 BCD 0.6551 0.9240 0.4756 1.3677 BCH 0.8137 0.3886 0.1130 0.7037 * BET 0.7998 0.8237 0.4123 1.2120 BNB 0.4802 0.3287 0.0746 0.6405 BOST 0.8788 0.8638 0.4600 1.2608 BTB 1.0060 0.4689 0.1436 0.8148 * BTC 0.6117 0.3267 0.0747 0.6370 BTCD 0.9766 0.7720 0.4001 1.1553 BTM 0.4522 0.4782 0.1472 0.8102 BTMK 1.3781 0.7681 0.4527 1.0919 * CACH 1.2534 0.6259 0.2590 0.9828 * CANN 0.6145 0.7092 0.3694 1.0539 CAP 1.1393 1.4133 0.8233 2.0186 CASH 1.0262 1.1660 0.6644 1.6672 CBX 1.2739 0.8320 0.4582 1.2537 * CCN 0.7758 0.4429 0.1445 0.7788 CLAM 0.5537 0.5661 0.2399 0.9093 CVC 0.3727 0.2894 0.0605 0.5474 DASH 0.6627 0.3613 0.0979 0.6634 DGC 0.7895 0.4595 0.4590 * ELF 0.6774 0.3210 0.0791 0.6197 * EMC2 0.6846 0.4744 0.1537 0.8179 ENJ 0.3810 0.4993 0.1820 0.8634 ENRG 0.7929 0.6132 0.2362 0.9990 EOS 0.4229 0.3739 0.0929 0.6960 ETC 0.6013 0.3572 0.0730 0.6905 ETH 0.5019 0.2921 0.0638 0.5947 GEO 1.0179 0.7685 0.4879 1.0676 GNT 0.2786 0.3828 0.0913 0.7199 GTO 0.4671 0.4907 0.1584 0.8531 ICX 0.3558 0.3745 0.1008 0.6926 KCS 0.6611 0.3469 0.0834 0.6633 KNC 0.2789 0.3982 0.3080 0.0679 0.5949 LIMX 1.3277 0.8452 0.4525 1.2614 * LIRK 0.3982 0.3080 0.0679 0.5949	ARI	1.1830	0.5892	0.2177	0.9763	*
BCD 0.6551 0.9240 0.4756 1.3677 BCH 0.8137 0.3886 0.1130 0.7037 * BET 0.7998 0.8237 0.4123 1.2120 BNB 0.4802 0.3287 0.0746 0.6405 BOST 0.8788 0.8638 0.4600 1.2608 BTB 1.0060 0.4689 0.1436 0.8148 * BTC 0.6117 0.3267 0.0747 0.6370 BTCD 0.9766 0.7720 0.4001 1.1553 BTM 0.4522 0.4782 0.1472 0.8102 BTMK 1.3781 0.7681 0.4527 1.0919 * CACH 1.2534 0.6259 0.2590 0.9828 * CANN 0.6145 0.7092 0.3694 1.0539 CAP 1.1393 1.4133 0.8233 2.0186 CASH 1.0262 1.1660 0.6644 1.6672 CBX 1.2739 0.8320 0.4582 1.2537 *	ARN	0.1539	0.3182	0.0717	0.6219	
BCH 0.8137 0.3886 0.1130 0.7037 * BET 0.7998 0.8237 0.4123 1.2120 BNB 0.4802 0.3287 0.0746 0.6405 BOST 0.8788 0.8638 0.4600 1.2608 BTB 1.0060 0.4689 0.1436 0.8148 * BTC 0.6117 0.3267 0.0747 0.6370 BTCD 0.9766 0.7720 0.4001 1.1553 BTM 0.4522 0.4782 0.1472 0.8102 BTMK 1.3781 0.7681 0.4527 1.0919 * CACH 1.2534 0.6259 0.2590 0.9828 * CANN 0.6145 0.7092 0.3694 1.0539 CAP 1.1393 1.4133 0.8233 2.0186 CASH 1.0262 1.1660 0.6644 1.6672 CBX 1.2739 0.8320 0.4582 1.2537 * CLAM 0.5537 0.5661 0.2399 0.9093 CVC	BAT	0.0849	0.2634	0.0587	0.5508	
BET 0.7998 0.8237 0.4123 1.2120 BNB 0.4802 0.3287 0.0746 0.6405 BOST 0.8788 0.8638 0.4600 1.2608 BTB 1.0060 0.4689 0.1436 0.8148 * BTC 0.6117 0.3267 0.0747 0.6370 BTCD 0.9766 0.7720 0.4001 1.1553 BTM 0.4522 0.4782 0.1472 0.8102 BTMK 1.3781 0.7681 0.4527 1.0919 * CACH 1.2534 0.6259 0.2590 0.9828 * CANN 0.6145 0.7092 0.3694 1.0539 CAP 1.1393 1.4133 0.8233 2.0186 CASH 1.0262 1.1660 0.6644 1.6672 CBX 1.2739 0.8320 0.4582 1.2537 * CCN 0.7758 0.4429 0.1445 0.7788 CLAM 0.5537 0.5661 0.2399 0.9093 CVC 0.3727 0.2894 0.6605 0.5474 DASH 0.6627 0.3613 0.0979 0.6634 DGC 0.7895 0.4555 0.1462 0.7890 * ELF 0.6774 0.3210 0.0791 0.6197 * EMC2 0.6846 0.4744 0.1537 0.8179 ENJ 0.3810 0.4993 0.1820 0.8634 ENRG 0.7929 0.6132 0.2362 0.9990 EOS 0.4229 0.3739 0.0929 0.6960 ETC 0.6013 0.3572 0.0730 0.6905 ETH 0.5019 0.2921 0.0638 0.5947 GEO 1.0179 0.7685 0.4879 1.0676 GNT 0.2789 0.3828 0.9913 0.7199 GTO 0.4671 0.4907 0.1584 0.8531 ICX 0.3558 0.3745 0.1008 0.6926 KCS 0.6611 0.3469 0.0834 0.6633 KNC 0.2789 0.3925 0.0962 0.7341 LIMX 1.3277 0.8452 0.4525 1.2614 * LIRC 0.3982 0.3080 0.0679 0.5949	$_{\mathrm{BCD}}$	0.6551	0.9240	0.4756	1.3677	
BNB 0.4802 0.3287 0.0746 0.6405 BOST 0.8788 0.8638 0.4600 1.2608 BTB 1.0060 0.4689 0.1436 0.8148 * BTC 0.6117 0.3267 0.0747 0.6370 BTCD 0.9766 0.7720 0.4001 1.1553 BTM 0.4522 0.4782 0.1472 0.8102 BTMK 1.3781 0.7681 0.4527 1.0919 * CACH 1.2534 0.6259 0.2590 0.9828 * CANN 0.6145 0.7092 0.3694 1.0539 CAP 1.1393 1.4133 0.8233 2.0186 CASH 1.0262 1.1660 0.6644 1.6672 CBX 1.2739 0.8320 0.4582 1.2537 * CCN 0.7758 0.4429 0.1445 0.7788 CLAM 0.5537 0.5661 0.2399 0.9093 CVC 0.3727	BCH	0.8137	0.3886	0.1130	0.7037	*
BOST 0.8788 0.8638 0.4600 1.2608 BTB 1.0060 0.4689 0.1436 0.8148 * BTC 0.6117 0.3267 0.0747 0.6370 BTCD 0.9766 0.7720 0.4001 1.1553 BTM 0.4522 0.4782 0.1472 0.8102 BTMK 1.3781 0.7681 0.4527 1.0919 * CACH 1.2534 0.6259 0.2590 0.9828 * CANN 0.6145 0.7092 0.3694 1.0539 CAP 1.1393 1.4133 0.8233 2.0186 CASH 1.0262 1.1660 0.6644 1.6672 CBX 1.2739 0.8320 0.4582 1.2537 * CLAM 0.5537 0.5661 0.2399 0.9093 CVC 0.3727 0.2894 0.0605 0.5474 DASH 0.6627 0.3613 0.0979 0.6634 DGC 0.7895	BET	0.7998	0.8237	0.4123	1.2120	
BTB 1.0060 0.4689 0.1436 0.8148 * BTC 0.6117 0.3267 0.0747 0.6370 BTCD 0.9766 0.7720 0.4001 1.1553 BTM 0.4522 0.4782 0.1472 0.8102 BTMK 1.3781 0.7681 0.4527 1.0919 * CACH 1.2534 0.6259 0.2590 0.9828 * CANN 0.6145 0.7092 0.3694 1.0539 CAP 1.1393 1.4133 0.8233 2.0186 CASH 1.0262 1.1660 0.6644 1.6672 CBX 1.2739 0.8320 0.4582 1.2537 * CCN 0.7758 0.4429 0.1445 0.7788 CLAM 0.5537 0.5661 0.2399 0.9093 CVC 0.3727 0.2894 0.0605 0.5474 DASH 0.6627 0.3613 0.0979 0.6634 DGC 0.7895 0.4555 0.146	BNB	0.4802	0.3287	0.0746	0.6405	
BTC 0.6117 0.3267 0.0747 0.6370 BTCD 0.9766 0.7720 0.4001 1.1553 BTM 0.4522 0.4782 0.1472 0.8102 BTMK 1.3781 0.7681 0.4527 1.0919 * CACH 1.2534 0.6259 0.2590 0.9828 * CANN 0.6145 0.7092 0.3694 1.0539 CAP 1.1393 1.4133 0.8233 2.0186 CASH 1.0262 1.1660 0.6644 1.6672 CBX 1.2739 0.8320 0.4582 1.2537 * CCN 0.7758 0.4429 0.1445 0.7788 CLAM 0.5537 0.5661 0.2399 0.9093 CVC 0.3727 0.2894 0.0605 0.5474 DASH 0.6627 0.3613 0.0979 0.6634 DGC 0.7895 0.4555 0.1462 0.7890 * ELF 0.6774 0.3210 0.0791 0.6197 * EMC2 0.6846 0.4744 0.1537 0.8179 ENJ 0.3810 0.4993 0.1820 0.8634 ENRG 0.7929 0.6132 0.2362 0.9990 EOS 0.4229 0.3739 0.0929 0.6960 ETC 0.6013 0.3572 0.0730 0.6905 ETH 0.5019 0.2921 0.0638 0.5947 GEO 1.0179 0.7685 0.4879 1.0676 GNT 0.2786 0.3828 0.0913 0.7199 GTO 0.4671 0.4907 0.1584 0.8531 ICX 0.3558 0.3745 0.1008 0.6926 KCS 0.6611 0.3469 0.0834 0.6633 KNC 0.2789 0.3925 0.0962 0.7341 LIMX 1.3277 0.8452 0.4525 1.2614 * LRC 0.3982 0.3080 0.0679 0.5949	BOST	0.8788	0.8638	0.4600	1.2608	
BTCD 0.9766 0.7720 0.4001 1.1553 BTM 0.4522 0.4782 0.1472 0.8102 BTMK 1.3781 0.7681 0.4527 1.0919 * CACH 1.2534 0.6259 0.2590 0.9828 * CANN 0.6145 0.7092 0.3694 1.0539 CAP 1.1393 1.4133 0.8233 2.0186 CASH 1.0262 1.1660 0.6644 1.6672 CBX 1.2739 0.8320 0.4582 1.2537 * CCN 0.7758 0.4429 0.1445 0.7788 CLAM 0.5537 0.5661 0.2399 0.9093 CVC 0.3727 0.2894 0.0605 0.5474 DASH 0.6627 0.3613 0.0979 0.6634 DGC 0.7895 0.4555 0.1462 0.7890 * ELF 0.6774 0.3210 0.0791 0.6197 * ENG	BTB	1.0060	0.4689	0.1436	0.8148	*
BTM 0.4522 0.4782 0.1472 0.8102 BTMK 1.3781 0.7681 0.4527 1.0919 * CACH 1.2534 0.6259 0.2590 0.9828 * CANN 0.6145 0.7092 0.3694 1.0539 CAP 1.1393 1.4133 0.8233 2.0186 CASH 1.0262 1.1660 0.6644 1.6672 CBX 1.2739 0.8320 0.4582 1.2537 * CCN 0.7758 0.4429 0.1445 0.7788 CLAM 0.5537 0.5661 0.2399 0.9093 CVC 0.3727 0.2894 0.605 0.5474 DASH 0.6627 0.3613 0.0979 0.6634 DGC 0.7895 0.4555 0.1462 0.7890 * ELF 0.6774 0.3210 0.0791 0.6197 * EMC2 0.6846 0.4744 0.1537 0.8179 ENJ 0.3810 0.4993 0.1820 0			0.3267	0.0747	0.6370	
BTMK 1.3781 0.7681 0.4527 1.0919 * CACH 1.2534 0.6259 0.2590 0.9828 * CANN 0.6145 0.7092 0.3694 1.0539 CAP CAP 1.1393 1.4133 0.8233 2.0186 CASH 1.0262 1.1660 0.6644 1.6672 CBX 1.2739 0.8320 0.4582 1.2537 * CCN 0.7758 0.4429 0.1445 0.7788 CLAM 0.5537 0.5661 0.2399 0.9093 CVC 0.3727 0.2894 0.605 0.5474 DASH 0.6627 0.3613 0.0979 0.6634 DGC 0.7895 0.4555 0.1462 0.7890 * ELF 0.6774 0.3210 0.0791 0.6197 * EMC2 0.6846 0.4744 0.1537 0.8179 ENJ 0.3810 0.4993 0.1820 0.8634 ENRG 0.7929 0.6132 0.2	BTCD	0.9766	0.7720	0.4001	1.1553	
CACH 1.3781 0.7681 0.4927 1.0919 CACH 1.2534 0.6259 0.2590 0.9828 * CANN 0.6145 0.7092 0.3694 1.0539 CAP 1.1393 1.4133 0.8233 2.0186 CASH 1.0262 1.1660 0.6644 1.6672 CBX 1.2739 0.8320 0.4582 1.2537 * CCN 0.7758 0.4429 0.1445 0.7788 CLAM 0.5537 0.5661 0.2399 0.9093 CVC 0.3727 0.2894 0.0605 0.5474 DASH 0.6627 0.3613 0.0979 0.6634 DGC 0.7895 0.4555 0.1462 0.7890 * ELF 0.6774 0.3210 0.0791 0.6197 * ENJ 0.3810 0.4993 0.1820 0.8634 ENRG 0.7929 0.6132 0.2362 0.9990 EOS 0.4229 0.3739 0.0929 0	$_{\mathrm{BTM}}$	0.4522	0.4782	0.1472	0.8102	
CANN 0.6145 0.7092 0.3694 1.0539 CAP 1.1393 1.4133 0.8233 2.0186 CASH 1.0262 1.1660 0.6644 1.6672 CBX 1.2739 0.8320 0.4582 1.2537 * CCN 0.7758 0.4429 0.1445 0.7788 CLAM 0.5537 0.5661 0.2399 0.9093 CVC 0.3727 0.2894 0.0605 0.5474 DASH 0.6627 0.3613 0.0979 0.6634 DGC 0.7895 0.4555 0.1462 0.7890 * ELF 0.6774 0.3210 0.0791 0.6197 * ENJ 0.3810 0.4993 0.1820 0.8634 ENRG 0.7929 0.6132 0.2362 0.9990 EOS 0.4229 0.3739 0.0929 0.6960 ETC 0.6013 0.3572 0.0730 0.6905 ETH 0.5019 0.2921	BTMK	1.3781	0.7681	0.4527	1.0919	*
CAP 1.1393 1.4133 0.8233 2.0186 CASH 1.0262 1.1660 0.6644 1.6672 CBX 1.2739 0.8320 0.4582 1.2537 * CCN 0.7758 0.4429 0.1445 0.7788 CLAM 0.5537 0.5661 0.2399 0.9093 CVC 0.3727 0.2894 0.0605 0.5474 DASH 0.6627 0.3613 0.0979 0.6634 DGC 0.7895 0.4555 0.1462 0.7890 * ELF 0.6774 0.3210 0.0791 0.6197 * EMC2 0.6846 0.4744 0.1537 0.8179 ENJ 0.3810 0.4993 0.1820 0.8634 ENRG 0.7929 0.6132 0.2362 0.9990 EOS 0.4229 0.3739 0.0929 0.6960 ETC 0.6013 0.3572 0.0730 0.6905 ETH 0.5019 0.2921	CACH	1.2534	0.6259	0.2590	0.9828	*
CASH 1.0262 1.1660 0.6644 1.6672 CBX 1.2739 0.8320 0.4582 1.2537 * CCN 0.7758 0.4429 0.1445 0.7788 CLAM 0.5537 0.5661 0.2399 0.9093 CVC 0.3727 0.2894 0.0605 0.5474 DASH 0.6627 0.3613 0.0979 0.6634 DGC 0.7895 0.4555 0.1462 0.7890 * ELF 0.6774 0.3210 0.0791 0.6197 * EMC2 0.6846 0.4744 0.1537 0.8179 * ENJ 0.3810 0.4993 0.1820 0.8634 * ENRG 0.7929 0.6132 0.2362 0.9990 * EOS 0.4229 0.3739 0.0929 0.6960 * ETC 0.6013 0.3572 0.0730 0.6905 * ETH 0.5019 0.2921 0.6038 0.594		0.6145	0.7092	0.3694	1.0539	
CBX 1.2739 0.8320 0.4582 1.2537 * CCN 0.7758 0.4429 0.1445 0.7788 CLAM 0.5537 0.5661 0.2399 0.9093 CVC 0.3727 0.2894 0.0605 0.5474 DASH 0.6627 0.3613 0.0979 0.6634 DGC 0.7895 0.4555 0.1462 0.7890 * ELF 0.6774 0.3210 0.0791 0.6197 * EMC2 0.6846 0.4744 0.1537 0.8179 * ENJ 0.3810 0.4993 0.1820 0.8634 * ENRG 0.7929 0.6132 0.2362 0.9990 * EOS 0.4229 0.3739 0.0929 0.6960 * ETC 0.6013 0.3572 0.0730 0.6905 * ETH 0.5019 0.2921 0.0638 0.5947 * GEO 1.0179 0.7685 0.4879	CAP	1.1393	1.4133	0.8233	2.0186	
CCN 0.7758 0.4429 0.1445 0.7788 CLAM 0.5537 0.5661 0.2399 0.9093 CVC 0.3727 0.2894 0.0605 0.5474 DASH 0.6627 0.3613 0.0979 0.6634 DGC 0.7895 0.4555 0.1462 0.7890 * ELF 0.6774 0.3210 0.0791 0.6197 * EMC2 0.6846 0.4744 0.1537 0.8179 ENJ 0.3810 0.4993 0.1820 0.8634 ENRG 0.7929 0.6132 0.2362 0.9990 EOS 0.4229 0.3739 0.0929 0.6960 ETC 0.6013 0.3572 0.0730 0.6905 ETH 0.5019 0.2921 0.0638 0.5947 GEO 1.0179 0.7685 0.4879 1.0676 GNT 0.2786 0.3828 0.0913 0.7199 GTO 0.4671 0.4907 0.1584 0.8531 ICX 0.3558 0.3745 0.1008 0.6926 KCS 0.6611 0.3469 0.0834 0.6633 KNC 0.2789 0.3925 0.0962 0.7341 LIMX 1.3277 0.8452 0.4525 1.2614 * LRC 0.3982 0.3080 0.0679 0.5949	CASH	1.0262	1.1660	0.6644	1.6672	
CLAM 0.5537 0.5661 0.2399 0.9093 CVC 0.3727 0.2894 0.0605 0.5474 DASH 0.6627 0.3613 0.0979 0.6634 DGC 0.7895 0.4555 0.1462 0.7890 * ELF 0.6774 0.3210 0.0791 0.6197 * EMC2 0.6846 0.4744 0.1537 0.8179 ENJ 0.3810 0.4993 0.1820 0.8634 ENRG 0.7929 0.6132 0.2362 0.9990 EOS 0.4229 0.3739 0.0929 0.6960 ETC 0.6013 0.3572 0.0730 0.6905 ETH 0.5019 0.2921 0.0638 0.5947 GEO 1.0179 0.7685 0.4879 1.0676 GNT 0.2786 0.3828 0.0913 0.7199 GTO 0.4671 0.4907 0.1584 0.8531 ICX 0.3558 0.3745 0.1008 </td <td>CBX</td> <td>1.2739</td> <td>0.8320</td> <td>0.4582</td> <td>1.2537</td> <td>*</td>	CBX	1.2739	0.8320	0.4582	1.2537	*
CVC 0.3727 0.2894 0.0605 0.5474 DASH 0.6627 0.3613 0.0979 0.6634 DGC 0.7895 0.4555 0.1462 0.7890 * ELF 0.6774 0.3210 0.0791 0.6197 * EMC2 0.6846 0.4744 0.1537 0.8179 ENJ 0.3810 0.4993 0.1820 0.8634 ENRG 0.7929 0.6132 0.2362 0.9990 EOS 0.4229 0.3739 0.0929 0.6960 ETC 0.6013 0.3572 0.0730 0.6905 ETH 0.5019 0.2921 0.0638 0.5947 GEO 1.0179 0.7685 0.4879 1.0676 GNT 0.2786 0.3828 0.0913 0.7199 GTO 0.4671 0.4907 0.1584 0.8531 ICX 0.3558 0.3745 0.1008 0.6926 KCS 0.6611 0.3469 0.0834 <td>CCN</td> <td>0.7758</td> <td>0.4429</td> <td>0.1445</td> <td>0.7788</td> <td></td>	CCN	0.7758	0.4429	0.1445	0.7788	
DASH 0.6627 0.3613 0.0979 0.6634 DGC 0.7895 0.4555 0.1462 0.7890 * ELF 0.6774 0.3210 0.0791 0.6197 * EMC2 0.6846 0.4744 0.1537 0.8179 ENJ 0.3810 0.4993 0.1820 0.8634 ENRG 0.7929 0.6132 0.2362 0.9990 EOS 0.4229 0.3739 0.0929 0.6960 ETC 0.6013 0.3572 0.0730 0.6905 ETH 0.5019 0.2921 0.0638 0.5947 GEO 1.0179 0.7685 0.4879 1.0676 GNT 0.2786 0.3828 0.0913 0.7199 GTO 0.4671 0.4907 0.1584 0.8531 ICX 0.3558 0.3745 0.1008 0.6926 KCS 0.6611 0.3469 0.0834 0.6633 KNC 0.2789 0.3925 0.0962 <td>CLAM</td> <td>0.5537</td> <td>0.5661</td> <td>0.2399</td> <td>0.9093</td> <td></td>	CLAM	0.5537	0.5661	0.2399	0.9093	
DGC 0.7895 0.4555 0.1462 0.7890 * ELF 0.6774 0.3210 0.0791 0.6197 * EMC2 0.6846 0.4744 0.1537 0.8179 ENJ 0.3810 0.4993 0.1820 0.8634 ENRG 0.7929 0.6132 0.2362 0.9990 EOS 0.4229 0.3739 0.0929 0.6960 ETC 0.6013 0.3572 0.0730 0.6905 ETH 0.5019 0.2921 0.0638 0.5947 GEO 1.0179 0.7685 0.4879 1.0676 GNT 0.2786 0.3828 0.0913 0.7199 GTO 0.4671 0.4907 0.1584 0.8531 ICX 0.3558 0.3745 0.1008 0.6926 KCS 0.6611 0.3469 0.0834 0.6633 KNC 0.2789 0.3925 0.0962 0.7341 LIMX 1.3277 0.8452 0.4525 <td>CVC</td> <td>0.3727</td> <td>0.2894</td> <td>0.0605</td> <td>0.5474</td> <td></td>	CVC	0.3727	0.2894	0.0605	0.5474	
ELF 0.6774 0.3210 0.0791 0.6197 * EMC2 0.6846 0.4744 0.1537 0.8179 ENJ 0.3810 0.4993 0.1820 0.8634 ENRG 0.7929 0.6132 0.2362 0.9990 EOS 0.4229 0.3739 0.0929 0.6960 ETC 0.6013 0.3572 0.0730 0.6905 ETH 0.5019 0.2921 0.0638 0.5947 GEO 1.0179 0.7685 0.4879 1.0676 GNT 0.2786 0.3828 0.0913 0.7199 GTO 0.4671 0.4907 0.1584 0.8531 ICX 0.3558 0.3745 0.1008 0.6926 KCS 0.6611 0.3469 0.0834 0.6633 KNC 0.2789 0.3925 0.0962 0.7341 LIMX 1.3277 0.8452 0.4525 1.2614 * LRC 0.3982 0.3080 0.0679 0.5949	DASH	0.6627	0.3613	0.0979	0.6634	
EMC2 0.6846 0.4744 0.1537 0.8179 ENJ 0.3810 0.4993 0.1820 0.8634 ENRG 0.7929 0.6132 0.2362 0.9990 EOS 0.4229 0.3739 0.0929 0.6960 ETC 0.6013 0.3572 0.0730 0.6905 ETH 0.5019 0.2921 0.0638 0.5947 GEO 1.0179 0.7685 0.4879 1.0676 GNT 0.2786 0.3828 0.0913 0.7199 GTO 0.4671 0.4907 0.1584 0.8531 ICX 0.3558 0.3745 0.1008 0.6926 KCS 0.6611 0.3469 0.0834 0.6633 KNC 0.2789 0.3925 0.0962 0.7341 LIMX 1.3277 0.8452 0.4525 1.2614 * LRC 0.3982 0.3080 0.0679 0.5949	DGC	0.7895	0.4555	0.1462	0.7890	
ENJ 0.3810 0.4993 0.1820 0.8634 ENRG 0.7929 0.6132 0.2362 0.9990 EOS 0.4229 0.3739 0.0929 0.6960 ETC 0.6013 0.3572 0.0730 0.6905 ETH 0.5019 0.2921 0.0638 0.5947 GEO 1.0179 0.7685 0.4879 1.0676 GNT 0.2786 0.3828 0.0913 0.7199 GTO 0.4671 0.4907 0.1584 0.8531 ICX 0.3558 0.3745 0.1008 0.6926 KCS 0.6611 0.3469 0.0834 0.6633 KNC 0.2789 0.3925 0.0962 0.7341 LIMX 1.3277 0.8452 0.4525 1.2614 * LRC 0.3982 0.3080 0.0679 0.5949			0.3210	0.0791	0.6197	*
ENRG 0.7929 0.6132 0.2362 0.9990 EOS 0.4229 0.3739 0.0929 0.6960 ETC 0.6013 0.3572 0.0730 0.6905 ETH 0.5019 0.2921 0.0638 0.5947 GEO 1.0179 0.7685 0.4879 1.0676 GNT 0.2786 0.3828 0.0913 0.7199 GTO 0.4671 0.4907 0.1584 0.8531 ICX 0.3558 0.3745 0.1008 0.6926 KCS 0.6611 0.3469 0.0834 0.6633 KNC 0.2789 0.3925 0.0962 0.7341 LIMX 1.3277 0.8452 0.4525 1.2614 * LRC 0.3982 0.3080 0.0679 0.5949	EMC2	0.6846		0.1537	0.8179	
EOS 0.4229 0.3739 0.0929 0.6960 ETC 0.6013 0.3572 0.0730 0.6905 ETH 0.5019 0.2921 0.0638 0.5947 GEO 1.0179 0.7685 0.4879 1.0676 GNT 0.2786 0.3828 0.0913 0.7199 GTO 0.4671 0.4907 0.1584 0.8531 ICX 0.3558 0.3745 0.1008 0.6926 KCS 0.6611 0.3469 0.0834 0.6633 KNC 0.2789 0.3925 0.0962 0.7341 LIMX 1.3277 0.8452 0.4525 1.2614 * LRC 0.3982 0.3080 0.0679 0.5949	ENJ	0.3810	0.4993	0.1820	0.8634	
ETC 0.6013 0.3572 0.0730 0.6905 ETH 0.5019 0.2921 0.0638 0.5947 GEO 1.0179 0.7685 0.4879 1.0676 GNT 0.2786 0.3828 0.0913 0.7199 GTO 0.4671 0.4907 0.1584 0.8531 ICX 0.3558 0.3745 0.1008 0.6926 KCS 0.6611 0.3469 0.0834 0.6633 KNC 0.2789 0.3925 0.0962 0.7341 LIMX 1.3277 0.8452 0.4525 1.2614 * LRC 0.3982 0.3080 0.0679 0.5949	ENRG	0.7929	0.6132	0.2362		
ETH 0.5019 0.2921 0.0638 0.5947 GEO 1.0179 0.7685 0.4879 1.0676 GNT 0.2786 0.3828 0.0913 0.7199 GTO 0.4671 0.4907 0.1584 0.8531 ICX 0.3558 0.3745 0.1008 0.6926 KCS 0.6611 0.3469 0.0834 0.6633 KNC 0.2789 0.3925 0.0962 0.7341 LIMX 1.3277 0.8452 0.4525 1.2614 * LRC 0.3982 0.3080 0.0679 0.5949	EOS	0.4229	0.3739	0.0929	0.6960	
GEO 1.0179 0.7685 0.4879 1.0676 GNT 0.2786 0.3828 0.0913 0.7199 GTO 0.4671 0.4907 0.1584 0.8531 ICX 0.3558 0.3745 0.1008 0.6926 KCS 0.6611 0.3469 0.0834 0.6633 KNC 0.2789 0.3925 0.0962 0.7341 LIMX 1.3277 0.8452 0.4525 1.2614 * LRC 0.3982 0.3080 0.0679 0.5949		0.6013		0.0730	0.6905	
GNT 0.2786 0.3828 0.0913 0.7199 GTO 0.4671 0.4907 0.1584 0.8531 ICX 0.3558 0.3745 0.1008 0.6926 KCS 0.6611 0.3469 0.0834 0.6633 KNC 0.2789 0.3925 0.0962 0.7341 LIMX 1.3277 0.8452 0.4525 1.2614 * LRC 0.3982 0.3080 0.0679 0.5949				0.0638	0.5947	
GTO 0.4671 0.4907 0.1584 0.8531 ICX 0.3558 0.3745 0.1008 0.6926 KCS 0.6611 0.3469 0.0834 0.6633 KNC 0.2789 0.3925 0.0962 0.7341 LIMX 1.3277 0.8452 0.4525 1.2614 * LRC 0.3982 0.3080 0.0679 0.5949		1.0179	0.7685	0.4879	1.0676	
ICX 0.3558 0.3745 0.1008 0.6926 KCS 0.6611 0.3469 0.0834 0.6633 KNC 0.2789 0.3925 0.0962 0.7341 LIMX 1.3277 0.8452 0.4525 1.2614 * LRC 0.3982 0.3080 0.0679 0.5949						
KCS 0.6611 0.3469 0.0834 0.6633 KNC 0.2789 0.3925 0.0962 0.7341 LIMX 1.3277 0.8452 0.4525 1.2614 * LRC 0.3982 0.3080 0.0679 0.5949	GTO	0.4671	0.4907	0.1584	0.8531	
KNC 0.2789 0.3925 0.0962 0.7341 LIMX 1.3277 0.8452 0.4525 1.2614 * LRC 0.3982 0.3080 0.0679 0.5949			0.3745	0.1008		
LIMX 1.3277 0.8452 0.4525 1.2614 * LRC 0.3982 0.3080 0.0679 0.5949	KCS	0.6611	0.3469	0.0834	0.6633	
LRC 0.3982 0.3080 0.0679 0.5949		0.2789		0.0962		
						*
LSK 0.2505 0.2973 0.0617 0.5697						
	LSK	0.2505	0.2973	0.0617	0.5697	

Table 5 – Continued from previous page

	ole 5 – Continuea	jioni previous			
~	Original Series		Shuffled seri		
Crypto	$\Delta \alpha$	$\Delta \alpha_{shuffled}$	$\mathrm{CL}_0.025$	$CL_{-}0.975$	
LTC	0.5672	0.2962	0.0647	0.5797	
MANA	0.4714	0.4863	0.1767	0.8241	
MBL	1.3442	1.1166	0.6022	1.6547	
MCO	0.4566	0.3610	0.0918	0.6705	
MIOTA	0.4251	0.2882	0.0623	0.5714	
MONA	1.0053	0.5892	0.2350	0.9335	*
MOON	0.8555	0.4494	0.1535	0.7891	*
NANO	0.2912	0.3331	0.0738	0.6733	
NEO	0.3648	0.2908	0.0660	0.6015	
OMG	0.2394	0.2669	0.0532	0.5616	
POLY	0.9894	0.9140	0.4314	1.9224	
POWR	0.2361	0.3325	0.0836	0.6410	
PRC	0.8478	0.7494	0.3607	1.1958	
QRK	0.7108	0.4926	0.1675	0.8468	
QTL	0.8941	0.4897	0.1663	0.8228	*
QTUM	0.4810	0.3377	0.0695	0.6345	
REP	0.5153	0.3887	0.1088	0.7424	
RIC	0.8104	0.8473	0.4180	1.2594	
SNT	0.1277	0.2849	0.0585	0.5751	
SRN	0.4476	0.3839	0.0950	0.7032	
STEEM	0.3634	0.3236	0.0693	0.6429	
STORM	0.3669	0.5313	0.1864	0.9052	
SWFTC	0.7625	0.3870	0.0985	0.7094	*
SXC	0.7265	0.6082	0.2143	0.9679	
TRX	0.5413	0.3188	0.0672	0.6215	
$\overline{\mathrm{VET}}$	0.4482	1.0281	0.5941	1.4569	*
WAVES	0.2877	0.3586	0.0910	0.6614	
WTC	0.3899	0.2898	0.0631	0.5498	
XBS	1.2043	0.8312	0.4218	1.2404	
XEM	0.1701	0.3095	0.0641	0.6034	
XLM	0.3031	0.2970	0.0615	0.5986	
XMR	0.5842	0.2818	0.0687	0.5818	*
XMY	0.4092	0.2835	0.0593	0.5654	
XPY	0.9464	0.7448	0.3610	1.1486	
XRP	0.7563	0.3766	0.0892	0.6966	*
XTZ	0.5616	0.6531	0.3249	1.0066	
XUC	0.8137	0.3398	0.0849	0.6322	*
YBC	1.0464	0.6688	0.3183	1.0112	*
ZEC	0.5013	0.2614	0.0540	0.5587	
ZET	1.3383	0.6914	0.3178	1.0888	*
	1.0000	0.0314	0.0110	1.0000	