Competition of Pairing and Nematicity in the Two-Dimensional Electron Gas

Katherine A. Schreiber¹ and Gábor A. Csáthy^{2,3}

¹Los Alamos National Laboratory, Mail Stop E536, Los Alamos, NM 87545

³Birck Nanotechnology Center, Purdue University, West Lafayette, IN 47907

(Dated: March 24, 2020)

Due to its extremely rich phase diagram, the two-dimensional electron gas exposed to perpendicular magnetic field has been the subject of intense and sustained study. One particularly interesting problem in this system is that of the half-filled Landau level, where the Fermi sea of composite fermions, a fractional quantum Hall state arising from a pairing instability of the composite fermions, and the quantum Hall nematic were observed in the half-filled N = 0, N = 1, and $N \ge 2$ Landau levels, respectively. Thus different ground states developed in different half-filled Landau levels. This situation has recently changed, when evidence for both the paired fractional quantum Hall state and the quantum Hall nematic was reported in the half-filled N = 1 Landau level. Furthermore, a direct quantum phase transition between these two ordered states was found. These results highlight an intimate connection between pairing and nematicity, a topic of current interest in several strongly correlated systems, in a well-understood and low disorder environment.

INTRODUCTION

The interplay of pairing and charge order is of current interest in a growing number of strongly correlated electron systems. It has long been suspected that in NbSe₂ there is a connection between superconductive and charge density wave phases [1–3]. These two phases survive in 2H-NbSe₂ in the single layer limit [4] and develop in other transition metal dichalcogenides, such as TaS₂ [5–7] and TiSe₂ [8, 9]. Most recently the interplay of pairing and charge order has been intensely studied in high temperature superconductors, both in cuprates [10–12] and in iron pnictides [13, 14]. The coupling of superconductive and nematic orders is thought to play a role in understanding unconventional superconductivity and it may enable tuning superconductivity through manipulating the nematic [15–18].

Paired and nematic phases are also known to form in the two-dimensional electron gas (2DEG) confined to GaAs/AlGaAs heterostructures exposed to perpendicular magnetic fields. This system supports an astonishingly large number of phases. Of these phases, fractional quantum Hall states (FQHS) at even denominator filling factors [19-21] are thought to be due to p-wave pairing of composite fermions [22, 23], the emergent particles of the fractional quantum Hall regime [24]. Prominent paired FQHSs form in the N = 1 Landau level. A different phase with charge order forms in high Landau levels with $N \ge 2$ [25–30]. This phase is called the quantum Hall nematic (QHN) or the stripe phase. While the paired FQHSs and QHN were known for more than 20 years, they developed in different Landau levels and hance a transition between them did not seem possible. It has only recently been learned that the QHN may also be stabilized in the N = 1 Landau level and that a direct phase transition may be induced between the paired

FQHSs and the QHN [31–34]. These discoveries offered the chance to study the interplay of pairing and nematicity in the 2DEG.

It is generally understood that both pairing and nematicity are driven by a particular type of effective interaction between the electrons, specifically an interaction that consists of a short range attractive and a long range repulsive part. Such interactions are also realized in the 2DEG. However, paired and nematic phases of the 2DEG contrast those in unconventional superconductors in several ways. First, as already mentioned, pairing of the composite fermions is expected to be p-wave in nature [22, 23]. In contrast to superconductors, in the 2DEG pairing of the composite fermions is driven by electronelectron interactions, rather than electron-phonon interactions. Second, pairing of composite fermions in the fractional quantum Hall regime occurs in the presence of edge states, highlighting therefore the importance of topological aspects. Finally, the interplay of pairing and nematicity in the 2DEG occurs under certain desirable conditions: the 2DEG is a well-understood and low disorder system, the physics of the 2DEG is a single band physics, and the spin is weakly coupled to the orbital degree of freedom.

The scope of this article is limited to electrical transport investigations of the half-filled N = 1 Landau level of the 2DEG confined to GaAs/AlGaAs hosts which are exposed to a perpendicular magnetic field. Much of the data discussed was acquired in samples at high hydrostatic pressure, leading to a phase transition between paired FQHSs and the QHN. There are other 2DEGs that exhibit FQHSs associated with pairing of composite fermions, such as the ones confined to ZnO/MgZnO heterostructures [35], bilayer graphene [36– 38], and monolayer graphene [39, 40]. However, in contrast to GaAs/AlGaAs, in these hosts the QHN so far

²Department of Physics and Astronomy, Purdue University,

West Lafayette, IN 47907; email: gcsathy@purdue.edu

has not been observed and will not be further discussed.

SNAPSHOTS OF PHASES OF THE TWO-DIMENSIONAL ELECTRON GAS

The single particle energy spectrum of a 2DEG placed in a perpendicular magnetic field consists of a set of discreet and degenerate Landau levels [41, 42]. In the absence of the valley degree of freedom, Landau levels of the 2DEG confined to GaAs/AlGaAs heterostructures are labeled by the orbital index N = 0, 1, 2, ... and spin. At B = 1 T, the energy scales associated with the orbital and spin degree of freedom of non-interacting electrons on GaAs are the cyclotron energy $\hbar\omega_c = 22$ K and the Zeeman energy $E_z = 0.3$ K, respectively. It is customary to call the number of filled Landau levels the Landau level filling factor $\nu = hn/eB$, where n is the electron areal density, h the Planck constant, e the charge of the electron, and B the magnetic field. Because of the spin degree of freedom, in the GaAs/AlGaAs system each orbital energy level is split into two spin branches at experimentally relevant magnetic fields. The N = 1 Landau level, also called the second orbital Landau level, corresponds to the $2 < \nu < 4$ range of filling factors; of this range the $2 < \nu < 3$ is the lower spin branch, whereas the $3 < \nu < 4$ range is the upper spin branch.

The 2DEG supports a treasure trove of phases that fall into one of the two distinct classes: topological phases and traditional Landau phases. Topological phases are insulating in their bulk and carry current along their edges, are degenerate, exhibit an energy gap in their excitation spectrum, and in some cases may have exotic quasiparticle excitations. Because of the presence of an energy gap, these phases are incompressible. Integer quantum Hall states (IQHSs) forming at $\nu = p$ and fractional quantum Hall states (FQHSs) forming at $\nu = p/(2p\pm 1)$ and $\nu = p/(4p\pm 1)$, with p a positive integer, are examples of topological phases in the 2DEG [43– 45]. Their magnetoresistive signatures are a vanishing longitudinal magnetoresistance $R_{xx} = 0$ and a quantized Hall resistance $R_{xy} = h/fe^2$ measured at the Landau level filling factor $\nu = f$, where f is either an integer or a fraction.

In contrast to IQHSs, FQHSs are driven by the Coulomb interaction between the electrons. However, the interaction energy in not a small parameter and thus FQHSs cannot be adequately described by a Landau type Fermi liquid theory [41]. In fact in the fractional quantum Hall regime the Coulomb interaction becomes the dominant energy scale. Because of this, the 2DEG is said to be a strongly correlated system. In order to make progress with the seemingly intractable many-electron correlations, Jain proposed a canonical transformation of the system into a set a weakly interacting emergent particles called composite fermions [24]. A composite fermion is an electron with an even number of quantized votices attached to it. The most common composite fermion is the one with two vortices. Since the number of magnetic flux tubes piercing a 2DEG is the same as the number of vortices, an alternative formulation is an electron binding to an even number of fictitious magnetic flux quanta. As a result of the flux attachment procedure, the composite fermions experience an effective magnetic field that is significantly reduced from the value of the externally applied magnetic field. The composite fermion theory naturally accounts for a large number of FQHSs as IQHSs of the composite fermions [24].

A collection of composite fermions describes the factional quantum Hall regime remarkably well. It is, however, important to appreciate that composite fermion framework is not just simply a useful mathematical mapping. Indeed, there are numerous experimental results attesting the formation of the composite fermions. Examples are energy gap scaling [46], surface acoustic wave propagation experiments [47], geometric resonance measurements [48], and magnetic focusing [49] in the fractional quantum Hall regime.

Half-filled N = 0 Landau Level

Because of a lifted spin degeneracy, in the GaAs/AlGaAs system there two energy levels with N =0; these levels are half-filled at $\nu = 1/2$ and $\nu = 3/2$. Early experiments reported a large number of FQHSs in the N = 0 Landau level. However, a FQHS was conspicuously missing at $\nu = 1/2$ and $\nu = 3/2$ [19, 46]. Observations at these two filling factors indicated a gappless, compressible state instead. Halperin, Lee, and Read have investigated this state and found a Fermi sea of composite fermions [50]. Indeed, at these two filling factors a canonical transformation maps the electron system exposed to a strong magnetic field into a set of composite fermions at zero effective magnetic field. The effective mass of the composite fermions is not a free parameter of the theory, but it encodes the effect of the electronelectron interaction.

Most recently, the Fermi sea of composite fermions in the N = 0 Landau level was reexamined in the limit of exact particle-hole symmetry [51]. According to this analysis, the composite fermions at $\nu = 1/2$ in a system of non-relativistic electrons must be Dirac particles. Theories constrained by particle-hole symmetry naturally account for a Fermi sea at $\nu = 1/2$ [51–53]. However, in realistic 2DEGs particle-hole symmetry is broken because of significant Landau level mixing and of finite width effects and therefore it is not clear whether or not these theories strictly apply. To conclude, at $\nu = 1/2$ and $\nu = 3/2$ of the N = 0 Landau level there is a Fermi sea of composite fermions. Certain aspects of this Fermi sea are, however, still under active investigation [54].

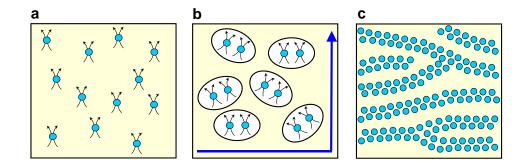


FIG. 1. A representation of phases in half-filled Landau levels. (a) Fermi liquid of flux-two composite fermions. Composite fermions are depicted as electrons with two quantized fluxlines attached.

(b) Paired FQHSs consist of Cooper pairs of composite fermions and possess edge states.

(c) The QHN is a filamentary electronic phase that breaks rotational symmetry. Adapted from Schreiber et al. [34].

Half-filled N = 1 Landau Level

Half-filled energy levels at N = 1 occur in the GaAs/AlGaAs system at $\nu = 5/2$ and $\nu = 7/2$. In contrast to results from N = 0, in the half-filled N = 1 Landau level FQHSs develop both at $\nu = 5/2$ [19–21] and $\nu = 7/2$ [55]. Owing to the even denominator of the filling factor, it was realized early on that these two FQHSs do not belong to the sequence of FQHSs predicted by the model of non-interacting composite fermions. It is said that the even denominator FQHSs forming at $\nu = 5/2$ and $\nu = 7/2$ are topologically distinct from the odd denominator FQHSs forming in the N = 0 Landau level.

Composite fermions form not only in the N = 0 Landau level, but also in the N = 1 Landau level [56, 57]. However, the theory does not guarantee that the composite fermions will be weakly interacting. It turns out that in the N = 1 Landau level the effective interaction between the composite fermions is attractive and this attraction is sufficiently strong to induce a pairing instability of the Fermi sea of composite fermions [22, 23, 58–62], opening therefore an experimentally measurable energy gap. The Pfaffian proposed by Moore and Read is a candidate wavefunction for such a pairing instability of the Fermi sea [22]. Because of the large magnetic fields these FQHSs form at, Cooper-like pairing of the composte fermions neccessarily has to involve aligned spins, hence the pairing is *p*-wave in nature. The Pfaffian originally proposed for these states indeed maps into a $p_x + ip_y$ superconductor [23]. It is then customary to call the $\nu = 5/2$ and $\nu = 7/2$ FQHSs paired.

Besides the Pfaffian description, the FQHSs at $\nu = 5/2$ admits other competing descriptions that are distinct from the Pfaffian. Examples are the anti-Pfaffian [63, 64], the (3,3,1) Abelian state [65], a variational wave function based on an anti-symmetrized bilayer state [66], the particle-hole symmetric Pfaffian [51, 67], a stripelike alternation of the Pfaffian and anti-Pfaffian [68], and other exotic states [69, 70]. Numerical studies place the $\nu = 5/2$ FQHS in the Pfaffian universality class, ensuring the paired nature of the FQHS [71–80]. Results of ongoing experimental investigations do not yet converge on the nature of the topological order of this state [81–87].

Half-filled $N \ge 2$ High Landau Levels

The 2DEG also supports various types of charge density waves that belong to the family of traditional Landau phases. The most well-known of these is the Wigner crystal. However, the pioneering Hartree-Fock theory of Koulakov, Fogler and Shklovskii [25] and also of Moessner and Chalker [26] predicted more intricate charge order in high Landau levels, i.e. for N > 2. Away from halffilling, these theories found isotropic charge density waves termed electronic bubble phases [25, 26]. Furthermore, near half-filling unidirectional charge density waves called stripe phases were anticipated [25, 26]. Stripe phases were also reported in exact diagonalization [88] and density matrix renormalization group studies [89]. By considering fluctuation effects beyond the mean field treatment of the Hartree-Fock approach, Fradkin and Kivelson found that a richer set of electronic crystals is allowed that includes the nematic and the smectic [27, 28]. Further theory work strengthened the case for these phases [90, 91].

Anisotropic phases at half-filling discovered by Lilly et al. [29] and Du et al. [30] in 1999 in the N = 2 and 3 Landau levels of 2DEGs confined to GaAs/AlGaAs, i.e. at filling factors $\nu = 9/2$, 11/2, 13/2,..., were associated with stripe phases at their discovery. The Hall resistance at these filling factors is not quantized. Anisotropy was also detected in microwave pinning resonance [92] and surface acoustic wave propagation [93, 94]. Since experiments typically detect broken rotational symmetry, we still lack information on translational order in these phases [95]. Therefore anisotropic phases at $\nu =$ 9/2, 11/2, 13/2, ... are referred to as the QHN, or simply the nematic [96]. In contrast to FQHSs, the QHN are compressible. A rendering of the QHN and other phases at half-filling can be seen in **Figure 1**.

It is important to note that the nematic is a widely used term in condensed matter physics for fundamentally distinct types of anisotropic behavior. 2DEGs in AlAs quantum wells [97] and the surface states of elemetal Bi [98] have anisotropic mass, hole gases in Si doped (311)A interface of GaAs/AlGaAs exhibit anisotropic scattering [99], and under certain conditions fractional quantum Hall states are anisotropic [100–102]. All these examples fall under the umbrella of nematicity, but lack charge order. In contrast, the QHN in half-filled Landau levels in the 2DEG and nematic phases in strongly correlated materials, such as the cuprates, iron pnictides, and layered superconductors, possess charge order. In particular, the QHN at $\nu = 9/2$ can be thought of as a phase with an interpenetrating filaments of $\nu = 4$ and $\nu = 5$ regions. The width of these regions is about three classical cyclotron radii [25, 103].

Within the Hartree-Fock description, at the origin of stripes and related QHN one finds the overlapping electronic wavefunctions which soften the effective interaction between the electrons [25, 26]. The spontaneous formation of stripes can also be accounted for by a Pomeranchuk instability of the Fermi sea that occurs when the Fermi liquid parameter in the l = 2 angular momentum channel is less than -1. Recent variational Monte Carlo calculations in high Landau levels found numerical evidence for a Pomeranchuk instability [104].

PROXIMITY OF PAIRED FRACTIONAL QUANTUM HALL STATES TO NEMATIC PHASES

In a large number of experiments performed on 2DEGs in strictly perpendicular magnetic fields, an isotropic FQHS was reported at $\nu = 5/2$ and $\nu = 7/2$. In contrast, experiments in tilted magnetic fields, i.e. with a nonzero in-plane magnetic field, anisotropy develops at both $\nu = 5/2$ and $\nu = 7/2$. The nature of anisotropic phases under tilt is nuanced. Refs. [105–107] report a compressible nematic phase under tilt. One experiment found an anisotropic FQHS, an incompressible state, at small and moderate tilt angles [101]. At extreme tilt angles an isotropic compressibe phase reminiscent of the Fermi sea of composite fermions is recovered [107]. These experiments show that the isotropic FQHSs in the half-filled N = 1 Landau level observed in perpendicular magnetic fields are energetically close to a nematic phase [108].

The development of anisotropy in a 2DEG under tilt is not surprising since an in-plane component of the magnetic field couples to the nematic order parameter and it therefore favors nematicity [109, 110]. To illustrate this, it is useful to consider the analogy between between the 2DEG and a system of non-interacting spins. In the latter system, an external magnetic field couples to the magnetic order and it induces a finite magnetization. Similarly, an in-plane magnetic field induces nematicity in the 2DEG. By the same token, uniaxial strain also favors nematicity [111].

The analogy between the 2DEG and a spin system may also be extended to the case of spontaneous symmetry breaking. In a system of interacting spins, spontaneous magnetization or ferromagetism develops in the absence of any externally applied fields. Similarly, in a 2DEG the QHN develops in the absence of any externally applied symmetry breaking fields. We note that the magnetized phase of a paramagnet placed in an external magnetic field is not identical to the spontaneous ferromagnetic phase; for example, the two phases do not share the same correlation functions. By analogy, the compressible nematic phase in tilted magnetic fields at $\nu = 5/2$ is likely related to, but it is not necessarily identical to the QHN spontaneously forming at $\nu = 9/2$. The exact nature of the relationship between these two nematic phases is yet to be determined.

The QHN at $\nu = 9/2$ develops in the absence of any externally applied symmetry breaking fields favoring nematicity. However, it is widely recognized that there is an internal or native symmetry breaking field present in the GaAs/AlGaAs samples [29, 30, 108]. This internal field is responsible for locking the direction of the nematic filaments with one crystallographic axis of the GaAs. In many cases the maximum of the magnetoresistance R_{xx} is in the $[1\overline{1}0]$ crystal direction, while the vanishing magnetoresistance $R_{\mu\mu}$ is measured along the [110] direction [29, 30]. The magnitude of this internal field is known to be small; the associated potential is estimated a few mK per electron [108, 112]. Remarkably, the nature of this internal symmetry breaking field has not yet been identified and thus remains one of the important outstanding questions for the QHN. Recent results on this topic can be found in Refs.[113–116]. The internal field that aligns the nematic domains is analogous to the magnetic anisotropy in a crystalline ferromagnet. Ferromagnetic domains exist in the absence of magnetic anisotropy, but may point in random directions. An anisotropic interaction with the crystal lattice orients the ferromagnetic domains. Similarly, the internal field orients the nematic domains, leading to a dramatic resistance anisotropy not seen in nematic phases of other strongly correlated materials.

We now turn our attention to the question of proximity to a nematic in the absence of an external symmetry breaking field. Early theory work of Rezayi and Haldane found that by tuning the effective electron-electron interaction away from its Coulomb expression, a phase transition from a paired FQHS to the stripe phase occurs at $\nu = 5/2$ [117]. However, it was not known whether the interaction potential required for such a phase transition may be achieved in the experimentally accessible

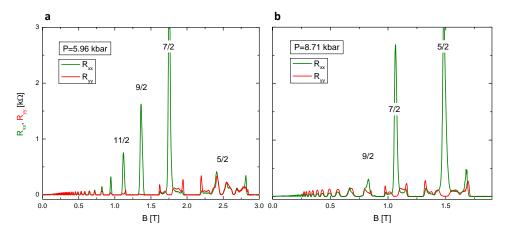


FIG. 2. Magnetoresistance traces measured near $T \simeq 12$ mK along two mutually perpendicular directions of the GaAs crystal. Data was acquired at P = 5.96 kbar (panel (**a**)) and at P = 8.71 kbar (panel (**b**)). Based on data from Samkharadze et al. [32] and Schreiber et al. [33].

parameter space. Subsequent numerical work noted regions of poor overlap of the numerical wavefunction and the Pfaffian [71–78]. However, in lack of experimental observations of the QHN at $\nu = 5/2$, in these regions of poor overlap the QHN or the related stripe phase was often not considered [71–75].

A further indication for the proximity to a nematic instability in the half-filled N = 1 Landau level came from a recent experiment performed in a purely perpendicular magnetic field [31]. In a sample of low density $n = 5.0 \times 10^{10}$ cm⁻², Pan et al. found an incipient anisotropy at $\nu = 7/2$, with a resistance anisotropy ratio of 2. At $\nu = 5/2$ an isotropic FQHS was observed [31].

HIGH PRESSURE STUDIES OF THE N = 1LANDAU LEVEL

We have seen that the paired FQHS at $\nu = 5/2$ is close to a nematic phase. However, in the 30 year history of experimental work at $\nu = 5/2$, anisotropic behavior at this filling factor was never observed in the absence of a symmetry breaking field favoring nematicity [81– 87, 119–135]. This state of affairs changed recently with the discovery of the QHN at $\nu = 5/2$ in 2DEGs under high hydrostatic pressure [32–34].

The application of hydrostatic pressure is a widespread technique in condensed matter physics. This is because high pressure impacts electronic bands by changing the lattice constant and therefore the Bloch wavefunction. The largest pressures are achieved in diamond anvil cells. However, the small volume available makes this technique extremely challenging for GaAs transport measurements. Pressure clamp cells afford a reasonably large working volume while generating sufficiently high pressures, exceeding 20 kbar.

Parameters under high pressures of 2DEGs confined to

GaAs structures are well documented [136, 137]. Perhaps the most striking effect is the change of band energies and of dopant energy levels with pressure. As a result, and increasing pressure causes a decrease in the areal density of the electrons [32, 136]. Lower densities are necessarily accompanied by reduced electron mobilities. In addition, under quasi-hydrostatic conditions, the mobility may be further reduced by scattering due to small fluctuations of the density caused by minute pressure variations of the frozen pressure transmitting fluid along the plane of the 2DEG.

In contrast to in-plane magnetic fields and uniaxial strain, hydrostatic pressure is a tuning parameter that does not explicitly break the rotational symmetry in the plane of the 2DEG. Indeed, hydrostatic pressure shrinks the unit cell of the GaAs crystal without causing a deformation favoring a particular crystal direction.

The observation of the quantum Hall nematic at $\nu=5/2$ and $\nu=7/2$

The lower spin branch of the N = 1 Landau level in a 2DEG in a perpendicular magnetic field was studied at high hydrostatic pressures in Ref.[32]. The sample had an electron density $n = 2.8 \times 10^{11}$ cm⁻², mobility $\mu = 15 \times 10^6$ Vs/cm², and its structure was based on a 30 nm symmetrically doped quantum well with a shortperiod superlattice doping scheme. At P = 5.96 kbar an isotropic FQHS at $\nu = 5/2$ was found, as evident by the vanishing magnetoresistance shown in **Figure 2a** and a quantized Hall resistance (not shown). This FQHS is adiabatically connected to the one in the ambient. An increase in pressure, however, leads to a qualitatively different magnetoresistance near $\nu = 5/2$. Indeed, magnetoresistance traces at P = 8.71 kbar measured along mutually perpendicular crystal axes of th GaAs exhibit a dra-

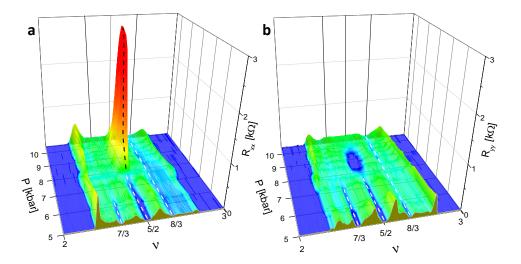


FIG. 3. Magnetoresistance manifolds R_{xx} (panel (a)) and R_{yy} (panel (b)) in the lower spin branch of the N = 1 Landau level, as measured at $T \simeq 12$ mK. At $\nu = 5/2$ we observe a paired FQHS at P < 7.8 kbar, the QHN at 7.8 < P < 10 kbar, and an isotropic Fermi liquid at P > 10 kbar. Based on data from Samkharadze et al. [32].

matic anisotropy at $\nu = 5/2$ [32]. This is shown in **Figure 2b**. The observation of anisotropy at P = 8.71 kbar indicates a ground state at $\nu = 5/2$ that breaks rotational symmetry.

A comparison of the anisotropic magnetortesistance at $\nu = 5/2$ measured at P = 8.71 kbar [32] and that at $\nu = 9/2$ measured in the ambient [29, 30] indicates that the associated two ground states are similar. First, both resistance anisotropies develop spontaneously, i.e. in the absence of any externally applied symmetry breaking fields favoring nematicity. Second, the temperature dependence of R_{xx} and R_{yy} is very similar, i.e. exponentially diverging one from another in both cases [29, 30]. Third, in both cases, the anisotropy ratio R_{xx}/R_{yy} at the lowest temperatures is vey large, exceeding 100. Finally, in both cases anisotropy develops over a limited span of filling factors $\Delta \nu \simeq 0.15$ centered to half-integer filling factors [32]. In contrast, the resistance anisotropy induced by an external in-plane magnetic field at $\nu = 5/2$ is present over a considerably wider range of filling factors $\Delta \nu \simeq 0.6$ [105–107]. We thus conclude that the anisotropic ground state at $\nu = 5/2$ and at P = 8.71 kbar, shown in **Figure 2b**, is a genuine QHN.

While hydrostatic pressure is not expected to break the rotational symmetry in the plane of the 2DEG, an undesired tilt of the 2DEG inside the pressure cell will have such an effect. This situation may occur if one corner of the sample is grabbed by the teflon lining of the pressure cell during pressurization. In a different experiment we found that the sample did indeed tilt [138]. When this situation was encountered, the measured n at the particular pressure P no longer followed the expected linear dependence of the density on pressure measured in the absence of tilt. In addition, in contrast to the narrow range anisotropy $\Delta \nu \simeq 0.15$ seen in Figure 2, the acci-

dentally tilted sample was anisotropic over a significantly larger range of filling factors. Such results constitute evidence for the absence of any significant symmetry breaking in-plane magnetic field for data shown in **Figure 2**.

A strong QHN develops not only at $\nu = 5/2$, but also at 7/2. This can be seen for P = 5.96 kbar and P =8.71 kbar in **Figure 2a** and **Figure 2b**, respectively. However, in contrast to $\nu = 5/2$ and 7/2, at $\nu = 3/2$ we did not observe the QHN [34, 138]. We therefore conclude that the critical orbital number for the QHN, i.e. the lowest orbital quantum number for nematicity, is N = 1.

The QHN at $\nu = 9/2$ in experiments in the ambient and also at $\nu = 5/2$ under high pressures develops in the absence of any externally applied symmetry breaking fields favoring nematicity. However, a small internal field is present that assures locking of the nematic order to the crystal axes of the GaAs [29, 30, 108]. Data in **Figure 2a** show that the orientation of the QHN at $\nu = 7/2$ and 9/2 is the same. Similarly, data in **Figure 2b** show that the orientation of the QHN at $\nu = 5/2$ and 7/2relative to the GaAs crystal axes is the same. Thus data from Refs.[32–34] show that, within a given sample, the direction of QHN at high pressure is the same as that at ambient pressure. Pressure does not appear to change the orientation of the QHN with respect to the GaAs crystal axes.

The transition from the paired fractional quantum Hall state to the quantum Hall nematic

So far we established that there are two ordered phases in the half-filled N = 1 Landau level: a paired FQHS in the ambient and the QHN at some high value of the pressure. These two phases are fundamentally different: paired FQHSs are topological phases that most likely support exotic non-Abelian excitations, while the QHN is a traditional Landau phase with charge order.

In the T = 0 limit, there are two possible arrangements of these phases along the pressure axis: 1.) the two phases may be contiguous to each other, with a direct quantum phase transition between them at a critical pressure and 2.) there may be another phase intercalated between them, such as an isotropic Fermi liquid. In the latter scenario, the T = 0 phase diagram would have two critical pressures, one separating the paired FQHS and the Fermi liquid and another separating the Fermi liquid and the QHN. Because of the finite base temperature of the refrigerator, these two arrangements may not be readily distinguished. However, as discussed below, the first scenario offers the simplest and most elegant interpretation of the existing high pressure data.

An argument in favor of a direct T = 0 quantum phase transition at $\nu = 5/2$, from a paired FQHS to the QHN, was first presented in Ref.[32]. In this experiment, the change from the FQHS to the nematic occured in a narrow pressure range, between P = 6.95 and P = 8.26. This sudden change of the phases suggested a direct phase transition between the two phases. Furthermore, interpolated data measured at other pressures was also consistent with a direct phase transition. A 3D rendering of magnetoresistance data from Ref.[32] plotted against filling factor and pressure, as measured at $T \simeq 12$ mK, is shown in Figure 3. Blue regions in this figure mark vanishing magnetoresistance and dashed lines are cuts at constant filling factors in the magnetoresistance manifold. Moving along the $\nu = 5/2$ dashed line in **Figure 3a**, a very abrupt transition is seen in R_{xx} near the critical pressure, where R_{xx} rises rapidly. The transition from the FQHS to the QHN at $\nu = 5/2$ is also seen in **Figure 3b**: there is a FQHS along the blue trench in the low pressure region which is separated from, but is in near proximity to a wide blue basin centered to $P \simeq 9$ kbar, the region associated with the QHN.

Finite temperature studies lent additional weight to a direct T = 0 phase transition from a paired FQHS to the QHN [33]. Each ordered phase at $\nu = 5/2$ has an energy scale associated with it: a FQHS is characterized by an energy gap $\Delta^{5/2}$, while the QHN by the onset temperature $T_{onset}^{5/2}$. $\Delta^{5/2}$ is extracted from an activated temperature behavior, while $T_{onset}^{5/2}$ is estimated by imposing a significant anisotropy $R_{xx} = 2R_{yy}$ in a linear interpolation of the measured data. The *P*-*T* diagram in **Figure 4** shows the pressure dependence of these two energy scales at $\nu = 5/2$. We observe that $\Delta^{5/2}$ monotonically decreases with an increasing pressure. Such a behavior was expected based on decreasing densities with an increasing pressure. At higher pressures we find that the QHN. Dashed lines in **Figure 4** are guides to the eye.

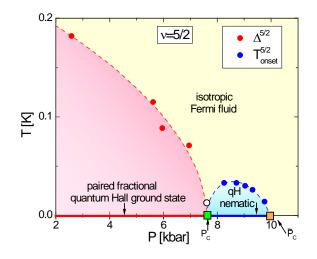


FIG. 4. Plot of the energy scales of the ordered phases measured at $\nu = 5/2$ against the pressure. The open symbol represents an isotropic Fermi liquid state measured at the lowest temperature accessed $T \simeq 12$. In the limit of T = 0, data are consistent with a direct quantum phase transition from a paired FQHS to the QHN occurring at the critical pressure P_c . At a higher pressure \tilde{P}_c there is another quantum phase transition from the QHN to the isotropic Fermi liquid. Adapted from Schreiber et al. [33].

The extrapolation to T = 0 of these two energy scales provides the T = 0 phase diagram; due to lack of knowledge of the analytical dependence of the energy scales on pressure and due to the scatter in the data which results in large part from the pressure changing procedure performed at room temperature, an extrapolation to T = 0cannot be performed. However, available data is consistent with a direct quantum phase transition in the limit of T = 0 from a paired FQHS to the QHN. Similar data was obtained at $\nu = 5/2$ in a second sample, labeled A in Ref.[34]. Because in the P-T diagram the Fermi liquid is wedged in between the FQHS and the QHN, in an experiment performed at a non-zero temperature along a path of increasing pressure one will not observe a direct phase transition, but a sequence of FQHS, Fermi liquid, and QHN phases. The open symbol at P = 7.60 kbar in Figure 4 marks such a Fermi liquid at $T \simeq 12$ mK.

Data obtained at $\nu = 7/2$ in sample A of Ref.[34] further support the idea of a direct T = 0 quantum phase transition from a paired FQHS to the QHN. While the QHN also developed at $\nu = 7/2$ in the sample studied in Ref.[32], we did not have the chance to study this filling factor at low enough pressures at which a FQHS was expected. This is because repeated thermal cycling to room temperature led to the explosion of the feedthrough and the destruction of the sample.

In addition to the quantum phase transition from the paired FQHS to the QHN at $P_c \simeq 8.7$ kbar, in **Figure** 4 there is a second quantum phase transition at a higher pressure $\tilde{P}_c \simeq 10$ kbar from the QHN to the Fermi liquid.

Becasue of the extremely low electron densities at \tilde{P}_c , we think that this second quantum phase transition is driven by disorder [32–34].

The pressure driven transition at half-filling: an example for a transition from a topological to a traditional Landau phase

So far we argued in favor of a pressure-driven quantum phase transition from a paired FQHS to the QHN. Quantum phase transitions are ubiquitous in the condensed matter and they typically occur between two traditional Landau phases, also called phases with broken symmetry. Furthermore, there is an ongoing intense theoretical effort in identifying and understanding topological phase transitions, i.e. quantum phase transitions between two topologically distinct phases. Thus it appears that in many cases quantum phase transitions occur between phases belonging to the same class, i.e. either between two topological or two traditional Landau phases. In contrast, the transition between the paired FQHS and the QHN is a rare transition that occurs across the two distinct classes of phases, i.e. between a topological and a traditional Landau phase. Near the quantum critical point of this transition the vanishing topological order is accompanied by the emergence of a broken symmetry.

The 2DEG may support other potential examples of transitions from a topological to a traditional Landau phase, such as that from the terminal FQHS at the highest magnetic fields and the Wigner crystal [139, 140]. However, for the phase associated with the Wigner crystal, translational order has not yet been demonstrated; the Wigner crystal is identified from an insulating behavior in transport accompanied by the observation of pinning resonances in the microwave frequency domain [141, 142]. Pinning resonances are strong deep in the insulating regime, leaving the possibility open for an Anderson-type of insulator with no translational order close to the transition point. In contrast, high pressure studies clearly demonstrate broken rotational symmetry, providing therefore a strong evidence for nematic order.

The pressure driven transition at half-filling: an example for competition of pairing and nematicity

The transition from the FQHS to the QHN was observed at $\nu = 5/2$ and $\nu = 7/2$, filling factors at which the FQHS is due to pairing of the composite fermions. Of equal importance is the fact that in perpendicular magnetic fields FQHSs in which pairing does not play a role, did not exhibit a competition with the QHN. Two such incipient FQHSs are marked at $\nu = 7/3$ and 8/3 in **Figure 3**. In this figure we observe that the QHN centered to $\nu = 5/2$ indeed does not extend to $\nu = 7/3$ or 8/3. We then conclude that experiments performed at high pressures revealed that pairing and nematicity are intimately connected in the N = 1 Landau level of the 2DEG [34]. In light of the proximity of the FQHSs at $\nu = 5/2$ and $\nu = 7/2$ to nematicity, it is perhaps not surprising that the QHN can be stabilized at these filling factors. However, the two phases do not have to be contiguous, i.e. there is no fundamental reason for a direct quantum phase transition between the two phases. The existence of the quantum critical point is unlikely to be accidental and it highlights a deep connection between pairing and nematicity [34].

IDENTIFYING THE DRIVING FORCE OF THE TRANSITION

The quantum phase transition from the paired FQHS to the QHN hinges on a delicate energy balance of these phases near the critical pressure. An interesting question then is what is the role of the pressure in driving this phase transition. Data shown in **Figure 2** clearly demonstrate that the critical pressure of the transition from the paired FQHS to the QHN at $\nu = 7/2$ is different, in fact it is significantly lower than that at $\nu = 5/2$ [34]. Why are these two critical pressures different, which sample parameters, if any, influence the value of the critical pressure, and may similar transitions be induced using a parameter other than pressure?

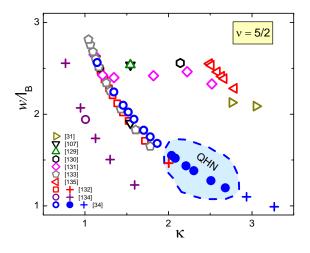


FIG. 5. Ground states at $\nu = 5/2$ in the κ - w/l_B plane. Data based on measurements in the ambient, with the exception of blue symbols, which are measured under pressure. Open symbols represent FQHSs, closed ones QHNs. For the + symbols neither a FQHS nor a nematic phase was demonstrated. Adapted from Schreiber et al. [34].

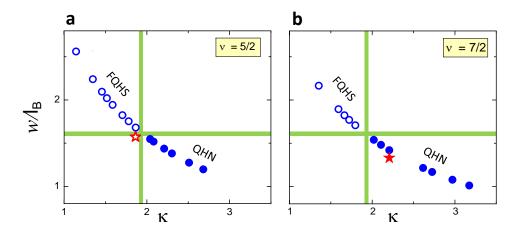


FIG. 6. Ground states at $\nu = 5/2$ (panel (a)) and at $\nu = 7/2$ (panel b) of samples from [34] in the κ - w/l_B plane. Blue symbols are for sample A under pressure, while the red symbols are for sample B in the ambient. Open symbols represent FQHSs, closed ones QHNs. Vertical and horizontal lines mark the critical values at the transition point. Adapted from Schreiber et al. [34].

We remind the reader that in the 2DEG in GaAs/AlGaAs the electron density decreases with an increasing pressure. The density at the critical pressure of the paired FQHS to QHN transition in [32] was found $n_c \simeq 1.1 \times 10^{11}$ cm⁻². The $\nu = 5/2$ filling factor was studied in samples close to such a density, but the nematic phase was not observed at ambient pressures [107, 129, 130, 132, 133]. A parameter which influences the ground state of the 2DEG and which changes with the density is the Landau level mixing parameter κ , defined as the ratio of the Coulomb and cyclotron energies [143]. κ strongly affects for the $\nu = 5/2$ FQHS [74–80] and the QHN [144]. Since the $\nu = 5/2$ QHN was not observed in the ambient at any studied density, parameters other than κ must also play a role in stabilizing the QHN. As suggested by Rezayi and Haldane [117] and in other numerical work [73, 74, 77, 78], one such parameter is the width of the wavefunction in the direction perpendicular to the plane of the 2DEG.

We think that the phase transition ocurring near the critical pressure is driven by the electron-electron interaction [34]. The role of the electron-electron interaction in stabilizing different ground states of the 2DEG is well known: in the most general case, the electron-electron interaction is modified from its Coulomb expression and it is a function of the orbital Landau level index N, the Landau level mixing parameter κ , and the finite thickness of the electron layer in the direction perpendicular to the plane of the electrons. The latter quantity may be approximated by the width of the quantum well w, which is relevant in its dimensionless form w/l_B . Here l_B is the magnetic length [41].

Since both κ and w/l_B depend on the density, they will also change with pressure. The usefulness of these parameters becomes evident when we mark the different ground states at $\nu = 5/2$ in the κ - w/l_B parameter space. Figure 5 contains data obtained in the ambient [107, 129–135] and also results from our high pressure experiment [34]. Data from Refs.[132–135] are collected from density-tunable samples. Since at a constant band mass, dielectric constant, and at a fixed filling factor $w/l_B \propto 1/\kappa$, these data points follow a hyperbola in the κ - w/l_B space. The curve from Ref.[34] deviates slightly from such a dependence due to the variation with pressure of the band mass and dielectric constant [136]. We notice that the QHN is in the lower left area of this plot, in a region not yet accessed with 2DEGs in the ambient. This finding provides a natural explanation why the QHN was not observed at $\nu = 5/2$ (that is in purely perpendicular magnetic fields) in prior studies.

Further insight may be gleaned from a comparison of the nematic onset at $\nu = 5/2$ and 7/2. In Figure 6 the transition from the paired FQHS to the QHN occurs at the crossing of the two green lines at the spin indexindependent critical value $\kappa_c \simeq 1.9$ and $w/l_{B,c} \simeq 1.6$. In contrast, the critical pressure of the transition at $\nu = 5/2$ is significantly different from that at $\nu = 7/2$. The independence of κ_c and $w/l_{B,c}$ at the critical point on the spin index suggests that the transition from the paired FQHS to QHN is driven by the electron-electron interaction, as parametrized by the Landau level mixing parameter κ and dimensionless width w/l_B of the quantum well [34].

As a final test for the relevance of the electron-electron interaction, we investigated a sample to be measured at ambient pressure, but in which the electron-electron interaction was engineered near its value at the quantum critical point [34]. This sample, labeled B in Ref.[34], was also based on a 30 nm quantum well, but it had a density of $n = 1.09 \times 10^{11}$ cm⁻². These growth parameters resulted in calculated κ and w/l_B , shown by red stars in **Figure 6**, that fall in the range of the nematic at $\nu = 7/2$. Magnetoresistance traces for this sample,

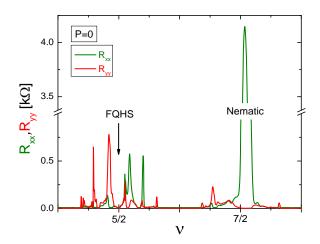


FIG. 7. Magnetoresistance in the second Landau level of sample *B* from [34] measured at ambient pressure and at $T \simeq 4.5$ mK. The strong resistance anisotropy at $\nu = 7/2$ signals the QHN, while at $\nu = 5/2$ we observe a FQHS. Adapted from Schreiber et al. [34].

as measured in a ³He immersion cell assuring electron thermalization below 5 mK, are shown in **Figure 7**. At $\nu = 7/2$ an extremely large resistance anisotropy was indeed observed, signaling a strong QHN. Furthermore, at $\nu = 5/2$ a weak FQHS was seen, consistent with the κ and w/l_B parameters being in near proximity to the critical values at the transition. Taken together, there is compelling evidence that the QHN is stabilized at N = 1 at ambient pressure when the electron-electron interaction is tuned via the parameters κ and w/l_B to the stability range of the nematic. Furthermore, data suggest that a transition to the nematic can also be induced at ambient pressure, by tuning the electron-electron interaction via the density.

OUTLOOK AND OPEN QUESTIONS

We surveyed various aspects of the competition of pairing and nematicity in the N = 1 Landau level of the 2DEG in GaAs/AlGaAs. The interplay of related orders also occurs in unconventional superconductors. However, in contrast to the latter systems, the 2DEG is simpler in many respects and it therefore may offer insight. Indeed, the 2DEG is a single band system, both pairing and nematicity are known to be orbitally driven, and it is a platform with highly tunable electron-electron interaction. Perhaps the most surprising finding is the deep connection between pairing and nematicity as evident from the direct quantum phase transition between the paired FQHSs and the QHN. We showed that this transition is induced by a delicate tuning of the electron-electron interaction.

The origins of the transition from the paired FQHS to

the QHN remain elusive. We argued that this transition is beyond Landau's paradigm. Similar phase transitions were found in recent models based on either a quadrupolar interaction between the electrons [145] or a built-in mass anisotropy [146]. However, such effects do not seem to be present in the 2DEG in GaAs/AlGaAs. What is certain that fluctuations both in the nematic order parameter and in the Chern-Simons gauge field contribute to the destruction of order near the quantum critical point [145, 147]. Fluctuation effects remain experimentally unexplored.

The existence of the quantum critical point has implications not only for the ordered phases, but also for the parent Fermi liquid from which they condense [148]. The FOHS forming below the critical pressure cannot be accounted for without the formation of the composite fermions. In contrast, composite fermions do not have to be invoked for the description of the QHN. In the N = 1Landau level there is therefore a dichotomy of two descriptions: one based on composite fermions and another on electrons. This dichotomy inevitably raises the question whether or not it also applies to the parent Fermi liquid [33]. The Fermi liquid near the quantum critical point is a candidate for a strange metal which may exhibit a crossover or a transition from a Fermi liquid of composite fermions to a Fermi liquid of electrons. This strange metal is likely related to the non-Fermi liquid proposed in recent theories group calculation [145, 147]. The existence of such a strange metal may provide yet another link between the physics of the 2DEG at half filling and that of unconventional superconductors [148].

There are numerous avenues for future experimental work. Even though it is expected, the quantum Hall nematic at $\nu = 5/2$ has not yet been seen at ambient pressure. The search for novel phases in the quantum critical region, such as the recently proposed pair-density-wave state [149], may be fruitful. A more thorough mapping of the κ -w/l_B space is needed and studies under uniaxial strain and tilt will also likely to offer new insight. The evolution of the reentrant integer quantum Hall states toward the quantum critical point may be interesting. Currently it is not known whether the QHN occurs in other high mobility 2DEGs. This question may be especially relevant for high quality materials exhibiting paired FQHSs, such as ZnO/MgZnO [35], bilaver graphene [36– 38], and monolayer graphene [39, 40]. The recent discovery of reentrance of the IQHS in graphene, a phase associated with the electronic bubble phase closely related to the QHN, provided a first hint that complex charge order is possible in a clean host other than GaAs/AlGaAs [150].

Finally, we argued that pressure is not a primary driving parameter in stabilizing the QHN. Nonetheless, pressure still plays a subtle role. According to **Figure 6b**, the point associated with $\nu = 7/2$ in sample *B* from [34] measured in the ambient is deep in the nematic region. However, its nematic onset is at $T_{onset}^{7/2} \simeq 9.5$ mK, far lower than $T_{onset}^{7/2} \simeq 42$ mK, the expected value in the pressurized sample A from Ref.[34]at the same density. The significantly lower nematic onset in the sample in the ambient is currently not understood.

ACKNOWLEDGMENTS

This work was supported by the DOE BES award de-sc0006671. We thank our collaborators Nodar Samkharadze for his work on the described projects, Michael Manfra, Loren Pfeiffer, and Ken West for the GaAs/AlGaAs for providing samples of exquisite quality, and Rudro Biswas, Eduardo Fradkin, and Yuli Lyanda-Geller for help with understanding the data. We also acknowledge numerous illuminating discussions with James Eisenstein, Jainendra Jain, Edward Rezayi, and Boris Shklovskii.

- Garoche P, Veyssié JJ, Manuel P, Molinié P. 1976. Solid State Commun. 19:455–60
- [2] Kiss T, Yokoya T, Chainani A, Shin S, Hanaguri T, Nohara M, Takagi H. 2007. Nature Physics 3:720–5
- [3] Cho K, Kończykowski M, Teknowijoyo S, Tanatar MA, Guss J, Gartin PB, Wilde JM, Kreyssig A, McQueeney RJ, Goldman AI, Mishra, V, Hirschfeld PJ, Prozorov R. 2018 Nature Commun. 9:2796
- [4] Ugeda MM, Bradley AJ, Zhang Y, Onishi S, Chen Y, Ruan W, Ojeda-Aristizabal C, Ryu H, Edmonds MT, Tsai HZ, Riss A, Mo SK, Lee D, Zettl A, Hussain Z, Shen ZX, Crommie MF. 2016. Nat. Phys. 12:92–7
- [5] Wagner KE, Morosan E, Hor YS, Tao J, Zhu Y, Sanders T, McQueen TM, Zandbergen HW, Williams AJ, West DV, Cava RJ. 2008. *Phys. Rev. B* 78:104520
- [6] Sipos B, Kusmartseva AF, Akrap A, Berger H, Forró L, Tutiš E. 2008. Nat. Mater. 7:960–5
- [7] Freitas DC, Rodière P, Osorio MR, Navarro-Moratalla E, Nemes NM, Tissen VG, Cario L, Coronado E, García-Hernández M, Vieira S, Núñez-Regueiro M, Suderow H. 2016. Phys. Rev. B 93:184512
- [8] Morosan E, Zandbergen HW, Dennis BS, Bos JWG, Onose Y, Klimczuk T, Ramirez AP, Ong NP, Cava RJ. 2006. Nat. Phys. 2:544–50
- [9] Kusmartseva AF, Sipos B, Berger H, Forró L, and Tutiš E. 2009. Phys. Rev. Lett 103:236401
- [10] Tranquada J, Sternlieb BJ, Axe JD, Nakamura Y, Uchida A. 1995. Nature 375:561–63
- [11] da Silva Neto EH, Aynajian P, Frano A, Comin R, Schierle E, Weschke E, Gyenis A, Wen J, Schneeloch J, Xu Z, Ono S, Gu G, Le Tacon M, Yazdani, A. 2014. *Science* 343:393–6
- [12] Keimer B, Kivelson SA, Norman MR, Uchida S, Zaanen J. 2015. Nature 518:179–86
- [13] Paglione J, Greene RL. 2010. Nature Physics 6:645-58
- [14] Fernandes RM, Chubukov AV, Schmalian J. 2014. Nature Physics 10:97–104

- [15] Fradkin E, Kivelson SA, Tranquada JM. 2015. Rev. Mod. Phys. 87:457–82
- [16] Lederer S, Schattner Y, Berg E, Kivelson SA. 2015. *Phys. Rev. Lett.* 114:097001
- [17] Fernandes RM, Orth PP, Schmalian J. 2019. Ann. Rev. Cond. Mat. Phys. 10:133–54
- [18] Proust C, Taillefer L. 2019. Ann. Rev. Cond. Mat. Phys. 10:409–29
- [19] Willett R, Eisenstein JP, Störmer HL, Tsui DC, Gossard AC, English JH. 1987. *Phys. Rev. Lett.* 59:1776–9
- [20] Eisenstein JP, Willett RL, Stormer HL, Pfeiffer LN, West KW. 1990. Surf. Sci. 229:31–3
- [21] Pan W, Xia JS, Shvarts V, Adams DE, Stormer HL, Tsui DC, Pfeiffer LN, Baldwin KW, West KW. 1999. *Phys. Rev. Lett.* 83:3530–33
- [22] Moore G, Read N. 1991. Nucl. Phys. B 360:362–96
- [23] Greiter M, Wen XG, Wilczek F. 1991. Phys. Rev. Lett. 66:3205–8
- [24] Jain JK. 1989. Phys. Rev. Lett. 63:199–202
- [25] Koulakov AA, Fogler MM, Shklovskii BI. 1996. Phys. Rev. Lett. 76:499–502
- [26] Moessner R, Chalker JT. 1996. Phys. Rev. B 54:5006–15
- [27] Kivelson SA, Fradkin E, Emery VJ. 1998. Nature 393:55053
- [28] Fradkin E, Kivelson SA. 1999. Phys. Rev. B 59:8065-72
- [29] Lilly MP, Cooper KB, Eisenstein JP, Pfeiffer LN, West KW. 1999. Phys. Rev. Lett. 82:394–7
- [30] Du RR, Tsui DC, Stormer HL, Pfeiffer LN, Baldwin KW, West KW. 1999. Solid State Commun. 109:389–94
- [31] Pan W, Serafin A, Xia JS, Yin L, Sullivan NS, Baldwin KW, West KW, Pfeiffer LN, Tsui DC. 2014. Phys. Rev. B 89:241302
- [32] Samkharadze N, Schreiber KA, Gardner GC, Manfra MJ, Fradkin E, Csáthy GA. 2016. Nature Phys. 12:191– 5
- [33] Schreiber KA, Samkharadze N, Gardner GC, Biswas RR, Manfra MJ, Csáthy GA. 2017. Phys. Rev. B 96:041107
- [34] Schreiber KA, Samkharadze N, Gardner GC, Lyanda-Geller Y, Manfra MJ, Pfeiffer LN, West KW, Csáthy GA. 2018. Nature Commun. 9:2400
- [35] Falson J, Maryenko D, Friess B, Zhang D, Kozuka Y, Tsukazaki A, Smet JH, Kawasaki M. 2015. Nature Physics 11:347–51
- [36] Ki DK, Falko VI, Abanin DA, Morpurgo AF. 2014. Nano Lett. 14:2135–9
- [37] Zibrov AA, Kometter C, Zhou H, Spanton EM, Taniguchi T, Watanabe K, Zaletel MP, Young AF. 2017. *Nature* 549:360–4
- [38] Li JIA, Tan C, Chen S, Zeng Y, Taniguchi T, Watanabe K, Hone J, Dean CR. 2017. *Science* 358:648–52
- [39] Zibrov AA, Spanton EM, Zhou H, Kometter C, Taniguchi T, Watanabe K, Young AF. 2018. Nature Physics 14:930–5
- [40] Kim Y, Balram AC, Taniguchi T, Watanabe K, Jain JK, Smet JH. 2019. Nature Physics 15:154–8
- [41] J.K. Jain, 2007. Composite Fermions Cambridge University Press
- [42] Ezawa ZF. 2008. Quantum Hall effects Wold Scientific
- [43] von Klitzing K, Dorda G, Pepper M. 1980. Phys. Rev. Lett. 45:494–7
- [44] Tsui DC, Stormer HL, Gossard AC. 1982. Phys. Rev. Lett. 48:1559–62
- [45] Jain JK. 2015. Ann. Rev. Cond. Matter Phys. 6:39-62

- [46] Du RR, Stormer HL, Tsui DC, Pfeiffer LN, West KW. 1993. Phys. Rev. Lett. 70:2944–7
- [47] Willett RL, Ruel RR, West KW, Pfeiffer LN. 1993. Phys. Rev. Lett. 71:3846–9
- [48] Kang W, Stormer HL, Pfeiffer LN, Baldwin KW, West KW. 1993. Phys. Rev. Lett. 71:3850–3
- [49] Goldman VJ, Su B, Jain JK. 1994. Phys. Rev. Lett. 72:2065–8
- [50] Halperin BI, Lee PA, Read N. 1993. Phys. Rev. B 47:7312–43
- [51] Son DT. 2015. Phys. Rev. X 5:031027
- [52] Wang C, Senthil T. 2015. Phys. Rev. X 5:041031
- [53] Geraedts SD, Zaletel MP, Mong RSK, Metlitski MA, Vishwanath A, Motrunich OI. 2016. Science 352:197– 201
- [54] Wang C, Cooper NR, Halperin BI, Stern A. 2017. Phys. Rev. X 7:031029
- [55] Eisenstein JP, Cooper KB, Pfeiffer LN, West KW. 2002. Phys. Rev. Lett. 88:076801
- [56] Willett RL, West KW, and Pfeiffer LN. 2002. Phys. Rev. Lett. 88:066801
- [57] Shafayat Hossain M, Ma MK, Mueed MA, Pfeiffer LN, West KW, Baldwin KW, Shayegan M. 2018. *Phys. Rev. Lett.* 120:256601
- [58] Scarola VW, Park K., Jain JK. 2000. Nature 406:863-5
- [59] Rezayi EH, Haldane FDM. 2000. Phys. Rev. Lett. 84:4685–8
- [60] Möller G, Simon SH. 2008. Phys Rev B 77:075319
- [61] Lu H, Das Sarma S, Park K. 2010. Phys. Rev. B 82:201303
- [62] Parameswaran SA, Kivelson SA, Sondhi SL, Spivak BZ. 2011. Phys. Rev. Lett. 106:236801
- [63] Levin M, Halperin BI, Rosenow B. 2007. Phys. Rev. Lett. 99:236806
- [64] Lee SS, Ryu S, Nayak C, Fisher MPA. 2007. Phys. Rev. Lett. 99:236807
- [65] Halperin BI. 1983. Helv. Phys. Acta 56:75–102
- [66] Jeong JS, Park K. 2015. Phys. Rev. B 91:195119
- [67] Zucker PT, Feldman DE. 2016. Phys. Rev. Lett. 117:096802
- [68] Wan X, Yang Kun. 2016. Phys. Rev. B 93:201303
- [69] Wen XG, Niu Q. 1990. Phys. Rev. B 41:9377–96
- [70] Wen XG. 1991. Phys. Rev. Lett. 66:802–5
- [71] Morf RH. 1998. Phys. Rev. Lett. 80:1505-8
- [72] Peterson MR, Jolicoeur T, Das Sarma S. 2008. Phys. Rev. Lett. 101:016807
- [73] Papić Z, Regnault N, Das Sarma S. 2009. Phys. Rev. B 80:201303
- [74] Wójs A, Quinn JJ. 2006. Phys. Rev. B 74:235319
- [75] Wójs A, C. Tőke C., Jain JK. 2010. Phys. Rev. Lett. 105:096802
- [76] Zaletel MP, Mong RSK, Pollmann F, Rezayi EH. 2015. *Phys. Rev. B*. 91:045115
- [77] Tylan-Tyler A, Lyanda-Geller Y. 2015. Phys. Rev. B 91:205404
- [78] Pakrouski K, Peterson MR, Jolicoeur T, Scarola VW, Nayak C, Troyer M. 2015. *Phys. Rev. X* 5:021004
- [79] Rezayi EH, Simon SH. 2011. Phys. Rev. Lett. 106:116801
- [80] Rezayi EH. 2017. Phys. Rev. Lett. 119: 026801
- [81] Willett RL. 2013. Rep. Prog. Phys. 76:076501
- [82] Radu IP, Miller JM, Marcus CM, Kastner MA, Pfeiffer LN, West KW. 2008. *Science* 320:899–902

- [83] Lin X, Dillard C, Kastner MA, Pfeiffer LN, West KW. 2012. Phys. Rev. B 85:165321
- [84] Baer S, Rössler C, Ihn T, Ensslin K, Reichl C, Wegscheider W. 2014. Phys. Rev. B 90:075403
- [85] Fu H, Wang P, Shan P, Pfeiffer LN, West KW, Kastner MA, Lin X. 2016. Proc. Nat. Acad. Sci. 113:12386–90
- [86] Willett RL, Nayak C, Shtengel K, Pfeiffer LN, West KW. 2013. Phys. Rev. Lett. 111:186401
- [87] Banerjee M, Heiblum M, Umansky V, Feldman DE, Oreg Y, Stern A. 2018. Nature 559:205–10
- [88] Rezayi EH, Haldane FDM, Yang K. 1999. Phys. Rev. Lett. 83:1219–22
- [89] Shibata N, Yoshioka D. 2001. Phys. Rev. Lett. 86:5755-8
- [90] MacDonald AH, Fisher MPA. 2000. Phys. Rev. B 61:5724–33
- [91] Radzihovsky L, Dorsey AT. 2002. Phys. Rev. Lett. 88:216802
- [92] Sambandamurthy G, Lewis RM, Zhu H, Chen YP, Engel LW, Tsui DC, Pfeiffer LN, West KW. 2008. Phys. Rev. Lett. 100:256801
- [93] Msall ME, Dietsche W. 2015. New J. Phys. 17:043042
- [94] Friess B, Peng Y, Rosenow B, von Oppen F, Umansky V, von Klitzing K., SmetHJ. 2017. Nature Phys. 13:1124–9
- [95] Qian Q, Nakamura J, Fallahi S, Gardner GC, Manfra MJ. 2017. Nat. Commun. 8:1536
- [96] Eduardo Fradkin E, Kivelson SA, Lawler MJ, Eisenstein JP, MacKenzie AP. 2010. Annu. Rev. Condens.Matter Phys. 1:153–78
- [97] T. Gokmen T, Padmanabhan M, Shayegan M. 2010. Nat. Phys. 6:621–4
- [98] Feldman BE, Randeria MT, Gyenis A, Wu F, Ji H, Cava RJ, MacDonald AH, Yazdani A. 2016. Science 354:316– 21
- [99] Heremans JJ, Santos MB, Hirakawa K, Shayegan M. 1994. J. Appl. Phys. 76:1980–2
- [100] Xia J, Eisenstein JP, Pfeiffer LN, West KW. 2011. Nature Physics 7:845–8
- [101] Liu Y, Hasdemir S, Shayegan M, Pfeiffer LN, West KW, Baldwin KW. 2013. Phys. Rev. B 88:035307
- [102] Shafayat Hossain M, Ma MK, Chung YJ, Pfeiffer LN, West KW, Baldwin KW, Shayegan M. 2018. Phys. Rev. Lett. 121:256601
- [103] Friess B, Umansky V, Tiemann L, von Klitzing K, Smet JH. 2014. Phys. Rev. Lett. 113:076803
- [104] Lee K, Shao J, Kim EA, Haldane FDM, Rezayi EH. 2018. Phys. Rev. Lett. 121:147601
- [105] Pan W, Du RR, Stormer HL, Tsui DC, Pfeiffer LN, Baldwin KW, West KW. 1999. Phys. Rev. Lett. 83:820– 3
- [106] Lilly MP, Cooper KB, Eisenstein JP, Pfeiffer LN, West KW. 1999. Phys. Rev. Lett. 83:824–7
- [107] Xia J, Cvicek V, Eisenstein JP, Pfeiffer LN, West KW. 2010. Phys. Rev. Lett. 105:176807
- [108] Eisenstein JP. 2001. Solid State Communications 117:123–31
- [109] Jungwirth T, MacDonald AH, Smrčka L, Girvin SM. 1999. Phys. Rev. B 60:15574–7
- [110] Stanescu TD, Martin I, Phillips P. 2000. Phys. Rev. Lett. 84:1288-91
- [111] Koduvayur SP, Lyanda-Geller Y, Khlebnikov S, Csathy G, Manfra MJ, Pfeiffer LN, West KW, Rokhinson LP. 2011. Phys. Rev. Lett. 106:016804

- [112] Fradkin E, Kivelson SA, Manousakis E, Nho K. 2000. Phys. Rev. Lett. 84:1982–5
- [113] Pollanen J., Cooper KB, Brandsen S, Eisenstein JP, Pfeiffer LN, West KW. 2015. Phys. Rev. B 92:115410
- [114] Shi Q, Zudov MA, Watson JD, Gardner GC, Manfra MJ. 2016. Phys. Rev. B 93:121404
- [115] Shi Q, Zudov MA, Watson JD, Gardner GC, Manfra MJ. 2016. Phys. Rev. B 93:121411
- [116] Mueed MA, Shafayat Hossain M, Pfeiffer LN, West KW, Baldwin KW, Shayegan M. 2016. Phys. Rev. Lett. 117:076803
- [117] Rezayi EH, Haldane FDM. 2000. *Phys. Rev. Lett.* 84:4685–8
- [118] Wang H, Sheng DN, Haldane FDM. 2009. Phys. Rev. B 80:241311
- [119] Xia JS, Pan W, Vicente CL, Adams ED, Sullivan NS, Stormer HL, Tsui DC, Pfeiffer LN, Baldwin KW, West KW. 2004. Phys. Rev. Lett. 93:176809
- [120] Choi HC, Kang W, Das Sarma S, Pfeiffer LN, West KW. 2008. Phys. Rev. B 77:081301
- [121] Pan W, Xia JS, Stormer HL, Tsui DC, Vicente C, Adams ED, Sullivan NS, Pfeiffer LN, Baldwin KW, West KW. 2008. *Phys. Rev. B* 77:075307
- [122] Kumar A, Csáthy GA, Manfra MJ, Pfeiffer LN, West KW. 2010. Phys. Rev. Lett. 105:246808
- [123] Shabani J, Liu Y, Shayegan. 2010. Phys. Rev. Lett. 105:246805
- [124] Liu Y, Kamburov D, Shayegan M, Pfeiffer LN, West KW, Baldwin KW. 2011. Phys. Rev. Lett. 107:176805
- [125] Deng N, Watson JD, Rokhinson LP, Manfra MJ, Csáthy GA. 2012. Phys. Rev. B 86:201301
- [126] Gamez G, Muraki K. Phys. Rev. B 88:075308
- [127] Reichl C, Chen J, Baer S, Rössler C, Ihn T, Ensslin K, Dietsche W, Wegscheider W. 2014. New Journal of Physics 16:023014
- [128] Schmidt BA, Bennaceur K, Gaucher S, Gervais G, Pfeiffer LN, West KW. 2017. Phys. Rev. B 95:201306
- [129] Dean CR, Piot BA, Hayden P, Das Sarma S, Gervais G, Pfeiffer LN, West KW. 2008. Phys. Rev. Lett. 100:146803

- [130] Samkharadze N, Watson JD, Gardner G, Manfra MJ, Pfeiffer LN, West KW, Csáthy GA. 2011. Phys. Rev. B 84:121305
- [131] Pan W, Baldwin KW, West KW, Pfeiffer LN, Tsui DC. 2012. Phys. Rev. Lett. 108:216804
- [132] Nuebler J, Umansky V, Morf R, Heiblum M, von Klitzing K, Smet J. 2010. Phys. Rev. B 81:035316
- [133] Watson JD, Csáthy GA, Manfra MJ. 2015. Phys. Rev. Applied 3:064004
- [134] Shi X, Pan W, Baldwin KW, West KW, Pfeiffer LN, Tsui DC. 2015. Phys. Rev. B 91:125308
- [135] Samkharadze N, Ro D, Pfeiffer LN, West KW, Csáthy GA. 2017. Phys. Rev. B 96:085105
- [136] Maude DK, Portal JC, 1998. Parallel transport in lowdimensional semiconductor structures, in Semiconductors and Semimetals. 55:1–43
- [137] Cho H, Young JB, Kang W, Campman KL, Gossard AC, Bichler M, Wegscheider W. 1998. *Phys. Rev. Lett.* 81:2522–5
- [138] Schreiber KA. 2018. PhD Thesis, Purdue University
- [139] Jiang HW, Willett RL, Stormer HL, Tsui DC, Pfeiffer LN, West KW. 1990. Phys. Rev. Lett. 65:633–6
- [140] Pan W, Csáthy GA, Tsui DC, Pfeiffer LN, West KW. 2005. Phys. Rev. B 71:035302
- [141] Li CC, Engel LW, Shahar D, Tsui DC, Shayegan M. 1997. Phys. Rev. Lett. 79:1353–6
- [142] Ye PD, Engel LW, Tsui DC, Lewis RM, Pfeiffer LN, West K. 2002. Phys. Rev. Lett. 89:176802
- [143] Yoshioka D. 1986. J. Phys. Soc. Jpn 55:885–96
- [144] Smith PM, Kennett MP. 2012. J. Phys: Condensed Matter 24:055601
- [145] You Y, Cho GY, Fradkin E. 2016. Phys. Rev. B 93:205401
- [146] Zhu A, Sodemann I, Sheng DN, Fu L. 2017. Phys. Rev. B95:201116
- [147] Mesaros A, Lawler MJ, Kim EA. 2017. Phys. Rev. B 95:125127
- [148] Jain JK, Anderson PW. 2009. Proc. Nat. Acad. Sci. 106:9131-4
- [149] Santos LH, Wang Y, Fradkin E. 2018. arXiv:1811.08897
- [150] Chen S, Ribeiro-Palau R, Yang K, Watanabe K, Taniguchi T, Hone J, Goerbig MO, Dean CR. 2019. *Phys. Rev. Lett.* 122:026802