Tensor Graph Convolutional Networks for Multi-relational and Robust Learning

Vassilis N. Ioannidis, Student Member, IEEE, Antonio G. Marques, Senior Member, IEEE, Georgios B. Giannakis, Fellow, IEEE

Abstract—The era of "data deluge" has sparked renewed interest in graph-based learning methods and their widespread applications ranging from sociology and biology to transportation and communications. In this context of graph-aware methods, the present paper introduces a tensor-graph convolutional network (TGCN) for scalable semi-supervised learning (SSL) from data associated with a collection of graphs, that are represented by a tensor. Key aspects of the novel TGCN architecture are the dynamic adaptation to different relations in the tensor graph via learnable weights, and the consideration of graph-based regularizers to promote smoothness and alleviate over-parameterization. The ultimate goal is to design a powerful learning architecture able to: discover complex and highly nonlinear data associations, combine (and select) multiple types of relations, scale gracefully with the graph size, and remain robust to perturbations on the graph edges. The proposed architecture is relevant not only in applications where the nodes are naturally involved in different relations (e.g., a multi-relational graph capturing family, friendship and work relations in a social network), but also in robust learning setups where the graph entails a certain level of uncertainty, and the different tensor slabs correspond to different versions (realizations) of the nominal graph. Numerical tests showcase that the proposed architecture achieves markedly improved performance relative to standard GCNs, copes with state-of-the-art adversarial attacks, and leads to remarkable SSL performance over protein-to-protein interaction networks.

Index Terms—Graph convolutional networks, adversarial attacks on graphs, multi-relational graphs, robust learning.

I. INTRODUCTION

A task of major importance at the interface of machine learning with network science is semi-supervised learning (SSL) over graphs. In a nutshell, SSL aims at predicting or extrapolating nodal attributes given: i) the values of those attributes at a subset of nodes and (possibly) ii) additional features at all nodes. A relevant example is protein-to-protein interaction networks, where the proteins (nodes) are associated with specific biological functions (the nodal attributes in this case are binary values indicating whether the protein participates in the function or not), thereby facilitating the understanding of pathogenic and physiological mechanisms.

While significant progress has been made, most works consider that the relation among nodal variables is represented by a single graph. This may be inadequate in many contemporary applications, where nodes may engage in multiple types of relations [1], motivating the generalization of traditional SSL approaches to single-relational graphs to multi-relational (a.k.a. multi-layer) graphs. In the particular case of protein interaction networks, each layer of the graph could correspond to a different type of tissue, e.g., brain or muscle. In a social network, each layer could amount to a form of social interaction, such as friendship, family bonds, or coworker-ties [2]. Such graphs can be represented by a tensor graph, where each tensor slab corresponds to a single relation. With their ubiquitous presence granted, the development of SSL methods that account for multi-relational networks is only in its infancy, see, e.g., [1], [3]. This work develops a novel robust deep learning framework for SSL over multi-relational graphs.

Graph-based SSL methods typically assume that the true labels are "smooth" over the graph, which naturally motivates leveraging the network topology to propagate the labels and increase learning performance. Graph-induced smoothness can be captured by graph kernels [4], [5], [6]; Gaussian random fields [7]; or low-rank parametric models [8]. Alternative approaches use the graph to embed nodes in a vector space, and then apply learning approaches to the resultant vectors [9], [10], [11]. More recently, the map from input data to their labels is given by a neural network (NN) that incorporates the graph structure and generalizes the typical convolution operations; see e.g., [12], [13], [14], [15]. The parameters describing the graph convolutional NN (GCN) are then learned using labeled examples and feature vectors, and those parameters are employed to predict labels of the unobserved nodes; see, e.g., [16], [12], [17], for state-of-the-art results in SSL when nodes are attributed with features.

With the success of GCNs on graph learning tasks granted, recent reports point out that perturbations of the graph topology can severely deteriorate learning performance [18], [19], [20]. Such uncertainty in the topology may be attributed to several reasons. First, the graph is implicit and its topology is identified using data-driven methods [21]. However, each method relies on a different model and assumptions, and without ground truth selecting the appropriate graph-learning technique is challenging. A less accurate model can induce perturbations to the learned graph. Further, in random graph models one deals with a realization of a graph whose edges may be randomly perturbed [22]. Similarly, this is also relevant in adversarial settings, where the links of the nominal graph

The work in this paper has been supported by the Doctoral Dissertation Fellowship of the Univ. of Minnesota, the USA NSF grants 171141, 1500713, and 1442686, and by the Spanish grants MINECO KLINILYCS (TEC2016-75361-R) and Instituto de Salud Carlos III DTS17/00158.

V. N. Ioannidis and G. B. Giannakis are with the Dept. of Electrical and Computer Engineering, Univ. of Minnesota, Minneapolis, MN, USA (e-mail:, ioann006@umn.edu; georgios@umn.edu).

A. G. Marques is with the Dept. of Signal Theory and Communications, King Juan Carlos Univ., Madrid, Spain (e-mail:, antonio.garcia.marques@urjc.es).

are corrupted by some foe that aims to poison the learning process. Adversarial perturbations target a subset of nodes and modify their links to promote the miss-classification of targeted nodes [23]. Crafted graph perturbations are "unnoticeable," which is feasible so long as the degree distribution of the perturbed graphs is similar to the initial distribution [18]. GCNs learn nodal representations by extracting information within local neighborhoods. These learned features may be significantly perturbed if the neighborhood is altered. Hence, this vulnerability of GCNs challenges their deployment in critical applications dealing with security or healthcare, where robust learning is of paramount importance. Defending against adversarial, random, or model-based perturbations may unleash the potential of GCNs, and broaden the scope of machine learning applications altogether.

Contributions. This paper develops a deep SSL approach over multiple graphs with applications to both multi-relational data and robust learning. Specifically, the contribution is five-fold.

- **C1.** A tensor-based GCN is developed to account for multirelational graphs. Learnable coefficients are introduced to effect model adaptivity to multiple graphs, and identification of the underlying data structure.
- **C2.** A multi-hop convolution is introduced along with a residual data feed per graph, thus broadening the class of (graph signal) transformations the GCN implements; and hence, facilitating the diffusion of nodal features across the graph. In the training phase suitable (graph-based) regularizers are incorporated to guard against overfitting, and further capitalize on the graph topology.
- **C3.** For nodes involved in different relations, and for (multirelational) datasets adhering to several graphs, the proposed TGCN provides a powerful SSL approach by leveraging the information codified across multiple graphs.
- **C4.** The novel TGCN enables robust SSL for single- or multi-relational data when the underlying topology is perturbed. Perturbations include model induced, random, and adversarial ones. To defend against adversaries, a novel edge-dithering (ED) approach is developed that generates ED graphs by sampling edges of the original graph with probabilities selected to enhance robustness.
- **C5.** Numerical tests with multi-relational protein networks showcase the merits of the proposed tensor-graph framework. Further experiments with noisy features, noisy edge weights, and random as well as adversarial edge perturbations verify the robustness of our novel approach.

Notation. Scalars are denoted by lowercase, column vectors by bold lowercase, matrices by bold uppercase, and tensors using bold uppercase underscored letters. Superscripts $^{-1}$ and $^{-1}$ denote, respectively, the transpose and inverse operators; while $\mathbf{1}_N$ stands for the $N \times 1$ all-one vector. Finally, if \mathbf{A} is a nonsingular matrix and \mathbf{x} a vector, then $||\mathbf{x}||_{\mathbf{A}}^2 := \mathbf{x}^{\top} \mathbf{A}^{-1} \mathbf{x}$, $||\mathbf{A}||_1$ denotes the ℓ_1 -norm of the vectorized matrix, and $||\mathbf{A}||_F$ is the Frobenius norm of \mathbf{A} .

II. SSL OVER MULTI-RELATIONAL GRAPHS

Consider a network of N nodes, with nodal (vertex) set $\mathcal{V} := \{v_1, \ldots, v_N\}$, connected through I relations. The *i*th

Fig. 1: A multi-relational network of voters.

: Democrat

: Republican

relation is captured by the $N \times N$ adjacency matrix \mathbf{A}_i , whose entry $A_{nn'i}$ represents the weight of the edge connecting nodes v_n and $v_{n'}$ as effected by the *i*th relation. The matrices $\{\mathbf{A}_i\}_{i=1}^{I}$ are collected in the $N \times N \times I$ tensor $\underline{\mathbf{A}}$. In the social network examples already provided in the previous section, each *i* could for instance represent a relation via a particular app, such as Facebook, LinkedIn, or Twitter; see Fig.1. Regardless of the application, the neighborhood of v_n induced by relation *i* is specified by the set

$$\mathcal{N}_{n}^{(i)} := \{ n' : A_{nn'i} \neq 0, \quad v_{n'} \in \mathcal{V} \}.$$
(1)

We further associate an $F \times 1$ feature vector \mathbf{x}_n with the *n*th node, and collect those vectors in the $N \times F$ feature matrix $\mathbf{X} := [\mathbf{x}_1, \dots, \mathbf{x}_N]^\top$, where entry X_{np} may denote e.g., the salary of individual *n* in the LinkedIn social network.

Each node n has a label $y_n \in \{0, \ldots, K-1\}$, which in the last example could represent the education level of a person. In SSL, we know labels only for a subset of nodes $\{y_n\}_{n \in \mathcal{M}}$, with $\mathcal{M} \subset \mathcal{V}$. This partial availability may be attributed to privacy concerns (medical data); energy considerations (sensor networks); or unrated items (recommender systems). The $N \times K$ matrix **Y** is the "one-hot" representation of the true nodal labels; that is, if $y_n = k$ then $Y_{n,k} = 1$ and $Y_{n,k'} = 0, \forall k' \neq k$.

Given X and <u>A</u>, the goal is to develop a *robust tensor*based deep SSL approach over multi-relational graphs; that is, develop a TGCN mapping each node n to its label y_n ; and hence, learn the unavailable labels.

III. PROPOSED TGCN ARCHITECTURE

Deep learning architectures typically process the input information using a succession of L hidden layers. Each of the layers comprises a conveniently parametrized linear transformation, a scalar nonlinear transformation, and possibly a dimensionality reduction (pooling) operator. By successively combining (non)linearly local features, the aim at a high level is to progressively extract useful information for learning [24]. GCNs tailor these operations to the graph that supports the data [12], including the linear [25], and nonlinear [25] operators. In this section, we describe the blocks of our novel multi-relational TGCN, which inputs the known features at the first layer, and outputs the predicted labels at the last layer. We first present the TGCN operation, the output layers, and finally discuss how training is performed.

A. Single layer operation

Consider the output $N \times I \times P^{(l)}$ tensor $\underline{\check{\mathbf{Z}}}^{(l)}$ of an intermediate layer, say the *l*th one, that holds the $P^{(l)} \times 1$ feature vectors $\check{\mathbf{z}}_{ni}^{(l)}, \forall n, i$, with $P^{(l)}$ being the number of output features at *l*. Similarly, the $N \times I \times P^{(l-1)}$ tensor $\underline{\check{\mathbf{Z}}}^{(l-1)}$ represents the input of layer *l*. The mapping from $\underline{\check{\mathbf{Z}}}^{(l-1)}$ to $\underline{\check{\mathbf{Z}}}^{(l)}$ consists of two sub-maps. A linear one that maps the $N \times I \times P^{(l)}$ tensor $\underline{\check{\mathbf{Z}}}^{(l-1)}$ to the $N \times I \times P^{(l)}$ tensor $\underline{\check{\mathbf{Z}}}^{(l)}$ consists of two sub-maps scalar nonlinearity $\sigma(\cdot)$ applied to $\underline{Z}^{(l)}$ as

$$\underline{\check{Z}}_{inp}^{(l)} := \sigma(\underline{Z}_{inp}^{(l)}).$$
⁽²⁾

The output $\underline{\check{Z}}^{(l)}$ of layer l is formed by the entries in (2). A common choice for $\sigma(\cdot)$ is the rectified linear unit (ReLU), that is, $\sigma(c) = \max(0, c)$ [24]. The linear map from $\underline{\check{Z}}^{(l-1)}$ to $\underline{Z}^{(l)}$ will be designed during training. Convolutional NNs (CNNs) typically consider a small number of trainable weights and then generate the linear output as a convolution of the input with these weights [24]. The convolution combines values of close-by inputs (consecutive time instants, or neighboring pixels) and thus extracts information of local neighborhoods. Permeating CNN benefits to the graph domain, GCNs replace the convolution with a 'graph filter' whose taps are learnable [12]. Graph filters can have low order (degrees of freedom), and certainly account for the graph structure.

In the following three subsections, we introduce the structure of the novel tensor-graph linear transformation, and elaborate on how the multi-relational graph is taken into account. **Neighborhood aggregation module (NAM)**. Consider a neighborhood aggregation module per relation and per node, that combines linearly the information available locally in each neighborhood. Since the neighborhood depends on the particular relation i and node n, we have (cf. (1))

$$\mathbf{h}_{ni}^{(l)} := \sum_{n' \in \mathcal{N}_{n}^{(i)}} A_{nn'i} \check{\mathbf{z}}_{n'i}^{(l-1)}.$$
 (3)

While the entries of $\mathbf{h}_{ni}^{(l)}$ depend only on the one-hop neighbors of n (one-hop diffusion), successive application of this operation across layers will expand the diffusion reach, eventually spreading the information across the network. Letting $\mathbf{A}_{i}^{(r)} := \mathbf{A}_{i}^{r}$ denote the *r*th power of feature matrices for $r = 1, \ldots, R$ and $i = 1, \ldots, I$, vectors $\mathbf{A}_{i}^{r}\mathbf{x}$ hold linear combinations of the values of \mathbf{x} in the *r*-hop neighborhood [8]; thus, (3) becomes

$$\mathbf{h}_{ni}^{(l)} = \sum_{r=1}^{R} \sum_{n'=1}^{N} C_i^{(r,l)} A_{nn'i}^{(r)} \check{\mathbf{z}}_{n'i}^{(l-1)}$$
(4)

where the learnable coefficients $C_i^{(r,l)}$ weigh the corresponding *r*th hop neighbors of node *n* according to relation *i*. Per layer *l*, $\{C_i^{(r,l)}\}_{\forall(r,i)}$ are collected in the $R \times I$ matrix $\mathbf{C}^{(l)}$. The proposed transformation in (4) aggregates the diffused signal in the *R*-hop neighborhoods per *i*; see also Fig. 2.

Graph adaptive module (GAM). Feature vector $\mathbf{h}_{ni}^{(l)}$ captures the diffused input per relation *i*, and its role will depend on the inference task at hand. In predicting voting preference, for instance, the friendship network may be more important than the coworker relation; cf. Fig. 1. As a result, the learning

Neighborhood aggregation module

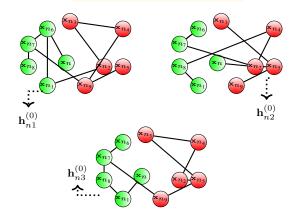


Fig. 2: NAM combines features using the multi-relational graph. With reference to node n, and aggregation of R-hop neighbors (here R = 2), note that the local neighborhood is not the same across different graphs.

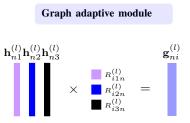


Fig. 3: GAM combines the features per *i*, based on the trainable coefficients $\{R_{ii'n}\}$. When **<u>R</u>** is sparse only features corresponding to the most significant relations will be active.

algorithm should be able to adapt to the prevalent features. This motivates the weighted combination

$$\mathbf{g}_{ni}^{(l)} := \sum_{i'=1}^{l} R_{ii'n}^{(l)} \mathbf{h}_{ni'}^{(l)}$$
(5)

where $\{R_{ii'n}^{(l)}\}\$ mix features of graphs *i* and *i'*. Collecting weights $\{R_{ii'n}^{(l)}\}\$ $\forall (i, i', n)$, yields the trainable $I \times I \times N$ tensor $\mathbf{R}^{(l)}$. The graph-mixing weights enable our TGCN to learn how to combine and adapt across different relations encoded by the multi-relational graph; see also Fig. 3.

Clearly, if prior information on the dependence among relations is available, this can be used to constrain the structure $\underline{\mathbf{R}}^{(l)}$ to be e.g., diagonal or sparse. The graph-adaptive combination in (5) allows for different $R_{ii'n}$ per *n*. Considering the same *R* for each *n*, that is $R_{ii'n}^{(l)} = R_{ii'}^{(l)}$, results in a design with less parameters at the expense of reduced flexibility. For example, certain voters may be affected more by their friends, whereas others by their coworkers. Using the GAM, our network can achieve personalized predictions.

Feature aggregation module (FAM). Next, the extracted GAM features are mixed using learnable scalars $W_{nipp'}^{(l)}$ as

$$\underline{Z}_{nip}^{(l)} := \sum_{p'=1}^{P^{(l-1)}} W_{nipp'}^{(l)} G_{nip'}^{(l)}$$
(6)

for all (n, i, p), where $G_{nip'}^{(l)}$ represents the p'th entry of $\mathbf{g}_{ni}^{(l)}$. The $N \times I \times P^{(l)} \times P^{(l-1)}$ tensor $\underline{\mathbf{W}}^{(l)}$ collects the feature mixing weights $\{W_{nipp'}^{(l)}\}_{\forall (n,i,p,p')}$.

The linear modules that map the input tensor $\underline{\check{Z}}^{(l-1)}$ to $\underline{Z}^{(l)}$ can be now summarized as follows

$$\underline{\mathbf{Z}}^{(l)} := f(\underline{\check{\mathbf{Z}}}^{(l-1)}; \boldsymbol{\theta}_{z}^{(l)}), \quad \text{with}$$
(7)

$$\boldsymbol{\theta}_{z}^{(l)} := [\operatorname{vec}(\underline{\mathbf{W}}^{(l)}); \operatorname{vec}(\underline{\mathbf{R}}^{(l)}); \operatorname{vec}(\mathbf{C}^{(l)})]^{\top}$$
(8)

where f denotes the synthesis of the three linear modules introduced (namely NAM, GAM and FAM), while $\theta_z^{(l)}$ collects the learnable weights involved in those modules [cf. (4)-(6)].

B. Residual GCN layer

Successive application of L TGCN layers diffuses the input **X** across the LR-hop graph neighborhood, cf. (3). However, the exact size of the relevant neighborhood is not always known a priori. To endow our architecture with increased flexibility, we propose a residual TGCN layer that inputs **X** at each l, and thus can include "sufficient data statistics" that may have been lost after successive diffusions. This 'raw data reuse' is also known as a skip connection [26], [27]. Skip connections also emerge when an optimization solver is 'unrolled' as a deep neural network with each layer having the form of an iteration; see also [28]. Specifically, the linear operation in (7) is replaced by the residual linear tensor mapping [24, Ch. 10]

$$\underline{\mathbf{Z}}^{(l)} := f(\underline{\check{\mathbf{Z}}}^{(l-1)}; \boldsymbol{\theta}_z^{(l)}) + f(\mathbf{X}; \boldsymbol{\theta}_x^{(l)})$$
(9)

where $\theta_x^{(l)}$ collects trainable parameters as those in (8). When viewed as a transformation from **X** to $\underline{\mathbf{Z}}^{(l)}$, the operator in (9) implements a broader class of graph diffusions than the one in (7). If, for example, l = 3 and k = 1, then the first summand in (9) is a 1-hop diffusion of a signal that corresponded to a 2-hop (nonlinear) diffused version of X, while the second summand diffuses X in one hop. At a more intuitive level, the presence of the second summand also guarantees that the impact of X in the output does not vanish as the number of layers grow. The autoregressive mapping in (9) facilitates the application of our architecture with time-varying inputs and labels. Specifically, with t indexing time and given timevarying data $\{\mathbf{X}_t\}_t^T$, one would set l = t, replace **X** in (9) with $\mathbf{X}^{(l)}$, and set $\mathbf{X}^{(l)} = \mathbf{X}_t$. This will be studied in detail in our future work towards predicting dynamic processes over multi-relational graphs.

C. Initial and final layers

Regarding layer l = 1, its input $\check{\mathbf{Z}}^{(0)}$ is

$$\check{\mathbf{z}}_{ni}^{(0)} = \mathbf{x}_n \text{ for all } (n,i).$$
(10)

AT the other end, the output of our graph architecture is obtained by taking the output of layer l = L, and applying

$$\hat{\mathbf{Y}} := g(\underline{\check{\mathbf{Z}}}^{(L)}; \boldsymbol{\theta}_g) \tag{11}$$

where $g(\cdot)$ is a nonlinear function, $\hat{\mathbf{Y}}$ is an $N \times K$ matrix, $\hat{Y}_{n,k}$ represents the probability that $y_n = k$, and $\boldsymbol{\theta}_g$ collects trainable parameters. Function $g(\cdot)$ depends on the specific application, with the normalized exponential function (softmax) being a popular choice for classification problems; that is,

$$\hat{Y}_{n,k} = \frac{\exp \underline{\check{Z}}_{n,k}^{(L)}}{\sum_{k=1}^{K} \exp \underline{\check{Z}}_{n,k}^{(L)}}.$$
(12)

For notational convenience, the global mapping \mathcal{F} from X to $\hat{\mathbf{Y}}$ dictated by our TGCN architecture is

$$\hat{\mathbf{Y}} := \mathcal{F} \left(\mathbf{X}; \{ \boldsymbol{\theta}_z^{(l)} \}_{l=1}^L, \{ \boldsymbol{\theta}_x^{(l)} \}_{l=1}^L, \boldsymbol{\theta}_g \right)$$
(13)

and it is summarized by the block diagram of Fig. 4.

D. Training and graph-smooth regularizers

The proposed architecture is parameterized by the weights in (9) and (11). We learn these weights during the training phase by minimizing the discrepancy between the estimated and the given labels; that is, we solve

$$\min_{\{\boldsymbol{\theta}_{z}^{(l)}\}_{l=1}^{L},\{\boldsymbol{\theta}_{x}^{(l)}\}_{l=1}^{L},\boldsymbol{\theta}_{g}} \mathcal{L}_{tr}(\hat{\mathbf{Y}},\mathbf{Y}) + \mu_{1} \sum_{i=1}^{I} \operatorname{Tr}(\hat{\mathbf{Y}}^{\top}\mathbf{A}_{i}\hat{\mathbf{Y}}) \\
+ \mu_{2}\rho(\{\boldsymbol{\theta}_{z}^{(l)}\}_{l=1}^{L},\{\boldsymbol{\theta}_{x}^{(l)}\}_{l=1}^{L}) + \lambda \sum_{l=1}^{L} \|\underline{\mathbf{R}}^{(l)}\|_{1} \\
\text{s.t.} \quad \hat{\mathbf{Y}} = \mathcal{F}(\mathbf{X};\{\boldsymbol{\theta}_{z}^{(l)}\}_{l=1}^{L},\{\boldsymbol{\theta}_{x}^{(l)}\}_{l=1}^{L},\{\boldsymbol{\theta}_{g}^{(l)}\}_{l=1}^{L},\boldsymbol{\theta}_{g}). \tag{14}$$

For SSL, a reasonable choice for the fitting cost is the crossentropy loss over the labeled examples, i.e., $\mathcal{L}_{tr}(\hat{\mathbf{Y}}, \mathbf{Y}) := -\sum_{n \in \mathcal{M}} \sum_{k=1}^{K} Y_{nk} \ln \hat{Y}_{nk}.$

The first regularization term in (14) promotes smooth label estimates over the graphs [5], while the second $\rho(\cdot)$ is an ℓ_2 norm over the TGCN parameters typically used to avoid overfitting [24]. Finally, the ℓ_1 norm in the third regularizer encourages learning sparse mixing coefficients, and hence it promotes activating only a subset of relations per *l*. The learning algorithm will assign larger combining weights to topologies that are most appropriate for the given data. A backpropagation algorithm [29] is employed to minimize (14). The computational complexity of evaluating (9) scales linearly with the number of nonzero entries in **A** (edges) [cf. (3)].

To recap, while most prior GCN works entail a single graph with one type of diffusion [12], [16], this section has introduced a (residual) TGCN that: i) accounts for multiple graphs over the same set of nodes; ii) diffuses signals across each of the different graphs; iii) combines the signals of the different graphs using adaptive (learnable) coefficients; iv) implements a simple but versatile residual tensor map (9); and v) includes several types of graph-based regularizers.

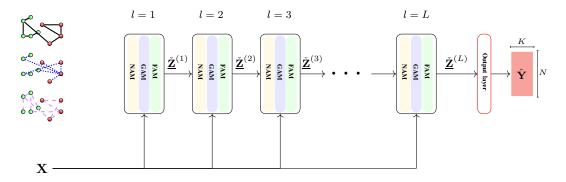


Fig. 4: TGCN with L hidden (black) and one output (red) layers. The input **X** contains a collection of features per node and the output to be predicted is the probability of each node belonging to each the K classes (labels) considered. Each layer of the TGCN is composed of our three novel modules (NAM, GAM, FAM) described in equations (4), (5), and (6). Notice the skip connections that input **X** to each layer [cf. (9)].

IV. TENSOR GRAPHS FOR ROBUST GCNS

In the previous section, the nodes were involved in I different relations, with each slab of our tensor graph \underline{A} representing one of those relations. In this section, the TGCN architecture is leveraged to robustify popular *single-graph* GCNs. Consider that the nodes are involved in a *single* relation represented by the graph $\overline{\mathcal{G}}$ that does not necessarily represent the true graph, but an approximate (nominal) version of it. This shows up for example, in applications involving random graph models [22], [30], [31], where $\overline{\mathcal{G}}$ is one of the multiple possible realizations. Similarly, this model also fits adversarial settings, where the links of the nominal graph $\overline{\mathcal{G}}$ are corrupted by a foe (see Fig. 5 for a more detailed illustration of this setup).

Our approach here is to use $\overline{\mathcal{G}} = (\mathcal{V}, \mathbf{A})$ to generate a set of I candidate graphs $\{\mathcal{G}_i = (\mathcal{V}, \mathbf{A}_i)\}_{i=1}^{I}$, whose adjacency matrices form the tensor $\underline{\mathbf{A}}$. Clearly, this approach can also be used for multi-relational graphs, generating multiple candidate graphs per relation. The ensuing subsections elaborate on three scenarios of interest.

A. Robustness to the graph topology identification method

In applications dealing with communications, power, and transportation systems, the network connectivity may be explicitly known. In several other settings, however, the graph is implicit and must be learned from observed data. Several methods to infer the topology exist, each relying on a different model that relates the graph with data interdependencies [21]. Since in most applications a ground-truth graph is not available, one faces the challenge of selecting the appropriate graph-aware learning approach. Especially for the setup considered here, the approach selected (and hence the resultant graph) will have an impact on GCN performance.

Consider first the κ -nearest neighbors (κ -NN) method, the 'workhorse' SSL approach that is employed to construct graphs in data mining and machine learning tasks, including regression, classification, collaborative filtering, and similarity search, to list just a few [32]. Whether nodes n and n' are linked in κ -NN depends on a distance metric between their nodal features. For the Euclidean distance, we simply have

 $d(n,n') = \|\mathbf{x}_n - \mathbf{x}_{n'}\|_2^2$. Then, for each node *n* the distances with respect to all other nodes $n' \neq n$ are ranked and *n* is connected with the κ nodes with the smallest distances $\{d(n,n')\}$. However, selecting the appropriate κ and distance metric $d(\cdot, \cdot)$ is often arbitrary, and may not generalize well to unseen data, especially if the learning system operates in an online fashion. Hence, our approach to robustify SSL in that scenario is to consider a tensor graph where each slab corresponds to a graph constructed using a different value of κ and (or) distance.

A similar challenge arises in the so-called correlation network methods [21]. Here the topology is identified using pairs of feature vectors at nodes n and n', by comparing the sample correlation coefficient $\rho_{nn'}$ to a threshold η , and asserting the nonzero edge weight as $\rho_{nn'}$ if $|\rho_{nn'}| > \eta$. Selecting η depends on the prescribed false-alarm rate, and can compromise the GCN's learning performance. If cause-effect links are of interest, partial correlation coefficients that can be related to the inverse covariance matrix of the nodal features, have well-documented merits, especially when regularized with edge sparsity as in the graphical Lasso method; see e.g., [21] and references therein.

In such cases, our fresh idea is to collect the multiple learned graphs, originating from possibly different methods, as slabs of $\underline{\mathbf{A}}$, and then train our TGCN architecture. Depending on the application at hand, it may be prudent to include in the training a block-sparsity penalty on the coefficients $\underline{\mathbf{R}}$, so that we exploit possibly available prior information on the most appropriate graphs.

B. Robustness to edge attacks via edge dithering

The ever-expanding interconnection of social, email, and media service platforms presents an opportunity for adversaries manipulating networked data to launch malicious attacks [18], [33], [34]. Perturbed edges modify the graph neighborhoods, which can markedly degrade the learning performance of GCNs. With reference to Fig. 1, several edges of the voting network can be adversarially manipulated so that the voters are steered toward a specific direction. This section

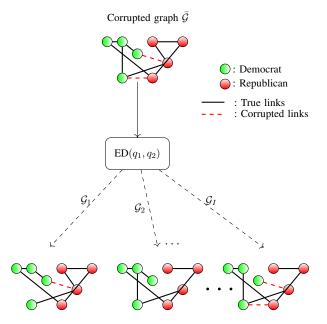


Fig. 5: ED in operation on a perturbed social network among voters. Black solid edges are the true links and dashed red edges represent adversarially perturbed links.

explains how TGCN can deal with learning applications, where graph edges have been adversarially perturbed.

To this end, we introduce our so-termed edge dithering (ED) module, which for the given nominal graph, creates a new graph by randomly adding/removing links with the aim to restore a node's initial graph neighborhood. Dithering in visual and audio applications, refers to the intentional injection of noise so that the quantization error is converted to random noise, which is visually more desirable [35]. We envision using our TGCN with each slab of the tensor <u>A</u> corresponding to a graph that has been obtained after dithering some of the edges in the nominal (and potentially compromised) graph $\overline{\mathcal{G}}$.

Mathematically, given the (perturbed) graph $\overline{\mathcal{G}} = (\mathcal{V}, \overline{\mathbf{A}})$, we generate I ED graphs $\{\mathcal{G}_i\}_{i=1}^{I}$, with $\mathcal{G}_i = (\mathcal{V}, \mathbf{A}_i)$, and with the edges of the auxiliary graph \mathbf{A}_i selected randomly as

$$A_{n,n',i} = \begin{cases} 1 & \text{wp.} \quad q_1^{\delta(\bar{A}_{n,n'}=1)} (1-q_2)^{\delta(\bar{A}_{n,n'}=0)} \\ 0 & \text{wp.} \quad q_2^{\delta(\bar{A}_{n,n'}=0)} (1-q_1)^{\delta(\bar{A}_{n,n'}=1)} \end{cases}$$
(15)

where $\delta(\cdot)$ is the indicator function; while the dithering probabilities are set to $q_1 = \Pr(A_{n,n',i} = 1 | \bar{A}_{n,n'} = 1)$, and $q_2 = \Pr(A_{n,n',i} = 0 | \bar{A}_{n,n'} = 0)$. If *n* and *n'* are connected in $\bar{\mathcal{G}}$, the edge connecting *n* with *n'* is deleted with probability $1 - q_1$. Otherwise, if *n* and *n'* are not connected in $\bar{\mathcal{G}}$ i.e. $(\bar{A}_{n,n'} = 0)$, an edge between *n* and *n'* is inserted with probability $1 - q_2$.

The ED graphs give rise to different neighborhoods $\mathcal{N}_n^{(i)}$, and the role of the ED module is to ensure that the unperturbed neighborhood of each node will be present with high probability in at least one of the *I* graphs. For clarity, we formalize this intuition in the ensuing remark.

Remark 1: With high probability, there exists G_i such that a perturbed edge will be restored to its initial value. This means

that there exists an ED graph *i* such that $A_{n,n',i} = A_{n,n'}$. Since each G_i is independently drawn, it holds that

$$\Pr\left(\prod_{i=1}^{I} \delta(A_{n,n',i}=1) \middle| \bar{A}_{n,n'}=1, A_{n,n'}=0\right) = q_{1}^{I}$$

$$\Pr\left(\prod_{i=1}^{I} \delta(A_{n,n',i}=0) \middle| \bar{A}_{n,n'}=0, A_{n,n'}=1\right) = q_{2}^{I}.$$

That is, as I increases, the probability that the true edge weight appears in none of the perturbed graphs, decreases exponentially. By following a similar argument, one can argue that, as I increases, the probability that none of the graphs recovers the original neighborhood structure decreases, so that there exists an ED graph i such that $\mathcal{N}_n^{(i)} = \mathcal{N}_n$. At least as important, since TGCN linearly combines (outputs of) different graphs, it will effectively span the range of graphs that we are able to represent, rendering the overall processing scheme less sensitive to adversarial edge perturbations. Indeed, numerical experiments with adversarial attacks will demonstrate that, even with a small I, the use of ED significantly boosts classification performance. The operation of the ED module is illustrated in Fig. 5.

C. Learning over random graphs

Uncertainty is ubiquitous in nature and graphs are no exception. Hence, an important research directions is to develop meaningful and tractable models for random graphs. Such models have originated from the graph-theory community (from the early Erdős-Rényi models to more-recent low-rank graphon generalizations [30]), but also from the networkscience community (e.g., preferential attachment models [22, Ch. 12-16]), and the statistics community (e.g., exponential random graph models [31]). These random graph models provide valuable tools for studying structural features of networks, such as giant and small components, degree distributions, path lengths, and so forth. They further provide parsimonious parametric models that can be leveraged to solve challenging inference and inverse problems. This is the context of having access to limited graph-related observations such as the induced graph at a subset of nodes, or the mean and variance of certain graph motifs; see e.g., [36]. In those cases, inferring the full graph can be infeasible, but one can postulate a particular random graph model, and utilize the available observations to infer the parameters that best fit the data.

It is then natural to ponder whether such random graph models can be employed to learn from an (incomplete) set of graph signals using GCNs. Several alternatives are available, including, for example, implementing a multi-layer GCN with a different realization of the graph per layer [37]. Differently, we advocate here to leverage once again our TGCN architecture. Our idea is to draw I realizations of the random graph model, form the $N \times N \times I$ tensor <u>A</u>, and train a TGCN. This way, each layer considers not only one, but multiple realizations of the graph. Clearly, if we consider an online setup where GCN layers are associated with time, the proposed model can be related to importance sampling and particle filtering approaches, with each slab of the tensor A representing a different particle of the graph probability space [38]. This hints at the possibility of developing TGCN schemes for the purpose of nonlinear Bayesian estimation over graphs.

V. NUMERICAL TESTS

This section tests the performance of TGCN in learning from multiple potentially perturbed graphs, and provides tangible answers to the following questions.

- **Q1**. How does TGCN compare to state-of-the-art methods for SSL over multi-relational graphs?
- **Q2.** How can TGCN leverage topologies learned from multiple graph-learning methods?
- **Q3.** How robust is TGCN compared to GCN in the presence of noisy features, noisy edge weights, and random as well as adversarial edge perturbations?
- **Q4.** How sensitive is TGCN to the ED parameters, namely q_1 , q_2 , and I?

Unless stated otherwise, we test the proposed TGCN with R = 2, L = 3, $P^{(1)} = 64$, $P^{(2)} = 8$, and $P^{(3)} = K$. The regularization parameters $\{\mu_1, \mu_2, \lambda\}$ are chosen based on the performance of the TGCN in the validation set of each experiment. For training, an ADAM optimizer with learning rate 0.005 was employed [39], for 300 epochs¹ with early stopping at 60 epochs². The simulations were run using TensorFlow [40], and the code is available online³.

A. SSL using multiple learned graphs

This section reports the performance of the proposed architecture when multiple learned graphs are employed and data are corrupted by noise. When topologies and feature vectors are noisy, the observed \underline{A} and \mathbf{X} is modeled as

$$\underline{\mathbf{A}} = \underline{\mathbf{A}}_{tr} + \underline{\mathbf{O}}_{\mathbf{A}} \tag{16}$$

$$\mathbf{X} = \mathbf{X}_{tr} + \mathbf{O}_{\mathbf{X}}.$$
 (17)

where $\underline{\mathbf{A}}_{tr}$ and \mathbf{X}_{tr} represent the *true* (nominal) topology and features, while $\underline{\mathbf{O}}_{\mathbf{A}}$ and $\underline{\mathbf{O}}_{\mathbf{X}}$ denote the corresponding additive perturbations (outliers). We draw $\underline{\mathbf{O}}_{\mathbf{A}}$ and $\underline{\mathbf{O}}_{\mathbf{X}}$ from a zero-mean uncorrelated multivariate Gaussian distribution with specified signal to noise ratio (SNR). The robustness of our method is tested in two datasets: i) A synthetic dataset of N = 1,000 samples that belong to K = 2 classes generated as $\mathbf{x}_n \in \mathbb{R}^{F \times 1} \sim \mathcal{N}(\mathbf{m}_x, 0.4\mathbf{I})$ for $n = 1, \ldots, 1,000$, with F = 10 and the mean vector $\mathbf{m}_x \in \mathbb{R}^{F \times 1}$ being all zeros for the first class and all ones for the second class. ii) The ionosphere dataset, which contains N = 351 data with F = 34features that belong to K = 2 classes [41]. We generate κ -NN graphs by varying κ , and observe $|\mathcal{M}| = 200$ and $|\mathcal{M}| = 50$ nodes uniformly at random.

With this simulation setup, we test the different TGCNs in SSL for increasing SNR values (Figs. 6a, 6b, 6c, 6d). We deduce from the classification performance of our method in Fig. 6 that multiple graphs lead to learning more robust representations of the data, demonstrating the merits of the proposed TGCN architecture.

Dataset	Nodes N	Classes K
Cora	2,708	7
Citeseer	3,327	6
Pubmed	19,717	3
Polblogs	1,224	2

TABLE I: List of citation graph datasets considered in Secs. V-B and V-B along with most relevant dimensions.

B. Robustness of TGCNs to random graph perturbations

For this experiment, the novel ED module and TGCN architecture are used to account for perturbations on the graph edges.

In this case, the experiments are run using three citation network datasets from [42]. The adjacency matrix of the citation graph is A, its nodes correspond to different documents from the same scientific category, and $A_{nn'} = 1$ implies that paper n cites paper n'. Each document n is associated with a label y_n that indicates the document's subcategory. "Cora" contains papers related to machine learning, "Citeseer" includes papers related to computer and information science, while "Pubmed" contains biomedical-related papers, see also Table I. To facilitate comparison, we reproduce the same experimental setup as in [16], i.e., the same split of the data in training, validation, and testing subsets. For this experiment, the perturbed graph A is generated by inserting new edges in the original graphs between a random pair of nodes n, n'that are not connected in A, meaning $A_{n,n'} = 0$. This can represent, for example, documents that should have been cited, but the authors missed. The added edges can be regarded as drawn from Bernoulli's distribution. TGCN utilizes the multiple graphs generated via the ED module with I = 10samples, $q_1 = 0.9$, and $q_2 = 1$, since no edge is deleted in $\bar{\mathbf{A}}$.

Fig. 7 depicts the classification accuracy of the GCN [16] compared to that of the proposed TGCN as the number of perturbed edges is increasing. Clearly, our ED-TGCN is more robust than the standard GCN. Moreover, even when no edges are perturbed, the TGCN outperforms the GCN. This observation may be attributed to noisy links in the original graphs, which hinder classification performance. Furthermore, the SSL performance of the GCN significantly degrades as the number of perturbed edges increases, which suggests that GCN is challenged even by "random attacks."

C. Robustness to adversarial attacks on edges

The original graphs corresponding to Cora, Citeseer, Pubmed, and Polblogs were perturbed using the adversarial setup in [18], where structural attacks are effected on attributed graphs. These attacks perturb connections adjacent to a set \mathcal{T} of targeted nodes by adding or deleting edges [18]. Our ED module uses I = 10 sampled graphs with $q_1 = 0.9$, and $q_2 = 0.999$. For this experiment, 30% of the nodes are used for training, 30% for validation, and 40% for testing. The nodes in \mathcal{T} are in the testing set.

Table II reports the classification accuracy of the GCN and the proposed TGCN for different numbers of attacked

¹An epoch is a cycle through all the training examples

²Training stops if the validation loss does not decrease for 60 epochs

³https://sites.google.com/site/vasioannidispw/github

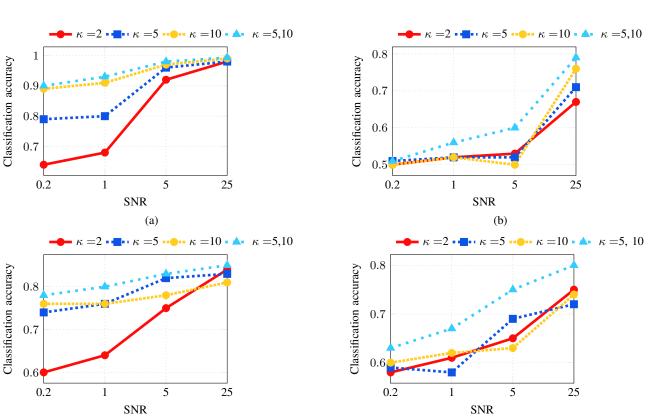


Fig. 6: Classification accuracy on the synthetic (a)-(b) and ionosphere (c)-(d) graphs described in Sec. V-A as the noise level in the features [cf. (17)] or in the links [(16)] varies. Panels (a) and (c) show the classification accuracy for noisy features while panels (b) and (d) show the same metric as the power of the noise added to the graph links varies.

nodes $|\mathcal{T}|$. Different from Fig. 7, where the classification accuracy over the test set is reported, Table II reports the classification accuracy over the set of attacked nodes \mathcal{T} . It is observed that the proposed TGCN is more robust than GCN under adversarial attacks [18]. This finding justifies the use of the novel ED in conjunction with the TGCN that judiciously selects extracted features originating from non-corrupted neighborhoods.

(c)

Fig. 8 showcases the sensitivity of TGCN to varying parameters of the ED module for the experiment in Table II with the Cora, and with $|\mathcal{T}| = 30$. Evidently, TGCN's performance is relatively smooth for certain ranges of the parameters. In accordance with Remark 2, notice that even for small *I* TGCN performance improves considerably.

D. Predicting protein functions

This section tests the performance of TGCN in *predicting* "*protein functions.*" Protein-to-protein interaction networks relate two proteins via multiple cell-dependent relations that can be modeled using *multi-relational* graphs; see Fig.1. Protein classification seeks the unknown function of some proteins (nodes) based on the known functionality of a small subset of proteins, and the protein-to-protein networks [43], [44].

Given a target function y_n that is available on a subset of proteins $n \in \mathcal{M}$, known functions on all proteins summarized in **X**, and the multi-relational protein networks <u>A</u>, the goal is

to predict whether the proteins in $n \in \mathcal{V} - \mathcal{M}$ are associated with the target function or not. Hence, the number of target classes is K = 2. In this setting, \mathbf{A}_i represents the protein connectivity in the *i*th cell type, which could be a cerebellum, midbrain, or frontal lobe cell. Table III summarizes the three datasets used in the following experiments.

(d)

We compare TGCN with the GCN in [16], which is the single-relational alternative, and Mune [45], that represents a state-of-the-art diffusion-based approach for SSL over multi-relational graphs. Since GCN only accounts for a single graph, we select for the GCN the relation *i* that achieves the best results in the validation set. Furthermore, Mune does not account for feature vectors in the nodes of the graph. For a fair comparison, we employ the TGCN without using the feature vectors, that is, $\mathbf{X} = \mathbf{I}_N$. Finally, since the classes are heavily unbalanced, we evaluate the performance of the various approaches using the macro F1 score for predicting the protein functions.⁴

Figs. 9-11 report the macro F1 values for the aforementioned approaches for varying numbers of labeled samples $|\mathcal{M}|$. It is observed for all datasets that: i) the macro F1 score improves for increasing $|\mathcal{M}|$ across all algorithms; ii) the TGCN that judiciously combines the multiple-relations outperforms the GCN by a large margin; and, iii) When nodal

⁴Accurate classifiers achieve macro F1 values close to 1.

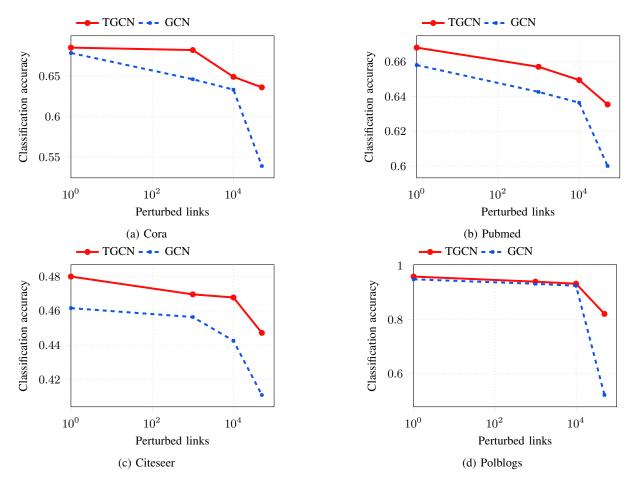


Fig. 7: Classification accuracy for the setup described in Sec. V-B as the number of perturbed edges increases.

Dataset	Method	Number of attacked nodes $ \mathcal{T} $				
		20	30	40	50	60
Citeseer	GCN	60.49	56.00	61.49	56.39	58.99
	TGCN	70.99	56.00	61.49	61.20	58.66
Cora	GCN	76.00	74.66	76.00	62.39	73.66
	TGCN	78.00	82.00	84.00	73.59	74.99
Pubmed	GCN	74.00	71.33	68.99	66.40	69.66
	TGCN	72.00	75.36	71.44	68.50	74.43
Polblogs	GCN	85.03	86.00	84.99	78.79	86.91
	TGCN	84.00	88.00	91.99	78.79	92.00

TABLE II: Classification accuracy for the setup described in Sec. V-C as the number of attacked nodes $|\mathcal{T}|$ increases.

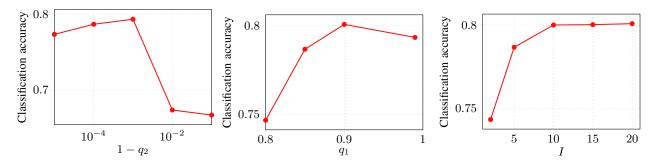


Fig. 8: SSL classification accuracy of the TGCN under varying edge creation prob. q_1 , edge deletion prob. q_2 , and number of samples I.

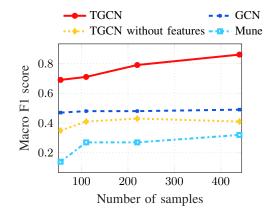


Fig. 9: Brain cells

Dataset	Nodes N	Features F	Relations <i>I</i>
Generic cells	4,487	502	144
Brain cells	2,702	81	9
Circulation cells	3,385	62	4

TABLE III: List of protein-to-protein interaction datasets considered in Sec. V-D and their associated dimensions.

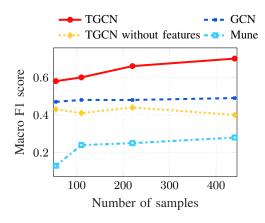


Fig. 11: Generic cells

features are not used (last two rows at each table), TGCN outperforms the state-of-the-art Mune.

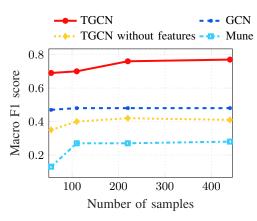


Fig. 10: Circulation cells

VI. CONCLUSIONS

This paper put forth a novel deep SSL approach based on a tensor graph convolutional network (TGCN). The proposed architecture is able to account for nodes engaging in multiple relations, can be used to reveal the data structure, and it is computationally affordable since the number of operations scales linearly with the number of graph edges. Instead of committing a fortiori to a specific type of diffusion, the TGCN learns the diffusion pattern that best fits the data. Our TGCN was also adapted to robustify SSL over a single graph with model-based, adversarial or random edge perturbations. To cope with adversarial perturbations, random edge dithering (ED) was performed on the (nominal) graph edges, and the dithered graphs were used as input to the TGCN. Our approach achieved state-of-the-art classification results over multi-relational graphs when nodes are accompanied by feature vectors. Further experiments demonstrate the performance gains of TGCN in the presence of noisy features, noisy edge weights, and random as well as adversarial edge perturbations. Future research includes predicting time-varying labels, and using TGCN for nonlinear Bayesian estimation over graphs.

REFERENCES

- M. Kivelä, A. Arenas, M. Barthelemy, J. P. Gleeson, Y. Moreno, and M. A. Porter, "Multilayer networks," *J. of Complex Netw.*, vol. 2, no. 3, pp. 203–271, 2014.
- [2] S. Wasserman and K. Faust, Social Network Analysis: Methods and Applications. Cambridge University Press, 1994, vol. 8.

- [3] V. N. Ioannidis, P. A. Traganitis, Y. Shen, and G. B. Giannakis, "Kernelbased semi-supervised learning over multilayer graphs," in *Proc. IEEE Int. Workshop Sig. Process. Advances Wireless Commun.*, Kalamata, Greece, Jun. 2018.
- [4] M. Belkin, P. Niyogi, and V. Sindhwani, "Manifold regularization: A geometric framework for learning from labeled and unlabeled examples," *J. Mach. Learn. Res.*, vol. 7, pp. 2399–2434, 2006.
- [5] A. J. Smola and R. I. Kondor, "Kernels and regularization on graphs," in *Learning Theory and Kernel Machines*. Springer, 2003, pp. 144–158.
- [6] V. N. Ioannidis, M. Ma, A. Nikolakopoulos, G. B. Giannakis, and D. Romero, "Kernel-based inference of functions on graphs," in *Adaptive Learning Methods for Nonlinear System Modeling*, D. Comminiello and J. Principe, Eds. Elsevier, 2018.
- [7] X. Zhu, Z. Ghahramani, and J. D. Lafferty, "Semi-supervised learning using gaussian fields and harmonic functions," in *Proc. Int. Conf. Mach. Learn.*, Washington, USA, Jun. 2003.
- [8] D. I. Shuman, S. K. Narang, P. Frossard, A. Ortega, and P. Vandergheynst, "The emerging field of signal processing on graphs: Extending high-dimensional data analysis to networks and other irregular domains," *IEEE Sig. Process. Mag.*, vol. 30, no. 3, pp. 83–98, May 2013.
- [9] J. Weston, F. Ratle, H. Mobahi, and R. Collobert, "Deep learning via semi-supervised embedding," in *Neural Networks: Tricks of the Trade*. Springer, 2012, pp. 639–655.
- [10] Z. Yang, W. W. Cohen, and R. Salakhutdinov, "Revisiting semisupervised learning with graph embeddings," in *Proc. Int. Conf. Mach. Learn.*, New York, USA, Jun. 2016.
- [11] D. Berberidis, A. N. Nikolakopoulos, and G. B. Giannakis, "Adaptive diffusions for scalable learning over graphs," *IEEE Trans. Sig. Process.*, vol. 67, no. 5, pp. 1307–1321, 2019.
- [12] M. M. Bronstein, J. Bruna, Y. LeCun, A. Szlam, and P. Vandergheynst, "Geometric deep learning: going beyond Euclidean data," *IEEE Sig. Process. Mag.*, vol. 34, no. 4, pp. 18–42, 2017.
- [13] F. Gama, A. G. Marques, G. Leus, and A. Ribeiro, "Convolutional neural networks architectures for signals supported on graphs," *IEEE Trans. Sig. Process.*, vol. 67, no. 4, pp. 1034–1049, Feb. 2019.
- [14] V. N. Ioannidis, A. G. Marques, and G. B. Giannakis, "A recursive multilayer graph neural network architecture for processing network data," in *Proc. IEEE Int. Conf. Acoust., Speech, Sig. Process.*, London, England, May 2019.
- [15] M. Schlichtkrull, T. N. Kipf, P. Bloem, R. Van Den Berg, I. Titov, and M. Welling, "Modeling relational data with graph convolutional networks," in *European Semantic Web Conference*. Springer, 2018, pp. 593–607.
- [16] T. N. Kipf and M. Welling, "Semi-supervised classification with graph convolutional networks," in *Proc. Int. Conf. on Learn. Represantions*, Toulon, France, Apr. 2017.
- [17] P. Veličković, G. Cucurull, A. Casanova, A. Romero, P. Lio, and Y. Bengio, "Graph attention networks," in *Proc. Int. Conf. on Learn. Represantions*, Vancouver, BC, Canada, 2018.
- [18] D. Zügner, A. Akbarnejad, and S. Günnemann, "Adversarial attacks on neural networks for graph data," in *Proc. Intl. Conf. on Knowledge Disc.* and Data Mining, London, United Kingdom, 2018, pp. 2847–2856.
- [19] K. Xu, H. Chen, S. Liu, P.-Y. Chen, T.-W. Weng, M. Hong, and X. Lin, "Topology attack and defense for graph neural networks: An optimization perspective," in *Intl. Joint Conf. on Artif. Int.*, Macao, China, Aug. 2019.
- [20] H. Dai, H. Li, T. Tian, X. Huang, L. Wang, J. Zhu, and L. Song, "Adversarial attack on graph structured data," in *Proc. Int. Conf. Mach. Learn.*, Stockholm, Sweden, Jul. 2018.
- [21] G. B. Giannakis, Y. Shen, and G. V. Karanikolas, "Topology identification and learning over graphs: Accounting for nonlinearities and dynamics," *Proc. IEEE*, vol. 106, no. 5, pp. 787–807, May 2018.
- [22] M. Newman, Networks. Oxford university press, 2018.

- [23] H. Wu, C. Wang, Y. Tyshetskiy, A. Docherty, K. Lu, and L. Zhu, "Adversarial examples on graph data: Deep insights into attack and defense," in *Intl. Joint Conf. on Artif. Int.*, Macao, China, Aug. 2019.
- [24] I. Goodfellow, Y. Bengio, A. Courville, and Y. Bengio, *Deep Learning*. MIT press Cambridge, 2016, vol. 1.
- [25] M. Defferrard, X. Bresson, and P. Vandergheynst, "Convolutional neural networks on graphs with fast localized spectral filtering," in *Proc. Advances Neural Inf. Process. Syst.*, Barcelona, Spain, Dec. 2016, pp. 3844–3852.
- [26] K. He, X. Zhang, S. Ren, and J. Sun, "Deep residual learning for image recognition," in *Proc. IEEE Conf on Comp. Vision and Pat. Rec.*, 2016, pp. 770–778.
- [27] L. Ruiz, F. Gama, and A. Ribeiro, "Gated graph convolutional recurrent neural networks," in *Proc. European Sig. Process. Conf.*, 2019.
- [28] L. Zhang, G. Wang, and G. B. Giannakis, "Real-time power system state estimation and forecasting via deep unrolled neural networks," *IEEE Trans. Sig. Process.*, vol. 67, no. 15, pp. 4069–4077, 2019.
- [29] D. E. Rumelhart, G. E. Hinton, and R. J. Williams, "Learning representations by back-propagating errors," *Nature*, vol. 323, no. 6088, p. 533, 1986.
- [30] B. Bollobás and B. Béla, *Random Graphs*. Cambridge university press, 2001, no. 73.
- [31] J. K. Harris, An Introduction to Exponential Random Graph Modeling. Sage Publications, 2013, vol. 173.
- [32] W. Dong, C. Moses, and K. Li, "Efficient k-nearest neighbor graph construction for generic similarity measures," in *Proc. of Intl. Conf. on World Wide Web*, 2011, pp. 577–586.
- [33] I. J. Goodfellow, J. Shlens, and C. Szegedy, "Explaining and harnessing adversarial examples," in Proc. Int. Conf. on Learn. Representations, 2014.
- [34] C. C. Aggarwal, "Outlier analysis," in *Data Mining*. Springer, 2015, pp. 237–263.
- [35] R. A. Ulichney, "Dithering with blue noise," Proc. IEEE, vol. 76, no. 1, pp. 56–79, 1988.
- [36] U. Alon, "Network motifs: Theory and experimental approaches," Nature Reviews Genetics, vol. 8, no. 6, pp. 450–461, 2007.
- [37] E. Isufi, A. Loukas, A. Simonetto, and G. Leus, "Filtering random graph processes over random time-varying graphs," *IEEE Trans. Sig. Process.*, vol. 65, no. 16, pp. 4406–4421, 2017.
- [38] J. V. Candy, Bayesian Signal Processing: Classical, Modern, and Particle Filtering Methods. John Wiley & Sons, 2016, vol. 54.
- [39] D. P. Kingma and J. L. Ba, "Adam: A method for stochastic optimization," in *Proc. Int. Conf. on Learn. Represantions*, San Diego, CA, USA, May 2015.
- [40] M. Abadi, P. Barham, J. Chen, Z. Chen, A. Davis, J. Dean, M. Devin, S. Ghemawat, G. Irving, M. Isard et al., "Tensorflow: a system for largescale machine learning," in *Proc. USENIX Symp. Oper. Systems Design Implementation*, vol. 16, Savannah, GA, USA, Nov. 2016, pp. 265–283.
- [41] D. Dheeru and E. Karra Taniskidou, "UCI machine learning repository," 2017. [Online]. Available: http://archive.ics.uci.edu/ml
- [42] P. Sen, G. Namata, M. Bilgic, L. Getoor, B. Galligher, and T. Eliassi-Rad, "Collective classification in network data," *AI magazine*, vol. 29, no. 3, p. 93, 2008.
- [43] M. Zitnik and J. Leskovec, "Predicting multicellular function through multi-layer tissue networks," *Bioinformatics*, vol. 33, no. 14, pp. i190– i198, 2017.
- [44] V. N. Ioanndis, A. G. Marques, and G. B. Giannakis, "Graph neural networks for predicting protein functions," in *Proc. IEEE Int. Workshop Comput. Advances Multi-Sensor Adaptive Process.*, Guadeloupe, West Indies, Dec. 2019.
- [45] J. Ye and L. Akoglu, "Robust semi-supervised learning on multiple networks with noise," in *Pacific-Asia Conf. on Knowl. Disc. and Data Mining.* Springer, 2018, pp. 196–208.