Building Computationally Efficient and Well-Generalizing Person Re-Identification Models with Metric Learning

Vladislav Sovrasov

Lobachevsky State University of Nizhni Novgorod, Russia IOTG Computer Vision (ICV), Intel Email: sovrasov.vladislav@itmm.unn.ru Dmitry Sidnev IOTG Computer Vision (ICV), Intel Email: dmitry.sidnev@intel.com

Abstract—This work considers the problem of domain shift in person re-identification. Being trained on one dataset, a reidentification model usually performs much worse on unseen data. Partially this gap is caused by the relatively small scale of person re-identification datasets (compared to face recognition ones, for instance), but it is also related to training objectives. We propose to use the metric learning objective, namely AM-Softmax loss, and some additional training practices to build wellgeneralizing, yet, computationally efficient models. We use recently proposed Omni-Scale Network (OSNet) architecture combined with several training tricks and architecture adjustments to obtain state-of-the art results in cross-domain generalization problem on a large-scale MSMT17 dataset in three setups: $MSMT17-all \rightarrow DukeMTMC, MSMT17-train \rightarrow Market1501 and$ MSMT17-all-Market1501. Training code and the models are available online in the GitHub repository¹.

I. INTRODUCTION

Recently, deep learning approaches have taken leading positions in many computer vision tasks such as image classification, object detection, semantic segmentation, face recognition, person re-identification [1]–[5] and many others. Modern ways to solve these tasks are based on convolutional neural networks (CNN). Common weak point of CNNs is domain shift [6], [7]. The impact of this problem depends on the nature of the computer vision task and diversity of available training data. The person re-identification task is to build a discriminative identity-preserving person descriptor for performing largescale person retrieval from diverse video streams coming from different cameras under varying lighting and background conditions. Latest advances in face recognition [8], [9] can make one think that domain shift is not a significant issue for person re-identification as well, since both tasks are solved using similar approaches of building identity-preserving descriptors. Unfortunately, performance of person re-identification CNNs drastically degrades on unseen data captured under different (compared to the training data) conditions. Many works are devoted to the cross-domain adaptation problem [6], [10], [11] because this question is critical for practical use of reidentification models.

TABLE I STATISTICS OF LARGE-SCALE PERSON RE-IDENTIFICATION DATASETS

Dataset	IDs	Images	Cameras
VIPeR [20]	632	1264	2
GRID [21]	251	1275	6
CUHK01 [22]	971	3882	2
CUHK03 [5]	1467	28192	2
Market1501 [23]	1501	32668	6
DukeMTMC-ReID [24], [25]	1812	36411	8
MSMT17 [12]	4101	126411	15

We believe that huge domain shift problem experienced by the current state-of-the-art person re-identification models is due to the following reasons:

- Relatively small size of the available datasets (see statistics in Table I). Currently the largest and the most challenging public person re-identification dataset is MSMT17 [12]. It consists of 126142 images and contains 4101 identities. At the same time, the most popular face recognition dataset MS-Celeb-1M [13] has about 10M images of 1M identities. Such a huge scale allows models trained on the MS-Celeb-1M to be robust in benchmarks containing unseen data [8] from other domains.
- The nature of the person re-identification problem itself: appearance of a person seems to be not as discriminative as appearance of their face. For example, distinguishing two people in similar dark clothes from the back side can be challenging even for a human.
- A common way of building re-identification models is to use ResNet-50 [14] as a backbone with the crossentropy loss function [6], [15]. Given the small amount of the training data it tends to overfit and provides poor discriminative qualities. To some extent it is alleviated by regularization techniques and/or various loss functions [16]–[19], but there are more effective ways to do that.

In this work we use AM-Softmax [9] loss within OSNet [26] architecture to get discriminative features that allow us to obtain fast cross-domain networks that generalize well to unseen data.

In brief, the key contributions of this paper can be summa-

https://github.com/opencv/openvino_training_extensions/tree/develop/ pytorch_toolkit/object_reidentification/person_reidentification

rized as follows:

- We apply the metric-learning approach (AM-Softmax [9] loss) to further improve generalization of re-identification models in the cross-domain setup.
- We explore some additional training tricks and modifications of the OSNet to make lightweight models that are strong enough in the cross-domain setup and require significantly less computations than the top-performing ones.
- Our combination of adjustments to OSNet obtains SOTA results in three cross domain setups MSMT17all→DukeMTMC, MSMT17-train→Market1501, MSMT17-all→Market1501 among approaches that do not use data from the target domains in training.
- In order to see which models are suitable for realtime applications, we evaluate the performance of the developed models on a desktop CPU.

II. RELATED WORK

a) Efficient CNN architectures built for person reidentification: There is a wide variety of approaches to person re-identification, but to our best knowledge, only a few of them aim to develop a CNN architecture specifically designed for the re-id task from scratch [26], [27]. RMNet proposed in [27] is a lightweight and computationally efficient architecture aimed to work on low-power devices. It is based on the ResNet [14] paradigm mixed with other techniques for building efficient CNNs [28], [29]. This network trained by a carefully designed procedure reaches similar results to the relatively heavy ResNet-50-based alternatives like MGN [16] and HPM [15].

The next generation of efficient architectures for person reidentification is based on Res2Net [30] multi-scale paradigm and presented in [26]. It also employs insights from the lightweight architectures [28], [31] and SE blocks [32] to build efficient multi-scale residual blocks.

Later, OSNet has been adapted for the cross-domain scenario [33] by incorporating Instance normalization [34] (IN) layers. The optimal placement of INs is found by the NAS [35] technique. The resulting OSNet-AIN shows great crossdomain generalization outperforming some of the recently proposed label-free methods that use target data [36], [37].

b) Loss functions for person re-identification: The person re-identification task aims to find a mapping function that translates the image domain into the high-dimensional vector space $f : I \rightarrow \mathbb{R}^N$ such that images of the same person captured under different conditions become close in the vector space. At the same time, vectors corresponding to different persons should be far from each other. The most popular way to address this problem is to treat it as multi-class classification and solve using the cross-entropy (CE) loss [38], [39]. Later, it has been explored that CE favors separability of features rather than discriminative properties [18], [19]. To overcome this drawback, several margin-based variations of the CE loss were introduced [8], [9]. Despite advantages of the marginbased softmax losses, they are not widespread yet in the person re-identification field and only several works use them for single domain training [27], [40], [41].

Alternative approach to learn a discriminative mapping is to use the triplet loss [10], [42]. This approach requires carefully designed hard mining strategies due to a vast amount of possible triplets. Often the triplet loss is added as a complementary one to cross entropy [16], [17], [43].

c) Cross domain re-identification: After emergence of several large-scale person re-identification benchmarks [12], [23], [25] the problem of domain shift between them has become clearly visible. Domain adaptation, unsupervised and cross-domain methods have been designed to handle this problem.

Domain adaptation approach assumes availability of labels on source domain and unlabeled data from the target one. The training is performed on a mix of labeled and unlabeled data. And the evaluation is performed on the target domain (if test data from the target domain exists). Former domain adaptation methods utilized GANs to generate new data with the distribution similar to the target domain in offline or online mode [12], [44], [45]. Latter approaches try to adapt to source domain via solving auxiliary tasks on the target data [46] or to use unsupervised methods [47]–[49] that don't require labels at all.


Although fully unsupervised methods are attractive, there is a performance gap between them and supervised approaches [50]. So, from the practical perspective, only supervised crossdomain methods are suitable for real life applications at this moment. Besides, once trained, well-generalizing model can be deployed without any retraining.

Cross-domain generalization is addressed by adjusting the architecture of CNNs [33], [51], designing task-specific loss functions [10] or adversarial training [11]. Improvements in each of this fields can be transferred to unsupervised or semi-supervised methods since many of them use parts of supervised training procedures under the hood. Our work pays attention to the loss function, model architecture and details of the training process (augmentation, schedules, data sampling) to build better cross domain models.


III. METHOD

A. Loss function for deep metric learning

To learn the mentioned identity-preserving mapping function $f: I \to \mathbb{R}^N$ there are currently two main approaches: to use an identity classification loss [38], [39] acting as a global rule or use local rules such as triplet loss [10], [42]. Both approaches are sub-optimal and currently the best results are obtained by its combination [16], [17], [43]. The purpose of the triplet loss in the mentioned papers is to fix a poor ability of the CE to learn a well-generalizing mapping. CE loss can perform well in the single-domain setup, because training and testing subsets of public datasets [12], [23], [25] are very similar (they contain randomly sampled identities from the same scenes). But in cross domain setup we should have a stronger and more structured supervision to control the properties of f. The family of angular margin-based losses



(a) Activation maps of OSNet-IAP 1.0x trained with the Softmax loss



(b) Activation maps of OSNet-IAP 1.0x trained with the AM-Softmax loss

Fig. 1. The difference between activations at the last feature map of the models trained with Softmax and AM-Softmax. The model with Softmax pays attention to the car in all the presented cases while AM-Softmax-based model fails to discriminate car and person only in one case (on the third map from the left). All the images are taken from DukeMTMC-ReID, models are trained on MSMS17-all

(SphereFace [52], AM-Softmax [9], ArcFace [8]) allows us to achieve that. We use AM-Softmax since it provides the required properties and is easier to optimize than SphereFace or ArcFace even on noisy data. AM-Softmax is defined by the following formula:

$$L_{ASM} = -\sum_{i} \log p_i,\tag{1}$$

$$p_{i} = \frac{e^{s(W_{y_{i}}^{T}f_{i}-m)}}{e^{s(W_{y_{i}}^{T}f_{i}-m)} + \sum_{j,j\neq y_{i}} e^{sW_{y_{j}}^{T}f_{j}}},$$
(2)

where $f_i \in \mathbb{R}^N$ are l_2 -normalized outputs of the mapping $f, W \in \mathbb{R}^{N \times M}$ are l_2 -normalized weights of the linear layer transforming f_i to the space of logits, m and s are a margin between classes and a scale of features. Non-zero margin forces the loss not only to make vectors f_i closer to their prototypes $W_{y_i}^T$ in terms of the cosine distance, but also to create margins between different classes. That process makes the mapping f discriminative. The scale parameter s controls the degree of similarity between f_i and $W_{y_i}^T$ required to generate sharp distribution p_i . High value of s corresponds to the case, when the similarity between f_i and $W_{y_i}^T$ should be just slightly greater, than between f_i and $W_j^T, j \neq y_i$ to get close to one-hot distribution p_i .

Since AM-Softmax loss defines a strong global placement rule for vectors f on a high-dimensional hypersphere, it needs to be slightly relaxed to prevent overfitting. Authors of [53] evaluate several approaches to decrease the sharpness of the distribution p_i (2) on easy samples and simple subtraction of entropy from the softmax loss gives them best results. Taking that into account, we will define the AM-Softmaxbased identity loss as:

$$L_{id} = [L_{ASM} + \alpha \sum_{i} p_i \log p_i]_+, \tag{3}$$

where p_i are from (2).

B. Model architecture

As stated earlier, we use OSNet as a baseline CNN architecture for the person re-identification task. Like Res2Net, it provides a multi-scale residual block, but at the same time, OSBlock is lightweight. Compared to the standard residual block, OSBlock has larger theoretical receptive field. Hence, it can provide aggregation and processing of global context starting from shallow layers. It seems to be the major contributing factor that allows OSNet to outperform many ResNet-50 based approaches [26] without any sophisticated training tricks, requiring about 2.0 billions of the floating point operations while ResNet-50 requires 5.3 billions for the same input resolution 256×128 .

OSNet already has a well-balanced architecture, so there are only minor adjustments from our side:

- By default, OSNet uses a global average pooling operation to aggregate spatial features into a vector. We replace it with the global depthwise convolution [54]. It allows us to make aggregation of the final feature map more flexible since each channel and each spatial position has a learnable weight instead of uniform weights in case of the average pooling. Global depthwise convolution also slightly increases the capacity of the lightweight models without introducing noticeable overhead.
- It has been explored that InstanceNorms can boost the performance in cross-domain re-identification [51]. Following this practice, we insert InstanceNorms before the first convolution and after it (instead of BatchNorms) at least to decrease the color distribution shift.

AM-Softmax loss treats the normalized representation vectors f_i as points on the hypersphere $||f||_{l_2} = 1$. Such points can have both positive and negative-signed coordinates. To let the model produce the output vector with negative components too, we add PReLU activation layer instead of ReLU in the original OSNet. Also we use 256-dimensional output layer, while the original OSNet comes with a 512-dimensional one.



(a) Top10 images retrieved by OSNet-IAP 1.0x trained with the Softmax loss



(b) Top10 images retrieved by OSNet-IAP 1.0x trained with the AM-Softmax loss

Fig. 2. Retrieving results from the models trained with Softmax and AM-Softmax. Query images are on the left side. Incorrect matches are enclosed by red rectangles. The model trained with Softmax generates corrupted activations on all three query images (see Figure 1), that gives a lot of false matches containing the orange car. AM-Softmax-based model gives near-perfect Top-10 in the first two cases, but fails in the third one. All the images are taken from DukeMTMC-ReID, the models are trained on MSMS17-all

AM-Softmax generates more structured representation than Softmax, so we can learn a compact embedding space. As a bonus, low-dimensional embeddings lead to faster distance computation, averaging and any other operations performed on the extracted embeddings.

We refer to the modified OSNet architecture as OSNet-IAP.

IV. EXPERIMENTS

a) Datasets and cross-domain training issues: For training and evaluation we use 3 largest publicly available datasets: MSMT17 [12], Market1501 [23] and DukeMTMC-ReID [24], [25]. Their statistics are shown in the Table I. Among them, MSMT17 has drastically more identities and images. We are focused on large scale data, thus we use MSMT17-train as a core data subset for all of our experiments and add MSMT17-test, Market1501 or DukeMTMC-ReID depending on setup.

In single domain setup, better performance on training data, generally, means better performance on the test (given that we avoid overfitting). For the cross-domain scenario that's not always true. For instance, if the majority of identities presented in the training split wear shorts, we shouldn't expect great

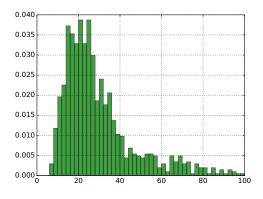


Fig. 3. Distribution of the amount of images per identity in MSMT17 dataset

performance on a test split where most people wear trousers, since we have a drastic appearance bias in these two datasets. In case of large-scale data this problem is not so severe, but the model can still capture less obvious dataset-specific details

TABLE II
CROSS-DOMAIN RESULTS OBTAINED BY OSNET-IAP IN DIFFERENT SETUPS

Model, train data	MSMT17-test		Market1501		DukeMTMC-ReID	
	Rank-1	mAP	Rank-1	mAP	Rank-1	mAP
OSNet-IAP 1.0x, MSMT17-train	77.97	48.66	69.27	40.27	64.00	42.16
OSNet-IAP 0.25x, MSMT17-all	-	-	72.09	42.14	62.97	41.86
OSNet-IAP 0.5x, MSMT17-all	-	-	77.49	48.98	70.92	50.87
OSNet-IAP 0.75x, MSMT17-all	-	-	79.78	52.49	73.83	53.85
OSNet-IAP 1.0x, MSMT17-all	-	-	82.66	55.70	74.91	56.6
OSNet-IAP 1.0x, MSMT17-all + DukeMTMC-ReID-all	-	-	83.52	58.02	-	-
OSNet-IAP 1.0x, MSMT17-all + Market1501-all	-	-	-	-	76.66	58.93
OSNet-IAP 1.0x, MSMT17-all + Private data	-	-	85.87	58.58	77.06	58.59

TABLE III

COMPARISON WITH THE CURRENT STATE-OF-THE-ART METHODS IN THE CROSS-DOMAIN RE-IDENTIFICATION

Method	Train data Market1501		t1501	DukeMTMC-ReID	
		Rank-1	mAP	Rank-1	mAP
ABD-Net [17] (single domain) ^a	MSMT17-train	50.15	25.95	48.7	29.9
CE-FAT [10]	MSMT17-train	52.80	25.40	50.90	31.30
ADIN [11]	MSMT17-train	59.10	30.30	60.70	39.10
CDB [6]	MSMT17-train	64.80	36.60	64.50	43.3
ADFL [55]	MSMT17-train	68.00	37.70	66.30	46.20
OSNet-IAP 1.0x (Ours)	MSMT17-train	69.27	40.27	64.00	42.16
OSNetx1.0-IBN [26]	MSMT17-all	66.50	37.20	67.40	45.60
MAR [36]	MSMT17-all+Market(U)/Duke(U)	67.70	40.00	67.10	48.00
OSNetx1.0-AIN [33]	MSMT17-all	71.10	52.70	70.10	43.30
PAUL [37]	MSMT17-all+Market(U)/Duke(U)	68.50	40.10	72.00	53.20
OSNet-IAP 0.75x (Ours)	MSMT17-all	79.78	52.49	73.83	53.85
OSNet-IAP 1.0x (Ours)	MSMT17-all	82.66	55.70	74.91	56.60

^aMeasured by us using the official model and evaluation script from https://github.com/TAMU-VITA/ABD-Net

TABLE IV Same Domain Performance of Cross-domain Methods on MSMT17

Method	Rank-1	mAP
ABD-Net [17] (single domain)	82.30	60.80
CE-FAT [10]	69.40	39.20
ADFL [55]	78.20	48.80
OSNet-IAP 1.0x (Ours)	77.97	48.66

or noise. In the cross-domain setup we have to make models slightly underfitted to provide higher performance on unseen data.

b) Training strategy: To avoid overfitting we use intensive data augmentations with a long training schedule. We train all models with AMSGrad optimizer [56] for 65 epochs. The initial learning rate is 0.0015. It's dropped by a factor of 10 twice: at the epochs 40 and 50. Values of the scale s = 0.3 and margin m = 0.35 are taken from the original paper [9] without changes. Regularization parameter α from (3) is set to 0.3, although, the model seems to be insensitive to this parameter in the range $\alpha \in [0.1, 0.5]$. Batch size is 64. Each batch is sampled from 16 randomly chosen identities, totally we have 4 images per identity in a batch. If one or several of the sampled identities have less than 4 images, additional identities are randomly picked to complete the batch. We found this sampling strategy to be effective in combination with the AM-Softmax loss. It allows us to partially alleviate imbalance in the amount of images

per identity (see Figure 3). Initial weights are taken from the original OSNet pre-trained on the ImageNet [57]. Also we use a kind of warm-up proposed in [26]: for the first 5 epochs the base network pre-trained on ImageNet is frozen and only the randomly initialized classifier and depthwise global convolution layers are trained. Data augmentation includes random color transformations (jittering in the HSV space, conversion to grayscale), spatial deformations (random rotation, horizontal flip, padding) and image distortion (random erase [58], drawing of random figures and grids). In case of training on MSMT17-train set we observed overfitting. To handle that we add Gaussian Continuous Dropout layers [59] with $\mu = 0.1$, $\sigma = 0.03$ after the convolutional branch of the each OSBlock. We don't use this regularization when training on larger sets.

Our training code is based on the Torchreid library [60] and available as a part of the OpenVINO[®] Training Extensions toolkit ².

A. Results in cross-domain person re-id

We evaluate the scalability of OSNet-IAP in data and model size dimensions (see Table II). Following the original OSNet, we use multiplier $\beta \in \{0.25, 0.5, 0.75, 1.0\}$ to control the amount of channels. OSNet-IAP reacts smoothly to varying β . The most dramatic performance drop occurs between $\beta = 0.5$ and $\beta = 0.25$.

²https://github.com/opencv/openvino_training_extensions/

TABLE V					
ABLATION STUDY ON MSMT17-ALL DATASET					

Model	Market1501		DukeMTMC-ReID		
	Rank-1	mAP	Rank-1	mAP	
OSNet 1x with Softmax	67.04	38.65	65.53	46.78	
+ Random flip & Color jitter	71.38	37.07	67.10	46.88	
+ AM-Softmax	74.70	46.47	69.52	49.60	
+ Depthwise pooling	75.18	46.55	70.38	50.16	
+ Instance Norms	75.53	46.96	70.92	50.91	
+ Uniform identity sampling	81.44	53.93	73.38	55.06	
+ Advanced augmentations	82.66	55.70	74.91	56.60	

TABLE VI Average Pairwise Cosine Distance between Centroids Corresponding to 200 Randomly Picked Identities from Different Datasets. Models are Trained on MSMT17-train

Dataset	OSNet-IAP 1.0x w/o AM-Softmax + Softmax	OSNet-IAP 1.0x
Market-1501	0.35	0.71
DukeMTMC-ReID	0.36	0.81
MSMT17-test	0.41	0.91

Evaluation subset of MSMT17 is 3x larger than the training one. Combining train and test subsets of MSMT17 gives OSNet-IAP additional 6% to rank-1 on Market1501 and almost 11% on DukeMTMC-ReID. OSNet-IAP 0.25x performs at the same level as OSNet-IAP 1.0x trained with 4x fewer amount of the data. Combining MSMT17-all with DukeMTMC-ReID brings a significant improvement on Market1501 as well as combining MSMT17-all and Market1501 gives a clear boost on DukeMTMC-ReID. We've also collected a private person re-identification dataset containing 216284 images of 7187 identities. The dataset is built from single-camera scenes and thus it is not so as representative as MSMT17. But, still, when we combine this data with MSMT17 we observe a clear boost on both DukeMTMC-ReID and Market1501 domains. This indicates that OSNet-IAP can further benefit from a more diverse dataset and we believe that increasing the amount of public carefully designed large-scale datasets will push the limits of cross-domain generalization in person re-identification task to a new level.

a) Comparison with the state-of-the-art: Recently, crossdomain methods demonstrated an impressive progress in zeroshot transfer. ADFL [55] incorporates attention mechanism into ResNet-50 and shows great results on Market1501 and DukeMTMC-ReID using only MSMT17-train as the source data. Even still, OSNet-IAP 1.0x slightly outperforms it in MSMT17-train→Market1501 setup (see Table III). SOTAlevel single domain model ABD-Net [17] demonstrates worse performance than any of the considered cross-domain methods, although using the same training data.

With larger training set, OSNet-IAP 1.0x significantly improves performance in both MSMT17-all→Market1501, MSMT17-all→DukeMTMC-ReID setups outperforming the original cross-domain variations of OSNet (IBN and AIN). At the same time, OSNet-IAP surpasses unsupervised domain adaptation approaches that use unlabeled target data and MSMT17 with labels as an auxiliary dataset (for pre-training or assigning soft labels, etc.).

Cross-domain model should perform equally well in all domains including the target one. SOTA-level cross-domain models demonstrate good performance on the target data, although their results are significantly lower than the highest score in the same domain setup (see Table IV). OSNet-IAP 1.0x shows better performance on target (MSMT17) domain than on unseen ones (Market1501 and DukeMTMC-ReID, see Table III), yielding the first place to ADFL. Thus, OSNet-IAP outperforms ADFL in MSMT17-train→Market1501, but yields in MSMT17-train→DukeMTMC-ReID and MSMT17train→MSMT17-test setups. Considering all of the above, OSNet-IAP tends to be underfitted on MSMT17-train (this leads to worse score on DukeMTMC-ReID, since it's somewhat similar to MSMT17) and more biased towards Market1501 than ADFL.

B. Ablation study

In this section we'll evaluate the contribution of each of the training tricks and architecture adjustments to the final cross-domain score of OSNet-IAP. We take OSNet 1x with Softmax without augmentations as a baseline, MSMT17-all as a source domain, Market1501 and DukeMTMC-ReID as target domains. Results are shown in Table V. Each component slightly increases the overall metric, but the most noticeable improvement is due to the AM-Softmax loss, basic augmentations (flip, color jitter) and sampling strategy. Color augmentation is a crucial step in the cross-domain training pipeline, since it allows us to mitigate the gap between color distributions of different domains. Instance Normalization of input data at shallow layers also helps in that. AM-Softmaxbased model noticeably benefits from the sampling of uniform number of images per identity in each batch. This technique allows to handle differences in the number of samples per identity in the training dataset: all identities have equal probability to appear in a batch instead of having a correlation with the number of samples representing an identity.

To prove the actual discriminative ability of AM-Softmaxguided features, we randomly picked sets of 200 wellrepresented identities that have 20 or more images from several datasets. Then we extracted normalized embeddings using OSNet-IAP 1.0x trained on MSMT17-train with and without AM-Softmax, computed centroids for each identity

TABLE VII

PERFORMANCE ON THE INTEL®CORETM17-6700K 4.00GHz CPU IN OPENVINOTMR3 2019 TOOLKIT. BATCH SIZE IS SET TO 1, INPUT RESOLUTION IS 256 × 128, INFERENCE PRECISION IS FP32

Model	GFLOPs	Parameters, M	FPS	Latency, ms
ResNet-50	5.30	23.50	74.51	13.42
OSNet 1.0x	1.99	2.05	162.90	6.13
OSNet-IAP 1.0x	1.99	2.12	157.64	6.34
OSNet-IAP 0.75x	1.17	1.24	250.65	3.99
OSNet-IAP 0.5x	0.56	0.60	441.64	1.26
OSNet-IAP 0.25x	0.17	0.18	911.93	1.09

and estimated average pairwise cosine distance between the obtained centroids. Results of this experiment are presented in the Table VI. AM-Softmax generates wide distance margins between centroids, corresponding to different identities, even on unseen domains (Market1501 and DukeMTMC-ReID). On the contrary, softmax-based model creates narrow distance margins between centroids, even on the data from the source domain (MSMT17-test). For all the evaluated models the average inter-centroid distance on the source domain is greater than on unseen ones. Thus, the average pairwise distance between centroids could be considered as a similarity measure between domains. Model fitted to the MSMT17 distribution splits different identities from DukeMTMC-ReID better than ones from Market1501. This fact proves that MSMT17 is more similar with DukeMTMC-ReID than with Market1501.

Training with AM-Sofrmax also leads to better discrimination between background and foreground without introducing any explicit attention mechanism (see quantitative analysis on the Figure 1 and Figure 2).

C. Performance evaluation on CPU

Performance is a crucial point for practical re-identification models. Modern multi-camera multi-target person tracking (MCMT) approaches use tracking-by-detection and hierarchical feature clustering paradigms that compute re-identification features for each detected person in multiple video streams [61], [62]. Fast and accurate re-id model in combination with real-time detector would allow to achieve close to real-time performance in MCMT. In this work we provide a number of models demonstrating a trade-off between cross-domain re-identification accuracy and performance on CPU. Table VII shows the performance numbers. Any approach based on ResNet-50 is slower than OSNet-IAP 1.0x by a factor of two. Our top-performing model OSNet-IAP 1.0x is slightly slower than the original OSNet 1.0x because of the adaptive pooling and Instance Normalization. The inference of our lightest model OSNet-IAP 0.25x takes only 1ms. That allows processing about 30 persons in real time while outperforming much heavier approaches OSNetx1.0-IBN [26] and MAR [36] on Market1501 (see Table III).

V. CONCLUSION

In this work we showcased the effectiveness of the metriclearning approach in the cross domain person re-identification task. We proposed to use the margin-based loss to extract discriminative features and showed that this approach substantially improves cross-domain generalization. Also, we utilized a number of training techniques and architecture adjustments to further boost our results to the state-of-the-art level while maintaining compact size of our model. Extensive experiments validated the effectiveness of the proposed method as well as each training component individually. We proved the realtime performance of our approach and compared it against widespread ResNet-50-based solution by benchmarking on CPU.

REFERENCES

- A. Krizhevsky, I. Sutskever, and G. E. Hinton, "Imagenet classification with deep convolutional neural networks," in *Advances in Neural Information Processing Systems* 25, F. Pereira, C. J. C. Burges, L. Bottou, and K. Q. Weinberger, Eds. Curran Associates, Inc., 2012, pp. 1097–1105. [Online]. Available: http://papers.nips.cc/paper/ 4824-imagenet-classification-with-deep-convolutional-neural-networks. pdf
- [2] R. B. Girshick, J. Donahue, T. Darrell, and J. Malik, "Rich feature hierarchies for accurate object detection and semantic segmentation," 2014 IEEE Conference on Computer Vision and Pattern Recognition, pp. 580–587, 2013.
- [3] E. Shelhamer, J. Long, and T. Darrell, "Fully convolutional networks for semantic segmentation," *IEEE Transactions on Pattern Analysis and Machine Intelligence*, vol. 39, pp. 640–651, 2014.
- [4] F. Schroff, D. Kalenichenko, and J. Philbin, "Facenet: A unified embedding for face recognition and clustering," in 2015 IEEE Conference on Computer Vision and Pattern Recognition (CVPR), June 2015, pp. 815–823.
- [5] W. Li, R. Zhao, T. Xiao, and X. Wang, "Deepreid: Deep filter pairing neural network for person re-identification," in 2014 IEEE Conference on Computer Vision and Pattern Recognition, June 2014, pp. 152–159.
- [6] D. Kumar, P. Siva, P. Marchwica, and A. Wong, "Fairest of them all: Establishing a strong baseline for cross-domain person reid," 07 2019.
- [7] Y. Luo, L. Zheng, G. Tao, J.-q. Yu, and Y. Yang, 'Taking a closer look at domain shift: Category-level adversaries for semantics consistent domain adaptation," pp. 2502–2511, 06 2019.
- [8] J. Deng, J. Guo, X. Niannan, and S. Zafeiriou, "Arcface: Additive angular margin loss for deep face recognition," in CVPR, 2019.
- [9] F. Wang, J. Cheng, W. Liu, and H. Liu, "Additive margin softmax for face verification," *IEEE Signal Processing Letters*, vol. 25, pp. 926–930, 2018.
- [10] Y. Yuan, W. Chen, Y. Yang, and Z. Wang, "In defense of the triplet loss again: Learning robust person re-identification with fast approximated triplet loss and label distillation," in CVPR, 2019.
- [11] Y. Yuan, W. Chen, T. Chen, Y. Yang, Z. Ren, Z. Wang, and G. Hua, "Calibrated domain-invariant learning for highly generalizable large scale re-identification," 2019.
- [12] L. Wei, S. Zhang, W. Gao, and Q. Tian, "Person transfer gan to bridge domain gap for person re-identification," in 2018 IEEE/CVF Conference on Computer Vision and Pattern Recognition, June 2018, pp. 79–88.
- [13] Y. Guo, L. Zhang, Y. Hu, X. He, and J. Gao, "Ms-celeb-1m: A dataset and benchmark for large-scale face recognition," in ECCV, 2016.
- [14] K. He, X. Zhang, S. Ren, and J. Sun, "Deep residual learning for image recognition," in 2016 IEEE Conference on Computer Vision and Pattern Recognition (CVPR), June 2016, pp. 770–778.

- [15] Y. Fu, Y. Wei, Y. Zhou, H. Shi, G. Huang, X. Wang, Z. Yao, and T. Huang, "Horizontal pyramid matching for person re-identification," *Proceedings of the AAAI Conference on Artificial Intelligence*, vol. 33, 04 2018.
- [16] G. Wang, Y. Yuan, X. Chen, J. Li, and X. Zhou, "Learning discriminative features with multiple granularities for person re-identification," in *Proceedings of the 26th ACM International Conference on Multimedia*. New York, NY, USA: Association for Computing Machinery, 2018, pp. 274–282. [Online]. Available: https://doi.org/10.1145/3240508.3240552
- [17] T. Chen, S. Ding, J. Xie, Y. Yuan, W. Chen, Y. Yang, Z. Ren, and Z. Wang, "Abd-net: Attentive but diverse person re-identification," 2019.
- [18] W. Liu, Y. Wen, Z. Yu, and M. Yang, "Large-margin softmax loss for convolutional neural networks," in *Proceedings of the 33rd International Conference on International Conference on Machine Learning - Volume* 48, ser. ICML 16. JMLR.org, 2016, pp. 507–516.
- [19] Y. Wen, K. Zhang, Z. Li, and Y. Qiao, "A discriminative feature learning approach for deep face recognition," *LNCS*, vol. 9911, pp. 499–515, 10 2016.
- [20] D. Gray, S. Brennan, and H. Tao, "Evaluating appearance models for recognition, reacquisition, and tracking," 2007.
- [21] C. C. Loy, T. Xiang, and S. Gong, "Multi-camera activity correlation analysis," 2009 IEEE Conference on Computer Vision and Pattern Recognition, pp. 1988–1995, 2009.
- [22] W. Li, R. Zhao, and X. Wang, "Human reidentification with transferred metric learning," in *Computer Vision – ACCV 2012*, K. M. Lee, Y. Matsushita, J. M. Rehg, and Z. Hu, Eds. Berlin, Heidelberg: Springer Berlin Heidelberg, 2013, pp. 31–44.
- [23] L. Zheng, L. Shen, L. Tian, S. Wang, J. Wang, and Q. Tian, "Scalable person re-identification: A benchmark," in 2015 IEEE International Conference on Computer Vision (ICCV), Dec 2015, pp. 1116–1124.
- [24] E. Ristani, F. Solera, R. Zou, R. Cucchiara, and C. Tomasi, "Performance measures and a data set for multi-target, multi-camera tracking," in *European Conference on Computer Vision workshop on Benchmarking Multi-Target Tracking*, 2016.
- [25] Z. Zheng, L. Zheng, and Y. Yang, "Unlabeled samples generated by gan improve the person re-identification baseline in vitro," 2017 IEEE International Conference on Computer Vision (ICCV), pp. 3774–3782, 2017.
- [26] K. Zhou, Y. Yang, A. Cavallaro, and T. Xiang, "Omni-scale feature learning for person re-identification," in *ICCV*, 2019.
- [27] E. Izutov, "Fast and accurate person re-identification with rmnet," 2018.
 [28] A. Howard, M. Zhu, B. Chen, D. Kalenichenko, W. Wang, T. Weyand, M. Andreetto, and H. Adam, "Mobilenets: Efficient convolutional neural networks for mobile vision applications," 04 2017.
- [29] F. Iandola, M. Moskewicz, K. Ashraf, S. Han, W. Dally, and K. Keutzer, "Squeezenet: Alexnet-level accuracy with 50x fewer parameters and textless1mb model size," 02 2016.
- [30] S. Gao, M.-M. Cheng, K. Zhao, X.-Y. Zhang, M.-H. Yang, and P. Torr, "Res2net: A new multi-scale backbone architecture," *IEEE Transactions* on Pattern Analysis and Machine Intelligence, vol. PP, pp. 1–1, 08 2019.
- [31] M. Sandler, A. Howard, M. Zhu, A. Zhmoginov, and L.-C. Chen, "Mobilenetv2: Inverted residuals and linear bottlenecks," 06 2018, pp. 4510–4520.
- [32] J. Hu, L. Shen, S. Albanie, G. Sun, and E. Wu, "Squeeze-and-excitation networks," 2017.
- [33] K. Zhou, Y. Yang, A. Cavallaro, and T. Xiang, "Learning generalisable omni-scale representations for person re-identification," arXiv preprint arXiv:1910.06827, 2019.
- [34] D. Ulyanov, A. Vedaldi, and V. Lempitsky, "Instance normalization: The missing ingredient for fast stylization," 2016.
- [35] X. Dong and Y. Yang, "Searching for a robust neural architecture in four gpu hours," 2019 IEEE/CVF Conference on Computer Vision and Pattern Recognition (CVPR), pp. 1761–1770, 2019.
 [36] H.-X. Yu, W.-S. Zheng, A. Wu, X. Guo, S. Gong, and J.-H. Lai,
- [36] H.-X. Yu, W.-S. Zheng, A. Wu, X. Guo, S. Gong, and J.-H. Lai, "Unsupervised person re-identification by soft multilabel learning," 2019 IEEE/CVF Conference on Computer Vision and Pattern Recognition (CVPR), pp. 2143–2152, 2019.
- [37] Q. Yang, H.-X. Yu, A. Wu, and W.-S. Zheng, "Patch-based discriminative feature learning for unsupervised person re-identification," 2019 IEEE/CVF Conference on Computer Vision and Pattern Recognition (CVPR), pp. 3628–3637, 2019.

- [38] L. Zheng, H. Zhang, S. Sun, M. Chandraker, and Q. Tian, "Person reidentification in the wild," arXiv preprint arXiv:1604.02531, 2016.
- [39] T. Xiao, H. Li, W. Ouyang, and X. Wang, "Learning deep feature representations with domain guided dropout for person re-identification," 2016 IEEE Conference on Computer Vision and Pattern Recognition (CVPR), pp. 1249–1258, 2016.
- [40] X. Fan, W. Jiang, H. Luo, and M. Fei, "Spherereid: Deep hypersphere manifold embedding for person re-identification," *Journal of Visual Communication and Image Representation*, vol. 60, pp. 51 – 58, 2019. [Online]. Available: http://www.sciencedirect.com/science/article/ pii/S1047320319300100
- [41] C. Luo, Y. Chen, N. Wang, and Z. Zhang, "Spectral feature transformation for person re-identification," *ArXiv*, vol. abs/1811.11405, 2018.
- [42] A. Hermans, L. Beyer, and B. Leibe, "In defense of the triplet loss for person re-identification," ArXiv, vol. abs/1703.07737, 2017.
- [43] H. Luo, Y. Gu, X. Liao, S. Lai, and W. Jiang, "Bag of tricks and a strong baseline for deep person re-identification," in *CVPR Workshops*, 2019.
- [44] Z. Zhong, L. Zheng, S. Li, and Y. Yang, "Generalizing a person retrieval model hetero- and homogeneously," in ECCV, 2018.
- [45] W. Deng, L. Zheng, Q. Ye, G. Kang, Y. Yang, and J. Jiao, "Imageimage domain adaptation with preserved self-similarity and domaindissimilarity for person re-identification," 2017.
- [46] H. Huang, W. Yang, X. Chen, X. Zhao, K. Huang, J. Lin, G. Huang, and D. Du, "Eanet: Enhancing alignment for cross-domain person reidentification," *ArXiv*, vol. abs/1812.11369, 2018.
- [47] Y. Fu, Y. Wei, G. Wang, X. Zhou, H. Shi, and T. S. Huang, "Selfsimilarity grouping: A simple unsupervised cross domain adaptation approach for person re-identification," *ArXiv*, vol. abs/1811.10144, 2018.
- [48] H.-X. Yu, A. Wu, and W.-S. Zheng, "Cross-view asymmetric metric learning for unsupervised person re-identification," 2017.
- [49] H. Fan, L. Zheng, and Y. Yang, "Unsupervised person re-identification: Clustering and fine-tuning," *TOMM*, vol. 14, pp. 83:1–83:18, 2017.
- [50] M. Ye, J. Shen, G. Lin, T. Xiang, L. Shao, and S. C. H. Hoi, "Deep learning for person re-identification: A survey and outlook," 2020.
- [51] J. Jia, Q. Ruan, and T. M. Hospedales, "Frustratingly easy person re-identification: Generalizing person re-id in practice," *ArXiv*, vol. abs/1905.03422, 2019.
- [52] W. Liu, Y. Wen, Z. Yu, M. Li, B. Raj, and L. Song, "Sphereface: Deep hypersphere embedding for face recognition," 2017 IEEE Conference on Computer Vision and Pattern Recognition (CVPR), pp. 6738–6746, 2017.
- [53] G. Adaimi, S. Kreiss, and A. Alahi, "Rethinking person re-identification with confidence," *ArXiv*, vol. abs/1906.04692, 2019.
- [54] S. Chen, Y. P. Liu, X. Gao, and Z. Han, "Mobilefacenets: Efficient cnns for accurate real-time face verification on mobile devices," in *CCBR*, 2018.
- [55] H. Liu, J. Cheng, S. Wang, and W. Wang, "Attention: A big surprise for cross-domain person re-identification," *ArXiv*, vol. abs/1905.12830, 2019.
- [56] S. J. Reddi, S. Kale, and S. Kumar, "On the convergence of adam and beyond," ArXiv, vol. abs/1904.09237, 2018.
- [57] J. Deng, W. Dong, R. Socher, L.-J. Li, K. Li, and L. Fei-Fei, "ImageNet: A Large-Scale Hierarchical Image Database," in *CVPR09*, 2009.
- [58] Z. Zhong, L. Zheng, G. Kang, S. Li, and Y. Yang, "Random erasing data augmentation," in *Proceedings of the AAAI Conference on Artificial Intelligence (AAAI)*, 2020.
- [59] X. Shen, X. Tian, T. Liu, F. Xu, and D. Tao, "Continuous dropout," *IEEE Transactions on Neural Networks and Learning Systems*, vol. 29, no. 9, pp. 3926–3937, Sep. 2018.
- [60] K. Zhou and T. Xiang, "Torchreid: A library for deep learning person re-identification in pytorch," arXiv preprint arXiv:1910.10093, 2019.
- [61] Z. Zhang, J. Wu, X. Zhang, and C. Zhang, "Multi-target, multi-camera tracking by hierarchical clustering: Recent progress on dukemtmc project," 2017.
- [62] P. Li, J. Zhang, Z. Zhu, Y. Li, L. Jiang, and G. Huang, "State-aware reidentification feature for multi-target multi-camera tracking," in *CVPR Workshops*, 2019.