Refinements in Motion and Appearance for Online Multi-Object Tracking

Piao Huang¹, Shoudong Han^{1(⊠)}, Jun Zhao², Donghaisheng Liu¹, HongweiWang¹, En Yu¹, and Alex ChiChung Kot²

National Key Laboratory of Science and Technology on Multi-spectral Information Processing, School of Artificial Intelligence and Automation, Huazhong University of Science and Technology,Wuhan,430074,China ² Nanyang Technological University

{huangpiao,shoudonghan,donghaisheng,hongweiwang,yuen}@hust.edu.cn, {junzhao,eackot}@ntu.edu.sg

Abstract. Modern multi-object tracking (MOT) system usually involves separated modules, such as motion model for location and appearance model for data association. However, the compatible problems within both motion and appearance models are always ignored. In this paper, a general architecture named as MIF is presented by seamlessly blending the Motion integration, three-dimensional (3D) Integral image and adaptive appearance feature Fusion. Since the uncertain pedestrian and camera motions are usually handled separately, the integrated motion model is designed using our defined intension of camera motion. Specifically, a 3D integral image based spatial blocking method is presented to efficiently cut useless connections between trajectories and candidates with spatial constraints. Then the appearance model and visibility prediction are jointly built. Considering scale, pose and visibility, the appearance features are adaptively fused to overcome the feature misalignment problem. Our MIF based tracker (MIFT) achieves the state-of-the-art accuracy with 60.1 MOTA on both MOT16&17 challenges.

Keywords: Multi-Object Tracking; Motion Integration; 3D Integral Image; Feature Fusion

1 Introduction

Multi-object tracking (MOT) plays a crucial role in scene understanding tasks for video analysis. It aims to estimate trajectories of objects and associate them with the given detection results in either online or offline batch way. With recent progress on object detection task, the tracking-by-detection strategy becomes the preferred paradigm to solve the problem of tracking multiple objects. However, despite the advantages of the dependence on detection, it also becomes a major limitation in complex scenes due to the quality of detections.

With the tracking-by-detection paradigm, the tracking task is usually divided into several separate parts, such as motion model, feature extraction, data association. In this paper, we explore the refinements in motion and appearance for online multi-object tracking. The motion model is used to tackle the estimation of pedestrian motion and camera motion, which can be useful for data association. Moreover, the predicted positions by motion models can also be regarded as the trajectories when there exists missed detections. However, the pedestrian motion models and camera motion models are always used separately [27] or simply combined with each other, the objects' motion states cannot be estimated precisely. To build a motion integration model with high robustness, we explore the relation between non-rigid and rigid motion and integrate them together.

Besides, considering the useless connections between trajectories and candidates, the spatial constrains are applied to each trajectory by 3D integral image during the data association stage. Thus all the detections will be transferred into a feature map in one-hot encoding style (See Section 3.2). Hence, detections within the target region of each tracking position will be obtained integrally in constant time complexity, which can significantly decrease the time costs of data association.

Due to the intra-category occlusions and unreliable detections, the extracted features are usually affected by the foreground objects, which are not the targets in the boxes. Each trajectory contains various historical features in different scale, pose and quality, which raises feature misalignments. To resolve this problem, an occlusion aware appearance model is designed to better extract the features of objects with scale invariance and visibility estimations. Considering the misalignments of features, the differences between trajectories' historical features and each coming detection are measured in terms of occlusion (visibility), scale, pose and time gap. Thus the historical features are adaptively fused.

The contributions of our work are summarized as follows:

- We propose a general architecture (MIF) that can be applied to both of the multi-object tracking and detection tasks with the-state-of-art performance on all MOT benchmarks.
- We integrate the pedestrian and camera motions to overcome their interaction effects using our proposed motion intension metric.
- We apply spatial constraints to reduce the time costs of data association by 3D integral image.
- We design an occlusion aware appearance model and adaptive appearance feature fusion mechanism to handle the misalignments between trajectories and detections.

Our code will be released upon acceptance of the paper.

2 Related Work

Recent related studies on MOT can be categorized as follows:

Motion models for trajectory prediction. The motions in video sequences can be summarized as non-rigid motion(pedestrians) and rigid motion(camera pose). The non-rigid motion is commonly described by constant velocity model [9]. In [29], trajectories are smoothed by Gaussian Distribution based on observation. Recently the Kalman Filter tends to be more accepted using the provided detections as observations [4,27]. Moreover, the social force models are applied due to complex pedestrian motion in crowded scenarios [19]. As for the rigid motion caused by camera pose variances, researchers have studied in two directions. One is 3D information based methods, such as Ego-motion [26] and SFM [9]. The other one is based on affine transformation [2]. Besides, the conditional probability model with recurrent neural network [13] was also proposed to predict the target's position and shape in the next frame. Moreover, the single object tracking(SOT) based methods [11,15,33] were gradually adopted to search targets directly.

Appearance feature extraction and selection. The identification of target objects and misalignments between trajectories and candidates are the key aspects of appearance feature model. The identification task is commonly regarded as a person re-identification problem [27]. Due to the affects of background objects and occlusions, the extracted features are usually noisy. To tackle the problem, some spatial attention based methods are adopted to focus on foreground targets [7]. As for the various historical features in each trajectory, the misalignments are also needed to be handled by feature selection and fusion tasks. The most direct way is to compare each historical feature with every coming candidate [27]. However, this kind of method will cost much time with little effects on misalignment problems. To handle this problem, [15] proposes a quality evaluation model for appearance to select the most representative feature within every time window. In addition, [31] explores the temporal dynamic to predict appearance features using the Hidden Markov Model. Recently, the appearance and motion features are also studied to be fused in an end-to-end way, such as the combination of appearance feature with single object tracker (SOT) [11] and the joint learning of appearance and location features [26].

3 Proposed Method

In this work, we propose a general architecture MIF for multi-object tracking. It can also be extended to the detection task. Our framework (See Fig.1) contains **M**otion integration considering non-rigid motion (pedestrian motion) and rigid motion (camera motion), the spatial blocking using the 3D Integral image and adaptive appearance feature **F**usion for pose alignment between detections and tracks. Besides, the spatial blocking module aims to apply spatial constraints to each tracked boxes, which is very time saving for both metric computation and graph construction.

We use Tracktor [2] as our baseline tracker, which treats tracking predictions and the provided detections as self-defined proposals to replace the region proposal network. Then proposals are passed to ROI Pooling block for regression and classification.

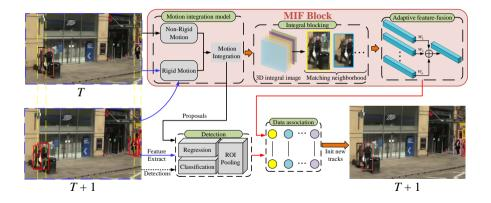


Fig. 1. Illustration of the MIF architecture with an regression based tracker. For a given frame T, the integrated motions are applied to predict each track's positions in frame T+1 considering camera pose variances. Second, each track object will be constrained to a local searching region using 3D integral image and the trajectories' historical features are adaptively weighted for different detections. After the regression and classification of tracked boxes, new detections will be associated with the trajectories.

3.1 Motion Integration

In some cases, the IOU (intersection-over-union) based data association can outperform many general methods. This becomes possible due to the high quality detections and high frame rates. However, if there exists large pedestrian motion, camera motion or low frame rates, we must take them into consideration. As for camera motion, the pixel correspondence among sequential frames can be established by epipolar geometry (Ego Motion) constraints or affine transformation. With the assumption that the targets have slow motion and static shape, targets' states can be formulated as an optimization problem [26] with Ego motion, where F is the fundamental matrix, and x denotes the coordinates of target bounding boxes.

$$f(x_{i,t+1}) = \sum_{i=1}^{4} \left\| x_{i,t+1}^T F x_{i,t} \right\|^2 + \left\| (x_{3,t+1} - x_{1,t+1}) - (x_{3,t} - x_{1,t}) \right\|_2^2 \quad (1)$$

In this method, the fundamental matrix needs to be estimated by feature matching without camera information. But feature points usually rely on the regions that contain lots of gradient information, which are also seriously interfered by human parts. As a consequence, the predicted targets' states will not be reliable. Here we study in combining rigid motion and non-rigid motion tightly using Enhanced Correlation Coefficient Maximization (ECC) and Kalman Filter.

Considering the space consistency, the pedestrian motion model needs to be processed before the camera motion model. In details, each target's position needs to be predicted by Kalman Filter firstly and aligned by the ECC model, which is named as Kalman+ECC. Besides, we have applied the fading memory to Kalman Filter to focus more on recent motions due to the uncertainty caused by camera motion and non-uniform motion states. Thus the Kalman+ECC motion model can be established as below:

$$\begin{cases} s_{t+1} = warp\left(Fs_t\right)\\ P_{t+1} = \alpha F P_t F^T + Q \end{cases}$$
(2)

Where α denotes the fading memory coefficient, Q denotes the process covariance, s and P denote the predicted states and prior covariance of Kalman Filter, warp denotes the ECC model.

However, the independent motion processing of Kalman+ECC solution will raise compatible problem. Thus we mix the camera motion and pedestrian motion together by using the affine matrix to adjust the integrated motion model. In this way, the integrated motion model can adapt to various motion scenes without pre-defined parameters. First, we define the intension of camera motion as Eq.3.

$$Ic = 1 - \frac{\boldsymbol{W} \times \boldsymbol{R}}{\|\boldsymbol{W}\|_2 \times \|\boldsymbol{R}\|_2}, R = [I; O]$$
(3)

Where the Ic denotes the intension of camera motion. W denotes the vectorization of the affine matrix. The R means the the affine matrix of static frames. I is the identity matrix and O is the all-zero matrix.

With the intension defined above, we can adjust the Kalman Filter by changing the state transition matrix:

$$\begin{cases} s_{t+1} = warp\left(F_c s_t\right)\\ P_{t+1} = \alpha F_c P_t F_c^T + Q \end{cases}, F_c = \begin{bmatrix} I \left(dt + Ic\right) I\\ O & I \end{bmatrix}$$
(4)

Where the F_c denotes the adjusted state-transition matrix and the dt means the original time step of Kalman Filter.

3.2 Spatial Blocking via 3D Integral Image

The time complexity of calculating cost matrix between track bounding boxes and candidates is commonly $O(n^2)$. To assign each track bounding box with detections nearby, we transfer the detections into mask-based one-hot encoding descriptors (See Fig.2). This feature representation can be computed very rapidly using 3D integral image.

After getting the $M \times N$ cells of feature map, each cell contains the candidates' position information with D-dim vector. The 3D integral image at location m, n contains the sum of candidates from (0, 0) to (m, n) in feature map, including:

$$I(m,n) = \sum_{m' \le m, n' \le n} f(m',n')$$
(5)

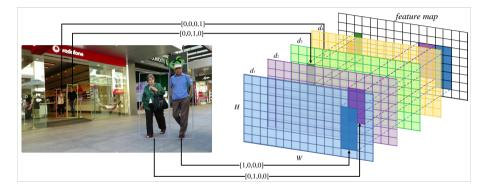


Fig. 2. Illustration of feature mapping. The input image of $W \times H$ is divided into $M \times N$ cells to reduce space complexity. Thus each cell has the size of $\frac{W}{M} \times \frac{H}{N}$. Then each detection bounding box d_i will be mapped into corresponding regions in the graph. Every cell contains a D-dim vector which uses one-hot encoding style, where the D denotes the number of detections in this frame. For example, $[1 \ 0 \ 0 \ 0]$ in cell(m, n) represents that this cell overlaps with the first detection box.

Where I(m,n) is the 3D integral image and f(m',n') is the feature map. We can simplify the process by dynamic programming:

$$I(m,n) = I(m,n-1) + I(m-1,n) - I(m-1,n-1) + f(m,n)$$
(6)

For each coming trajectory's bounding box $[x_1, x_2, y_1, y_2]$, a spatial blocking region which contains several cells will be assigned. Using the 3D integral image, we can directly get the candidate lists of each spatial blocking region with constant complexity.

$$I(x_1:x_2,y_1:y_2) = I(x_2,y_2) + I(x_1-1,y_1-1) - I(x_1-1,y_2) - I(x_2,y_1-1)$$
(7)

Although the time complexity of data association is still $\mathcal{O}(mn)$. m and n denote the number of detections and trajectories. Most of the operations are assignment, addition and subtraction. Thus the time costs of this stage is actually reduced. Besides, it also requires space to save the 3D integral image, thus the space complexity is increased from $\mathcal{O}(1)$ to $\mathcal{O}(n)$.

3.3 Adaptive Appearance Feature Fusion

Considering the occlusion, different pose and scale of pedestrian, we propose a pose and occlusion aware adaptive appearance feature fusion model. This model consists of two aspects, including occlusion aware appearance model as shown in Fig. 3 and adaptive feature fusion as shown in Fig. 4.

Resolution-invariant representation [21] has been proposed to address the scale and resolution misalignments in the field of person re-identification. Thus

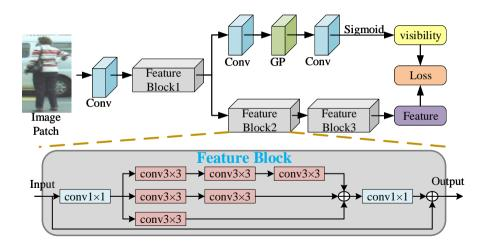


Fig. 3. Architecture of our proposed occlusion aware appearance model. The appearance branch contains three feature blocks, which are formed as multi-scale residual inception blocks. The visibility prediction branch is performed after the first feature block of appearance branch.

we proposed a light-weight feature block which is formed as a multi-scale residual inception block using cascade convolution to obtain different scales of receptive fields.

$$L_{a} = \frac{1}{N} \sum_{i=1}^{N} y_{i}^{*} log\left(y_{i}\right) + (1 - y_{i}^{*}) log\left(1 - y_{i}\right)$$
(8)

The cross-entropy loss for the appearance model is defined as Eq. 8. In contrast, inspired by the position sensitive mask [7], we trained the visibility prediction branch combined with the appearance model. However, most objects are totally visible, which brings an imbalanced problem. The multi-task loss is designed by adding a coefficient ϕ to leverage the imbalance between different visibility of objects.

$$Loss = L_a + \frac{\phi}{N} \sum_{i=1}^{N} (v_i - v_i^*)^2$$
(9)

With the appearance features, the similarity measurement between trajectories and candidates can be simply performed as a feature selection or feature fusion question except for those aggregate end-to-end frameworks. However, feature selection carries great misalignment risks. Thus we propose an adaptive feature fusion model combined with visibility, scale, aspect and time information. As for the differences between a candidate's feature with one trajectory's historical features in those four aspects, we simply use min-max normalization to uniform the dimensions. Also, those four aspects are weighted to sum up to

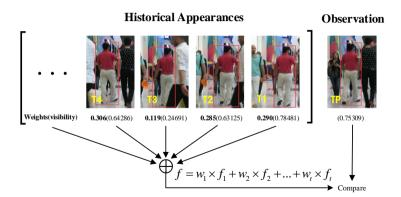


Fig. 4. Illustration of adaptive feature fusion algorithm. Each historical appearance in the trajectory will be automatic weighted as the bold texts show. Besides, the visibility of each appearance is also shown within brackets.

get the total distance as shown on Fig. 4.

$$d = \lambda_1 d_{scale} + \lambda_2 d_{aspect} + \lambda_3 d_{visibility} + \lambda_4 d_{time} \tag{10}$$

The weight coefficients of each trajectory's historical features can be calculated as:

$$weights_i = \frac{\exp\left(-d_i\right)}{\sum_j \exp\left(-d_j\right)} \tag{11}$$

3.4 MIF based Tracker

Combined with the proposed MIF method mentioned above, we can easily extend it to track multiple objects with an existing tracker. Here we use Mahalanobis distance to evaluate motion distance with the covariances of Kalman Filter.

$$d_m = (det - track)^T S^{-1} (det - track)$$
(12)

Where the S denotes the system uncertainty of Kalman Filter. Then the appearance distances are computed by normalized cosine metric. Actually, the motion distance is more suitable for the short-term association and appearance distance is more likely used for long-term association. Thus we proposed a balanced way to integrate both of them.

$$w = miss_rate^{time_gap}$$

$$d = wd_m + (1 - w) d_a$$
(13)

Where $time_gap$ denotes the time length since the trajectories get lost. With the inactive trajectory's length increasing, the preserved position will be unreliable. Thus the appearance feature will be adopted for compensation and the weights of appearance cost will be increased along with the $time_gap$.

Algorithm 1: MIF based tracking algorithm

Input: Video sequences $\mathcal{I} = \{\mathcal{I}_1, \mathcal{I}_2, \cdots, \mathcal{I}_T\}$ and provided detections $\mathcal{D} = \{D_1, D_2, \cdots, D_T\}.$ **Output:** Trajectories \mathcal{T} $\mathcal{T} \leftarrow \phi$: \mathcal{L}_k : Lost length of \mathcal{T}_k : \mathcal{F}_k : Appearance Feature of \mathcal{T}_k : for $t = 1, \cdots, T$ do Extract features of I_t ; Apply Integrated motions to \mathcal{T}_k referring to Eq. 4; $B_t, S_t \leftarrow Regress_and_Classify \{D_t, \mathcal{T}_k\};$ $\mathcal{B} \leftarrow NMS([B_t, D_t], thresh);$ Build 3D integral image with \mathcal{B} as in Section 3.2; Extract appearance features of each \mathcal{B} : for $\mathcal{T}_k \in \mathcal{T}$ do $b \leftarrow SpatialBlock(B, \mathcal{T}_k);$ $F_k \leftarrow AdaptiveWeightedFeatures(b, \mathcal{T}_k);$ $Cost \leftarrow GetCost(b, F_k, \mathcal{T}_k)$ by Eq. 13; Associate the \mathcal{B} with \mathcal{T} using *Cost*; for $\mathcal{T}_k \in \mathcal{T}$ do if Assigned with B_i then $\mathcal{T}_k \leftarrow B_i;$ $\mathcal{F}_k \leftarrow \mathcal{F}_k + F_i;$ $\mathcal{L}_k = 0;$ else if $\mathcal{L}_k > time \ qap \ then$ $| \mathcal{T} = \mathcal{T} - \mathcal{T}_k;$ else $\mid \mathcal{L}_k + +;$ $\mathcal{T} \leftarrow \mathcal{T} + \{\mathcal{B} - \mathcal{T}_k\};$ Delete the inactive trajectories.

4 Experiments

4.1 Experiment Setup

Experiments are conducted on the widely used multi-object tracking benchmark MOTChallenge³. This benchmark consists of several challenging pedestrian tracking and detection sequences with frequent occlusion and crowded scenes, which vary in the angle of camera views, objects scales and frame rates. Our MIF based tracker has been evaluated on three separate challenge, named 2D MOT2015 [18], MOT16 and MOT17 [22]. In addition, both of the MOT16 and MOT17 contain the same 7 train sequences and 7 test sequences. The difference is that the MOT17 benchmark provides three different public detections

³ https://motchallenge.net/



Fig. 5. Visualization of tracking results of MOT17 test sets with MIFT using SDP detector.

(DPM [14], Faster R-CNN [23], SDP [30]) with increasing performance, but the MOT16 benchmark only provides the DPM one. The 2D MOT2015 benchmark also provides ACF [12] detections for 22 sequences.

Evaluation Metric. Evaluation is carried out according to the widely accepted CLEAR MOT metrics [3], including accuracy of the multiple object tracking (MOTA), the number of ID Switches (ID Sw.), the total number of false positive (FP) and false negative (FN) et al. Among this metrics, the MOTA and ID Sw. can quantify the main two aspects as object coverage and identify.

Implementation Details. The proposed approach is implemented in Pytorch and runs on a desktop with a CPU of 10 cores@2.2GHz and two RTX2080Ti GPUs. The fading memory and time step of Kalman Filter are set to 1.2 and 0.15. To leverage the efficiency and accuracy, the 3D integral image are divided into 16×8 blocks. As for the appearance model, the network is trained for 150 epochs with the learning rate of 3e-3 and the batch size is 64. The input image patch size for the appearance model is 64×256 and the dimensions of feature is 512. Due to variable number of targets, the feature extraction stage will cost much time. Experiments show that with the batchsize increasing, the speed of feature extraction grows linearly at first. Then it tends to be stable. Thus, all of the targets' features will be extracted with a fixed batchsize (26) whether the

				our proposed a	daptive v	way.	
Method	MOTA↑	IDF1↑	ID Sw. \downarrow				
Ego	53.31	44.22	1829	Method	MOTA↑	· IDF1↑	ID Sw. \downarrow
ECC	59.2	59.44	481	$\operatorname{ReID}(\operatorname{avg})$	57.48	53.15	1486
Kalman	59.33	58.81	604	ReID(latest)	57.76	53.38	1123
Kalman+ECC	59.48	59.86	569	ReID(fusion)	57.92	53.78	1238
MI	60.23	59.87	509	ReID+MI	60.38	61.47	484

 Table 1. Ablation study in terms of dif Table 2. Comparisons of different ap

 ferent motion models. The Ego denotes pearance models. The first and the latest the Epipolar Geometry model and MI de selected historical features are compared

 notes the integrated motion model.
 with features fused in average way and

number of features is divisible by the batchsize. Also we re-implement the Faster RCNN detector by changing the anchor aspect to $\{1.0, 2.0, 3.0\}$ with the pretrained weights trained on COCO datasets. Note that both the object detector and re-id model are trained on scratch with a multi-scale strategy. Specifically, the reconnection mechanism of trajectories is only applied to the scenes with camera motion in which the time gaps can reach 10. Each trajectory can hold at most 26 historical features. During the post-process stage, the trajectories whose length less than 5 are removed.

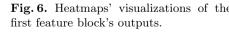
4.2 Ablation Study

The ablation study was evaluated on the validation sets which are extracted from MOT17 train sets. Since we have used the parts of train sets for training, here we only use the validation sets for ablation study.

Motion Integration. The different motion models' influences on the MOT task are shown in Table 1. Here the Ego model (Epipolar Geometry) referring to Eq. 1 is also added to the experiments. And the MI denotes the motion integration referring to Eq. 4. The baseline model is our re-implemented Tractor++ [2]. It can be seen from the Table 1 that using both of the Kalman Filter and ECC models without integration (Kalman+ECC) referring to Eq. 2 can be better than just adopting any one of them. Moreover, the integrated motion model referring to Eq. 4 shows obvious advantages on MOTA and IDF1 to the non-integrated Kalman+ECC model. Also it's obvious that the epipolar model (Ego) can not handle the motion alignments well. Notice that the ID Sw. of single ECC model is slightly smaller than the integrated motion model. The fact is that the number of trajectories tracked by the integrated motion model is much more than the ECC model.

Appearance Model. In order to evaluate the appearance model and adaptive feature fusion methods, several different feature selection and fusion methods are evaluated in Table 2. The ReID denotes our proposed occlusion aware appearance model. In Table 2, we experimentally select the representative historical features by simply using the latest feature in trajectories and fuse the features by averaging them and our adaptive feature fusion model. In contrast,





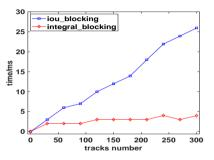


Fig. 6. Heatmaps' visualizations of the Fig. 7. Speed comparison using IOU based blocking and 3D integral image based blocking

the adaptive appearance feature fusion model can improve the MOTA and IDF1 scores much better. Combining the short and long cues, the MOTA score is improved by 1.5%, 2.46% and IDF1 is improved by 1.6%, 7.69% than simply using the motion integration model and adaptive feature fusion model. Moreover, the visualizations of appearance features are showed in Fig. 6. Since we trained the appearance model with the visibility prediction branch, the model focuses more on the foreground targets.

3D Integral image. In order to demonstrate the speed of our proposed spatial blocking method using 3D integral image named as integral_blocking, we also present an IOU based region blocking method named as iou_blocking for comparison. If the detections have overlap with the extended region of track's bounding boxes, then the detections will be assigned to the tracks. The speed comparison is shown in Fig. 7, which shows the significant advantage of our integral_blocking in speed to the IOU based one, especially when there exists a large number of trajectories or the detections per frame.

4.3Evaluation on Benchmarks

The performance of our MIF based tracker (MIFT) has been evaluated on all of the MOT test sequences⁴. The results officially published are shown in the Table 3. Both the online and batch methods are demonstrated in the same table. As shown in the table, our tracker (MIFT) outperforms all of the existing online trackers on most of the metrics, especially for MOTA, IDF1, MT, ML, FN. Also, our online tracker has much lower computational costs compared to most of the trackers. On the 2DMOT2015 challenge, due to the poor quality of detections, our proposed tracker performs slightly worse than the only one batch method (MPNTracker). To summarize, our proposed method can significantly improve the ML and MOTA due to the motion integration, which keeps the trajectories

⁴ ISE_MOT17R in https://motchallenge.net/results/MOT17/

Methods	MOTA↑	IDF1↑	MT↑	ML↓	FP↓	FN↓	ID Sw.↓	Frag↓	Hz↑
2D MOT 2015									
Ours(O)	46.7	51.6	29.4%	25.7%	11003	20839	878	1265	6.7
MPNTrack [5]	48.3	56.5	32.2%	$\mathbf{24.3\%}$	9640	21629	504	1074	9.3
Tracktor(O) [2]	44.1	46.7	18.0%	26.2%	6477	26577	1318	1790	0.9
KCF(O) [10]	38.9	44.5	16.6%	31.5%	7321	29501	720	1440	0.3
$AP_HWDPL_p(O)$ [8]	38.5	47.1	8.7%	37.4%	4005	33203	586	1263	6.7
STRN(O) [28]	38.1	46.6	11.5%	33.4%	5451	31571	1033	2665	13.8
AMIR(O) [24]	37.6	46.0	15.8%	26.8%	7933	29397	1026	2024	1.9
JointMC [17]	35.6	45.1	23.2%	39.3%	10580	28508	457	969	0.6
MOT16									
Ours(O)	60.1	56.9	26.1%	29.1%	6964	65044	739	951	6.9
MPNTrack [5]	55.9	59.9	26.0%	35.6%	7086	72902	431	921	11.9
Tracktor(O) [2]	54.4	52.5	19.0%	36.9%	3280	79149	682	1480	1.5
NOTA [7]	49.8	55.3	17.9%	37.7%	7248	83614	614	1372	19.2
HCC [20]	49.3	50.7	17.8%	39.9%	5333	86795	391	535	0.8
LSSTO(O) [15]	49.2	56.5	13.4%	41.4%	7187	84875	606	2497	2.0
TNT [26]	49.2	56.1	17.3%	40.3%	8400	83702	606	882	0.7
AFN [25]	49.0	48.2	19.1%	35.7%	9508	82506	899	1383	0.6
 MOT17									
Ours(O)	60.1	56.4	28.5%	28.1%	23168	199483	2556	3182	7.2
MPNTrack [5]	55.7	59.1	27.2%	34.4%	25013	223531	1433	3122	4.2
LSST [15]	54.7	62.3	20.4%	40.1%	26091	228434	1243	3726	1.5
Tracktor(O) [2]	53.5	52.3	19.5%	36.6%	12201	248047	2072	4611	1.5
$LSSTO(\dot{O})$ [15]	52.7	57.9	17.9%	36.6%	22512	241936	2167	7443	1.8
JBNOT [16]	52.6	50.8	19.7%	35.8%	31572	232659	3050	3792	5.4
FAMNet [11]	52.0	48.7	19.1%	33.4%	14138	253616	3072	5318	0.0
TNT [26]	51.9	58.1	23.1%	35.5%	36164	232783	2288	3071	0.7

Table 3. Comparison of our method with the methods on the MOT Challenge.**O**denotes the online methods.

continuity. With the 3D integral image, the speed of our tracker is much faster than the baseline tracker (Tracktor).

Other qualitative results are shown on Fig. 5. All of the test sequences are tracked by MIFT with SDP detections as observations. Obviously, our proposed tracker can get precise tracked boxes of targets. Also, the MIFT is robust to the irregular camera motions(such as MOT17-06 and MOT17-14),crowded scenes(such as MOT17-03), different camera viewpoints(such as MOT17-03 and MOT17-07). Especially on the MOT17-14 sequences, which are captured by a fast moving camera that is mounted on bus in a busy intersection. Our proposed tracker can still be able to track targets in a stable and persistent way.

4.4 Extension to Detection

In this section, we first re-implement the Faster RCNN detector with FPN. Then the new detector will be adopted to replace the public detections in the tracking task. The results shown in the Table 4 demonstrate that the MIF based detecter (MIFD) can also obtain promising results on MOT17 Det challenge.

Method	AP↑ I	MODA↑	FAF↓ I	Precision	$\operatorname{Recall}^{\uparrow}$
MSCNN [6]	0.89	76.7	2.8	86.2	91.3
POI [32]	0.89	67.1	4.8	78.7	92.1
ViPeD [1]	0.89	-14.4	20.8	46.4	93.2
FRCNN [23]	0.72	68.5	1.7	89.8	77.3
FRCNN+FPN	0.88	65.9	5.1	77.7	92.4
MIFD	0.88	67.4	4.9	78.6	92.6

Table 4. Comparison with the state-of-arts MOT Detection methods. Our MIFD detector is a MIF based detector, which is combined with a re-implemented Faster RCNN detector with FPN.

Moreover, the MIF based detector outperforms the non-MIF based detector (FRCNN+FPN) on almost every metric.

5 Conclusion

In this paper, we explore the refinements in motion and appearance model. Thus a general architecture named MIF (Motion integration, 3D Integral image and adaptive appearance feature Fusion) is proposed, which can be embedded into both tracking and detection tasks. Experiments are conducted on a widely used MOT Challenge, which demonstrate the advantages of both of our MIF based tracker (MIFT) and MIF based detector (MIFD). Specifically, since the motion and appearance models are commonly used in tracking methods, our proposed methods can help overcome their interaction effects and misalignments. Moreover, the association between detections and trajectories can be simplified via our proposed 3D integral image, which is significantly efficient as shown in Figure 7 and the last column of Table 3.

References

- Amato, G., Ciampi, L., Falchi, F., Gennaro, C., Messina, N.: Learning pedestrian detection from virtual worlds. In: International Conference on Image Analysis and Processing. pp. 302–312. Springer (2019)
- Bergmann, P., Meinhardt, T., Leal-Taixe, L.: Tracking without bells and whistles. In: The IEEE International Conference on Computer Vision (ICCV) (October 2019)
- 3. Bernardin, K., Stiefelhagen, R.: Evaluating multiple object tracking performance: the clear mot metrics. Journal on Image and Video Processing **2008**, 1 (2008)
- Bewley, A., Ge, Z., Ott, L., Ramos, F., Upcroft, B.: Simple online and realtime tracking. In: 2016 IEEE International Conference on Image Processing (ICIP). pp. 3464–3468. IEEE (2016)
- 5. Brasó, G., Leal-Taixé, L.: Learning a neural solver for multiple object tracking. arXiv preprint arXiv:1912.07515 (2019)
- Cai, Z., Fan, Q., Feris, R.S., Vasconcelos, N.: A unified multi-scale deep convolutional neural network for fast object detection. In: european conference on computer vision. pp. 354–370. Springer (2016)
- Chen, L., Ai, H., Chen, R., Zhuang, Z.: Aggregate tracklet appearance features for multi-object tracking. IEEE Signal Processing Letters 26(11), 1613–1617 (2019)
- Chen, L., Ai, H., Shang, C., Zhuang, Z., Bai, B.: Online multi-object tracking with convolutional neural networks. In: 2017 IEEE International Conference on Image Processing (ICIP). pp. 645–649. IEEE (2017)
- Choi, W., Savarese, S.: Multiple target tracking in world coordinate with single, minimally calibrated camera. In: European Conference on Computer Vision. pp. 553–567. Springer (2010)
- Chu, P., Fan, H., Tan, C.C., Ling, H.: Online multi-object tracking with instanceaware tracker and dynamic model refreshment. In: 2019 IEEE Winter Conference on Applications of Computer Vision (WACV). pp. 161–170. IEEE (2019)
- 11. Chu, P., Ling, H.: Famnet: Joint learning of feature, affinity and multi-dimensional assignment for online multiple object tracking. In: The IEEE International Conference on Computer Vision (ICCV) (October 2019)
- Dollár, P., Appel, R., Belongie, S., Perona, P.: Fast feature pyramids for object detection. IEEE transactions on pattern analysis and machine intelligence 36(8), 1532–1545 (2014)
- Fang, K., Xiang, Y., Li, X., Savarese, S.: Recurrent autoregressive networks for online multi-object tracking. In: 2018 IEEE Winter Conference on Applications of Computer Vision (WACV). pp. 466–475. IEEE (2018)
- Felzenszwalb, P.F., Girshick, R.B., McAllester, D., Ramanan, D.: Object detection with discriminatively trained part-based models. IEEE transactions on pattern analysis and machine intelligence 32(9), 1627–1645 (2009)
- Feng, W., Hu, Z., Wu, W., Yan, J., Ouyang, W.: Multi-object tracking with multiple cues and switcher-aware classification. arXiv preprint arXiv:1901.06129 (2019)
- Henschel, R., Zou, Y., Rosenhahn, B.: Multiple people tracking using body and joint detections. In: Proceedings of the IEEE Conference on Computer Vision and Pattern Recognition Workshops. pp. 0–0 (2019)
- Keuper, M., Tang, S., Andres, B., Brox, T., Schiele, B.: Motion segmentation & multiple object tracking by correlation co-clustering. IEEE transactions on pattern analysis and machine intelligence (2018)

- Leal-Taixé, L., Milan, A., Reid, I., Roth, S., Schindler, K.: MOTChallenge 2015: Towards a benchmark for multi-target tracking. arXiv:1504.01942 [cs] (Apr 2015), http://arxiv.org/abs/1504.01942, arXiv: 1504.01942
- Leal-Taixé, L., Fenzi, M., Kuznetsova, A., Rosenhahn, B., Savarese, S.: Learning an image-based motion context for multiple people tracking. In: Proceedings of the IEEE Conference on Computer Vision and Pattern Recognition. pp. 3542–3549 (2014)
- Ma, L., Tang, S., Black, M.J., Van Gool, L.: Customized multi-person tracker. In: Asian Conference on Computer Vision. pp. 612–628. Springer (2018)
- Mao, S., Zhang, S., Yang, M.: Resolution-invariant person re-identification. In: Proceedings of the Twenty-Eighth International Joint Conference on Artificial Intelligence, IJCAI 2019, Macao, China, August 10-16, 2019. pp. 883– 889 (2019). https://doi.org/10.24963/ijcai.2019/124, https://doi.org/10.24963/ ijcai.2019/124
- Milan, A., Leal-Taixé, L., Reid, I., Roth, S., Schindler, K.: MOT16: A benchmark for multi-object tracking. arXiv:1603.00831 [cs] (Mar 2016), http://arxiv.org/ abs/1603.00831, arXiv: 1603.00831
- Ren, S., He, K., Girshick, R., Sun, J.: Faster r-cnn: Towards real-time object detection with region proposal networks. In: Advances in neural information processing systems. pp. 91–99 (2015)
- Sadeghian, A., Alahi, A., Savarese, S.: Tracking the untrackable: Learning to track multiple cues with long-term dependencies. In: Proceedings of the IEEE International Conference on Computer Vision. pp. 300–311 (2017)
- Shen, H., Huang, L., Huang, C., Xu, W.: Tracklet association tracker: An end-toend learning-based association approach for multi-object tracking. arXiv preprint arXiv:1808.01562 (2018)
- Wang, G., Wang, Y., Zhang, H., Gu, R., Hwang, J.N.: Exploit the connectivity: Multi-object tracking with trackletnet. In: Proceedings of the 27th ACM International Conference on Multimedia. pp. 482–490 (2019)
- Wojke, N., Bewley, A., Paulus, D.: Simple online and realtime tracking with a deep association metric. In: 2017 IEEE International Conference on Image Processing (ICIP). pp. 3645–3649. IEEE (2017)
- Xu, J., Cao, Y., Zhang, Z., Hu, H.: Spatial-temporal relation networks for multiobject tracking. In: The IEEE International Conference on Computer Vision (ICCV) (October 2019)
- 29. Yang, B., Huang, C., Nevatia, R.: Learning affinities and dependencies for multitarget tracking using a crf model. In: CVPR 2011. pp. 1233–1240. IEEE (2011)
- Yang, F., Choi, W., Lin, Y.: Exploit all the layers: Fast and accurate cnn object detector with scale dependent pooling and cascaded rejection classifiers. In: Proceedings of the IEEE conference on computer vision and pattern recognition. pp. 2129–2137 (2016)
- Yang, M., Jia, Y.: Temporal dynamic appearance modeling for online multi-person tracking. Computer Vision and Image Understanding 153, 16–28 (2016)
- Yu, F., Li, W., Li, Q., Liu, Y., Shi, X., Yan, J.: Poi: Multiple object tracking with high performance detection and appearance feature. In: European Conference on Computer Vision. pp. 36–42. Springer (2016)
- Zhu, J., Yang, H., Liu, N., Kim, M., Zhang, W., Yang, M.H.: Online multi-object tracking with dual matching attention networks. In: Proceedings of the European Conference on Computer Vision (ECCV). pp. 366–382 (2018)